

# luametatex

## the manual

version 2.11.08

dev id 20251107



# Contents

|                          |           |
|--------------------------|-----------|
| <b>Introduction</b>      | <b>7</b>  |
| <b>1 Engines</b>         | <b>10</b> |
| 1.1 Introduction         | 10        |
| 1.2 How it started       | 10        |
| 1.3 The engines          | 11        |
| 1.4 Reflections          | 12        |
| 1.5 Usage                | 13        |
| <b>2 Principles</b>      | <b>17</b> |
| 2.1 Introduction         | 17        |
| 2.2 Text fonts           | 17        |
| 2.3 Math fonts           | 20        |
| 2.4 Rules                | 22        |
| 2.5 Paragraphs           | 23        |
| 2.6 Pages                | 24        |
| 2.7 Alignments           | 24        |
| 2.8 Adjusts              | 24        |
| 2.9 Marks                | 25        |
| 2.10 Inserts             | 25        |
| 2.11 Boxes               | 25        |
| 2.12 Language            | 25        |
| 2.13 Math                | 26        |
| 2.14 Programming         | 26        |
| 2.15 Protection          | 27        |
| 2.16 Optimization        | 27        |
| 2.17 Input               | 27        |
| 2.18 Nesting             | 27        |
| 2.19 Conditions          | 28        |
| 2.20 Macros              | 28        |
| 2.21 Keywords            | 28        |
| 2.22 Directions          | 29        |
| 2.23 Hooks               | 30        |
| 2.24 Expressions         | 30        |
| 2.25 Units               | 31        |
| 2.26 Local control       | 31        |
| 2.27 Overload protection | 32        |
| 2.28 Specifications      | 33        |
| 2.29 Tracing             | 35        |
| <b>3 Constructions</b>   | <b>38</b> |
| 3.1 Introduction         | 38        |
| 3.2 Boxes                | 38        |
| 3.3 Math style variants  | 40        |
| 3.4 Math scripts         | 40        |
| 3.5 Skewed fractions     | 43        |
| 3.6 Math fractions       | 44        |

|          |                                 |            |
|----------|---------------------------------|------------|
| 3.7      | Math radicals                   | 47         |
| 3.8      | Math accents                    | 47         |
| 3.9      | Math fences                     | 51         |
| <b>4</b> | <b>Assumptions</b>              | <b>53</b>  |
| 4.1      | Introduction                    | 53         |
| 4.2      | Virtual fonts                   | 53         |
| <b>5</b> | <b>Internals</b>                | <b>56</b>  |
| 5.1      | Introduction                    | 56         |
| 5.2      | A few basics                    | 56         |
| 5.3      | Memory words                    | 59         |
| 5.4      | Tokens                          | 60         |
| 5.5      | Nodes                           | 62         |
| 5.6      | The hash table                  | 63         |
| 5.7      | Save stack                      | 65         |
| 5.8      | Data types                      | 65         |
| 5.9      | Time flies                      | 66         |
| 5.10     | Keywords                        | 69         |
| 5.11     | Sparse arrays                   | 70         |
| <b>6</b> | <b>Primitives</b>               | <b>73</b>  |
| 6.1      | Introduction                    | 73         |
| 6.2      | Rationale                       | 86         |
| 6.3      | Primitives                      | 88         |
| 6.4      | Syntax                          | 289        |
| 6.5      | To be checked primitives (new)  | 325        |
| 6.6      | To be checked primitives (math) | 326        |
| 6.7      | To be checked primitives (old)  | 327        |
| 6.8      | Indexed primitives              | 328        |
| <b>7</b> | <b>Callbacks</b>                | <b>342</b> |
| 7.1      | Introduction                    | 342        |
| 7.2      | Files                           | 343        |
| 7.3      | Running                         | 344        |
| 7.4      | Fonts                           | 349        |
| 7.5      | Typesetting                     | 350        |
| 7.6      | Tracing                         | 359        |
| 7.7      | Math                            | 366        |
| <b>8</b> | <b>Fonts</b>                    | <b>371</b> |
| 8.1      | Introduction                    | 371        |
| 8.2      | Primitives                      | 371        |
| 8.3      | Nodes                           | 376        |
| 8.4      | Loading                         | 377        |
| 8.5      | Helpers                         | 382        |
| 8.6      | Virtual fonts                   | 385        |
| 8.7      | Callbacks                       | 386        |
| 8.8      | Protrusion                      | 386        |
| 8.9      | Spaces                          | 387        |

|  |            |
|--|------------|
| <b>9 Languages</b>                         | <b>390</b> |
| 9.1 Introduction                           | 390        |
| 9.2 Evolution                              | 390        |
| 9.3 Characters, glyphs and discretionaries | 391        |
| 9.4 Controlling hyphenation                | 396        |
| 9.5 The main control loop                  | 397        |
| 9.6 Loading patterns and exceptions        | 398        |
| 9.7 Applying hyphenation                   | 400        |
| 9.8 Applying ligatures and kerning         | 402        |
| 9.9 Breaking paragraphs into lines         | 402        |
| 9.10 The language library                  | 403        |
| 9.11 Math                                  | 405        |
| 9.12 Tracing                               | 406        |
| <b>10 Lua</b>                              | <b>409</b> |
| 10.1 Introduction                          | 409        |
| 10.2 Initialization                        | 409        |
| 10.3 Lua behaviour                         | 411        |
| 10.4 Lua modules                           | 412        |
| 10.5 Files                                 | 412        |
| 10.6 Testing                               | 413        |
| 10.7 Helpers                               | 413        |
| <b>11 Metapost</b>                         | <b>418</b> |
| 11.1 Introduction                          | 418        |
| 11.2 Instances                             | 418        |
| 11.3 Processing                            | 425        |
| 11.4 Internals                             | 426        |
| 11.5 Information                           | 429        |
| 11.6 Methods                               | 429        |
| 11.7 Scanners                              | 429        |
| 11.8 Injectors                             | 432        |
| <b>12 T<sub>E</sub>X</b>                   | <b>437</b> |
| 12.1 Introduction                          | 437        |
| 12.2 Status information                    | 437        |
| 12.3 Everything T <sub>E</sub> X           | 448        |
| 12.4 The configuration                     | 479        |
| 12.5 Input and output                      | 480        |
| <b>13 Math</b>                             | <b>484</b> |
| 13.1 Introduction                          | 484        |
| 13.2 Traditional alongside OpenType        | 484        |
| 13.3 Intermezzo                            | 485        |
| 13.4 Unicode math characters               | 488        |
| 13.5 Math classes                          | 489        |
| 13.6 Setting up the engine                 | 489        |
| 13.7 Math styles                           | 490        |
| 13.8 Math parameters                       | 494        |
| 13.9 Math spacing                          | 502        |
| 13.10 Fonts                                | 505        |

|                               |            |
|-------------------------------|------------|
| 13.11 Scripts                 | 506        |
| <b>14 PDF</b>                 | <b>511</b> |
| 14.1 Introduction             | 511        |
| 14.2 Lua interfaces           | 511        |
| <b>15 Nodes</b>               | <b>520</b> |
| 15.1 Introduction             | 520        |
| 15.2 Lua node representation  | 520        |
| 15.3 Main text nodes          | 521        |
| 15.4 Math nodes               | 544        |
| 15.5 Helpers                  | 557        |
| <b>16 Tokens</b>              | <b>591</b> |
| 16.1 Introduction             | 591        |
| 16.2 Lua token representation | 591        |
| 16.3 Helpers                  | 591        |
| <b>17 Libraries</b>           | <b>626</b> |
| 17.1 Introduction             | 626        |
| 17.2 Third party              | 626        |
| 17.3 Core                     | 626        |
| 17.4 Auxiliary                | 626        |
| 17.5 Optional                 | 651        |
| <b>18 Security</b>            | <b>673</b> |
| 18.1 Introduction             | 673        |
| 18.2 Primitives               | 673        |
| 18.3 Macros                   | 673        |
| 18.4 Tokens                   | 674        |
| 18.5 Nodes                    | 674        |
| 18.6 Lua                      | 674        |
| 18.7 Files                    | 674        |
| 18.8 Callbacks                | 675        |
| 18.9 Libraries                | 676        |
| 18.10 Execution               | 676        |

introduction



# Introduction

The LuaMetaT<sub>E</sub>X manual that is a variant of the LuaT<sub>E</sub>X manual provides an overview similar to its parent. Instead of adding more and more to that one, an alternative take is provided. Here we start less from a historic perspective and treat the engine as independent development. The main reason for this is that we want to focus on ConT<sub>E</sub>Xt, if only because that is the macro package that uses it and also drives the development.

In LuaMetaT<sub>E</sub>X we go further than in LuaT<sub>E</sub>X. We extend the language, refactor most subsystems and assume that the macro package adapts to that. Of course we are compatible as much as possible with predecessors but we also take the freedom to tune some default behavior. For instance, moving on with math rendering means that we can make assumptions with respect to fonts and because the math fonts have issues that never will be solved we assume that the macro package is not only to feed the engine with tweaked fonts that can use the engine to its maximum extend. The same is true for more mechanism, like for instance the par builder, present in other engines. Although extensions like these are not discussed here we do have to describe the underlying mechanisms and interfaces and thereby assume usage as in ConT<sub>E</sub>Xt.

A manual like this evolves over time and will take years to complete. These are volunteer efforts unless some project makes it possible to spend more time on it. In practice most work on T<sub>E</sub>X development is unpaid for and therefore mostly driven by the joy of playing with typesetting and coming up with solutions for problems that users present us. Keep that in mind when reading and wondering why the focus is not on what you expect or what is best for marketing.

This manual replaces the older LuaMetaT<sub>E</sub>X manual. It has some less and some more than its predecessor which was derived from the LuaT<sub>E</sub>X manual. It will take some time to ‘complete’. Eventually I might add a few registers but it makes only sense when the manual is more stable and I have to be in the mood to spend time on it.

Because many mechanisms have been extended we also have more parameters to control matters. Add to that additional font parameters (as in math) it will be clear that it’s hard to be complete, especially when control features only kick in when needed. Often the names of primitives and options give a clue. But when you’re in for a bit of trial and error, looking at visual results might bring you to options that can be of help to get it better. Just ignore what doesn’t make sense till you need something.

Disclaimer. I don’t use ‘artificial intelligence’ tools for development and have no plans to do that either. If I can’t manage without, I should not go on with developments anyway. I don’t want to use tools that rip-off code (and basically abuse whatever people put on the internet for others to enjoy), pretty much aim at control and advertising (its all about money), infringe copyright, depend on other peoples originality and efforts, and frankly spoken, bring very little to my table, while consuming extreme amount of energy world-wide. I’ve nothing against expert systems applied wisely but that’s a different story than today’s big tech, commerce and dominance driven AI fashion. I also don’t jump on every new language bandwagon because in the end there is little to gain, and all these software religious claims don’t impress in the end. It’s a waste of time and energy. Typesetting is very much also a human thing: look and feel, perception, joy and human interaction. I like to see what (challenges) users come up with, in results and demands; that is what drives me. Therefore, an important main point here is that all errors and hallucinations in this manual are mine.

|                         |                             |
|-------------------------|-----------------------------|
| Author                  | Hans Hagen & friends        |
| ConT <sub>E</sub> Xt    | 2025.11.17 16:34            |
| LuaMetaT <sub>E</sub> X | 2.11.08 (dev id: 20251107)  |
| Support                 | contextgarden.net & tug.org |



engines



# 1 Engines

## 1.1 Introduction

There are good reasons why we started the LuaTeX and later LuaMetaTeX projects. Here I will go into some of them. It is just short wrap up of how it started, how other engines influenced the process and how we see usage. There are plenty of documents out there that go into more detail. The main objective of this section is to put documentation into perspective.

## 1.2 How it started

When we started with ConTeXt, hardware was rather limited compared to what we have today. A personal computer had some 640kB memory, possibly bumped to 1MB with help from a memory extender. This put some restrictions to how macro packages could be defined, also because that memory had to be shared with the baseline operating system. However, over time memory and runtime became less of an issue and the TeX engine could be configured to use whatever was available. Extending the program other than increasing the available memory became more feasible.

As with any program, there is always something to wish for which is why the e-TeX variant came into view. Before those extensions could be used, pdfTeX showed up. That variant simplified the ‘TeX plus separate backend driver’ model to a one-step process. Eventually e-TeX was merged into pdfTeX, and that became the de facto standard engine. There was never a follow up on e-TeX, and more drastic deviations like Omega were never ready for production. At some point XeTeX came around but that was mostly a font specific extension. We were kind of stuck with a wish-list that never would be fulfilled but we occasionally pondered a follow up. We drafted an extended e-TeX proposal, played with some features related to pdf, improved a few things but that was it.

Having some experiences with Lua as extension language in SciTE, I wondered what something like that would bring to TeX and after discussing this with Hartmut he made variant of pdfTeX that has some basic interfaces: we could access properties of registers and print something to TeX as if it came from file. As is common with some variant, a new name was coined and LuaTeX came into existence. We’re talking 2005.

Because Idris wanted to typeset high quality scholar manuscripts mixing Arabic and Latin we discussed how to do that in ConTeXt and his experiences with Omega were such that alternatives had to be considered: the Oriental TeX project was started and LuaTeX was the starting point. Taco merged some parts of Aleph (a somewhat stable variant of Omega) into the code base and stepwise some primitives were added. It was overall a rather large and serious project that took a lot of our time. It was not commercially driven, mostly for ConTeXt users and therefore also a lot of fun to do. As often with such projects, early adapters keep things going.

It took a while before LuaTeX was stable in the sense that nothing more was added. Because the engine was developed alongside what is called ConTeXt MkIV, we could easily adapt both to each other. Even better: users could use both in production. However, in order for other macro packages to use LuaTeX (per request) it had to be frozen, and that happened around 2015, some 10 years after we started. However, we were not done yet and in order not to violate this stability principle the follow up was called LuaMetaTeX. Because it was a more drastic extension project, and also a somewhat drastic separation of the code base from the complex LuaTeX one, the related ConTeXt code was also separated, this time tagged MkXL, or LMTX when we talk about the combination. The project started

around 2019 and soon again entered a state of combined development and use in production and most users switched to this variant.

There are more complete wrap ups of these developments and we systematically reported on them in various documents that are available in the distribution and/or published in user group journals.

## 1.3 The engines

Of course all starts with original  $\text{T}_{\text{E}}\text{X}$ . We want to be compatible so we keep that functionality. However, for practical reasons  $\text{LuaMetaT}_{\text{E}}\text{X}$  omits two core components. Font loading is not present in the frontend and there is no backend. Both are supposed to be provided via Lua plugins. This makes sense because in the meantime font technologies have changed and keep changing and backend also are a moving target. In  $\text{ConT}_{\text{E}}\text{Xt}$  we already did all that in Lua, so there was no need to keep that font and pdf generation code around in the engine. There are a few more deviations, like dropping some system specific features (terminal related) and in former times practical features like outer and long macros that no longer made sense and complicated integrating new features unnecessarily.

As mentioned in the introduction  $\text{pdfT}_{\text{E}}\text{X}$  is the basis for  $\text{LuaT}_{\text{E}}\text{X}$  and  $\text{LuaT}_{\text{E}}\text{X}$  is where we started with  $\text{LuaMetaT}_{\text{E}}\text{X}$ . If we compare  $\text{pdfT}_{\text{E}}\text{X}$  with traditional  $\text{T}_{\text{E}}\text{X}$  the main additions are:

- There is an integrated pdf backend that also supports for instance hyperlinks and various annotations.
- Expansion of glyphs (aka hz) has been added to the engine and integrated in the par builder. The same is true for character protrusion (in the margin).
- There is, to some extent, support for inter-character kerning.
- There are some handy helpers, for instance for calculating hashes, randomization, etc.
- There is an extension to injection between lines (adjust).
- We have few more conditionals (like testing for a csname and absolute values).
- A few helpers like `\quitvmode` (that we liked to have in  $\text{ConT}_{\text{E}}\text{Xt}$ ) were added.

Because  $\text{pdfT}_{\text{E}}\text{X}$  was actively developed and maintained over many years, extensions showed up step-wise, also depending on usage and needs. That is also why the  $\text{e-T}_{\text{E}}\text{X}$  extensions were included:

- More than 256 registers, including marks.
- Access to discarded material in the vertical splitting code.
- Protection against expansion of macros (the `\protected` prefix).
- A simple right to left typesetting mechanism.
- Access to some states, a limited set of last nodes, etc.
- There are some additional tracing features.
- One can reprocess tokens and produce detokenized lists.

In  $\text{LuaT}_{\text{E}}\text{X}$  we also looked at what Omega could bring:

- More than 256 registers.
- Multi-directional typesetting.
- Local boxes (in lines).
- Input processing.

If we combine these lists, we see font expansion and protrusion coming back in  $\text{LuaMetaT}_{\text{E}}\text{X}$ . However, already in  $\text{LuaT}_{\text{E}}\text{X}$  expansion and protrusion were dealt with a bit differently and even more so in  $\text{LuaMetaT}_{\text{E}}\text{X}$ , while protection in  $\text{LuaMetaT}_{\text{E}}\text{X}$  is implemented differently. We also kept injection of vertical

material but in LuaMetaT<sub>E</sub>X that done quite differently. Most if e-T<sub>E</sub>X is there but not right to left typesetting and the register approach. Of course we kept the additional conditionals but implemented them a bit different.

In LuaT<sub>E</sub>X we took the Omega enlarged register approach and directional typesetting although that has been stripped down and redone to right to left only. Local boxes are there but redone in LuaMetaT<sub>E</sub>X. There was no need for input processing because we have Lua. In the end there is little that we kept from the other engines which also means that one cannot take the manuals that come with these engines and simply assume that it is there.

We should of course mention MetaPost. That graphical subsystem was integrated in LuaT<sub>E</sub>X and on the one hand stripped down (less backend) and extended (remove bottlenecks and add some functionality) in LuaMetaT<sub>E</sub>X. With respect to Lua we moved to more recent versions and dropped support for just in time compilation.

There is of course a lot in LuaT<sub>E</sub>X that can be found also in LuaMetaT<sub>E</sub>X but the later one goes way beyond its predecessor. It actually provides what we always wanted (as ConT<sub>E</sub>Xt developers) but never showed up. And this brings us to a next topic.

## 1.4 Reflections

The previous section, derived from the LuaT<sub>E</sub>X manual, might suggest that LuaT<sub>E</sub>X and therefore LuaMetaT<sub>E</sub>X provides most of what pdfT<sub>E</sub>X, e-T<sub>E</sub>X, X<sub>Y</sub>T<sub>E</sub>X and Omega provide but here I must disappoint the reader. So in addition to or variation on the above here are some reflections.

We were quite involved in the early days of pdfT<sub>E</sub>X development, so some features of that program we kept in LuaT<sub>E</sub>X, like expansion, protrusion, basic pdf features like annotations, destinations, outlines and literals, transformations, image inclusion, plus a few handy extensions like `\vadjust` pre, `\insertht` and `\quitvmode` that were introduced for ConT<sub>E</sub>Xt, as well as positioning that when brought into pdfT<sub>E</sub>X made that we no longer needed the indirect method using specials that we used (first with a post processing script filtering specials and providing positional information, later that became a the dvipos program). Experimental features (at that time introduced for ConT<sub>E</sub>Xt) like snapping lines could make sense but were easier to handle in Lua so even those were dropped. We never used the features that were introduced for other macro packages, like color stacks and (un)escaping because we already did that otherwise. We also didn't want to burden the evolving LuaT<sub>E</sub>X engine with the other kerning features because they lacked control anyway.

As we started in 2005 (with a first release in 2006) the pdfT<sub>E</sub>X of that time is of course not the same as of today. I'm not sure what the last version is that ConT<sub>E</sub>Xt MkII is targeting at because the version numbering changed a bit (at some point versions like 14e became 140.XX, so it might be around 140.17 or so). It might even be that recent versions break MkII without us noticing. For LuaT<sub>E</sub>X we basically only took what we needed for ConT<sub>E</sub>Xt at that time and assumed that Lua could fill in the gaps. Because ConT<sub>E</sub>Xt didn't really use much of the LuaT<sub>E</sub>X backend in the end what we kept from pdfT<sub>E</sub>X in LuaMetaT<sub>E</sub>X was a follow up on expansion and protrusion, for which that engine set the standard. If it wasn't for pdfT<sub>E</sub>X the T<sub>E</sub>X community would not be where it was now.

For as much as they make sense e-T<sub>E</sub>X extensions are mostly there but that project was basically stopped after the first major release. In fact because pdfT<sub>E</sub>X has these extensions, we never implicitly had to include e-T<sub>E</sub>X. When we started with LuaT<sub>E</sub>X we actually kept in mind the ideas we had at that time because before we started with LuaT<sub>E</sub>X we already had plans for extensions (flagged eetex) but those never came to fruit, just as we had some ideas about extending dvi which were superseded by

the arrival of pdf. The token prepend and append primitives actually were examples of that. The e- $\TeX$  project demonstrated that extending  $\TeX$  was an option.

Then there is  $\XeTeX$ . It is supported by MkII but only the font mechanism was extended to handle OpenType fonts. For a while  $\LuaTeX$  has some compatible math character definition primitives but none of its features. We can assume that its internals are quite different when it comes to fonts from  $\LuaTeX$  because  $\LuaTeX$  basically provides support for traditional fonts and delegates everything OpenType to Lua. In  $\LuaTeX$  we used font loader code from FontForge and some backend code from dvipdfmx, although  $\ConTeXt$  eventually did all loading in Lua. But anyway this program demonstrated that a Unicode engine supporting publicly available (fancy) fonts was possible by adapting  $\TeX$  so  $\XeTeX$  introduced  $\TeX$ ies to the at that point still evolving world of OpenType.

In Omega there were input translation mechanisms that some  $\ConTeXt$  users used but that I never looked into myself. These are of course not present in  $\LuaTeX$  because we can use Lua for input processing. In the end a bit of the directionality is all that we kept, most noticeably the initial parnode and dirnode but we made them first class nodes instead of whatsits and in  $\LuaMetaTeX$  the first one serves different purposes. It got us started with directions.

Over the last decades other engines showed up, most noticeably those for e.g. Japanese but I never looked into these. I'm not sure if  $\LuaTeX$  can do the same with help from Lua, but  $\LuaMetaTeX$  has some more features so maybe it can. These engines serve a specific (language and script audience) but if Japanese  $\ConTeXt$  user need something more than we provide they can ask.

In the end the extensions in  $\LuaMetaTeX$  come from our own demands combined with trying to be complete but of course I might have missed something. It also means that flaws in the design are just mine (or ours in the case of  $\LuaTeX$ ). Of course quite some are common sense additions, often based what we need and what makes macro programming easier, but if users depend on some feature present in the other engines that cannot be handled by Lua, they might ask for something similar but then we need details and examples and not some reference to a manual or macros that we are unaware of, have never seen, never used or haven't caught up with.

Of course  $\LuaMetaTeX$  has plenty of what  $\LuaTeX$  has and the core of  $\LuaTeX$  is pretty much original  $\TeX$ . However, in  $\LuaMetaTeX$  nearly all mechanism have been extended, optimized, and in the process made a bit more C-ish. The original documentation describes what happens, the principles behind  $\TeX$ , so to say. More details will be added but can also found in numerous documents in the  $\ConTeXt$  distribution, articles and presentations. In the end we owe most to Don Knuth, who gave us the (very original) original that we can build upon.

## 1.5 Usage

Why is it that there has been little fundamental development around  $\TeX$  engines? One of the reasons is that macro packages have to be stable. New features can be added but if they are only available in one engine (and there are a few more around now, like  $\XeTeX$  and the cjk specific ones) a macro package has to provide ways around them when they are not available. Risking some criticism I dare to say that in order to use  $\LuaTeX$  to its full potential, macro package has to be set up such that this is possible and  $\ConTeXt$  does just that. When we talk backends it's relatively easy, and when we talk fonts it's doable. But if you are not willing to adapt the core of your code dramatically (and conceptually) all you get from  $\LuaTeX$  is a built-in scripting language and some occasional messing around with node lists. In  $\ConTeXt$  we could transition rather well because the user interfaces permitted to do so without users noticing. Of course there were changes, for instance because encodings matter less,

which is also true for e.g.  $\text{X}\text{\TeX}$ , and font technologies changed. But for macro packages other than  $\text{Con}\text{\TeX}$  just the availability of Lua might be enough reasons to use that engine. That also means that documentation of the more intricate features is less important: one can just learn by example and  $\text{Con}\text{\TeX}$  is that example.

With  $\text{LuaMeta}\text{\TeX}$  we go further because here one really has to make some fundamental choices. Again this could be done within the existing user interfaces, but here we are not only talking of fundamental improvements, like rendering math or breaking paragraphs into lines, but also of more flexible handling of alignments, inserts, adjusts, marks, par and page building, etc. Basically all mechanism got extended and opened up. In order to profit from this you have to be able to throw away existing solution and use these extensions to come up with better ones. If one can put sentiments aside, this also takes quite some time.

A very important aspect (at least for me) is that I want the macro code to look nice and in that respect stick to the  $\text{\TeX}$  syntax as much as possible. That means that we have more programming related primitives, enhanced macro argument parsing, more (flexible) conditionals, additional registers, extra expansion related features and so on. Instead of some intermediate layer (like the helpers in  $\text{Con}\text{\TeX}$ ) we can stick closer to the language itself. Of course this is not something that most users will notice. What users might notice, is that on the average  $\text{Con}\text{\TeX}$  with  $\text{LuaMeta}\text{\TeX}$  performs better than with  $\text{Lua}\text{\TeX}$  or even  $\text{LuaMeta}\text{\TeX}$ . Even with more performance critical components delegated to Lua (like the backend pdf generation) we gain and often can compete performance wise well with the faster eight bit pdf $\text{\TeX}$  engine.

The fact that one has to make (and cannot make) drastic choices has a consequence for documentation. Most of what is new and interesting is discussed in articles and low level manuals. However, it is often discussed in the perspective of  $\text{Con}\text{\TeX}$ . Although we do discuss and show generic solutions it makes little sense to go into details there simply because in the end only  $\text{Con}\text{\TeX}$  will use them as intended. It's just a waste of time to implement variants that are more generic because they will never be used elsewhere, especially in situations where the solutions are considered 'standard' and will not change. In  $\text{Con}\text{\TeX}$  we always followed the principle that if we can do better, we will do better, and interfaces are such that this can be done.

Of course that brings up the question "How do you know that these are the best solutions" and the answer is that we don't. However, we're not talking of quick and dirty solutions. For instance it took years to enhance math support: experiments, discussion, reconsideration, documenting, writing articles, looking at usage, fonts, etc. A wider discussion would not have brought better solutions, if at all. If that were the case, there would already have been successors. The same is true for most extensions: there was little need for them outside the  $\text{Con}\text{\TeX}$  community. So in the end that's what those interested should look at: how is  $\text{LuaMeta}\text{\TeX}$  used in  $\text{Con}\text{\TeX}$ . It is the combined development together with acceptance by users that makes this possible,



principles



## 2 Principles

### 2.1 Introduction

This is a bit odd manual but needed anyway. In the process of adding features to LuaMetaT<sub>E</sub>X and adapting ConT<sub>E</sub>Xt accordingly some decisions were made. On the one hand generic flexibility is a criterion used when the extending engine, on the other hand practical usability in ConT<sub>E</sub>Xt is used to decide where to draw a line or make some choices. It makes no sense to complicate the already complex engine even more, or cripple ConT<sub>E</sub>Xt when cleaner (low level) solutions are possible.

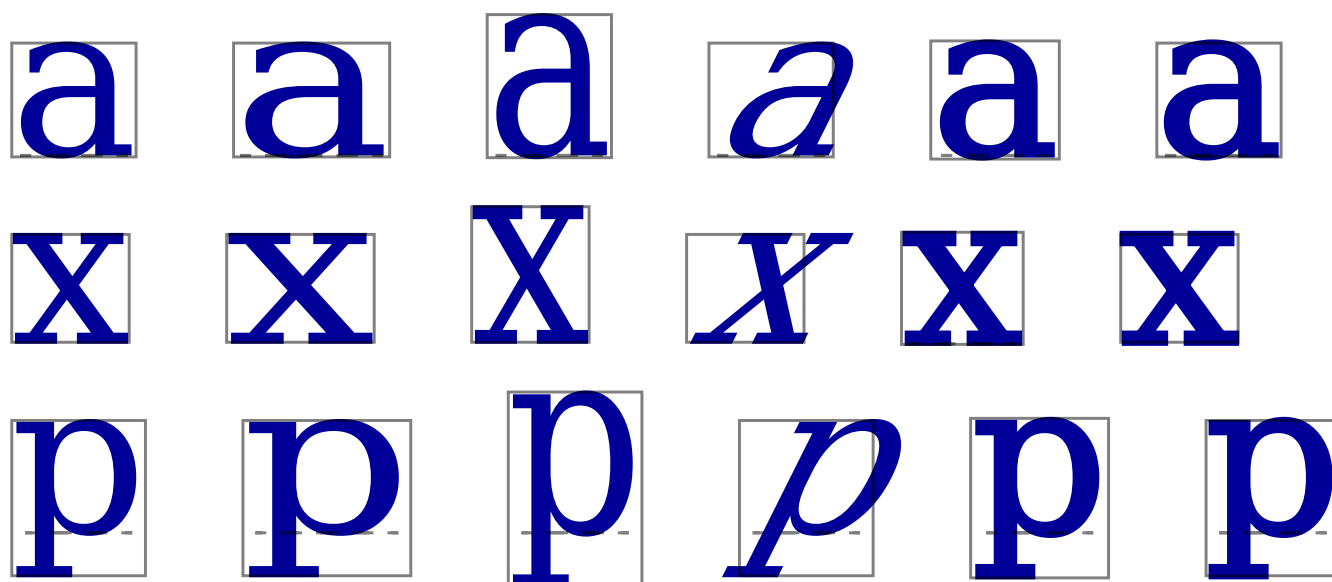
Here I will collect some of the considerations and mention the choices made. These are mostly mine but some result from discussions and experiments. This overview is not complete, new primitives are discussed elsewhere and the ConT<sub>E</sub>Xt low level manuals explain how to use these. Consider this to be a teaser.

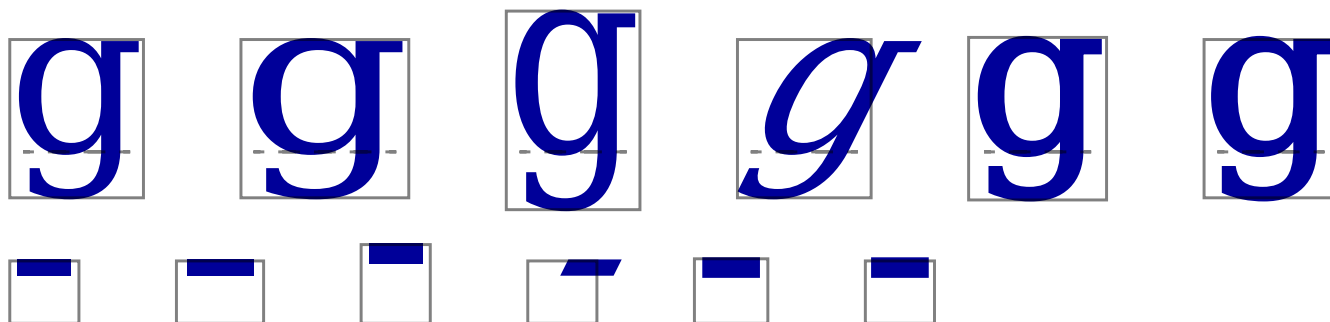
*This summary is work in progress.*

### 2.2 Text fonts

Plenty has been written about fonts in T<sub>E</sub>X, so here I will only mention a few aspects. Traditionally the T<sub>E</sub>X engines works with copies of fonts at given sizes. For large fonts that is kind of inefficient. This is why in LuaMetaT<sub>E</sub>X we can scale a font on-the-fly using `\glyphscale`, `\glyphxscale` and `\glyphyscale`. This feature is also used to implement a more efficient (although not 100% metric compatible) compact font mode. It works okay in text as well as math although it comes at a price: many more calculations are needed at the engine end.

One way to get an expanded, squeezed, emboldened or slanted font in ConT<sub>E</sub>Xt is to use the effects mechanism. It is quite flexible but again comes at a price because the backend has to do more work which is measurable, especially because effects can apply to the font or individual glyphs. However, the advantages out-weight the disadvantages. At the cost of yet a bit more performance a more native variant is also available using `\glyphslant` and `\glyphweight`.





Extending, as seen in the second renderings, scales the shapes horizontally, while squeezing, in the third renderings, does it in the vertical direction. In both cases the dimensions have to be adapted. This is not the case when we slant. The last two samples in a row have an increased weight, and these are the more tricky cases because here one can argue how to scale and reposition a shape. When a shape is above the baseline we increase the height, and when it goes below we increase the depth. The engine is capable to increase the width, height and depth and shift the shape a little. It only makes sense to adapt the height and depth when they are non-zero. It will never be perfect, but this feature is not perfect anyway.

The way fonts are set up in a  $\text{T}_{\text{E}}\text{X}$  macro package often originates in the past, if only because it came with fonts. The Computer Modern fonts are among the few that have multiple design sizes. However, the collection is pretty much based on a ten point design. For math there are seven and five point variants for the script sizes, for footnotes an eight point makes sense and section heads can use the larger twelve point plus the few larger sizes. Setting up a twelve point body font environment, as we have in  $\text{ConT}_{\text{E}}\text{Xt}$ , is quite doable with the fonts but for an eleven point body font more compromised have to be made.

One can wonder why in  $\text{ConT}_{\text{E}}\text{Xt}$  the ten point math setup of 10/7/5 became 12/9/7 instead of 12/8.4/6 and the reason is just that when there were still bitmap fonts one didn't want too many (intermediate) sizes. Anyway, we're sort of stuck with this default setup now, but nothing prevents users to redefine a body font environment.

Another speciality of  $\text{T}_{\text{E}}\text{X}$  (fonts) is that they have italic correction, something that lacks in OpenType fonts (apart from math but there it serves a different purpose). We can however emulate it, and in  $\text{ConT}_{\text{E}}\text{Xt}$  that is an option. Given that we have to make choices it is clear that the engine can only be supportive here, especially when we use the `\glyphslant` method.

A curious case is the following: in Computer Modern we find italic correction in the upright fonts, for instance between an 'f' and 'h'. Dealing with this automatically is impossible because italic correction is not to be applied between glyph runs of the same font.

By now it will be clear that when we talk fonts, from the perspective of  $\text{T}_{\text{E}}\text{X}$  we actually talk glyphs: the most prominent content item, although it is treated as an abstraction: a blob with dimensions and other properties. They are always wrapped in a box, often one that comes from the par builder where lines are packaged. They then travel around with the rest till the backend processes them and eventually discard the nodes that relate to them: glyph nodes.

When a character is entered it ends up in a list. In a traditional approach it will be packaged (hboxed) or enter the par builder. Before that happens font processing takes place optionally preceded by hyphenation. In  $\text{LuaMetaT}_{\text{E}}\text{X}$  before and after that callbacks can do all kind of things with the character (glyph) sequence. It is for that reason that in  $\text{ConT}_{\text{E}}\text{Xt}$  we keep them as (either or not private) Unicode, but other macro packages might decide otherwise. The character value is in the end just a lookup key for the engine.

A glyph node carries a lot of information and most relates not to processing a font but controlling other actions as well as possible tracing. Because setting and using is up to the macro package we keep the following simple. One can find examples in ConT<sub>E</sub>Xt and in the descriptions of nodes and Lua helpers.

A glyph carries the *font* identifier and a *character* code. The code is just the character from the input but any time a callback can change that. But in the end the backend has to know what it gets. Because the macro package implements the backend it has to be consistent but users don't need to know what actually happens, unless they plug in their own code. Of course the character code should relate to information passed to the engine, like dimensions. There is no standard so just assume that macro packages behave different. The font identifier combined with the character code that maps into the characters table passes to the engine provides the par builder and packager what it needs. There are no dimensions stored in the glyph nodes! But there are helpers that can provide the effective dimensions of a glyph at the Lua end.

A glyph node carries a *state* and *data*, both integers, that have no meaning in the engine. They are just efficient alternatives for attributes. In ConT<sub>E</sub>Xt they play a role in font rendering but again, there is no prescribed usage.

The *scale*, *xscale* and *yscale* fields in a glyph node reflect `\glyphscale`, `\glyphxscale`, `\glyphyscale` as set directly or via a `\fontspecdef`'d command. The *weight* and *slant* fields relate to `\glyphweight` and `\glyphslant`. These are used in for instance the by now default ConT<sub>E</sub>Xt compact font mode. So we can have the same font identifier with different scaling. Of course this comes at a price: instead of just picking up the width, height or depth from the font, the engine has to apply the scales to the natural dimensions. In practice this performance hit is compensated by savings elsewhere. But it does for instance means that in order to determine if two neighboring glyphs are from the same font in the traditional sense, scales as well as states and data fields have to be compared. Here is how that works in practice:

```
{\glyphscale 1000 infor}{\glyphscale 1000 mation}
{\glyphscale 1000 infor}{\glyphscale 1200 mation}
{\glyphweight 100 infor}{\glyphweight 120 mation}
```

We choose a font that has kerns:

-0.150 0.100 -0.150 0.100  
information information information

When a text gets hyphenated, the process is controlled by all kind of settings, some of which relate to the language, so we have a *language* field and for practical reasons also a *script* field but the engine only uses the first one. The left and right hyphenation minima (*lhmin* and *rhmin*) are also stored in each glyph so one can control them locally, not that we've seen users doing that.

We only mention the *control* and *option* fields because they reflect what actually is permitted in various stages. We also have a *protection* state, that can be used to prevent duplicate processing. There are a few state variables that keep track of glyph originating in a pre, post or replacement discretionary component (*discpart* and *disccode*).

The *expansion* field stores the effective expansion factor as determined by the par builder. The backend has to follow up on this. When fonts features are applied kerning (or positioning in OpenType speak) can be stored in the *left*, *right* and *raise* fields. This saves injecting kern nodes. The user applied `\glyphxoffset` and `\glyphyoffset` also are reflected in fields: *xoffset* and *yoffset*.

The final set of fields concern math, because after math has been processed glyphs is what we are left with. One can set a *group*, *index* and/or *properties*. These can come in handy when interpreting the stream (think of exporting, verbose math or tagging). Usage is very macro package specific.

The main message here is that in various stages of the rendering glyph fields are consulted, set, adapted. It definitely means that where in original  $\text{\TeX}$  character nodes were one memory word, in  $\text{\LuaMetaTeX}$  they are now 15 memory words. (At some point I might add some more details here.)

Closely related to glyph nodes, definitely from the perspective of processing fonts, are discretionary nodes. When you manually enter them the three components are:

`\discretionary {pre break} {post break} {replace}`

and when for instance an explicit hyphen - or a sequence of them that becomes a compound hyphen, is entered that also becomes such a triplet node. Of course the hyphenate machinery produces them in abundance.

In  $\text{\LuaMetaTeX}$  (as follow up on  $\text{\LuaTeX}$ ) we don't use the traditional  $\text{\TeX}$  approach of only a pre and post component combined with jumping over the replace. We have explicit *pre*, *post* and *replace* fields and these can have a list of glyphs (plus some more). A font processor has to look into these three streams and make decisions based on matches with preceding or following glyphs. Take it from us that this is a complex and not easy to follow process, especially not for complex fonts with contextual lookups. A word can have more than one discretionary.

Most room in the 13 memory word node goes to housekeeping these three components and that has to be managed carefully so from the Lua end control is restricted. In addition we have a *penalty* and *options* field. We also have a math specific *class* field (so yes, math can have discretionaries) and a state field *orphaned* that we use in the line-break routine. Overall it gives us a lot of control over the process of hyphenation and breaking content over lines.

Eventually these discretionaries disappear from the node list. One can decide to keep them but it makes little sense. We loose information when the lines are constructed so keeping the inline only leaves us with an incomplete picture. Instead we store information with the glyphs in the mentioned *disc\** fields so that we can to some extent reconstruct hyphenation points and provide visual feedback to the user on request; in the meantime  $\text{\ConTeXt}$  has a bit of a reputation for that kind of feedback. One lines are normalized, read: have a well defined final structure with respect to various space related properties, the fact that there are no longer discretionary nodes makes later processing of such lists a bit more efficient.

## 2.3 Math fonts

Support for math in an Unicode aware engine is also driven by the repertoire of characters and their organization in Unicode, as well as by OpenType math as cooked up by Microsoft with a bit of input from  $\text{\TeX}$  folk.

The engine is agnostic when it comes to Unicode: there are no character codes interpreted in special ways. There are math alphabets but these are not special: in a traditional eight bit engine we have families to deal with them, in a Unicode aware engine there are several solutions. The most important character property that has some consequence is the math class but for dealing with that we're on our own anyway. Everything Unicode related is up to  $\text{\ConTeXt}$  to deal with, and it is the macro package that drives the engine, using the constructs that are available, like atoms with specific classes, fractions, accents, delimiters, fences, radicals, operators etc.

When it comes to fonts it is more complex. The OpenType math standard is driven by the fact that MS Word provides a math editor and therefore needs a font. That font is Cambria and it is (at the time of writing this) the only font that comes from the origin. It has not been extended, nor fixed so basically what is in there kind of has become the standard. The other OpenType math fonts are a curious mix of old and new technology and again not much has happened there.

Now, when it comes to choices here, a few can be made based on conclusions drawn during decades of dealing with these fonts and the assumed technology.

- There has been no real developments so we can just assume that what we got is what we will have forever. Cambria is and remains the standard, quite some fonts shipped with  $\text{T}_{\text{E}}\text{X}$  have issues that will stay, and new fonts, especially when developed outside  $\text{T}_{\text{E}}\text{X}$ 's scope likely also have issues, because, after all, what is used for testing them?
- Only a few renders support the new technology. It is unlikely that MS Word will change and basically  $\text{X}_{\text{E}}\text{T}_{\text{E}}\text{X}$  and  $\text{LuaT}_{\text{E}}\text{X}$  are also frozen. On the web old school fonts are used, at least till 2023. Plenty of time went by since the beginning of the century and nothing improved.
- The most important font properties that play a role are parameters, italic correction, variants and extensibles, anchors for accents, stylistic alternates, script alternates and staircase kerns. There are some rules of how to apply italic correction, but many fonts make them unapplicable. The same is true for anchors and kerns. There are only top kerns.
- Italic correction is a flawed concept and we decided to just ignore them: when specified we add it to the width and discard them afterwards. The value is translated into a bottom right corner kern. For large operators we translate them to top and bottom accents.
- Top accents can be flawed so in many cases we can just ignore them. They only make sense for italic shapes anyway.
- Staircase kerns are a nice idea but make no sense. First of all they concern two characters, nucleus and script, but we can also have accents, fraction, fenced stuff and other constructs in scripts so instead we prefer a system of corner kerns. Also, we noticed that staircase kerns are often implemented partially and even then not that well, probably because there was no way to test them. Even worse is that when they are inconsistent formulas can look rather inconsistent. So, we translate staircase kerns into corner kerns and add and/ overload them by corner kerns. These kerns can then be applied for any reasonable combination.
- Extensibles are mixed breed. Rules should be extensibles but aren't. Some snippets have Unicode points so they can be used to construct missing glyphs but the repertoire is inconsistent. Because we don't expect Unicode to adapt we therefore provide alternative solutions.
- The repertoire of math parameters is on the one hand incomplete and on the other hand less dependent on the font and more on intended usage. So, apart from a few, we end up with adapting to our needs. It is part of the more granular control that we wish.
- Gaps in alphabet vectors are a pain but the engine is agnostic of them. For some reason the  $\text{T}_{\text{E}}\text{X}$  community let itself down on this so it has to cope at the macro level. It is by now an old problem.




So, to summarize the font part, an alternative standard could discard the concept of italic correction and go for proper widths, a simplified corner kern model, provide top and bottom accents, prescribe a repertoire of extensibles and snippets and at least fill the gaps in alphabets instead of relying on

shared glyphs. It won't happen any time soon, but still we do follow that approach and have the engine ready for it. Because we adapt the fonts runtime to this, we can eventually remove all the code related to italic correction and staircase kerns, simply because it is not used.

## 2.4 Rules

The original  $\text{\TeX}$  engine actually has only two graphical elements: glyphs and rules. These have a width, height and depth and when decisions are made, for instance when deciding where to break a line, or when boxes are constructed these dimensions have to be known. Actually,  $\text{\TeX}$  doesn't really care what these elements are, it's the dimensions that matter most. Graphics for instance can be abstract objects, traditionally injected via so called specials wrapped into a box of given dimensions. The  $\text{\pdfTeX}$  and later engines added a native representation but basically it acted like a box (or rule if you like). It's the backend that turns glyphs, rules and these special boxes into something that one can see and print.

Rules have the three dimensions we mentioned. There are horizontal and vertical rules, but only at the primitives level. Once you specified an `\hrule` or `\vrule` it became a generic rule with the main difference being the default dimensions. A rule initializes with so called running dimensions, think of signals that the final dimension comes from the encapsulating box.

Here we have a vertical rule:  with width 3cm, height 5mm and depth 2mm. If we don't specify a width we get the default thickness of 0.4pt, as in  and when we prefix it with `\leaders` and let it follow by a `\hfill` we get this: .

When we put on an `\hrule` on an empty line the running width kicks in:



which is a feature that one can use in for instance tables. However the fact that we only talk rectangles means that there is only a limited repertoire of applications. In order to frame some text you need four (disconnected) rules, For a background fill you can use a single rule. There is also an application for rules that have height and depth but no width: these so called struts that can enforce vertical spacing and dimensions.

So what does  $\text{\LuaMetaTeX}$  bring to the rules? Because the engine itself is only interested in dimensions it's more about passing information to the backend. For this we have a few more fields in the rule nodes that can be set from Lua. This permits for instance to hook in  $\text{\MetaPost}$  graphics that adapt like rules. There are a few more primitives, one for making struts: they can take their dimensions from a character. In math mode they're invisible and don't influence inter-atom spacing but still take their role in determining dimensions. Then there are the virtual rules that have dimensions (to be used in the backend) but don't contribute in the frontend. The `\novrule` and `\nohrule` do contribute but are ignored in the backend so they are cheap alternatives for empty boxes with specific dimensions set.

Some rule subtypes are set by the engine, for instance the math engine marks over, under, fraction and radical rules. In Lua one can mark outline, user, box and image rules so that node list processors can take their properties into account when needed, the frontend is only interested in the dimensions and sees them as normal rules.



Here we have the following call:

```
\hrule height \strutht depth \strutdp on 0.04tw off 0.01tw \relax
```

The `on` and `off` are among the new keys and they do nothing at the  $\TeX$  end. It is the backend that will create the dash pattern. You can achieve the same effect with leaders but while here we have a single rule, for a leader the engine will make as many rules as are needed for this dash pattern. This is a good example of adding little to the fontend in order to make the backend do the job. In a similar fashion outlines are delegated. Other tricks involve offsets and there is room for some additional features but for now they are on the “Only when I need it.” list, after all we need something to wish for.

Like with glyphs we’ll quickly discuss what information travels with the nine memory word large rule nodes, but let’s first stress that because they are basically one of the two content items, it makes a lot of sense to see this blob with dimensions as more than rules. The fact that they have dimensions, means that routines that look at those, like a packager or line break routine, has only glyphs, rules and boxes to take into account when it comes to for instance height and depth. Adding a rule subtype is way cheaper than adding a new node type with dimensions because that would demand adaption of places where dimensions come into play but also Lua code that operates on lists.

This might be a good moment to mention that in  $\TeX$  engines traditionally fields like *width*, *height* and *depth* were kept in equivalent places in the memory word set so that macros could be used to access them. In  $\text{LuaMeta}\TeX$  we went more verbose and every node has its own accessors. This permits extending and makes for less potential errors. We leave it to the compiler to deal with the (a bit) more code that is needed.

Because we use rules as template for possible extensions but also for some control over typesetting we have more fields than the three dimensions. For instance we have *xoffset* and *yoffset* for a displacement and *left* and *right* for margins. Because rules are mode sensitive (horizontal vs. vertical) these last two can also result in top and bottom margins.

We have a *rulethickness* that can be used in the backend; the engine just passes it around. The same is true for the *data* field but some of the options in *options* are there for the engine.

There are also shared fields, think *extra\_1* and *extra\_2*, but their convenient names depend on the subtype, so we have *lineon* and *lineoff* for user rules that permit implementing a dashed rule. Strut rules provide *font* and *character*. A virtual rule overloads the two margin fields and thereby can provide the virtual dimensions while the engine calculates with zero dimensions in the usual fields. The *discardable* field is there for internal purposes (the balancing mechanism). For sure there will be more in due time.

## 2.5 Paragraphs

A lot can be said about paragraphs but we keep it short here. Much more can be found in for instance the articles that we wrote on the subject. When you enter (or generate) text it will be added to a list (of nodes). That list can become a horizontal box, vertical box, or end up in the main vertical list. When we go vertical the list will be split in lines and the process is called line breaking. Between the lines we can get penalties that tell the machinery how a paragraph of lines can be split over page boundaries.

When breaking the engine can use up to three passes: a first pass that uses **\pretolerance** as criterion, a tolerant pass with hyphenation enabled using **\tolerance** and an emergency pass that kicks

in `\emergencystretch` when set. In LuaMetaTeX we can have additional passes that come online depending on criteria and/or thresholds; search for `\parpasses` to learn more about this.

The par builder in LuaMetaTeX has more features that users can control and also normalized the resulting lines so that later on from the Lua end they can be manipulated easier. There are also ways to let embedded inserts, marks and (v)adjusts migrate to the outer level. All this takes more runtime than in original TeX but in practice one won't really notice this because we gain in other places.

Most or what is new is available as features in ConTeXt, most noticeably in extra keys to `\setupalign`. It is also good to know that we have ways to hook specific features in what is called 'wrapping up paragraph'. Also, contrary to traditional TeX we configured ConTeXt to use the mechanism that freezes paragraph specific parameters with the current paragraph so that there is no (or at least less) interference with grouping.

## 2.6 Pages

The page builder is less complex than the par builder as it doesn't really optimize. When the target size overflows it backtracks to the last best break. The main complication is in handling the inserts: these need to stay with the content and therefore can break over a page boundary.

In LuaMetaTeX we added only a few features like `\pageextragoal` for some slack in calculations and we also added the more explicit `\pagevsize` and a few state access primitives. We might at some point extend this builder a bit although the 'balance' mechanism (that for instance in ConTeXt is used in column sets) already provides a multi-pass solution.

## 2.7 Alignments

Alignments are on the one hand an independent builder but because cells in tables are kind of independent snippets this mechanism is also very much mixed in the parser. The engine is, when it comes to processing content, in text mode, math mode and both these states can happen inside alignments. When the alignment (group) is finished the table will be constructed from the snippets which happens in a few steps because the dimensions can depend on the content of a whole row of column.

This mechanism is rather straightforward if we forget about possible look-ahead issues in the 'preamble parsing' and 'determining if we're done'. This issue is a bit less problematic in LuaMetaTeX because we can define macros as being `\noaligned` which instructs the scanner to not expand but assume we're still doing table (cells).

Compared to LuaTeX there are some extras, like setting attributes on cells, as well as optimizations, like ignoring zero `\tabskip` which makes tables that span hundreds of pages and many columns less memory hungry.

## 2.8 Adjusts

You can put stuff before and after lines using `\vadjust` and at the edges using `\localleftbox` and alike. Both are seen in the par builder, where the boxes contribute to the dimensions and the adjusted material is inserted when the paragraph is wrapped up and contributed to the current list. In LuaMetaTeX these mechanism have been extended so that we can actually use them in a meaningful way.

## 2.9 Marks

These signals in the text are used for managing (for instance) running headers and a few extra features have been added, like migration to an outer level and resets. In MkIV we handled marks in Lua but with LuaMetaTeX it makes sense to use the engine.

## 2.10 Inserts

Inserts are signals that end up in lines and migrate to the outer level, that is the main vertical list. An example of usage is footnotes. In the main vertical list they are bound to the line they relate to so that the page builder can make sure that they end up on the same page. In LuaMetaTeX they can bubble up from deeply nested boxes. Contrary to the traditional binding of an insert class to various registers in LuaMetaTeX they can be managed independently which means that they have more properties.

## 2.11 Boxes

Boxes are one of the most important structures. Eventually the result is a bunch of nested boxes with glyphs, kerns, glue and so called whatsits that the backend will convert into something, like a pdf file. We have a low level manual on boxes and their many properties.

Where glyphs are the visual elements, boxes are invisible wrappers. A line is a box that groups (collects) glyphs and spacing but we don't really see that box. In this paragraph we enable the ConTeXt visualizer so we do see the boxes when you zoom in. Every line is a `\hbox` with a height and depth depending on the content but a width determined by the `\hsize`. Of course we can have also boxes in the line, as we see with the TeX logo, where the lowered E is moved down boxed.

In a traditional engine box nodes have a width, height and depth field for dimensions but also a shift field that signal a displacement. Moving a box while still keeping its dimensions is used in the math builder and post line break routine but in LuaMetaTeX we did away with that in most places. The reason is that where in original TeX no one is confronted with these engine imposed/applied shifts, in an opened up LuaMetaTeX it can be confusing. Of course the field is still there, also because it's used in `\moveleft` and friends. In addition we can set offsets, orientation in four ways, anchor the box on corners and such. As a result we have more keywords to check when we set a box which actually was one of the reasons to optimize the keyword scanner.

## 2.12 Language

The language model in LuaMetaTeX is similar to LuaTeX. A glyph node has a language field that is used by the engine for hyphenation. There are some fields in the glyph node that carry states related to hyphenation and in LuaMetaTeX we have more control options. There are some text codes that one can see as related to languages, like `\lccode` and `\uccode` and even `\sfcode` but especially in a Unicode environment the macro package likely will do some independent of these shared vectors.

Hyphenation patterns are loaded at runtime which saves on the size of the format file; after all we seldom need more than one, and pre-loading dozens makes little sense. The hyphenate and exception handlers provide features for compound words and penalties and also have callbacks to add additional functionality. Users will not directly mess with these and trust the macro package to do the right thing.

## 2.13 Math

Plenty has been written about the multi-year project of opening up and extending the math engine. Opening up and providing full control is part of supporting and experimenting with OpenType math fonts but we already discussed this in a previous section. Another aspect of opening up is making hard coded properties configureable, even if that feature will hardly be used, simply because the built-in defaults make sense. Then there is all kind of control over rendering that can be controlled by keywords to the math specific elements like atoms, fractions, operators, accents, radicals and fences.

Because traditional fonts are phased out in favour of (often flawed) OpenType variants much of what is new is also controlled by fonts, be it that we have our own extensions. In ConT<sub>E</sub>Xt mathfonts are tweaked to fit our model. Inter atom spacing, penalties, discretionaries, continuation scripts (think multiscripts, pre and post), additional classes, dictionaries, linebreaks, carrying properties over math groups, are all features that make it possible to render more precise math without the need for manual intervention. It often looks, for instance from posts on support platforms, that the more or less standard math has to come with tweaking your source; it has become an accepted practice. In ConT<sub>E</sub>Xt we always had structure and we added some more of that and because the math engine carries more information around we could eventually simplify some code otherwise done in Lua.

By looking at what ConT<sub>E</sub>Xt actually needs, we could decide to strip down the math engine (old as well as new features). We can also decide to eventually just assume wide fonts to be used and drop old font support. After all, because one has to load the fonts with Lua, it's not hard to map traditional fonts to (extended) OpenType alternatives, which is actually what we do anyway with for instance Antykwa.

## 2.14 Programming

There are some major extensions to the way one can program macros, of which we mention a few:

- Macros can have more complex definitions, for instance optional arguments, mandate braces, optional spaces between arguments.
- We have more conditionals and conditionals can be less nested by using `\orelse` and continued tests at the same nesting level.
- We have various kind of native loops which makes for more advanced fully expandable solutions.
- There are additional, more advanced, expression scanners for numbers (integers) and dimensions. In fact, when a value is needed these scanners can kick in (curly braced values).
- There are user units that hook into registers and other properties. Of course this feature is rather macro package dependent.
- We can have local expansion, a.k.a. 'local control' which means that the main loops basically acts as a function.
- There are more (powerful) input parsers at the Lua end which helps making extensions to the syntax without bloating the already large set of primitives.
- Macros can have properties that make them more robust in alignment and expansion contexts and can be protected against overloading.

There are many small extensions that are the result of years of experience with programming in the T<sub>E</sub>X language and accumulated observations. Of course most is driven by ConT<sub>E</sub>Xt development. Some of the new programming features are explained below.

## 2.15 Protection

The idea behind  $\text{\TeX}$  is that users define macros. However, when they do so in the perspective of a macro package there is the danger that core functionality can be overwritten. Now, one can of course make all primitives less accessible, for instance by some prefix. But that makes no real sense for features that belong to the language. When users use Camel Case for their names they're unlikely to run into issues, so while internal macros are actually prefixed, we don't do that with the primitives, so you can write code that looks  $\text{\TeX}$ .

Over time  $\text{Con}\text{\TeX}$ t has been ridiculed by non users for prefixing with `\do` or `\dodo` but that's by folk who love long (cryptic) names with many underscores and other inaccessible characters. The way we protect users from accidental overloading is by using the  $\text{LuaMeta}\text{\TeX}$  overload protection system. Macros (and primitives) can be tagged in way so that the engine can issue warning or even error in case of an undesirable definition.

There is of course some overhead involved in for instance every `\def` or `\let` but it is little and the engine is fast anyway.

## 2.16 Optimization

There are many places where the engine could be optimized without getting obscure. One reason is that the memory layout is somewhat different because we snap to 8, 16, 32 or 64 bits and the engine being a Unicode capable one already has more memory available in some places than what was needed. Also, knowing usage patterns, it was possible to identify possible bottlenecks and widen the necks.

Furthermore, it was possible to improve input handling, logging, save stack usage, keyword parsing, expressions, and much more. On the other hand nodes became larger so there we loose some. The  $\text{LuaMeta}\text{\TeX}$  engine is faster than  $\text{Lua}\text{\TeX}$ , although some of the gain is lost on the fact that one needs to use Lua backend.

## 2.17 Input

The input can come from files, token lists, macros and Lua which means many places. When it comes from Lua it can be tokens, nodes, string, and each has its special way of handling and the engine has to keep track of this when it accumulated the input that pops up after a Lua call. This is done as efficient as possible without sacrificing performance. The fact that we have utf should not have too much impact.

## 2.18 Nesting

When you enter a group a stack boundary is set and when some value changes the original value is pushed on the stack. After leaving the group values are restored. The engine tries to avoid redundant actions which improves memory usage and runtime.

Every macro expansion, opened file, expanded token list, etc. pushes the input stack and that comes with overhead. Again we have tried to minimize the impact and thereby gain a bit over  $\text{Lua}\text{\TeX}$ .

Other stacks like those used by math, alignment, conditionals, expressions etc. have also been improved some. On the other hand, by unweaving some shared code there can be a price to pay, but as with everything usage patterns indicate no penalty here.

## 2.19 Conditions

We already had more conditionals in LuaT<sub>E</sub>X but again the repertoire of conditionals has been extended. This permits us to remove some middle-layer helpers and stay closer to the core language. It also helps to improve performance.

Another important addition has been `\orelse` than permits us to write test in a way similar to what other language provide with for instance `elseif` or `else if`.

## 2.20 Macros

Expanding macros happens a lot especially in a more complex macro package. This means that adding features in that area can have a large impact on runtime. Nevertheless the argument parser now provides a few handfuls of variants in picking up arguments with out noticeable degradation, especially because these new features can gain performance.

At the same time there have been some optimizations in storing macro related states, checking and accessing parameters. There are additional (internal) classes of macros that make for a more natural implementation; for instance `\protected` macros are now first class commands.

## 2.21 Keywords

Some primitives accept one or more keywords and LuaMetaT<sub>E</sub>X adds some more. In order to deal with this efficiently the keyword scanner has been optimized, where even the context was taken into account. As a result the scanner was quite a bit faster. This kind of optimization was a graduate process the eventually ended up in what we have now. In traditional T<sub>E</sub>X (and also LuaT<sub>E</sub>X) the order of keywords is sometimes mixed and sometimes prescribed. In most cases only one occurrence is permitted. So, for instance, this is valid in LuaT<sub>E</sub>X:

```
\hbox attr 123 456 attr 123 456 spread 10cm { }
\hrule width 10cm depth 3mm
\hskip 3pt plus 2pt minus 1pt
```

The `attr` comes before the `spread`, rules can have multiple mixed dimension specifiers, and in glue the optional `minus` part always comes last. The last two commands are famous for look ahead side effects which is why macro packages will end them with something not keyword, like `\relax`, when needed.

In LuaMetaT<sub>E</sub>X the following is okay. Watch the few more keywords in box and rule specifications.

```
\hbox reverse to 10cm attr 123 456 orientation 4 xoffset 10pt spread 10cm { }
\hrule xoffset 10pt width 10cm depth 3mm
\hskip 3pt minus 1pt plus 2pt
```

Here the order is not prescribed and, as demonstrated with the box specifier, for instance dimensions (specified by `to` or `spread` can be overloaded by later settings. In case you wonder if that breaks compatibility: in some way it does but bad or sloppy keyword usage breaks a run anyway. For instance minuscule results in `minus` with no dimension being seen. So, in the end the user should not noticed it and when a user does, the macro package already had an issue that had to be fixed.

## 2.22 Directions

The directional model in LuaMetaT<sub>E</sub>X is a simplified version the the model used in LuaT<sub>E</sub>X. In fact, not much is happening at all: we only register a change in direction. The approach is that we try to make node lists balanced but also try to avoid some side effects. What happens is quite intuitive if we forget about spaces (turned into glue) but even there what happens makes sense if you look at it in detail. However that logic makes in-group switching kind of useless when no properly nested grouping is used: switching from right to left several times nested, results in spacing ending up after each other due to nested mirroring. Of course a sane macro package will manage this for the user but here we are discussing the low level injection of directional information.

This is what happens:

```
\textdirection 1 nur {\textdirection 0 run \textdirection 1 NUR} nur
```

This becomes stepwise:

```
injected: [push 1]nur {[push 0]run [push 1]NUR} nur
balanced: [push 1]nur {[push 0]run [pop 0][push 1]NUR[pop 1]} nur[pop 0]
result   : run {RUNrun } run
```

And this:

```
\textdirection 1 nur {nur \textdirection 0 run \textdirection 1 NUR} nur
```

becomes:

```
injected: [+TRT]nur {nur [+TLT]run [+TRT]NUR} nur
balanced: [+TRT]nur {nur [+TLT]run [-TLT][+TRT]NUR[-TRT]} nur[-TRT]
result   : run {run RUNrun } run
```

Now, in the following examples watch where we put the braces:

```
\textdirection 1 nur {{\textdirection 0 run} {\textdirection 1 NUR}} nur
```

This becomes:

```
run RUN run run
```

Compare this to:

```
\textdirection 1 nur {{\textdirection 0 run }{\textdirection 1 NUR}} nur
```

Which renders as:

```
run RUNrun run
```

So how do we deal with the next?

```
\def\ltr{\textdirection 0\relax}
\def\rtl{\textdirection 1\relax}
```

```
run {\rtl nur {\ltr run \rtl NUR \ltr run \rtl NUR} nur}
run {\ltr run {\rtl nur \ltr RUN \rtl nur \ltr RUN} run}
```

It gets typeset as:

```
run run RUNrun RUNrun run
run run runRUN runRUN run
```

We could define the two helpers to look back, pick up a skip, remove it and inject it after the dir node. But that way we loose the subtype information that for some applications can be handy to be kept as-is. This is why we now have a variant of `\textdirection` which injects the balanced node before the skip. Instead of the previous definition we can use:

```
\def\ltr{\linedirection 0\relax}
\def\rtl{\linedirection 1\relax}
```

and this time:

```
run {\rtl nur {\ltr run \rtl NUR \ltr run \rtl NUR} nur}
run {\ltr run {\rtl nur \ltr RUN \rtl nur \ltr RUN} run}
```

comes out as a properly spaced:

```
run run RUN run RUN run run
run run run RUN run RUN run
```

Anything more complex than this, like combination of skips and penalties, or kerns, should be handled in the input or macro package because there is no way we can predict the expected behavior. In fact, the `\linedirection` is just a convenience extra which could also have been implemented using node list parsing.

Directions are complicated by the fact that they often need to work over groups so a separate grouping related stack is used. A side effect is that there can be paragraphs with only a local par node followed by direction synchronization nodes. Paragraphs like that are seen as empty paragraphs and therefore ignored. Because `\noindent` doesn't inject anything but a `\indent` injects an box, paragraphs with only an indent and directions are handles and paragraphs with content. When indentation is normalized a paragraph with an indentation skip is seen as content.

## 2.23 Hooks

In many places callbacks are possible that can be used for implementing extensions or extensive tracing. Of course usage is macro package dependent and users should be aware of possible interferences when callbacks are chained. There are ways to block changes. Compared to LuaTeX, some callbacks are mandate, like reading from files or dealing with (and even loading) fonts. Some callbacks can replace built-in functionality but that will probably seldom be done.

Although officially callbacks are the way to extend the engine, we did in many places add functionality, simply because it integrates better in already complex features (like the par builder) and it is also faster.

## 2.24 Expressions

The e-TeX expression scanner has been optimized and extended with a `\divide` compatible operator. In addition we have a scanner with more features and another (experimental) one that does operator

priorities proper (and internally uses an reverse Polish stack approach). When a number or dimension is expected a braced value is parsed as extended expression.

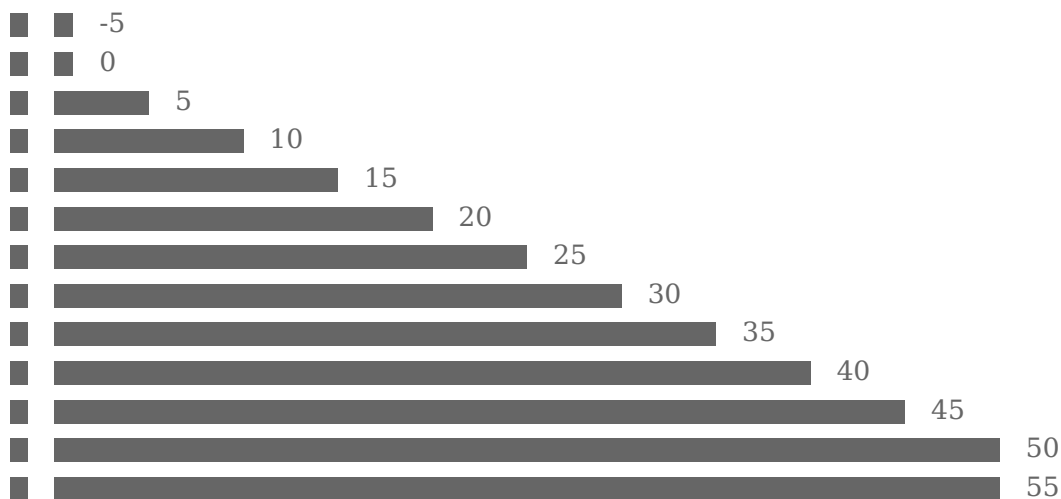
## 2.25 Units

The familiar  $\text{\TeX}$  units like  $\text{pt}$  and  $\text{cm}$  are supported but since the 2021 Con $\text{\TeX}$ t meeting we also support the Knuthian Potrzebie, cf. [en.wikipedia.org/wiki/Potrzenie](https://en.wikipedia.org/wiki/Potrzenie). The two character acronym is  $\text{dk}$ . One  $\text{dk}$  is  $6.43985\text{pt}$ . This unit is particularly suited for offsets in framed examples.

In 2023 we added the Edith ( $\text{es}$ ) and Tove ( $\text{ts}$ ) as metric replacements for the inch ( $\text{in}$ ). As with the  $\text{dk}$  more background information can be found in documents that come with Con $\text{\TeX}$ t and user group journals. The  $\text{eu}$  unit starts out as one  $\text{es}$  but can be scaled with  $\text{\eufactor}$ .

```
\localcontrolledloop -5 55 5 {  
  \eufactor=\currentloopiterator  
  \dontleavehmode\strut  
  \vrule height .1es depth .25ts width 1dk\relax\quad  
  \vrule height .1es depth .25ts width 1eu\relax\quad  
  \the\currentloopiterator  
  \par  
}
```

This example code shows all four new units. Watch how  $\text{\eufactor}$  is clipped to a value in the range 1 – 50. The default factor of 10 makes the European Unit equivalent to ten Toves or one Edith.



In addition to these there can be user units but because these are macro package dependent they are not discussed here.

## 2.26 Local control

There are a few new primitives that permit what we call local controlled expansion. This permits for instance expanding non expandable macros and even typesetting inside an expansion context like  $\text{\edef}$ . Regular  $\text{\TeX}$  has a main loop to where it returns after every primitive action, but local control let the engine go into a nested main loop.

## 2.27 Overload protection

Protection is achieved via prefixes. Depending on the value of the `\overloadmode` variable warnings or errors will be triggered. Examples of usage can be found in some documents that come with ConT<sub>E</sub>Xt, so here we just stick to the basics.

```
\mutable \def\foo{...}
\immutable\def\foo{...}
\permanent\def\foo{...}
\frozen \def\foo{...}
\aliased \def\foo{...}
```

A `\mutable` macro can always be changed contrary to an `\immutable` one. For instance a macro that acts as a variable is normally `\mutable`, while a constant can best be immutable. It makes sense to define a public core macro as `\permanent`. Primitives start out a `\permanent` ones but with a primitive property instead.

```
\let\relaxone \relax 1: \meaningfull\relaxone
\aliased \let\relaxtwo \relax 2: \meaningfull\relaxtwo
\permanent\let\relaxthree\relax 3: \meaningfull\relaxthree
```

The `\meaningfull` primitive is like `\meaning` but report the properties too. The `\meaningless` companion reports the body of a macro. Anyway, this typesets:

```
1: \relax
2: primitive \relax
3: permanent \relax
```

So, the `\aliased` prefix copies the properties. Keep in mind that a macro package can redefine primitives, but `\relax` is an unlikely candidate.

There is an extra prefix `\noaligned` that flags a macro as being valid for `\noalign` compatible usage (which means that the body must contain that one). The idea is that we then can do this:

```
\permanent\protected\noaligned\def\foo{\noalign{...}} % \foo is unexpandable
```

that is: we can have protected macros that don't trigger an error in the parser where there is a look ahead for `\noalign` which is why normally protection doesn't work well. So: we have macro flagged as permanent (overload protection), being protected (that is, not expandable by default) and a valid equivalent of the `noalign` primitive. Of course we can also apply the `\global` and `\tolerant` prefixes here. The complete repertoire of extra prefixes is:

---

|           |  |
|-----------|--|
| frozen    | a macro that has to be redefined in a managed way              |
| permanent | a macro that had better not be redefined                       |
| primitive | a primitive that normally will not be adapted                  |
| immutable | a macro or quantity that cannot be changed, it is a constant   |
| mutable   | a macro that can be changed no matter how well protected it is |

---

|          |   |
|----------|---|
| instance | a macro marked as (for instance) be generated by an interface |
|----------|---|

---

|           |   |
|-----------|---|
| noaligned | the macro becomes acceptable as <code>\noalign</code> alias |
|-----------|---|

---

|            |  |
|------------|--|
| overloaded | when permitted the flags will be adapted             |
| enforced   | all is permitted (but only in zero mode or ini mode) |

---

|          |   |
|----------|---|
| aliased  | the macro gets the same flags as the original   |
| untraced | the macro gets a different treatment in tracing |

The not yet discussed `\instance` is just a flag with no special meaning which can be used as classifier. The `\frozen` also protects against overload which brings amount of blockers to four.

To what extent the engine will complain when a property is changed in a way that violates the flags depends on the parameter `\overloadmode`. When this parameter is set to zero no checking takes place. More interesting are values larger than zero. If that is the case, when a control sequence is flagged as mutable, it is always permitted to change. When it is set to immutable one can never change it. The other flags determine the kind of checking done. Currently the following overload values are used:

|   |         | immutable | permanent | primitive | frozen | instance |
|---|---------|-----------|-----------|-----------|--------|----------|
| 1 | warning | *         | *         | *         |        |          |
| 2 | error   | *         | *         | *         |        |          |
| 3 | warning | *         | *         | *         | *      |          |
| 4 | error   | *         | *         | *         | *      |          |
| 5 | warning | *         | *         | *         | *      | *        |
| 6 | error   | *         | *         | *         | *      | *        |

The even values (except zero) will abort the run. A value of 255 will freeze this parameter. At level five and above the `\instance` flag is also checked but no drastic action takes place. We use this to signal to the user that a specific instance is redefined (of course the definition macros can check for that too).

The `\overloaded` prefix can be used to overload a frozen macro. The `\enforced` is more powerful and forces an overload but that prefix is only effective in ini mode or when it's embedded in the body of a macro or token list at ini time unless of course at runtime the mode is zero.

So far for a short explanation. More details can be found in the `ConTEXt` documentation where we can discuss it in a more relevant perspective. It must be noted that this feature only makes sense a controlled situation, that is: user modules or macros of unpredictable origin will probably suffer from warnings and errors when de mode is set to non zero. In `ConTEXt` we're okay unless of course users redefine instances but there a warning or error is kind of welcome.

There is an extra prefix `\untraced` that will suppress the meaning when tracing so that the macro looks more like a primitive. It is still somewhat experimental so what gets displayed might change.

The `\letfrozen`, `\unletfrozen`, `\letprotected` and `\unletprotected` primitives do as their names advertise. Of course the `\overloadmode` must be set so that it is permitted.

## 2.28 Specifications

We need to discuss specifications and this will be a bit more detailed in terms of mentioning primitives. In original `TEX` we have `\parshape`. This is an array of indentations and widths with a variable number of entries. The engine manages an array of memory words from which it can take slices called nodes. The start of such a slice is a node pointer (actually an index in that memory array). A paragraph shape is stored in such a slice. Once it's no longer used the node is returned to a pool and can be used again later. When the engines runs low on memory it can combine pooled nodes and these shape nodes are

a good candidate for that as they can be large. But it is suboptimal. The e- $\text{\TeX}$  engine introduced more arrays, like  $\backslash\text{widowpenalties}$  and in

LuaMeta $\text{\TeX}$  we added for instance  $\backslash\text{parpasses}$ . We also extended the Lua $\text{\TeX}$  initial par node with many more fields, and some of these point to these variable nodes, for instance  $\backslash\text{linepenalties}$  or  $\backslash\text{orphanpenalties}$  and we make copy of these, unless, as we will see, they are defined as constant. The more extensive usage of these variables nodes made for a change in approach. These arrays are now small fixed size nodes with a pointer to a dynamically allocated array of data. This comes at some cost but on a modern machine that is not much. The advantage is that we are less likely to run out of node memory. The generic node and mechanism that manages are called specifications.

Original  $\text{\TeX}$  has only  $\backslash\text{parshape}$ , e- $\text{\TeX}$  added four and LuaMeta $\text{\TeX}$  went on adding:

|   |                     |
|---|---------------------|
| $\backslash\text{parshape}$                               | dimension pairs     |
| $\backslash\text{interlinepenalties}$                     | integer pairs       |
| $\backslash\text{clubpenalties}$                          | integer pairs       |
| $\backslash\text{widowpenalties}$                         | integer pairs       |
| $\backslash\text{displaywidowpenalties}$                  | integer pairs       |
| $\backslash\text{adjacentdemerits}$                       | integer pair        |
| $\backslash\text{balancefinalpenalties}$                  | integer pairs       |
| $\backslash\text{balancepasses}$                          | multiple field sets |
| $\backslash\text{balanceshape}$                           | multiple field sets |
| $\backslash\text{brokenpenalties}$                        | integer pairs       |
| $\backslash\text{fitnessclasses}$                         | integers            |
| $\backslash\text{mathbackwardpenalties}$                  | integer pairs       |
| $\backslash\text{mathforwardpenalties}$                   | integer pairs       |
| $\backslash\text{orphanlinefactors}$                      | integers            |
| $\backslash\text{orphanpenalties}$                        | integer pairs       |
| $\backslash\text{parpassesexception}$                     | multiple field sets |
| $\backslash\text{parpasses}$                              | multiple field sets |
| $\backslash\text{toddlerpenalties}$                       | integer pairs       |
| $\backslash\text{specificationdef}\backslash\text{count}$ | integer (pairs)     |
| $\backslash\text{specificationdef}\backslash\text{dimen}$ | dimension (pairs)   |
| $\backslash\text{specificationdef}\backslash\text{float}$ | posit (pairs)       |

We set these specification according to their purpose but it always starts with a counter indicating how many entries to expect, where zero resets the specification.

```
 $\backslash\text{somespecification}$ 
  count
  [options]
  one or more [ $\text{single}$ | $\text{pair}$ | $\text{fieldset}$ ]
```

We can't set individual fields, it always has to be a whole specification, but we can get fields values. In e- $\text{\TeX}$  we have  $\backslash\text{parshapelength}$ ,  $\backslash\text{parshapeindent}$  and (weirdly named)  $\backslash\text{parshapedimen}$  which best can be aliased to  $\backslash\text{parshapewidth}$ . Of course one can wonder why these are needed. For balancing shapes we have  $\backslash\text{balanceshapevsize}$ ,  $\backslash\text{balanceshapetopspace}$  and  $\backslash\text{balanceshapebottomspace}$ . The passes don't have such introspection helpers. In order not to drown in primitives just for the sake of tracing we added a few generic accessor helpers that can be used like:

```
 $\backslash\text{widowpenalties}$  5 option 2 100 150 200 250 300 350 400 450 500 550
```

```

\the \specificationcount \widowpenalties % here 5
\the \specificationoptions \widowpenalties % bit 2 set when double
\the \specificationfirst \widowpenalties 3 % penalty 3 left (300 )
\the \specificationsecond \widowpenalties 3 % penalty 3 right (350)

```

We use these primitives to implement a serializer in ConT<sub>E</sub>Xt so that we can say:

```

\parshape 3 0mm \hsize 20mm {\hsize-20mm} 30mm {\hsize-30mm} \relax
\thespecification\parshape

```

and get:

```
3: 0.0pt,513.00317pt 56.9055pt,456.09767pt 85.35826pt,427.64491pt.
```

When `\the` is applied to a specification with double entries you need to pass an extra subindex. Per tradition `\the\widowpenalties` takes an integer argument as index into the array. A zero value returns the size. A minus one will skip the index scanning and when we have a left- and right page penalty set we need to pass the subindex. The minus one permits us to overload the singular ones:

```

\permanent\protected\untraced\def\widowpenalty {\widowpenalties \minusone} % once
\permanent\protected\untraced\def\clubpenalty {\clubpenalties \minusone} % once
\permanent\protected\untraced\def\displaywidowpenalty{\displaywidowpenalties\minusone} % once
\permanent\protected\untraced\def\brokenpenalty {\brokenpenalties \minusone} % singular anyway
\permanent\protected\untraced\def\orphanpenalty {\orphanpenalties \minusone} % once
\permanent\protected\untraced\def\toddlerpenalty {\toddlerpenalties \minusone} % once
\permanent\protected\untraced\def\interlinepenalty {\interlinepenalties \plusone} % repeats
\permanent\protected\untraced\def\adjdemerits {\adjacentdemerits \minusone}

```

And we can actually at some point to decide to drop the e-<sub>T</sub><sub>E</sub>X ones:

```

\permanent\protected\untraced\def\parshapelength{\specificationcount \parshape}
\permanent\protected\untraced\def\parshapeindent{\specificationfirst \parshape}
\permanent\protected\untraced\def\parshapewidth {\specificationsecond\parshape}

\aliased\let\parshapedimen\parshapewidth % weird etex name

```

## 2.29 Tracing

There is are more tracing options, like in math, alignments and inserts, and tracing can be more detailed. This is partly a aide effect of the need for exploring new features. Tracing is not always compatible, if only because there are more possibilities, for instance in the way macros are defined and can handle arguments.



constructions



## 3 Constructions

### 3.1 Introduction

This is more a discussion of the way some constructs in for instance math work. It will never be exhausting and mostly is for our own usage. We don't discuss all the options but many are interfaced in higher level macros in ConT<sub>E</sub>Xt. This chapter will gradually grow, depending on time and mood.

### 3.2 Boxes

Boxes are very important in T<sub>E</sub>X. We have horizontal boxes and vertical boxes. When you look at a page of text, the page itself is a vertical box, and among other things it packs lines that are themselves horizontal boxes. The lines that make a paragraph are the result of breaking a long horizontal box in smaller pieces.

|   |
|---|
| This is a vertical box. It has a few lines            |
| of text that started out as one long line             |
| but has been broken in pieces. Doing                  |
| this as good as possible is one of T <sub>E</sub> X's |
| virtues.  |

There is a low level manual on boxes so here we can limit the discussion to basics. A box is in T<sub>E</sub>X speak a node. In traditional T<sub>E</sub>X it has a width, height, depth and shift.



Here we see a box and the gray line is called the baseline, the height goes up and the depth goes down. Normally the height and depth are determined by what goes in the box but they can be changed as we like.

```
\setbox\scratchboxone\ruledhpack{SHIFT 1}
\setbox\scratchboxtwo\ruledhpack{SHIFT 2}
```

```
\boxshift\scratchboxtwo 1ex \dontleavehmode \box\scratchboxone\box\scratchboxtwo
```

```
\setbox\scratchboxone\ruledvpack{SHIFT 3}
\setbox\scratchboxtwo\ruledvpack{SHIFT 4}
```

```
\boxshift\scratchboxtwo 1ex \box\scratchboxone\box\scratchboxtwo
```

In this example you'll notice that the shift depends on the box being horizontal or vertical. The primitives `\raise`, `\lower`, `\moveleft` and `\moveright` can be used to shift a box.

|         |
|---------|
| SHIFT 1 |
| SHIFT 2 |
| SHIFT 3 |
| SHIFT 4 |

The reason why we have the shift property is that it is more efficient than wrapping a box in another box and shifting with kerns. In that case we also have to go via a box register so that we can manipulate the

final dimensions. Another advantage is that the engine can use shifts to position for instance elements in a math formula and even the par builder used shifts to deal with positioning the lines according to shape and margin. In LuaMetaTeX the later is no longer the case.

Inside a box there can be mark (think running headers), insert (think footnotes) and adjust (think injecting something before or after the current line) nodes. The par builder will move this from inside the box to between the lines but when boxes are nested too deeply this won't happen and they get lost. In LuaMetaTeX these objects do bubble up because we make them box properties. So, in addition to the dimensions and shift a box also has migration fields.

In the low level manuals you can find examples of accessing various properties of boxes so here we stick to a short description. The reason for mentioning them is that it gives you an idea of what goes on in the engine.

| field         | usage   |
|---------------|---|
| width         | the (used) width  |
| height        | the (used) height   |
| depth         | the (used) depth  |
| shift_amount  | the shift (right or down)                                       |
| list          | pointer to the content  |
| glue_order    | the calculated order of glue stretch of shrink                  |
| glue_sign     | the determined sign of glue stretch of shrink                   |
| glue_set      | the calculated multiplier for glue stretch or shrink            |
| geometry      | a bit set registering manipulations                             |
| orientation   | positional manipulations  |
| w_offset      | used in horizontal movement calculations                        |
| h_offset      | used in vertical movement calculations                          |
| d_offset      | used in vertical movement calculations                          |
| x_offset      | a horizontal shift independent of dimensions                    |
| y_offset      | a vertical shift independent of dimensions                      |
| axis          | the math axis   |
| dir           | the direction the box goes to (l2r or r2l)                      |
| package_state | a bitset indicating how the box came to be as it is             |
| index         | a (system dependent) identifier                                 |
| pre_migrated  | content bound to the box that eventually will be injected       |
| post_migrated | idem  |
| pre_adjusted  | idem  |
| post_adjusted | idem  |
| source_anchor | an identifier bound to the box                                  |
| target_anchor | idem  |
| anchor        | a bitset indicating where and how to anchor                     |
| except        | carried information about additional virtual depth              |
| exdepth       | additional virtual depth taken into account in the page builder |

We have the usual dimension but also extra ones that relate to `\boxxoffset` and `\boxyoffset` (these are virtual) as well as `\boxxmove` and `\boxymove` (these influence dimensions). The `\boxorientation` also gets registered. The state fields carry information that is used in various places, the pre and post fields relate to the mentioned embedded content. Anchors are just there so that a macro package can

play with this and excepts refer to an additional dimensions that is looked at in the page builder, for instance in order to prevent a page break at an unlucky spot. It all gives an indication of what we are dealing with.

### 3.3 Math style variants

The LuaMetaTeX math engine is a follow up on the one in LuaTeX. That one gradually became more configurable in order to deal with both traditional fonts and OpenType fonts. In LuaMetaTeX much has been redone, opened up and extended. New mechanisms and constructs have been added. In the process hard coded heuristics with regards to math styles inside constructions were made configurable, a feature that is probably not used much, apart from experimenting. A side effect is that we can show how the engine is set up, so we do that when applicable.

| construct                                | value      | preset name       |
|--|------------|-------------------|
| <code>\Umathoverlinevariant</code>       | 0x11335577 | cramped           |
| <code>\Umathunderlinevariant</code>      | 0x01234567 | normal            |
| <code>\Umathoverdelimitervariant</code>  | 0x45456767 | small             |
| <code>\Umathunderdelimitervariant</code> | 0x45456767 | small             |
| <code>\Umathdelimiterovervariant</code>  | 0x01234567 | normal            |
| <code>\Umathdelimiterundervariant</code> | 0x01234567 | normal            |
| <code>\Umathhextensiblevariant</code>    | 0x01234567 | normal            |
| <code>\Umathvextensiblevariant</code>    | 0x01234567 | normal            |
| <code>\Umathfractionvariant</code>       | 0x11335577 | cramped           |
| <code>\Umathradicalvariant</code>        | 0x11335577 | cramped           |
| <code>\Umathaccentvariant</code>         | 0x11335577 | cramped           |
| <code>\Umathdegreevariant</code>         | 0x67676767 | doublesuperscript |
| <code>\Umathtopaccentvariant</code>      | 0x11335577 | cramped           |
| <code>\Umathbottomaccentvariant</code>   | 0x11335577 | cramped           |
| <code>\Umathoverlayaccentvariant</code>  | 0x11335577 | cramped           |
| <code>\Umathnumeratorvariant</code>      | 0x23456767 | numerator         |
| <code>\Umathdenominatorvariant</code>    | 0x33557777 | denominator       |
| <code>\Umathsuperscriptvariant</code>    | 0x45456767 | small             |
| <code>\Umathsubscriptvariant</code>      | 0x55557777 | subscript         |
| <code>\Umathprimevariant</code>          | 0x45456767 | small             |
| <code>\Umathstackvariant</code>          | 0x23456767 | numerator         |

### 3.4 Math scripts

The basic components in a math formula are characters, accents, fractions, radicals and fences. They are represented in the to be processed node list as noads and eventually are converted in glyph, kern, glue and list nodes. Each noad carries similar but also specific information about its purpose and intended rendering. In LuaMetaTeX that is quite a bit more than in traditional TeX.

These noads are often called atoms. The center piece in a noad is called the nucleus. The fact that these noads also can have scripts attached makes them more like molecules. Scripts can be attached to the left and right, high or low. That makes fours of them: pre/post super/sub scripts. In LuaMetaTeX we also have a prime script, which comes on its own, above a post subscript or after the post superscript, if given.



Here the raised rectangle represents the prime. The large center piece is the nucleus. Four scripts are attached to the nucleus. The two smaller center pieces indicate follow up atoms. They make it possible to have multiple pre- and postscripts. For single scripts we get combinations like these:

$$\begin{array}{ccc} \begin{array}{c} c \\ d \end{array} X \begin{array}{c} a \\ b \end{array} & \begin{array}{c} d \\ b \end{array} X & \begin{array}{c} c \\ a \end{array} X \\ \begin{array}{c} c \\ d \end{array} X \begin{array}{c} a' \\ b \end{array} & \begin{array}{c} d \\ b \end{array} X' & \begin{array}{c} c \\ a' \end{array} X \end{array}$$

And for multiple (there can be more than two) we get this assembly:

$$\begin{array}{ccc} \begin{array}{c} Cc \\ Dd \end{array} X \begin{array}{c} aA \\ bB \end{array} & \begin{array}{c} Dd \\ bB \end{array} X & \begin{array}{c} Cc \\ aA \end{array} X \\ \begin{array}{c} Cc \\ Dd \end{array} X \begin{array}{c} a'A \\ bB \end{array} & \begin{array}{c} Dd \\ bB \end{array} X' & \begin{array}{c} Cc \\ a'A \end{array} X \end{array}$$

It will be clear that there is quite a bit of code involved in dealing with this because these scripts are not only to be anchored relative to the nucleus but also to each other. The dimensions of the scripts determine for instance how close a combined super and subscript are positioned.

$$\begin{array}{ccc} X_p & X_p & X_p \end{array}$$

The rendering of scripts involves several parameters, of which some relate to font parameters. In LuaMetaTeX we have a few more variables and we also overload font parameters, if only because only a few make sense and it looks like font designers just copy values from the first available fonts so in the end we can as well use our own preferred values.

The following parameters play a role in rendering the shown assembly. The traditional TeX engine expects a math font to set quite some parameters for positioning the scripts but has no concept of prescripts and neither has OpenType. This is why we have extra parameters (and for completeness we also have them for the post scripts). One can wonder if font parameters make sense here because in the end we can decide for a better visual result with different ones. After all, assembling scripts is not really what fonts are about.

| engine parameter              | target | open type font                      | tex font |
|-------------------------------|--------|-------------------------------------|----------|
| subscriptshiftdrop            | post   | SubscriptBaselineDropMin            | subdrop  |
| subscriptshiftdown            | post   | SubscriptShiftDown                  | sub1     |
| subscriptsuperscriptshiftdown | post   | SubscriptShiftDown[WithSuperscript] | sub2     |

|                               |       |                                   |                     |
|-------------------------------|-------|-----------------------------------|---------------------|
| subscriptsuperscriptvgap      | post  | SubSuperscriptGapMin              | 4 rulethickness     |
| subscripttopmax               | post  | SubscriptTopMax                   | 4/5 xheight         |
| superscriptshiftdrop          | post  | SuperscriptBaselineDropMax        | supdrop             |
| superscriptbottommin          | post  | SuperscriptBottomMin              | 1/4 xheight         |
| superscriptshiftup            | post  | SuperscriptShiftUp[Cramped]       | sup1 sup2 sup3      |
| superscriptsubscriptbottommax | post  | SuperscriptBottomMaxWithSubscript | 4/5 xheight         |
| * primeraise                  | prime | PrimeRaisePercent                 |                     |
| * primeraisecomposed          | prime | PrimeRaiseComposedPercent         |                     |
| * primeshiftup                | prime | PrimeShiftUp[Cramped]             |                     |
| * primeshiftdrop              | prime | PrimeBaselineDropMax              |                     |
| * primespaceafter             | prime | PrimeSpaceAfter                   |                     |
| spaceafterscript              | post  | SpaceAfterScript                  | <b>\scriptspace</b> |
| * spacebeforescript           | post  | SpaceBeforeScript                 |                     |
| * spacebetweenscript          | multi | SpaceBetweenScript                |                     |
| * extrasuperscriptshift       | pre   |                                   |                     |
| * extrasuperprescriptshift    | pre   |                                   |                     |
| * extrasubscriptshift         | pre   |                                   |                     |
| * extrasubprescriptshift      | pre   |                                   |                     |
| * extrasuperscriptspace       | post  |                                   |                     |
| * extrasubscriptspace         | post  |                                   |                     |
| * extrasuperprescriptspace    | pre   |                                   |                     |
| * extrasubprescriptspace      | pre   |                                   |                     |

The parameters marked by a \* are LuaMetaTeX specific. Some have an associated font parameter but that is not official OpenType. For a very long time we had only a few math fonts but even today most of these fonts seem to use values that are similar to the ones TeX uses. In that respect one can as well turn them into rendering specific ones. After all, changes are slim that a formula rendered by TeX or e.g. MS Word are metric compatible and with the advanced spacing options in LuaMetaTeX we're even further off. Also keep in mind that the TeX font parameters could be overloaded at the TeX end.

The spacing after a (combination of) postscript(s) is determined by 'space after script' and the spacing before a (combination of) prescript(s) by 'space before script'. If we have multi-scripts the 'space between script' kicks in and the space after the script is subtracted from it. The given space between is scaled with the **\scriptspacebetweenfactor** parameter.

The default style mapping that we use are the same as those (hard coded) in regular TeX and those for prime scripts are the same as for superscripts.

### subscriptvariant

| current style       | mapping    | used style          |
|---------------------|------------|---------------------|
| display             | 0x55557777 | crampedscript       |
| crampeddisplay      | 0x55557777 | crampedscript       |
| text                | 0x55557777 | crampedscript       |
| crampedtext         | 0x55557777 | crampedscript       |
| script              | 0x55557777 | crampedscriptscript |
| crampedscript       | 0x55557777 | crampedscriptscript |
| scriptscript        | 0x55557777 | crampedscriptscript |
| crampedscriptscript | 0x55557777 | crampedscriptscript |

**superscriptvariant**

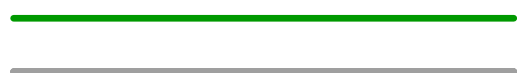
| current style       | mapping    | used style          |
|---------------------|------------|---------------------|
| display             | 0x45456767 | script              |
| crampeddisplay      | 0x45456767 | crampedscript       |
| text                | 0x45456767 | script              |
| crampedtext         | 0x45456767 | crampedscript       |
| script              | 0x45456767 | scriptscript        |
| crampedscript       | 0x45456767 | crampedscriptscript |
| scriptscript        | 0x45456767 | scriptscript        |
| crampedscriptscript | 0x45456767 | crampedscriptscript |

**primevariant**

| current style       | mapping    | used style          |
|---------------------|------------|---------------------|
| display             | 0x45456767 | script              |
| crampeddisplay      | 0x45456767 | crampedscript       |
| text                | 0x45456767 | script              |
| crampedtext         | 0x45456767 | crampedscript       |
| script              | 0x45456767 | scriptscript        |
| crampedscript       | 0x45456767 | crampedscriptscript |
| scriptscript        | 0x45456767 | scriptscript        |
| crampedscriptscript | 0x45456767 | crampedscriptscript |

### 3.5 Skewed fractions

Skewed fractions are native in LuaMetaTeX. Such a fraction is a horizontal construct with the numerator and denominator shifted up and down a bit. It looks like this:



The rendering is driven by some parameters that determine the horizontal and vertically shifts but we found that the ones given by the font make no sense (and are not that well defined in the standard either). The horizontal shift relates to the width (and angle) of the slash and the vertical relates to the math axis. We don't listen to 'skewed fraction hgap' nor to 'skewed fraction vgap' but use the width of the middle character, normally a slash, that can grow on demand and multiply that with a `hfactor` that can be passed with the `fraction` command. A `vfactor` is used a multiplier for the vertical shift over the axis. Examples of (more)) control can be found in the ConTeXt math manual. Here we just show a few examples that use `\vfrac` with its default values.

$$\frac{1}{2} \quad \frac{a}{b} \quad \frac{b}{a}$$

$$\frac{x^2}{x^3} \quad \frac{(x+1)}{(x+2)} \quad \frac{x+1}{x+2}$$

The quality of the slashes differs per font, some lack granularity in sizes, others have inconsistent angles between the base character and larger variants.

The following commands are used:

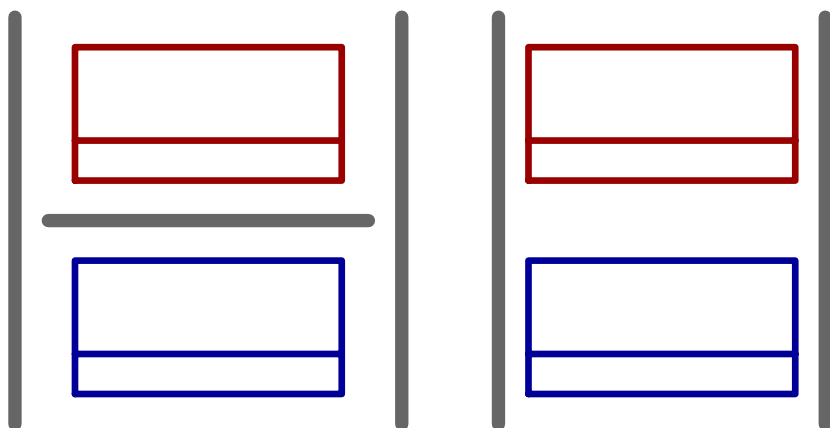
`\Uskewed`  
`\Uskewedwithdelims`

There are some parameter involved:

`\Umathskeweddelimitertolerance`  
`\Umathskewedfractionhgap`  
`\Umathskewedfractionvgap`

### 3.6 Math fractions

Fractions in  $\text{T}_{\text{E}}\text{X}$  come in variants: with or without rule in the middle and with or without fences. The reason for the fenced ones is that they are not spaced like open and close class symbols. So, instead of open, fraction, close being three things, we have one thing. In  $\text{LuaMetaT}_{\text{E}}\text{X}$  we can also use an extensible instead of the rule.



Because the rule is optional, we can have the following, which represents a so called binom construct.

Involved commands:

`\Uabove`  
`\Uatop`  
`\Uover`  
`\Ustretched`  
`\Uabovewithdelims`  
`\Uatopwithdelims`  
`\Uoverwithdelims`  
`\Ustretchedwithdelims`

Relevant parameters:

`\Umathfractionrule`  
`\Umathfractionnumvgap`  
`\Umathfractionnumup`  
`\Umathfractiondenomvgap`

`\Umathfractiondenomdown`

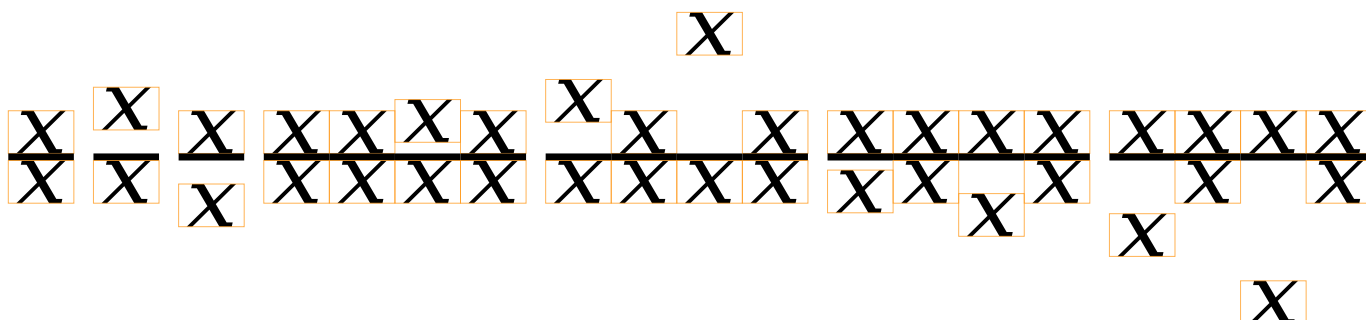
`\Umathfractiondelsize`

The values that come with the fonts often are sub-optimal so in ConT<sub>E</sub>Xt we adapt them. We also use different means for spacing, like struts. But it will always be a compromise. We'll try to show what happens but assume that you're familiar with T<sub>E</sub>X, read: are able to read a macro. If not, just forget about messing with these parameters.

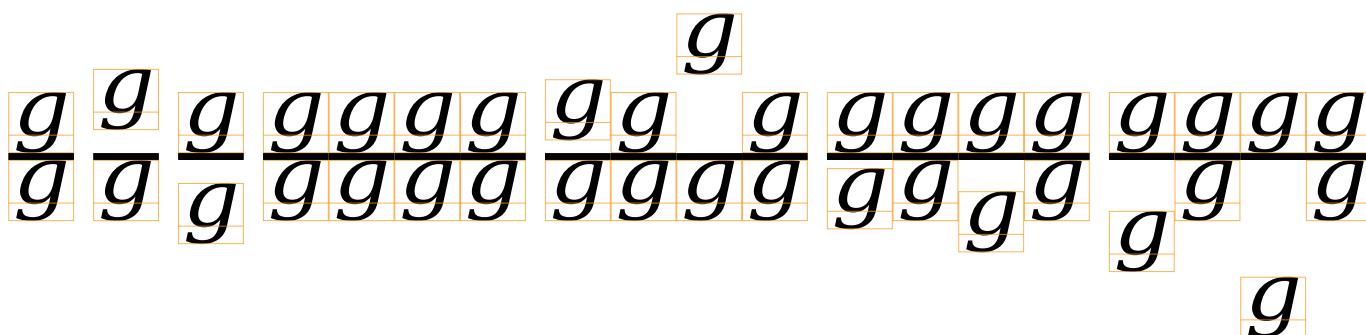
```
\starttexdefinition TestRun #1#2
  \dontleavehmode
  \scale[width=1tw] \bgroup \pushoverloadmode
    \def\TestA{$ \showglyphs \Uover {#1}{#2} $}
    \def\TestB{$ \showglyphs \Uover vfactor 100 {#1}{#2} $}
    \def\TestC{$ \showglyphs \Uover vfactor 2000 {#1}{#2} $}
    \def\TestD{$ \showglyphs \Uover vfactor 0 {#1}{#2} $}
    \everymath{\fam\zerocount}%
    \Umathfractionnumup \allmathstyles\zeropoint
    \Umathfractiondenomdown\allmathstyles\zeropoint
    \Umathfractionnumvgap \allmathstyles\zeropoint
    \Umathfractiondenomvgap\allmathstyles\zeropoint
  \start
    \TestA
  \stop \thinspace \start
    \Umathfractionnumvgap \allmathstyles 2pt
    \TestA
  \stop \thinspace \start
    \Umathfractiondenomvgap\allmathstyles 2pt
    \TestA
  \stop \thinspace \start
    \Umathfractionnumup \allmathstyles 2pt
    \TestA \TestB \TestC \TestD
  \stop \thinspace \start
    \Umathfractionnumup \allmathstyles 1.1ex
    \TestA \TestB \TestC \TestD
  \stop \thinspace \start
    \Umathfractiondenomdown\allmathstyles 2pt
    \TestA \TestB \TestC \TestD
  \stop \thinspace \start
    \Umathfractiondenomdown\allmathstyles 1.1ex
    \TestA \TestB \TestC \TestD
  % \stop \thinspace \start
  % \Umathfractionnumvgap\allmathstyles -2pt
  % \Umathfractionnumup \allmathstyles 2pt
  % \TestA
  % \stop \thinspace \start
  % \Umathfractiondenomvgap\allmathstyles -2pt
  % \Umathfractiondenomdown\allmathstyles 2pt
  % \TestA
\stop
\egroup
```

`\stoptexdefinition`

We now apply this macro to two different characters, first the often used `x`:



Next we use a character with a descender:



The displacement logic that gets applied in the engine is as follows:

```
factor_up    = num_up      * vfactor
factor_down  = denom_down * vfactor

delta_up     = num_vgap    - (factor_up - num_depth) - (axis + rule/2)
delta_down   = denom_vgap - (factor_down - denom_height) + (axis - rule/2)

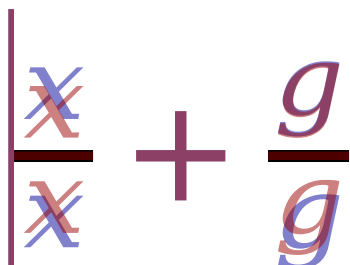
shift_up     = factor_up  + max(0,delta_up)
shift_down   = factor_down + max(0,delta_down)
```

In ConT<sub>E</sub>Xt we only tweak the gaps, so there we effectively have:

```
delta_up     = num_vgap    + num_depth    - (axis + rule/2)
delta_down   = denom_vgap + denom_height + (axis - rule/2)

shift_up     = max(0,delta_up)
shift_down   = max(0,delta_down)
```

Here, in blue we see what ConT<sub>E</sub>Xt does by default, while in red we see the engine (and font) defaults in action:



## 3.7 Math radicals

Radicals indeed look like roots. But the radical mechanism basically is a wrapping construct: there's something at the left that in traditional T<sub>E</sub>X gets a rule appended. The left piece is an extensible, so it first grow with variant glyphs and when we run out if these we get an upward extensible with a repeated upward rule like symbol that then connect with the horizontal rule. In LuaMetaT<sub>E</sub>X the horizontal rule can be an extensible (repeated symbol) and we can also have a symbol at the right, which indeed can be a vertical extensible too.

---

Here are some aspects to take care of when rendering a radical like this:

- The radical symbol goes below the baseline of what it contains.
- There is some distance between the left symbol and the body.
- There is some distance between the top symbol and the body.
- There is some distance between the right symbol and the body.
- The degree has to be anchored properly and possibly can stick out left.
- The (upto) three elements have to overlap a little to avoid artifacts.
- Multiple radicals might have to be made consistent with respect to heights and depths.

Involved commands:

**`\Uradical`**  
**`\Uroot`**  
**`\Urooted`**

Relevant parameters:

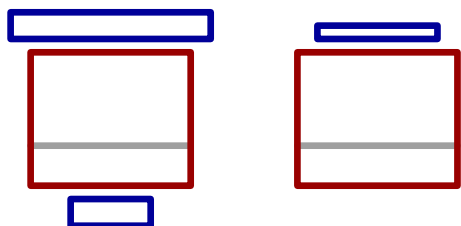
**`\Umathradicaldegreeafter`**  
**`\Umathradicaldegreebefore`**  
**`\Umathradicaldegreeraise`**  
**`\Umathradicalextensibleafter`**  
**`\Umathradicalextensiblebefore`**  
**`\Umathradicalkern`**  
**`\Umathradicalrule`**  
**`\Umathradicalvariant`**  
**`\Umathradicalvgap`**

## 3.8 Math accents

Math accents a bit of a mess. We have for instance **`\overline`** and **`\underline`** which actually can be seen as an accent but is a rule because that was easier. It also saved a set of glyph variants and an extensible in a time where the number of slots in a font was a limiting factor. Of course a square rule doesn't match well with shapes that have rounded corners but given the small sizes that often goes unnoticed. Rules are important in T<sub>E</sub>X anyway: between fractions and as extender for a radical.

In LuaMetaT<sub>E</sub>X we can instead fall back on what a font provides (or what we can fake using virtual assemblies).

Accents, or symbols that go on top or below, can be of a fixed size, go wider in steps or eventually stretch. A hat for instance comes in sizes and has no stretch variant (that is, no extensible because in LuaMetaT<sub>E</sub>X we actually can stretch); the shape is not that suited for it. A brace on the other hand can at some point be constructed from pieces. Unfortunately fonts are often inconsistent or incomplete, which is likely a side effect of the repertoire that T<sub>E</sub>X came with.



In OpenType we also have accents but for some reason we only have top anchors. Maybe it is because T<sub>E</sub>X had no real anchors, only a so called skew character from which we used a kern between that one and an accent as shift: a pseudo anchor so to say. In LuaMetaT<sub>E</sub>X we do support bottom anchors and also provide more control over placement. Of course one has to use math font that supports this, which is what we do in ConT<sub>E</sub>Xt, after all we wanted this and had to test it. In OpenType fonts we also have so called flat accents, so we have ways to choose those variants when needed. They prevent a formula becoming too high.

In its simplest form, the accent constructor takes a single math character specification but you can control the location with a keyword. Given the availability of wider variants and/or an extensible the accent will cover the body. The fixed keyword will force the smallest variant.

```
\im {\Umathaccent "0 "0 "20D7 {xxx}}
\im {\Umathaccent top "0 "0 "20D7 {xxx}}
\im {\Umathaccent bottom "0 "0 "20D7 {xxx}}
\im {\Umathaccent both "0 "0 "20D7 "1 "0 "20D7 {xxx}}
\im {\Umathaccent top fixed "0 "0 "20D7 {xxx}}
```

$\overline{xxx} \overline{xxx} \underline{xxx} \underline{xxx} \overline{xxx}$

$\overline{xxx} \overline{xxx} \underline{xxx} \underline{xxx} \overline{xxx}$

To what extent the accent will stretch is controlled by keywords. As above, we show what happens with a font-as-is and with one set up by ConT<sub>E</sub>Xt. The later will always stretch or shrink to fit.

```
\im {\Umathaccent top "0 "0 "0302 {xxxxxxxx}}
\im {\Umathaccent exact top "0 "0 "0302 {xxxxxxxx}}
\im {\Umathaccent stretch top "0 "0 "0302 {xxxxxxxx}}
\im {\Umathaccent shrink top "0 "0 "0302 {xxxxxxxx}}
\im {\Umathaccent center top "0 "0 "0302 {xxxxxxxx}}
\im {\Umathaccent single top "0 "0 "0302 {xxxxxxxx}}
```

It's not so easy to come up with an example for shrink because it will only happen when there is a reason to do so. Also, it's kind of hard to see because accents can be shifted based on the italic correction (or kern). The good news is that the macro package will set up things. Also good news is that some of these options are just there as left-over from experiments, so you might find no real reason to apply them.

```

\im {\Umathaccent      top "0 "0 `x    {\blue x}}
\im {\Umathaccent shrink top "0 "0 `x    {\blue x}}
\im {\Umathaccent      top "0 "0 "0302 {\red x}}
\im {\Umathaccent shrink top "0 "0 "0302 {\red x}}

```

The reason why you see a difference between ConT<sub>E</sub>Xt and the non-tuned variant is that the rendering is controlled by a lot of options. After this mechanism is set up according to circumstances, font parameters, math font options, class options and available glyphs, we eventually end up at the following steps:

1. When the glyph involved has option 128 the italic correction will be set to zero. In ConT<sub>E</sub>Xt we always have zero italic corrections anyway.
2. When we don't stretch or shrink and still have italic correction and italic correction is actually to be dealt with, we apply it to the accent if `\mathfontcontrol` has 1024 set. When italic has been applied we need to position and fall through, otherwise we continue.
3. We assume we have an accent with some width, otherwise we quit. The two previous steps are not applied in ConT<sub>E</sub>Xt.
4. When `\mathfontcontrol` has the 16777216 bit set and when we have an extensible, it will stretch when too narrow or shrink when too wide. In that case we will subtract `\Umathaccentextendmargin` at both ends before checking. Independent of scaling being applied we then quit further actions. In ConT<sub>E</sub>Xt we end up here, so we're done.
5. If the control option is not set, we will do a simple check for under- or overfull and just scale. We don't reposition, at least not currently, after all we don't use this branch so we can't decide on this.

We now carry on with some more examples. We can add an `nooverflow` directive just to be compatible with other mechanisms and to be prepared for future extensions, but as you see, accent placement is not overflowing due to constraints.

```

\im {\Umathaccent top "0 "0 "0302 {x}}
\im {\Umathaccent top "0 "0 "0302 {xx}}
\im {\Umathaccent top "0 "0 "0302 {xxx}}
\im {\Umathaccent top "0 "0 "0302 {xxxx}}
\im {\Umathaccent top "0 "0 "0302 {xxxxx}}
\im {\Umathaccent top "0 "0 "0302 {xxxxxx}}

```

$\hat{x} \hat{xx} \hat{xxx} \hat{xxxx} \hat{xxxxx} \hat{xxxxxx}$

$\hat{x} \hat{xx} \hat{xxx} \hat{xxxx} \hat{xxxxx} \hat{xxxxxx}$

The fraction applied to the target width.

```

\im {\Umathaccent fraction 100 top "0 "0 "0302 {xxxxx}}
\im {\Umathaccent fraction 200 top "0 "0 "0302 {xxxxx}}
\im {\Umathaccent fraction 300 top "0 "0 "0302 {xxxxx}}
\im {\Umathaccent fraction 400 top "0 "0 "0302 {xxxxx}}
\im {\Umathaccent fraction 500 top "0 "0 "0302 {xxxxx}}
\im {\Umathaccent fraction 600 top "0 "0 "0302 {xxxxx}}

```

$xx\hat{xxx} xx\hat{xxx} xx\hat{xxx} xx\hat{xxx} xx\hat{xxx} xx\hat{xxx}$

$xx\hat{x}xx\ xx\hat{x}xx\ xx\hat{x}xx\ xx\hat{x}xx\ xx\hat{x}xx\ \overline{xxxxx}$

The overlay keyword can be used for special effects. The base keyword shown here doesn't do much: it compensate the fonts' accent base height with the depth of an accent. It's there to catch suboptimal dimensions.

```
\im {\Umathaccent overlay "0 "0 `a {xxxxxxxx}}
\im {\Umathaccent base overlay "0 "0 `a {xxxxxxxx}}
```

$xxx\overline{xxxxx}\ xxx\overline{xxxxx}$

$xxx\overline{xxxxx}\ xxx\overline{xxxxx}$

This only part of the story because accent placement is not just a matter of size but also of shifting to the (normally) right so that it looks beter over the (normally) sloped glyph. Because we started from OpenType font parameters combined with T<sub>E</sub>X existing algorithm the code involved it kind of messy. We might eventually decide to just remove what we don't need to do a proper job.

The shift to the right is in T<sub>E</sub>X speak called skew. In traditional T<sub>E</sub>X that value is defined by a kern between the accent and a bogus skew character, in OpenType we have a top accent value. In LuaMetaT<sub>E</sub>X we also have a bottom accent value. In LuaMetaT<sub>E</sub>X we also have kerns in all corners. These are used when we anchor scripts. We can set an permitted overshoot for a character which again is a LuaMetaT<sub>E</sub>X feature.

Before the steps above take place we need to resolve the character. The result of the search can be a single glyph or an assembly made from extensibles. When that is done we can trigger a callback which makes it possible for the macro package to mess with the result, for instance turn it into a Type3 character.

We also have to deal with so called flat accents, unless that font option is disabled. As more, it's driven by font parameters and of course an accent that qualifies should have such a variant. Anyway, there are all kind of optimizations going on.

We can control the styles applied with `\Umathtopaccentvariant`, `\Umathbottomaccentvariant` and `\Umathoverlayaccentvariant`. Spacing is influenced by the font parameters `\Umathconnectoroverlapmin`, `\Umathaccentbaseheight`, `\Umathaccenttopshiftup`, `\Umathflattenedaccentbaseheight`, `\Umathflattenedaccenttopshiftup`, `\Umathflattenedaccentbottomshiftdown`, `\Umathaccentbottomshiftdown`. There is actually no need for these and we can let the engine to a nice job without them. Given the number of times that we find ourselves adapting them indicates their uselessness. One reason is that for consistent spacing one will use different interfaces.

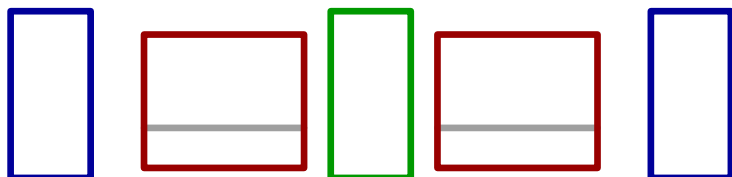
How we deal with specific situations is also driven by the `\mathfontcontrol` options 'accent top skew with offset', 'accent skew half' and 'ignore flat accents'. The skew comes from the top accent anchor value or just is the middle of the accent. We already mentioned left and right margins and overshoot properties of glyphs. The character can have so called tag bits set: 'keep base', 'extensible' and 'inner bottom'. We only mention them as something that the font loaded needs to set.

We can place accents above (top), below (bottom) and overlay, and we can let them stretch or shrink as well as play visually safe with a bit of scaling (this factor). We have to deal with attaching scripts which can be controlled with corner kerns as well as class options 'left bottom kern' and 'right bottom kern'.

We could have hard coded the way ConT<sub>E</sub>Xt likes it with just the control features that we need which makes a description easier. But for now we keep what we have.

### 3.9 Math fences

Fences are glyphs that adapts itself to what it surrounds. In original  $\text{T}_{\text{E}}\text{X}$  there were only left and right fences that always come in pairs, although one can ‘hide’ one by using a bogus fence (often a period is used for that). The height and depth normally are at least those of the content but it also depends on what a font provides. A font can provide sizes (in steps) and eventually provide an extensible although that can only be used when the shape permits it. Although technically not a fence, an integral can be seen as a left fence and indeed this is why in  $\text{LuaMetaT}_{\text{E}}\text{X}$  we implement such a fencing operator.



Here we also visualize a middle fence, something that  $\text{e-T}_{\text{E}}\text{X}$  introduced. In  $\text{LuaMetaT}_{\text{E}}\text{X}$  we are a bit more tolerant with respect to fences, and we try to compensate for missing ones, which is not always possible. Fences can have super- and subscripts on the right fence and in  $\text{LuaMetaT}_{\text{E}}\text{X}$  prescripts on the left fence. Here the fences are kind of wide but depending on the shape that can actually be the case: if the base character is rather curved, the larger sizes also need to follow that design. Font also differ in the depth of these fencing characters. When we implemented some new features related to these fences in  $\text{ConT}_{\text{E}}\text{Xt}$  we also decided to add companion fonts that not only provided more steps but also did so consistently for various glyphs (parentheses, braces, brackets, etc) and we made sure that the height and depths were consistently distributed. In case we couldn’t come up with a companion we tweak dimensions and other properties runtime.

In order to determine the dimensions the content (subformula) has to be processed first. In traditional  $\text{T}_{\text{E}}\text{X}$  we therefore have two passes but in  $\text{LuaMetaT}_{\text{E}}\text{X}$  we do more and therefore have more passes. There are a lot of subtle details, for instance we support specific kerning for scripts attached to fences. We also have a dedicated middle class so that we can do proper spacing.

One of the more tricky fences is the bar because it serves different purposes and Unicode doesn’t deal with that. Of course there should have been a left and right bar and maybe even a middle bar but alas, this is something that we need to deal with in the macro package.

Involved commands:

```
\Uleft
\Uright
\Umiddle
\Uoperator
\Uvextensible
```

Relevant parameters:

```
\Umathfractionrule
\Umathoperatorsizes
\Umathdelimitershortfall
\Umathdelimiterpercent
```

assumptions



## 4 Assumptions

### 4.1 Introduction

Because the engine provides no backend there is also no need to document it. However, in ConT<sub>E</sub>Xt we assume some features to be supported by its own backend. These will be collected here. This chapter is rather ConT<sub>E</sub>Xt specific, for instance we have extended what can be done with characters and that is pretty much up to a macro package to decide.

### 4.2 Virtual fonts

Virtual fonts are a nice extension to traditional T<sub>E</sub>X fonts that originally was independent from the engine, which only needs dimensions from a tfm file. In LuaT<sub>E</sub>X, because it has a backend built in, virtual fonts are handled by the engine but here we also can construct such fonts at runtime. The original set of commands is:

```
char      + chr sx sy
right     + amount
down      + amount
push      +
pop       +
font      + index
nop       +
special   - str
rule      + v h
```

The pdfT<sub>E</sub>X engine added two more but these are not supported in ConT<sub>E</sub>Xt:

```
pdf       - str
pdfmode   - n
```

The LuaT<sub>E</sub>X engine also added some but these are never found in loaded fonts, only in those constructed at runtime. Two are not supported in ConT<sub>E</sub>Xt.

```
lua       + code f(font,char,posh,posv,sx,sy)
image     - n
node      + n
scale     - sx sy
```

The LuaMetaT<sub>E</sub>X engine has nothing on board and doesn't even carry the virtual commands around. The backend can just fetch them from the Lua end. An advantage is that we can easily extend the repertoire of commands:

```
slot      + index chr csx csy
use        + index chr ... chr
left      + amount
up         + amount
offset     + h v chr [csx [csy]]
stay       + chr (push/pop)
compose   + h v chr
```

```

frame    + wd jt dp line outline advance baseline color
line     + wd ht dp color
inspect  +
trace    +
<plugin> +                               f(posh,posv,packet)

```

There are some manipulations that don't need the virtual mechanism. In addition to the character properties like width, height and depth we also have:

|         |         |                               |
|---------|---------|-------------------------------|
| advance |         | the width used in the backend |
| scale   |         | an additional scale factor    |
| xoffset |         | horizontal shift              |
| yoffset |         | vertical shift                |
| effect  | slant   | factor used for tilting       |
|         | extend  | horizontal scale              |
|         | squeeze | vertical scale                |
|         | mode    | special effects like outline  |
|         | weight  | pen stroke width              |

internals



## 5 Internals

### 5.1 Introduction

If you look at T<sub>E</sub>X as a programming language and are familiar with other languages, a natural question to ask is what data types there are and how is all managed. Here I will give a general overview of some concepts. The explanation below is not entirely accurate because it tries to avoid the sometimes messy details. More can be found in the other low level manuals. I assume that one knows at least how to process a simple document with a few commands.

It is not natural to start an explanation with how memory is laid out but by doing this it is easier to introduce the concepts. I will focus on what is called hash table, the stack, node memory and token memory. We leave fonts, languages, character properties, math, etc. out of the picture. There are details that we skip because it's the general picture that matters here.

*I might add some more to this manual, depending on questions by users at meetings or on the mailing list. Some details might change over time but the principles remain the same.*

### 5.2 A few basics

This is a reference manual and not a tutorial. This means that we discuss changes relative to traditional T<sub>E</sub>X and also present new (or extended) functionality. As a consequence we will refer to concepts that we assume to be known or that might be explained later. Because the LuaT<sub>E</sub>X and LuaMetaT<sub>E</sub>X engines open up T<sub>E</sub>X there's suddenly quite some more to explain, especially about the way a (to be) typeset stream moves through the machinery. However, discussing all that in detail makes not much sense, because deep knowledge is only relevant for those who write code not possible with regular T<sub>E</sub>X and who are already familiar with these internals (or willing to spend time on figuring it out).

So, the average user doesn't need to know much about what is in this manual. For instance fonts and languages are normally dealt with in the macro package that you use. Messing around with node lists is also often not really needed at the user level. If you do mess around, you'd better know what you're dealing with. Reading "The T<sub>E</sub>X Book" by Donald Knuth is a good investment of time then also because it's good to know where it all started. A more summarizing overview is given by "T<sub>E</sub>X by Topic" by Victor Eijkhout. You might want to peek in "The e-T<sub>E</sub>X manual" too.

But ... if you're here because of Lua, then all you need to know is that you can call it from within a run. If you want to learn the language, just read the well written Lua book. The macro package that you use probably will provide a few wrapper mechanisms but the basic `\directlua` command that does the job is:

```
\directlua{tex.print("Hi there")}
```

You can put code between curly braces but if it's a lot you can also put it in a file and load that file with the usual Lua commands. If you don't know what this means, you definitely need to have a look at the Lua book first.

If you still decide to read on, then it's good to know what nodes are, so we do a quick introduction here. If you input this text:

```
Hi There ...
```

eventually we will get a linked lists of nodes, which in ascii art looks like:

```
H <=> i <=> [glue] <=> T <=> h <=> e <=> r <=> e ...
```

When we have a paragraph, we actually get something like this, where a par node stores some meta-data and is followed by a hlist flagged as indent box:

```
[par] <=> [hlist] <=> H <=> i <=> [glue] <=> T <=> h <=> e <=> r <=> e ...
```

Each character becomes a so called glyph node, a record with properties like the current font, the character code and the current language. Spaces become glue nodes. There are many node types and nodes can have many properties but that will be discussed later. Each node points back to a previous node or next node, given that these exist. Sometimes multiple characters are represented by one glyph (shape), so one can also get:

```
[par] <=> [hlist] <=> H <=> i <=> [glue] <=> Th <=> e <=> r <=> e ...
```

And maybe some characters get positioned relative to each other, so we might see:

```
[par] <=> [hlist] <=> H <=> [kern] <=> i <=> [glue] <=> Th <=> e <=> r <=> e ...
```

Actually, the above representation is one view, because in LuaMetaTeX we can choose for this:

```
[par] <=> [glue] <=> H <=> [kern] <=> i <=> [glue] <=> Th <=> e <=> r <=> e ...
```

where glue (currently fixed) is used instead of an empty hlist (think of a `\hbox`). Options like this are available because want a certain view on these lists from the Lua end and the result being predicable is part of that.

It's also good to know beforehand that TeX is basically centered around creating paragraphs and pages. The par builder takes a list and breaks it into lines. At some point horizontal blobs are wrapped into vertical ones. Lines are so called boxes and can be separated by glue, penalties and more. The page builder accumulates lines and when feasible triggers an output routine that will take the list so far. Constructing the actual page is not part of TeX but done using primitives that permit manipulation of boxes. The result is handled back to TeX and flushed to a (often pdf) file.

```
\setbox\scratchbox\vbox\bgroup
```

```
line 1\par line 2
```

```
\egroup
```

```
\showbox\scratchbox
```

The above code produces the next log lines that reveal how the engines sees a paragraph (wrapped in a `\vbox`):

```
1:4: > \box257=
1:4: \vbox[normal][16=1,17=1,47=1], width 483.69687, height 27.58083, depth 0.1416, direction l2r
1:4: .\list
1:4: ... \hbox[line][16=1,17=1,47=1], width 483.69687, height 7.59766, depth 0.1416, glue 455.40097fil, direction l2r
1:4: ... \list
1:4: .... \glue[left hang][16=1,17=1,47=1] 0.0pt
1:4: .... \glue[left][16=1,17=1,47=1] 0.0pt
1:4: .... \glue[parfillskip][16=1,17=1,47=1] 0.0pt
1:4: .... \par[newgraf][16=1,17=1,47=1], hangafter 1, hsize 483.69687, pretolerance 100, tolerance 3000, adjdemerits 10000, linepenalty 10
, doublehyphemerits 10000, finalhyphemerits 5000, clubpenalty 2000, widowpenalty 2000, brokenpenalty 100, emergencystretch 12.0,
parfillskip 0.0pt plus 1.0fil, hyphenationmode 499519
1:4: .... \glue[indent][16=1,17=1,47=1] 0.0pt
1:4: .... \glyph[32768][16=1,17=1,47=1], language (n=1,l=2,r=3), hyphenationmode 499519, options 128 , font <30: DejaVuSerif @ 10.0pt>, glyph U
+00006C l
```

```

1:4: ....\glyph[32768][16=1,17=1,47=1], language (n=1,l=2,r=3), hyphenationmode 499519, options 128 , font <30: DejaVuSerif @ 10.0pt>, glyph U
+000069 i
1:4: ....\glyph[32768][16=1,17=1,47=1], language (n=1,l=2,r=3), hyphenationmode 499519, options 128 , font <30: DejaVuSerif @ 10.0pt>, glyph U
+00006E n
1:4: ....\glyph[32768][16=1,17=1,47=1], language (n=1,l=2,r=3), hyphenationmode 499519, options 128 , font <30: DejaVuSerif @ 10.0pt>, glyph U
+000065 e
1:4: ....\glue[space][16=1,17=1,47=1] 3.17871pt plus 1.58936pt minus 1.05957pt, font 30
1:4: ....\glyph[32768][16=1,17=1,47=1], language (n=1,l=2,r=3), hyphenationmode 499519, options 128 , font <30: DejaVuSerif @ 10.0pt>, glyph U
+000031 l
1:4: ....\penalty[line][16=1,17=1,47=1] 10000
1:4: ....\glue[parfill][16=1,17=1,47=1] 0.0pt plus 1.0fil
1:4: ....\glue[right][16=1,17=1,47=1] 0.0pt
1:4: ....\glue[right hang][16=1,17=1,47=1] 0.0pt
1:4: ..\glue[par][16=1,17=1,47=1] 5.44995pt plus 1.81665pt minus 1.81665pt
1:4: ..\glue[baseline][16=1,17=1,47=1] 6.79396pt
1:4: ..\hbox[line][16=1,17=1,47=1], width 483.69687, height 7.59766, depth 0.1416, glue 455.40097fil, direction l2r
1:4: ....\list
1:4: ....\glue[left hang][16=1,17=1,47=1] 0.0pt
1:4: ....\glue[left][16=1,17=1,47=1] 0.0pt
1:4: ....\glue[parfillleft][16=1,17=1,47=1] 0.0pt
1:4: ....\par[newgraf][16=1,17=1,47=1], hangafter 1, hsize 483.69687, pretolerance 100, tolerance 3000, adjdemerits 10000, linepenalty 10
, doublehyphemerits 10000, finalhyphemerits 5000, clubpenalty 2000, widowpenalty 2000, brokenpenalty 100, emergencystretch 12.0,
parfillskip 0.0pt plus 1.0fil, hyphenationmode 499519
1:4: ....\glue[indent][16=1,17=1,47=1] 0.0pt
1:4: ....\glyph[32768][16=1,17=1,47=1], language (n=1,l=2,r=3), hyphenationmode 499519, options 128 , font <30: DejaVuSerif @ 10.0pt>, glyph U
+00006C l
1:4: ....\glyph[32768][16=1,17=1,47=1], language (n=1,l=2,r=3), hyphenationmode 499519, options 128 , font <30: DejaVuSerif @ 10.0pt>, glyph U
+000069 i
1:4: ....\glyph[32768][16=1,17=1,47=1], language (n=1,l=2,r=3), hyphenationmode 499519, options 128 , font <30: DejaVuSerif @ 10.0pt>, glyph U
+00006E n
1:4: ....\glyph[32768][16=1,17=1,47=1], language (n=1,l=2,r=3), hyphenationmode 499519, options 128 , font <30: DejaVuSerif @ 10.0pt>, glyph U
+000065 e
1:4: ....\glue[space][16=1,17=1,47=1] 3.17871pt plus 1.58936pt minus 1.05957pt, font 30
1:4: ....\glyph[32768][16=1,17=1,47=1], language (n=1,l=2,r=3), hyphenationmode 499519, options 128 , font <30: DejaVuSerif @ 10.0pt>, glyph U
+000032 2
1:4: ....\penalty[line][16=1,17=1,47=1] 10000
1:4: ....\glue[parfill][16=1,17=1,47=1] 0.0pt plus 1.0fil
1:4: ....\glue[right][16=1,17=1,47=1] 0.0pt
1:4: ....\glue[right hang][16=1,17=1,47=1] 0.0pt

```

The LuaMetaT<sub>E</sub>X engine provides hooks for Lua code at nearly every reasonable point in the process: collecting content, hyphenating, applying font features, breaking into lines, etc. This means that you can overload T<sub>E</sub>X’s natural behavior, which still is the benchmark. When we refer to ‘callbacks’ we means these hooks. The T<sub>E</sub>X engine itself is pretty well optimized but when you kick in much Lua code, you will notices that performance drops. Don’t blame and bother the authors with performance issues. In ConT<sub>E</sub>Xt over 50% of the time can be spent in Lua, but so far we didn’t get many complaints about efficiency. Adding more callbacks makes no sense, also because at some point the performance hit gets too large. There are plenty of ways to achieve goals. For that reason: take remarks about LuaMetaT<sub>E</sub>X, features, potential, performance etc. with a natural grain of salt.

Where plain T<sub>E</sub>X is basically a basic framework for writing a specific style, macro packages like ConT<sub>E</sub>Xt and L<sup>A</sup>T<sub>E</sub>X provide the user a whole lot of additional tools to make documents look good. They hide the dirty details of font management, language support, turning structure into typeset results, wrapping pages, including images, and so on. You should be aware of the fact that when you hook in your own code to manipulate lists, this can interfere with the macro package that you use. Each successive step expects a certain result and if you mess around to much, the engine eventually might bark and quit. It can even crash, because testing everywhere for what users can do wrong is no real option.

When you read about nodes in the following chapters it’s good to keep in mind what commands relate to them. Here are a few:

---

| command            | node  | explanation    |
|--------------------|-------|----------------|
| <code>\hbox</code> | hlist | horizontal box |

---

|                       |       |  |
|-----------------------|-------|--|
| <b>\vbox</b>          | vlist | vertical box with the baseline at the bottom     |
| <b>\vtop</b>          | vlist | vertical box with the baseline at the top        |
| <b>\hskip</b>         | glue  | horizontal skip with optional stretch and shrink |
| <b>\vskip</b>         | glue  | vertical skip with optional stretch and shrink   |
| <b>\kern</b>          | kern  | horizontal or vertical fixed skip                |
| <b>\discretionary</b> | disc  | hyphenation point (pre, post, replace)           |
| <b>\char</b>          | glyph | a character                                      |
| <b>\hrule</b>         | rule  | a horizontal rule                                |
| <b>\vrule</b>         | rule  | a vertical rule                                  |
| <b>\textdirection</b> | dir   | a change in text direction                       |

---

Whatever we feed into T<sub>E</sub>X at some point becomes a token which is either interpreted directly or stored in a linked list. A token is just a number that encodes a specific command (operator) and some value (operand) that further specifies what that command is supposed to do. In addition to an interface to nodes, there is an interface to tokens, as later chapters will demonstrate.

Text (interspersed with macros) comes from an input medium. This can be a file, token list, macro body etc. arguments, some internal quantity (like a number), Lua, etc. Macros get expanded. In the process T<sub>E</sub>X can enter a group. Inside the group, changes to registers get saved on a stack, and restored after leaving the group. When conditionals are encountered, another kind of nesting happens, and again there is a stack involved. Tokens, expansion, stacks, input levels are all terms used in the next chapters. Don't worry, they lose their magic once you use T<sub>E</sub>X a lot. You have access to most of the internals and when not, at least it is possible to query some state we're in or level we're at.

When we talk about pack(ag)ing it can mean two things. When T<sub>E</sub>X has consumed some tokens that represent text they are added to the current list. When the text is put into a so called **\hbox** (for instance a line in a paragraph) it (normally) first gets hyphenated, next ligatures are built, and finally kerns are added. Each of these stages can be overloaded using Lua code. When these three stages are finished, the dimension of the content is calculated and the box gets its width, height and depth. What happens with the box depends on what macros do with it.

The other thing that can happen is that the text starts a new paragraph. In that case some information is stored in a leading par node. Then indentation is appended and the paragraph ends with some glue. Again the three stages are applied but this time afterwards, the long line is broken into lines and the result is either added to the content of a box or to the main vertical list (the running text so to say). This is called par building. At some point T<sub>E</sub>X decides that enough is enough and it will trigger the page builder. So, building is another concept we will encounter. Another example of a builder is the one that turns an intermediate math list into something typeset.

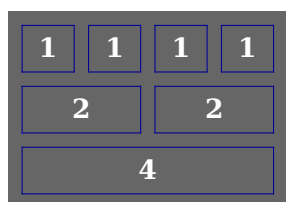
Wrapping something in a box is called packing. Adding something to a list is described in terms of contributing. The more complicated processes are wrapped into builders. For now this should be enough to enable you to understand the next chapters. The text is not as enlightening and entertaining as Don Knuth's books, sorry.

## 5.3 Memory words

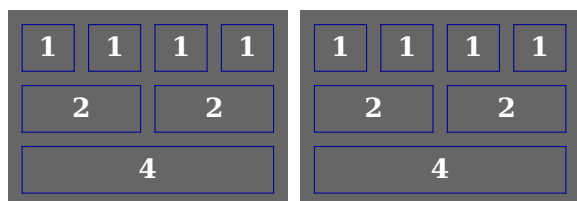
Before we come to know that T<sub>E</sub>X manages most of its memory itself. It allocates arrays of (pairs of) 32 bit integers because that is what T<sub>E</sub>X uses all over the place: integers. They store integer numbers of various ranges values, fixed point floats, pointers (indices in arrays), states, commands, and often groups of them travel around the system.

integer : mostly 8, 16, 24, 32 but we have odd packing too  
 fixed point float : 16.16 used to represent dimensions  
 boolean : simple state variables  
 enumerations : a choice from a set, like operators and operands  
 strings : an index in a string pool (character array)

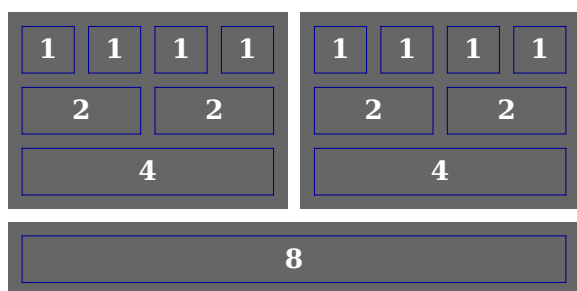
The main memory areas in  $\text{\TeX}$  are therefore arrays integers or pairs of integers as we want to handle linked lists where in an element one integer has some data and the other points to another element. Keep in mind that when  $\text{\TeX}$  showed up efficient memory management was best done by the application, especially when it had to be portable. This might seem odd now but is actually not that bad performance wise. One just has to get accustomed to the way  $\text{\TeX}$  handles data.



Depending on usage we use four, two or one byte. Often a pair is used:



Such a pair is called a (memory) word and each component is a halfword that itself can have two quarterwords and four singlewords. In LuaMeta $\text{\TeX}$  we also can combine them:



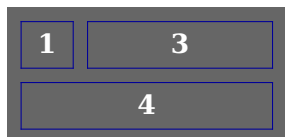
The eight byte field is used for pointers (to more dynamic structures) and double floats but that can only happen when multiple words are used as a combined data structure (as in a so called node, explained below). Quite often the second field is used as pointer to another pair. We could have changed that model in Lua $\text{\TeX}$  and LuaMeta $\text{\TeX}$  but there is little gain in that and we want to stay close to the well documented original as much as possible. It also has the side effect of simplifying the code and retain performance.<sup>1</sup>

## 5.4 Tokens

A token is a halfword, so a 32 bit integer as mentioned before. Here we use a one plus three model, not mentioned in the previous section. Sometimes we just look at the whole number, but quite often we

<sup>1</sup> In the source this is reflected in the names used: `vinfo` and `vlink` in these pairs but in LuaMeta $\text{\TeX}$  we often use more symbolic names.

look at the two smaller ones. The single byte is the so called command identifier (cmd), the second one traditionally is called character (chr), but what we're really talking about is an operator and operand kind of model. In a T<sub>E</sub>X engine source you can find variable names like `cur_cmd`, `cur_chr` and `cur_tok` where the third one combines the first two.



Tokens travel through the system as integers and when some action is required the command part is consulted which then triggers some action further defined by the character part. The combination can either directly trigger some action but often that action has to look ahead in order to get some more details.

Consider the following input:

`\starttext`

Hi there!

This is a `\hbox{box}`.

`\stoptext`

Every character falls in a category, and there are 16 of them. The H is a 'letter', the empty line a newline. The backslash is an 'escape' that tells the parser to scan for a command where the name is from letters. That command is then looked up and a token is created: in this case a 'call' command with as operand the memory address (an index in the to be discussed hash) where the start of a list of stored tokens can be found.

The characters in the text also become tokens and here we get two 'letter' commands (with the Unicode slots as operand), one 'space' command, five more letter commands and an 'other' command, and so on.

Here every token is fed into the interpreter. The `\starttext` and `\stoptext` are macros (control sequences) so they get expanded and the stored tokens get interpreted. The letters become (to be discussed) nodes in a linked list of content. In this case the tokens are not stored and discarded as we read on.

The `\hbox` is also a control sequence but a built in primitive. The operator is `make_box` and the operand is `hbox`. It will trigger making a box of the given kind by reading an optional specification, the left curly brace (begin group) collects content, and when the right curly brace (end group) is seen wraps up by packaging the result. All that is hard coded, contrary to a macro, but one can of course define `\hbox` as macro, which normally is a bad idea.

As a side note: quite often T<sub>E</sub>X reads a token, and then puts it back into the input. For instance, when it expects a number or keyword it keeps reading till it is satisfied and when it ends up in the unexpected it has to wrap up and go one step back. However, when we read from file we can't go back, which is why T<sub>E</sub>X has a model of 'input levels'. Pushing back boils down to creating a token list with this one token and then starts reading from that list. It is beyond this explanation to go into details but all you need to know is that T<sub>E</sub>X has various input sources, for instance files, token lists, arguments to commands (also token lists) and Lua output, but in the end all provide tokens.<sup>2</sup>

<sup>2</sup> We could use a double linked list in which case we would have a three integer element which is odd for T<sub>E</sub>X and has no real benefits as it would change the model completely.



So to wrap up tokens, we have either singular ones (just 32 bit integers encoding a command and value aka operator and operand) or a pair where the second one is a link. A token list starts at some index and the link is zero (end of list) or another index. Token memory is huge array of memory words like these. When token lists are constructed we take from this pool so there is an index indicating the first available token. When a list is discarded it gets appended to a list of free tokens. So in practice we first try to get a free token from this pool. In LuaMetaTeX it the token array will grow on demand with a configurable chunk size.

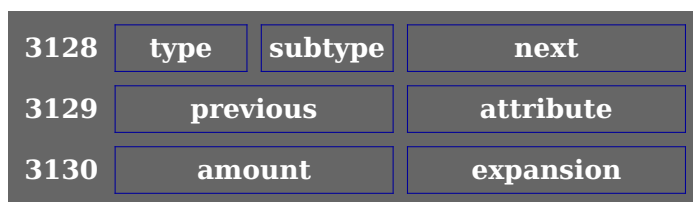
## 5.5 Nodes

We already mentioned nodes. These are slices from an array that hold some values that belong together. So again we have a large array of memory words but where a token is one pair a node is multiple. Nodes have different size. The first node starts at index 1 and when it needs four memory words the second node starts at index 5.

A character in the input that is typeset will become a glyph node of 120 bytes and a paragraph starts with a par node of 280 bytes. A space becomes a glue node of 64 bytes and every box that you (or T<sub>E</sub>X) make is 136 bytes. Most nodes are way larger in LuaMetaTeX than in traditional T<sub>E</sub>X but we don't have the memory constraints of those times.

Here it is worth noticing that where T<sub>E</sub>X has a dedicated subsystem for glue which make sharing space related glue efficient: the so called glue specifications are reference counted. In LuaT<sub>E</sub>X we made these normal nodes which is slightly less efficient but fits better in the opened up (Lua) interface and also has some other advantages (we leave it to reader to guess what).

For instance, a kern node at the time of this writing needs three memory words (as with other nodes we might add some more fields, like options).



So here we take a slice of three memory words from the node array starting at index 3128. We mention this detail because sometimes (when tracing) you see these numbers. This doesn't mean that at that point we had 3128 nodes, because the next node taken from this pool will have number 3131. The numbers are indices!

In the source code we access the number like this:

```
# define kern_amount(a)    vlink(a,2)
# define kern_expansion(a) vinfo(a,2)
```

So when  $a = 3128$  the amount is found in the link field  $a = 3128 + 2 = 3130$ . The name link is somewhat weird here but that's the way these fields are called: vlink and vinfo. It could as well be

first and second but by using macros we get away by abstraction. So now you can figure out what these references do:<sup>3</sup>

```
# define node_type(a)      vinfo0(a,0)
# define node_subtype(a)  vinfo1(a,0)

# define node_next(a)      vlink(a,0)
# define node_prev(a)      vlink(a,1)
# define node_attr(a)      vinfo(a,1)
```


Not all nodes end up in a list that results in output, like paragraphs and pages. For instance `\parshape` and `\widowpenalties` also use nodes as storage container. Their common node is a specification node of 32 but with a pointer to a dynamically memory array.

Because the sizes differ one cannot simply have a list of free nodes (as with tokens) without some lookup mechanism that combines nodes when needed (they need to be next to each other) or split larger ones when we run out of nodes. In `LuaTeX` and `LuaMetaTeX` we keep a list of free nodes per size which in practice is more efficient and one seldom runs out of nodes because on the average a page has a similar distribution and when a page is flushed (or any box for that matter) nodes get freed. For instance right at this moment, we have 976 nodes in use and 3327 glyphs in stock.<sup>4</sup>

## 5.6 The hash table

The engine has a lot of built-in commands and users can define additional ones. An example is macros, like the mentioned `\starttext` and `\stoptext` that refer to a token list that starts the typesetting process. When reading the input from file these commands and macros are looked up in a hash table. There are also built-in commands that generate a hash entry. For instance when you define a counter or a font, the given name becomes a hash entry that points to a memory location (again an index).

Here it gets more complex. A hash table is used to lookup primitive commands like `\hbox` and `\font` as well as `\starttext` and `\stoptext`. The string is converted into an integer within a specific range. That integer is then an index into a table like we saw before, with two halfwords per slot.



The hash value (integer calculated from string) point to a slot and the string is compared with the stored string. When the string is different, the next field points to a different slot (outside the hash range in the same table) and again the string is checked. When there is no next value set (zero), the index is used to determine what to do.

<sup>3</sup> In what order these two fields end up in memory depends on the cpu being little or big endian.

<sup>4</sup> And a while later (that is: here) these numbers are 1052 and 3251. These numbers can hardly be called dramatic as a page can only have so many glyph nodes: 1156 and 3147 were the numbers after the colon.

|   |      |       |       |       |
|---|------|-------|-------|-------|
| 1 | type | flags | level | value |
|   |      |       |       |       |
| n | type | flags | level | value |

This table is called the table of equivalents. In LuaMetaT<sub>E</sub>X this is implemented a bit different than in the other engines because we combine tables. The fields that you see here keep track of the type (so that we can optimize some bits and pieces), flags (so that we can implement overload protection), a level (so that we can restore values after the group ends and of course a value.

That value can be a pointer to (index of) a token list, or a pointer to (index of) a node. It can also be just some value, like a dimension, character reference or register entry.

Although there are similarities, the memory mapping in LuaMetaT<sub>E</sub>X differs from LuaT<sub>E</sub>X and that one differs from pdfT<sub>E</sub>X which again differs from original T<sub>E</sub>X.

In original T<sub>E</sub>X table of equivalents is organized in six regions.

- |                      |                 |
|----------------------|-----------------|
| 1. active characters | math codes      |
| 2. hash table        | category codes  |
| font identifiers     | lowercase codes |
| 3. glue              | uppercase codes |
| muglue               | space factors   |
| 4. token lists       | 5. integers     |
| boxes                | delimiter codes |
| font names           | 6. dimensions   |

The internal dimension, integer, skip, muskip, token and box registers are part of this and for users there are 256 registers of each category. There are 256 active characters, and the mentioned codes and factors also have 256 entries.

In LuaMetaT<sub>E</sub>X (like in LuaT<sub>E</sub>X) we use Unicode, so there it makes no sense to store values in the table of equivalents. We use dedicated hashes instead. So there we have different regions. In LuaT<sub>E</sub>X we roughly have this:

- |                             |                |
|-----------------------------|----------------|
| 1. hash table               | 6. tokens      |
| 2. frozen control sequences | 7. boxes       |
| 3. font identifiers         | 8. integers    |
| 4. glue                     | 9. attributes  |
| 5. muglue                   | 10. dimensions |

As we moved forward, LuaMetaT<sub>E</sub>X has some more:

- |                             |                    |
|-----------------------------|--------------------|
| 1. hash table               | 7. integers        |
| 2. frozen control sequences | 8. attributes      |
| 3. glue                     | 9. dimensions      |
| 4. muglue                   | 10. posits         |
| 5. tokens                   | 11. units          |
| 6. boxes                    | 12. specifications |

In case one wonders, on top of built-in units users can define their own. Specifications are for instance

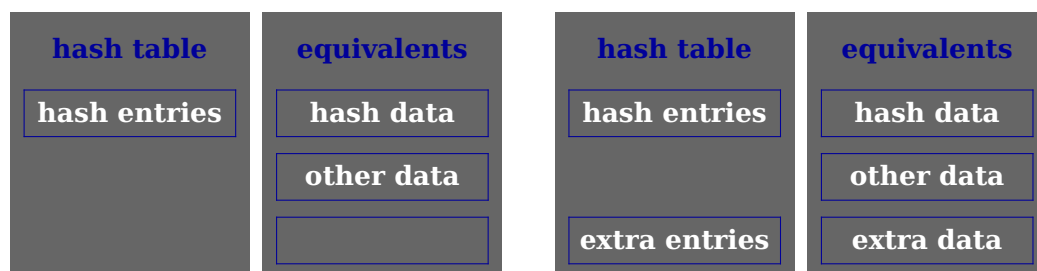
shape and penalty arrays. Fonts are not in here because we manage them in Lua.

In traditional  $\text{T}_{\text{E}}\text{X}$  a delimiter code needs two integers so there it uses both fields in a memory word and saves the state in a parallel array with quarterwords. We don't need this in LuaMeta $\text{T}_{\text{E}}\text{X}$  because we store delimiters in a separate hash table (and actually don't need them at all, because we use OpenType fonts).

We need to keep some save/restore related state in the table but for integers and delimiter codes we need all four bytes of the value. Therefore original  $\text{T}_{\text{E}}\text{X}$  has a separate parallel table for this, which as side effect spoils some memory. In Lua $\text{T}_{\text{E}}\text{X}$  we have way more registers so there the waste is larger.

In LuaMeta $\text{T}_{\text{E}}\text{X}$  we got rid of this. We could also use less space for the type and store some extra data. A side effect is that we keep the type information which is handy for tracing, sparse dumping, and optimizing save and restore. This is why with more functionality we don't need less more memory than one would expect.

The hash table in original  $\text{T}_{\text{E}}\text{X}$  is a bit too small for larger macro packages which is why in practice engines took more than the default couple of thousands slots. But going too large makes no sense because one ends up with many misses and unused hash and equivalent space. That is why soon after  $\text{T}_{\text{E}}\text{X}$  showed up support for extra hash space was introduced. That space is allocated at the end of normal hash space and can be configured when the format file is made. This means that the hash table also grows to the size of the equivalents table:



Too much extra hash space also means too much equivalent space as these arrays run in parallel. In LuaMeta $\text{T}_{\text{E}}\text{X}$  we can let hash memory grow on demand so there the penalty is less.

*It makes sense to move the 'other data' to the beginning so that we can use a smaller hash but. That could potentially save 4MB memory, but when we decide to limit the maximum number of registers to 8K (instead of 64K) we are at 512KB so that might be easier as it avoids using offsets. And who knows how we can use the yet unused space later. Compared to Lua $\text{T}_{\text{E}}\text{X}$  we already save much memory elsewhere.*

## 5.7 Save stack

I only mention this here because it relates to the table of equivalents. Whenever a quantity (register, parameter, macro, you name it) changes the engine registers the old value on the save stack when the assignment is local. The equivalent is replaced and when found in the save stack restored afterwards. In order to let the save stack not grow too much we try to only save a state when there is a real change. We can do that because we have a bit more information available and otherwise do a bit more testing. This is specific for LuaMeta $\text{T}_{\text{E}}\text{X}$ .

## 5.8 Data types

The long winding explanation explanation in the previous section shows that we have a curious mix of data to manage. We already saw tokens and nodes but here we also saw registers. However, integers,

dimensions and attributes are all basically just 32 bit numbers. Even a posit (float) fits into that space. So if you enter 10pt internally it becomes a so called scaled (dimension). The skip registers point to a glue node and the token and box registers to a node list and those pointers are also numbers. So, what the user sees as a data type internally is just a number and its type (the command field in a token) tells what to do with it.

When tracing is turned on there can be mentioning of save stack, input levels, fonts, languages, hyphenation, various character related properties and so on. Here we have specialized data structures that have their own memory layout and management. Where terms like token, node, integer (count), dimension and glue indicate something that the user should grasp, the entries in a save stack are never presented other than in an message.

Manipulating data types is explained in various low level manuals, some relate to programming, and some to typesetting. It makes no sense to repeat that here. Take for instance macros: then come in variants (think of `\protected` and/or `\tolerant` ones) can take arguments (which effectively are token lists) and the flags in the mentioned table of equivalents control take care of that.

One aspect of token lists is worth mentioning: they start with a so called head token. So a list of length one actually has two tokens. The head keeps track of the fact that a list is a copy. Because a macro is also a token list, in LuaMetaTeX the head also has some information that permits a more efficient code path. Because token lists are used all over the place in the engine, sharing makes sense.

Attributes attached to a node are node lists themselves and these are also shared which not only saves memory but also is more performing. There are many places where LuaMetaTeX differs from its predecessors: there are more primitives, there is more data moved around but it got compensated by optimizing mechanisms. But as much as possible we stayed within the same paradigms.

## 5.9 Time flies

For those curious about how different the engines are when it comes to memory usage, here is a quote from T<sub>E</sub>X the program:

Since we are assuming 32-bit integers, a halfword must contain at least 16 bits, and a quarterword must contain at least 8 bits. But it doesn't hurt to have more bits; for example, with enough 36-bit words you might be able to have `mem_max` as large as 262142, which is eight times as much memory as anybody had during the first four years of T<sub>E</sub>X's existence.

N.B.: Valuable memory space will be dreadfully wasted unless T<sub>E</sub>X is compiled by a Pascal that packs all of the `memory_word` variants into the space of a single integer. This means, for example, that `glue_ratio` words should be `short_real` instead of `real` on some computers. Some Pascal compilers will pack an integer whose subrange is 0 .. 255 into an eight-bit field, but others insist on allocating space for an additional sign bit; on such systems you can get 256 values into a quarterword only if the subrange is 128 .. 127.

The present implementation tries to accommodate as many variations as possible, so it makes few assumptions. If integers having the subrange `min_quarterword` .. `max_quarterword` can be packed into a quarterword, and if integers having the subrange `min_halfword` .. `max_halfword` can be packed into a halfword, everything should work satisfactorily.

It is usually most efficient to have `min_quarterword` = `min_halfword` = 0, so one should try to achieve this unless it causes a severe problem. The values defined here are recommended for most 32-bit computers.

This still applies to pdf $\text{\TeX}$  although there a memory word is two 32 bit integer, so each halfword in there spans 32 bits, and a quarterword 16 bits. So what does that mean for nodes? Here is what the original code says about char nodes.

A `char_node`, which represents a single character, is the most important kind of node because it accounts for the vast majority of all boxes. Special precautions are therefore taken to ensure that a `char_node` does not take up much memory space. Every such node is one word long, and in fact it is identifiable by this property, since other kinds of nodes have at least two words, and they appear in mem locations less than `hi_mem_min`. This makes it possible to omit the `type` field in a `char_node`, leaving us room for two bytes that identify a font and a character within that font.

Note that the format of a `char_node` allows for up to 256 different fonts and up to 256 characters per font; but most implementations will probably limit the total number of fonts to fewer than 75 per job, and most fonts will stick to characters whose codes are less than 128 (since higher codes are more difficult to access on most keyboards).

So, in order to save space these single size nodes use little memory. Even more interesting is the follow up on that explanation:

Extensions of  $\text{\TeX}$  intended for oriental languages will need even more than  $256 \times 256$  possible characters, when we consider different sizes and styles of type. It is suggested that Chinese and Japanese fonts be handled by representing such characters in two consecutive `char_node` entries: The first of these has `font = font_base`, and its `link` points to the second; the second identifies the font and the character dimensions. The saving feature about oriental characters is that most of them have the same box dimensions. The character field of the first `char_node` is a `charext` that distinguishes between graphic symbols whose dimensions are identical for typesetting purposes. (See the MetaFont manual.) Such an extension of  $\text{\TeX}$  would not be difficult; further details are left to the reader.

In order to make sure that the character code fits in a quarterword,  $\text{\TeX}$  adds the quantity `min_quarterword` to the actual code.

What if that had been implemented right from the start? What if utf8 had been around at that time? Of course when 32 bit integers are used we can use these extra bit for a larger code range anyway.

When we flash forward to Lua $\text{\TeX}$  we don't see that optimization and there are reasons for it. First of all content related nodes have an attribute list pointer as well as a `prev` field; lists are double linked. That means we don't reuse the `type` and `subtype` fields. The macros that define a glyph are:

```
# define glyph_node_size      7
# define character(a)         vinfo((a)+2)
# define font(a)              vlink((a)+2)
# define lang_data(a)         vinfo((a)+3)
# define lig_ptr(a)           vlink((a)+3)
# define x_displace(a)        vinfo((a)+4)
# define y_displace(a)        vlink((a)+4)
# define ex_glyph(a)          vinfo((a)+5) /* expansion factor (hz) */
# define glyph_node_data(a)   vlink((a)+5)
# define synctex_tag_glyph(a) vinfo((a)+6)
# define synctex_line_glyph(a) vlink((a)+6)
```

Instead of one memory word we use seven, and given the amount of characters on a page that adds quite a bit compared to the original. Of course it is irrelevant on today's machines. So how about LuaMetaTeX as of late 2024?

```
# define glyph_node_size      14
# define glyph_character(a)   vinfo(a,2)
# define glyph_font(a)        vlink(a,2)    /*tex can be quarterword */
# define glyph_data(a)        vinfo(a,3)    /*tex handy in context */
# define glyph_state(a)       vlink(a,3)    /*tex handy in context */
# define glyph_language(a)    vinfo0(a,4)
# define glyph_script(a)      vinfo1(a,4)
# define glyph_control(a)     vlink0(a,4)    /*tex we store 0xFFFF in the |\ccode| */
# define glyph_reserved(a)    vlink1(a,4)
# define glyph_options(a)     vinfo(a,5)
# define glyph_hyphenate(a)   vlink(a,5)
# define glyph_protected(a)   vinfo00(a,6)
# define glyph_lhmin(a)       vinfo01(a,6)
# define glyph_rhmin(a)       vinfo02(a,6)
# define glyph_discpart(a)    vinfo03(a,6)
# define glyph_expansion(a)   vlink(a,6)
# define glyph_x_scale(a)     vinfo(a,7)
# define glyph_y_scale(a)     vlink(a,7)
# define glyph_scale(a)       vinfo(a,8)
# define glyph_raise(a)       vlink(a,8)
# define glyph_left(a)        vinfo(a,9)
# define glyph_right(a)       vlink(a,9)
# define glyph_x_offset(a)    vinfo(a,10)
# define glyph_y_offset(a)    vlink(a,10)
# define glyph_weight(a)      vinfo(a,11)
# define glyph_slant(a)       vlink(a,11)
# define glyph_properties(a)   vinfo0(a,12)  /*tex for math */
# define glyph_group(a)       vinfo1(a,12)  /*tex for math */
# define glyph_index(a)       vlink(a,12)   /*tex for math */
# define glyph_input_file(a)   vinfo(a,13)
# define glyph_input_line(a)   vlink(a,13)
```

We carry scaled, offsets, status information and various data around and consume twice what LuaTeX needs. In both cases there are the common fields:

```
# define node_type(a)         vinfo0(a,0)
# define node_subtype(a)     vinfo1(a,0)
# define node_next(a)        vlink(a,0)
# define node_prev(a)        vlink(a,1)
# define node_attr(a)         vinfo(a,1)
```

As you see, we still use the original TeX vinfo and vlink identifications but in LuaMetaTeX we have node specific verbose accessors because we no longer use the same slots for (for instance) width, height and depth. This of course has impact on the code base because now width(n) becomes a different accessor per node it applies to. We get less compact code but gain readability and we often need to distinguish anyway. Where LuaTeX and predecessors we see:

```
w += width(n)
```

that covers boxes, glue and kerns. For glyphs we need to get the width from the font using the font and char fields. Actually, in  $\text{\TeX}$ 82 that can be done directly because we know that these values are okay. In  $\text{\LuaTeX}$  however these values can be set in Lua and therefore we do need to check if they reference a loaded font and valid character slot. So in  $\text{\LuaTeX}$  we do need a dedicated function to get the glyph width.

In  $\text{\LuaMetaTeX}$  we have to be more granular and deal with each node type that has width independently:

```
switch (subtype(n) {
  case glyph_node:
    w += tex_glyph_width(s);
    break;
  case hlist_node:
  case vlist_node:
    w += box_width(n);
    break;
  case rule_node:
    w += rule_width(n);
    break;
  case glue_node:
    w += glue_amount(n);
    break;
  case kern_node:
    w += kern_amount(s);
    break;
  case math_node:
    if (tex_math_glue_is_zero(s)) {
      w += math_surround(s);
    } else {
      w -= math_amount(s);
    }
    break;
}
```

Because a glyph can have scaled set and similar features exist for glue we need to distinguish need to distinguish anyway. Watch the math node: we have to deal with either kern or glue.

## 5.10 Keywords

The e- $\text{\TeX}$  extension added primitives, pdf $\text{\TeX}$  did the same, as did Omega and therefore also  $\text{\LuaTeX}$ , which took from its ancestors and added more. The  $\text{\LuaMetaTeX}$  engine again extends the repertoire. However, in order to control some primitive (functional) behavior instead of using extra primitive parameters, we use keywords. For instance  **$\backslash\text{hbox}$**  accepts multiple attr, direction, ( $\text{\LuaTeX}$ ) but also xoffset, yoffset, orientation and more. This has no impact on compatibility because scanning keywords stops at the left brace (or its equivalent). The  **$\backslash\text{hrule}$**  like primitives also accept more keywords but here scanning stops at an unknown keyword, which can give interesting side effects

when it's last in macro followed by text that itself starts with a valid keyword (say height) but not by a dimensions.

```

1 \def\foo{\hrule width 10pt} \foo height or depth, what about it.
2 \def\foo{\hrule width 10pt\relax} \foo height or depth, what about it.
3 \def\foo{\hrule width 10pt} \foo what about it.
4 \hbox to 20pt{x}
5 \hbox attr 999 1 to 20pt{x}
6 \hbox to 20pt attr 999 1 {x}

```

The first line gives an error, the second uses `\relax` to end the scanning. The last line is wrong in LuaTeX where order matters while it's okay in LuaMetaTeX. The third line is okay in LuaTeX where the what is pushed back but wrong in LuaMetaTeX where it expect w to start a valid keyword. The last is actually an incompatibility but one should keep in mind that using `\relax` is the way to go here anyway. The same is true for scanning glue specifications.

The fact that what gets pushed back (in LuaTeX) into the input add extra overhead. But in this case it's little. However, think of this in LuaTeX:

```

if (scan_keyword("width")) {
    scan_normal_dimen();
    width(q) = cur_val;
    goto RESWITCH;
}
if (scan_keyword("height")) {
    scan_normal_dimen();
    height(q) = cur_val;
    goto RESWITCH;
}
if (scan_keyword("depth")) {
    scan_normal_dimen();
    depth(q) = cur_val;
    goto RESWITCH;
}

```

Here we push back two times when we only specify the depth. This is still not that bad but imagine many more keywords. This is why in LuaMetaTeX we cascade: we check for the first character and act on that and if needed do the same with later characters (box specifications take adapt, attr, anchor and axis so here a second character differentiates. In par passes we have adjustspacingstep, adjustspacingshrink, adjustspacingstretch so there is no need to push back the adjustspacings and if you look carefully tep and tretch also cascade. Of course the code looks a bit more messy but we do gain here due to less push back and therefore input level bumping. In some cases we also need less further tracing because we already know what is coming. Of course given TeX's already good scanning performance it all depends on usage what we gain in practice.

## 5.11 Sparse arrays

Because original TeX supports 256 characters it can use data structures and ranges in the main equivalent repertoire without too much overhead but with LuaTeX we went Unicode so dedicated sparse arrays were used instead for `\catcode`, `\lccode`, `\uccode` and `\sfcode`. The new `\hjcode`, math characters, delimiters and font character arrays also use this mechanism and in LuaMetaTeX we use them

even more. Although in principle we can use the regular save stack for pushing and popping values each sparse array comes with its own stack.

In LuaMetaTeX this mechanism has been optimized. Depending on the kind of data we use nibbles, bytes, shorts, integers or integer pairs. There is also more aggressive optimization of storing the set values in the format file. Stack management is more efficient too, which mostly has benefits for math where we use sparse arrays for math parameters of which we have plenty.

The sparse array mechanism is also interfaced to Lua, and we might actually use that feature in ConTeXt some day.

primitives



## 6 Primitives

### 6.1 Introduction

Here I will discuss some of the new primitives in Lua $\TeX$  and LuaMeta $\TeX$ , the later being a successor that permits the Con $\TeX$ t folks to experiment with new features. The order is arbitrary. When you compare Lua $\TeX$  with pdf $\TeX$ , there are actually quite some differences. Some primitives that pdf $\TeX$  introduced have been dropped in Lua $\TeX$  because they can be done better in Lua. Others have been promoted to core primitives that no longer have a pdf prefix. Then there are lots of new primitives, some introduce new concepts, some are a side effect of for instance new math font technologies, and then there are those that are handy extensions to the macro language. The LuaMeta $\TeX$  engine drops quite some primitives, like those related to pdf $\TeX$  specific f(r)ont or backend features. It also adds some new primitives, mostly concerning the macro language.

We also discuss the primitives that fit into the macro programming scope that are present in traditional  $\TeX$  and e- $\TeX$  but there are for sure better of explanations out there already. Primitives that relate to typesetting, like those controlling math, fonts, boxes, attributes, directions, catcodes, Lua (functions) etc are not discussed or discussed in less detail here.

There are for instance primitives to create aliases to low level registers like counters and dimensions, as well as other (semi-numeric) quantities like characters, but normally these are wrapped into high level macros so that definitions can't clash too much. Numbers, dimensions etc can be advanced, multiplied and divided and there is a simple expression mechanism to deal with them. We don't go into these details here: it's mostly an overview of what the engine provides. If you are new to  $\TeX$ , you need to play a while with its mixed bag of typesetting and programming features in order to understand the difference between this macro language and other languages you might be familiar with.

|        |  |    |        |  |    |
|--------|--|----|--------|--|----|
| 6.3.1  | <code>\&lt;space&gt;</code> .....          | 88 | 6.3.21 | <code>\Umathaccentsuperscriptdrop</code>   | 91 |
| 6.3.2  | <code>\-</code> .....                      | 88 | 6.3.22 | <code>\Umathaccentsuper-</code>            |    |
| 6.3.3  | <code>\/</code> .....                      | 88 |        | <code>scriptpercent</code> .....           | 91 |
| 6.3.4  | <code>\Uabove</code> .....                 | 88 | 6.3.23 | <code>\Umathaccenttopovershoot</code> .... | 91 |
| 6.3.5  | <code>\Uabovewithdelims</code> .....       | 88 | 6.3.24 | <code>\Umathaccenttopshiftup</code> .....  | 91 |
| 6.3.6  | <code>\Uatop</code> .....                  | 88 | 6.3.25 | <code>\Umathaccentvariant</code> .....     | 91 |
| 6.3.7  | <code>\Uatopwithdelims</code> .....        | 88 | 6.3.26 | <code>\Umathadapttoleft</code> .....       | 91 |
| 6.3.8  | <code>\Udelcode</code> .....               | 88 | 6.3.27 | <code>\Umathadapttoright</code> .....      | 91 |
| 6.3.9  | <code>\Udelimited</code> .....             | 88 | 6.3.28 | <code>\Umathaxis</code> .....              | 91 |
| 6.3.10 | <code>\Udelimiter</code> .....             | 89 | 6.3.29 | <code>\Umathbottomaccentvariant</code> ... | 91 |
| 6.3.11 | <code>\Udelimiterover</code> .....         | 89 | 6.3.30 | <code>\Umathchar</code> .....              | 91 |
| 6.3.12 | <code>\Udelimiterunder</code> .....        | 89 | 6.3.31 | <code>\Umathchardef</code> .....           | 92 |
| 6.3.13 | <code>\Uhexensible</code> .....            | 89 | 6.3.32 | <code>\Umathcode</code> .....              | 92 |
| 6.3.14 | <code>\Uleft</code> .....                  | 89 | 6.3.33 | <code>\Umathconnectoroverlapmin</code> ... | 92 |
| 6.3.15 | <code>\Umathaccent</code> .....            | 90 | 6.3.34 | <code>\Umathdegreevariant</code> .....     | 92 |
| 6.3.16 | <code>\Umathaccentbasedepth</code> .....   | 90 | 6.3.35 | <code>\Umathdelimiterextendmargin</code>   | 92 |
| 6.3.17 | <code>\Umathaccentbaseheight</code> .....  | 90 | 6.3.36 | <code>\Umathdelimiterovervariant</code> .  | 92 |
| 6.3.18 | <code>\Umathaccentbottomovershoot</code>   | 90 | 6.3.37 | <code>\Umathdelimiterpercent</code> .....  | 92 |
| 6.3.19 | <code>\Umathaccentbottomshiftdown</code>   | 91 | 6.3.38 | <code>\Umathdelimitershortfall</code> .... | 92 |
| 6.3.20 | <code>\Umathaccentextendmargin</code> .... | 91 | 6.3.39 | <code>\Umathdelimiterundervariant</code>   | 92 |

|        |  |    |         |   |     |
|--------|--|----|---------|---|-----|
| 6.3.40 | <code>\Umathdenominatorvariant</code> ....                                 | 92 | 6.3.85  | <code>\Umathoverlinevariant</code> .....                            | 96  |
| 6.3.41 | <code>\Umathdictdef</code> .....   | 92 | 6.3.86  | <code>\Umathphantom</code> .....                                    | 96  |
| 6.3.42 | <code>\Umathexheight</code> .....  | 92 | 6.3.87  | <code>\Umathprimeraise</code> .....                                 | 96  |
| 6.3.43 | <code>\Umathextrasubpreshift</code> .....                                  | 93 | 6.3.88  | <code>\Umathprimeraisecomposed</code> ....                          | 96  |
| 6.3.44 | <code>\Umathextrasubprespace</code> .....                                  | 93 | 6.3.89  | <code>\Umathprimeshiftedrop</code> .....                            | 96  |
| 6.3.45 | <code>\Umathextrasubshift</code> .....                                     | 93 | 6.3.90  | <code>\Umathprimeshiftup</code> .....                               | 96  |
| 6.3.46 | <code>\Umathextrasubspace</code> .....                                     | 93 | 6.3.91  | <code>\Umathprimespaceafter</code> .....                            | 97  |
| 6.3.47 | <code>\Umathextrasuppreshift</code> .....                                  | 93 | 6.3.92  | <code>\Umathprimevariant</code> .....                               | 97  |
| 6.3.48 | <code>\Umathextrasupprespace</code> .....                                  | 93 | 6.3.93  | <code>\Umathquad</code> .....                                       | 97  |
| 6.3.49 | <code>\Umathextrasupshift</code> .....                                     | 93 | 6.3.94  | <code>\Umathradicaldegreeafter</code> ....                          | 97  |
| 6.3.50 | <code>\Umathextrasupspace</code> .....                                     | 93 | 6.3.95  | <code>\Umathradicaldegreebefore</code> ...                          | 97  |
| 6.3.51 | <code>\Umathflattenedaccent-</code><br><code>basedepth</code> .....        | 93 | 6.3.96  | <code>\Umathradicaldegreerise</code> ....                           | 97  |
| 6.3.52 | <code>\Umathflattenedaccent-</code><br><code>baseheight</code> .....       | 93 | 6.3.97  | <code>\Umathradicalextensi-</code><br><code>bleafter</code> .....   | 97  |
| 6.3.53 | <code>\Umathflattenedaccent-</code><br><code>bottomshiftedown</code> ..... | 93 | 6.3.98  | <code>\Umathradicalextensi-</code><br><code>blebefore</code> .....  | 97  |
| 6.3.54 | <code>\Umathflattenedaccent-</code><br><code>topshiftup</code> .....       | 93 | 6.3.99  | <code>\Umathradicalkern</code> .....                                | 97  |
| 6.3.55 | <code>\Umathfractiondelsize</code> .....                                   | 94 | 6.3.100 | <code>\Umathradicalrule</code> .....                                | 97  |
| 6.3.56 | <code>\Umathfractiondenomdown</code> ....                                  | 94 | 6.3.101 | <code>\Umathradicalvariant</code> .....                             | 97  |
| 6.3.57 | <code>\Umathfractiondenomvgap</code> ....                                  | 94 | 6.3.102 | <code>\Umathradicalvgap</code> .....                                | 97  |
| 6.3.58 | <code>\Umathfractionnumup</code> .....                                     | 94 | 6.3.103 | <code>\Umathruleddepth</code> .....                                 | 98  |
| 6.3.59 | <code>\Umathfractionnumvgap</code> .....                                   | 94 | 6.3.104 | <code>\Umathruleheight</code> .....                                 | 98  |
| 6.3.60 | <code>\Umathfractionrule</code> .....                                      | 94 | 6.3.105 | <code>\Umathskeweddelimiter-</code><br><code>tolerance</code> ..... | 98  |
| 6.3.61 | <code>\Umathfractionvariant</code> .....                                   | 94 | 6.3.106 | <code>\Umathskewedfractionhgap</code> ....                          | 98  |
| 6.3.62 | <code>\Umathhextensiblevariant</code> ....                                 | 94 | 6.3.107 | <code>\Umathskewedfractionvgap</code> ....                          | 98  |
| 6.3.63 | <code>\Umathlimitabovebgap</code> .....                                    | 94 | 6.3.108 | <code>\Umathsource</code> .....                                     | 98  |
| 6.3.64 | <code>\Umathlimitabovekern</code> .....                                    | 94 | 6.3.109 | <code>\Umathspaceafterscript</code> .....                           | 98  |
| 6.3.65 | <code>\Umathlimitabovevgap</code> .....                                    | 94 | 6.3.110 | <code>\Umathspacebeforescript</code> ....                           | 98  |
| 6.3.66 | <code>\Umathlimitbelowbgap</code> .....                                    | 94 | 6.3.111 | <code>\Umathspacebetweenascript</code> ....                         | 98  |
| 6.3.67 | <code>\Umathlimitbelowkern</code> .....                                    | 95 | 6.3.112 | <code>\Umathstackdenomdown</code> .....                             | 98  |
| 6.3.68 | <code>\Umathlimitbelowvgap</code> .....                                    | 95 | 6.3.113 | <code>\Umathstacknumup</code> .....                                 | 98  |
| 6.3.69 | <code>\Umathlimits</code> .....  | 95 | 6.3.114 | <code>\Umathstackvariant</code> .....                               | 98  |
| 6.3.70 | <code>\Umathnoaxis</code> .....  | 95 | 6.3.115 | <code>\Umathstackvgap</code> .....                                  | 99  |
| 6.3.71 | <code>\Umathnolimits</code> .....  | 95 | 6.3.116 | <code>\Umathsubscriptsnap</code> .....                              | 99  |
| 6.3.72 | <code>\Umathnolimitssubfactor</code> .....                                 | 95 | 6.3.117 | <code>\Umathsubscriptvariant</code> .....                           | 99  |
| 6.3.73 | <code>\Umathnolimitsupfactor</code> .....                                  | 95 | 6.3.118 | <code>\Umathsubshiftedown</code> .....                              | 99  |
| 6.3.74 | <code>\Umathnumeratorvariant</code> .....                                  | 95 | 6.3.119 | <code>\Umathsubshiftedrop</code> .....                              | 99  |
| 6.3.75 | <code>\Umathopenupdepth</code> .....                                       | 95 | 6.3.120 | <code>\Umathsubsupshiftedown</code> .....                           | 99  |
| 6.3.76 | <code>\Umathopenupheight</code> .....                                      | 95 | 6.3.121 | <code>\Umathsubsupvgap</code> .....                                 | 99  |
| 6.3.77 | <code>\Umathoperatorsizes</code> .....                                     | 95 | 6.3.122 | <code>\Umathsubtopmax</code> .....                                  | 99  |
| 6.3.78 | <code>\Umathoverbarkern</code> .....                                       | 95 | 6.3.123 | <code>\Umathsupbottommin</code> .....                               | 99  |
| 6.3.79 | <code>\Umathoverbarrule</code> .....                                       | 96 | 6.3.124 | <code>\Umathsupscriptsnap</code> .....                              | 99  |
| 6.3.80 | <code>\Umathoverbarvgap</code> .....                                       | 96 | 6.3.125 | <code>\Umathsupscriptvariant</code> ....                            | 99  |
| 6.3.81 | <code>\Umathoverdelimiterbgap</code> ....                                  | 96 | 6.3.126 | <code>\Umathsupshiftedrop</code> .....                              | 99  |
| 6.3.82 | <code>\Umathoverdelimitervariant</code> .                                  | 96 | 6.3.127 | <code>\Umathsupshiftup</code> .....                                 | 100 |
| 6.3.83 | <code>\Umathoverdelimitervgap</code> ....                                  | 96 | 6.3.128 | <code>\Umathsupsubbottommax</code> .....                            | 100 |
| 6.3.84 | <code>\Umathoverlayaccentvariant</code> .                                  | 96 | 6.3.129 | <code>\Umathtopaccentvariant</code> ....                            | 100 |
|        |  |    | 6.3.130 | <code>\Umathunderbarkern</code> .....                               | 100 |

|         |   |     |         |   |     |
|---------|---|-----|---------|---|-----|
| 6.3.131 | <code>\Umathunderbarrule</code> .....                           | 100 | 6.3.179 | <code>\aftergroup</code> .....            | 106 |
| 6.3.132 | <code>\Umathunderbarvgap</code> .....                           | 100 | 6.3.180 | <code>\aftergrouped</code> .....          | 106 |
| 6.3.133 | <code>\Umathunderdelimitebgap</code> ...                        | 100 | 6.3.181 | <code>\aliased</code> .....               | 107 |
| 6.3.134 | <code>\Umathunderdelimite-</code><br><code>variant</code> ..... | 100 | 6.3.182 | <code>\aligncontent</code> .....          | 108 |
| 6.3.135 | <code>\Umathunderdelimitevgap</code> ...                        | 100 | 6.3.183 | <code>\alignmark</code> .....             | 108 |
| 6.3.136 | <code>\Umathunderlinevariant</code> .....                       | 100 | 6.3.184 | <code>\alignmentcellsource</code> .....   | 108 |
| 6.3.137 | <code>\Umathuseaxis</code> .....                                | 100 | 6.3.185 | <code>\alignmentwrapsource</code> .....   | 108 |
| 6.3.138 | <code>\Umathvextensiblevariant</code> ...                       | 100 | 6.3.186 | <code>\alignstab</code> .....             | 108 |
| 6.3.139 | <code>\Umathvoid</code> .....                                   | 101 | 6.3.187 | <code>\allcrampedstyles</code> .....      | 108 |
| 6.3.140 | <code>\Umathxscale</code> .....                                 | 101 | 6.3.188 | <code>\alldisplaystyles</code> .....      | 108 |
| 6.3.141 | <code>\Umathyscale</code> .....                                 | 101 | 6.3.189 | <code>\allmainstyles</code> .....         | 108 |
| 6.3.142 | <code>\Umiddle</code> .....                                     | 101 | 6.3.190 | <code>\allmathstyles</code> .....         | 108 |
| 6.3.143 | <code>\Uoperator</code> .....                                   | 101 | 6.3.191 | <code>\allscriptscriptstyles</code> ..... | 108 |
| 6.3.144 | <code>\Uover</code> .....                                       | 101 | 6.3.192 | <code>\allscriptstyles</code> .....       | 109 |
| 6.3.145 | <code>\Uoverdelimite</code> .....                               | 102 | 6.3.193 | <code>\allsplitstyles</code> .....        | 109 |
| 6.3.146 | <code>\Uoverwithdelims</code> .....                             | 102 | 6.3.194 | <code>\alltextstyles</code> .....         | 109 |
| 6.3.147 | <code>\Uradical</code> .....                                    | 102 | 6.3.195 | <code>\alluncrampedstyles</code> .....    | 109 |
| 6.3.148 | <code>\Uright</code> .....                                      | 102 | 6.3.196 | <code>\allunsplitstyles</code> .....      | 109 |
| 6.3.149 | <code>\Uroot</code> .....                                       | 102 | 6.3.197 | <code>\amcode</code> .....                | 109 |
| 6.3.150 | <code>\Urooted</code> .....                                     | 103 | 6.3.198 | <code>\associateunit</code> .....         | 109 |
| 6.3.151 | <code>\Uskewed</code> .....                                     | 103 | 6.3.199 | <code>\atendoffile</code> .....           | 110 |
| 6.3.152 | <code>\Uskewedwithdelims</code> .....                           | 103 | 6.3.200 | <code>\atendoffiled</code> .....          | 110 |
| 6.3.153 | <code>\Ustartdisplaymath</code> .....                           | 103 | 6.3.201 | <code>\atendofgroup</code> .....          | 110 |
| 6.3.154 | <code>\Ustartmath</code> .....                                  | 103 | 6.3.202 | <code>\atendofgrouped</code> .....        | 111 |
| 6.3.155 | <code>\Ustartmathmode</code> .....                              | 103 | 6.3.203 | <code>\atop</code> .....                  | 111 |
| 6.3.156 | <code>\Ustopdisplaymath</code> .....                            | 103 | 6.3.204 | <code>\atopwithdelims</code> .....        | 111 |
| 6.3.157 | <code>\Ustopmath</code> .....                                   | 103 | 6.3.205 | <code>\attribute</code> .....             | 111 |
| 6.3.158 | <code>\Ustopmathmode</code> .....                               | 103 | 6.3.206 | <code>\attributeboundary</code> .....     | 111 |
| 6.3.159 | <code>\Ustretched</code> .....                                  | 103 | 6.3.207 | <code>\attributedef</code> .....          | 111 |
| 6.3.160 | <code>\Ustretchedwithdelims</code> .....                        | 103 | 6.3.208 | <code>\automaticdiscretionary</code> .... | 111 |
| 6.3.161 | <code>\Uunderdelimite</code> .....                              | 103 | 6.3.209 | <code>\automatichyphenpenalty</code> .... | 111 |
| 6.3.162 | <code>\Uvextensible</code> .....                                | 104 | 6.3.210 | <code>\automigrationmode</code> .....     | 112 |
| 6.3.163 | <code>\above</code> .....                                       | 104 | 6.3.211 | <code>\autoparagraphmode</code> .....     | 112 |
| 6.3.164 | <code>\abovedisplayshortskip</code> .....                       | 104 | 6.3.212 | <code>\badness</code> .....               | 112 |
| 6.3.165 | <code>\abovedisplayskip</code> .....                            | 104 | 6.3.213 | <code>\balanceadjdemerits</code> .....    | 112 |
| 6.3.166 | <code>\abovewithdelims</code> .....                             | 104 | 6.3.214 | <code>\balancebottomskip</code> .....     | 112 |
| 6.3.167 | <code>\accent</code> .....                                      | 104 | 6.3.215 | <code>\balanceboundary</code> .....       | 112 |
| 6.3.168 | <code>\additionalpageskip</code> .....                          | 104 | 6.3.216 | <code>\balancebreakpasses</code> .....    | 112 |
| 6.3.169 | <code>\adjacentdemerits</code> .....                            | 104 | 6.3.217 | <code>\balancechecks</code> .....         | 112 |
| 6.3.170 | <code>\adjdemerits</code> .....                                 | 104 | 6.3.218 | <code>\balanceemergencyshrink</code> .... | 113 |
| 6.3.171 | <code>\adjustspacing</code> .....                               | 105 | 6.3.219 | <code>\balanceemergencystretch</code> ... | 113 |
| 6.3.172 | <code>\adjustspacingshrink</code> .....                         | 105 | 6.3.220 | <code>\balancefinalpenalties</code> ..... | 113 |
| 6.3.173 | <code>\adjustspacingstep</code> .....                           | 105 | 6.3.221 | <code>\balancelineheight</code> .....     | 113 |
| 6.3.174 | <code>\adjustspacingstretch</code> .....                        | 105 | 6.3.222 | <code>\balance looseness</code> .....     | 113 |
| 6.3.175 | <code>\advance</code> .....                                     | 105 | 6.3.223 | <code>\balancepasses</code> .....         | 113 |
| 6.3.176 | <code>\advanceby</code> .....                                   | 105 | 6.3.224 | <code>\balancepenalty</code> .....        | 113 |
| 6.3.177 | <code>\afterassigned</code> .....                               | 105 | 6.3.225 | <code>\balanceshape</code> .....          | 113 |
| 6.3.178 | <code>\afterassignment</code> .....                             | 106 | 6.3.226 | <code>\balanceshapebottomspace</code> ... | 113 |
|         |   |     | 6.3.227 | <code>\balanceshapetopspace</code> .....  | 114 |

|         |                                     |     |         |  |     |
|---------|-------------------------------------|-----|---------|--|-----|
| 6.3.228 | <code>\balanceshapevsize</code>     | 114 | 6.3.277 | <code>\brokenpenalty</code>            | 123 |
| 6.3.229 | <code>\balancetolerance</code>      | 114 | 6.3.278 | <code>\catcode</code>                  | 123 |
| 6.3.230 | <code>\balancetopskip</code>        | 114 | 6.3.279 | <code>\catcodetable</code>             | 124 |
| 6.3.231 | <code>\balancevsize</code>          | 114 | 6.3.280 | <code>\cccode</code>                   | 124 |
| 6.3.232 | <code>\baselineskip</code>          | 114 | 6.3.281 | <code>\cdef</code>                     | 124 |
| 6.3.233 | <code>\batchmode</code>             | 114 | 6.3.282 | <code>\cdefcsname</code>               | 124 |
| 6.3.234 | <code>\beginicsname</code>          | 114 | 6.3.283 | <code>\cfcode</code>                   | 124 |
| 6.3.235 | <code>\begingroup</code>            | 115 | 6.3.284 | <code>\char</code>                     | 124 |
| 6.3.236 | <code>\beginlocalcontrol</code>     | 115 | 6.3.285 | <code>\chardef</code>                  | 124 |
| 6.3.237 | <code>\beginmathgroup</code>        | 116 | 6.3.286 | <code>\cleaders</code>                 | 125 |
| 6.3.238 | <code>\beginmvl</code>              | 116 | 6.3.287 | <code>\clearmarks</code>               | 125 |
| 6.3.239 | <code>\beginsimplegroup</code>      | 116 | 6.3.288 | <code>\clubpenalties</code>            | 125 |
| 6.3.240 | <code>\belowdisplayshortskip</code> | 117 | 6.3.289 | <code>\clubpenalty</code>              | 125 |
| 6.3.241 | <code>\belowdisplayskip</code>      | 117 | 6.3.290 | <code>\constant</code>                 | 125 |
| 6.3.242 | <code>\binoppenalty</code>          | 117 | 6.3.291 | <code>\constrained</code>              | 125 |
| 6.3.243 | <code>\botmark</code>               | 117 | 6.3.292 | <code>\copy</code>                     | 125 |
| 6.3.244 | <code>\botmarks</code>              | 117 | 6.3.293 | <code>\copymathatomrule</code>         | 125 |
| 6.3.245 | <code>\bottomskip</code>            | 117 | 6.3.294 | <code>\copymathparent</code>           | 125 |
| 6.3.246 | <code>\boundary</code>              | 117 | 6.3.295 | <code>\copymathspacing</code>          | 126 |
| 6.3.247 | <code>\box</code>                   | 118 | 6.3.296 | <code>\copysplitdiscards</code>        | 126 |
| 6.3.248 | <code>\boxadapt</code>              | 118 | 6.3.297 | <code>\count</code>                    | 126 |
| 6.3.249 | <code>\boxanchor</code>             | 118 | 6.3.298 | <code>\countdef</code>                 | 126 |
| 6.3.250 | <code>\boxanchors</code>            | 118 | 6.3.299 | <code>\cr</code>                       | 126 |
| 6.3.251 | <code>\boxattribute</code>          | 118 | 6.3.300 | <code>\crampeddisplaystyle</code>      | 127 |
| 6.3.252 | <code>\boxdirection</code>          | 119 | 6.3.301 | <code>\crampedscriptscriptstyle</code> | 127 |
| 6.3.253 | <code>\boxfinalize</code>           | 119 | 6.3.302 | <code>\crampedscriptstyle</code>       | 127 |
| 6.3.254 | <code>\boxfreeze</code>             | 119 | 6.3.303 | <code>\crampedtextstyle</code>         | 127 |
| 6.3.255 | <code>\boxgeometry</code>           | 120 | 6.3.304 | <code>\crrcr</code>                    | 127 |
| 6.3.256 | <code>\boxinserts</code>            | 120 | 6.3.305 | <code>\csactive</code>                 | 127 |
| 6.3.257 | <code>\boxlimit</code>              | 120 | 6.3.306 | <code>\csname</code>                   | 127 |
| 6.3.258 | <code>\boxlimitate</code>           | 120 | 6.3.307 | <code>\csnamestring</code>             | 127 |
| 6.3.259 | <code>\boxlimitmode</code>          | 120 | 6.3.308 | <code>\csstring</code>                 | 127 |
| 6.3.260 | <code>\boxmaxdepth</code>           | 120 | 6.3.309 | <code>\currentgrouplevel</code>        | 128 |
| 6.3.261 | <code>\boxmigrate</code>            | 121 | 6.3.310 | <code>\currentgrouptype</code>         | 128 |
| 6.3.262 | <code>\boxorientation</code>        | 121 | 6.3.311 | <code>\currentifbranch</code>          | 128 |
| 6.3.263 | <code>\boxrepack</code>             | 121 | 6.3.312 | <code>\currentiflevel</code>           | 129 |
| 6.3.264 | <code>\boxshift</code>              | 121 | 6.3.313 | <code>\currentiftype</code>            | 129 |
| 6.3.265 | <code>\boxshrink</code>             | 121 | 6.3.314 | <code>\currentloopiterator</code>      | 130 |
| 6.3.266 | <code>\boxsource</code>             | 122 | 6.3.315 | <code>\currentloopnesting</code>       | 130 |
| 6.3.267 | <code>\boxstretch</code>            | 122 | 6.3.316 | <code>\currentlysetmathstyle</code>    | 131 |
| 6.3.268 | <code>\boxsubtype</code>            | 122 | 6.3.317 | <code>\currentmarks</code>             | 131 |
| 6.3.269 | <code>\boxtarget</code>             | 122 | 6.3.318 | <code>\currentstacksize</code>         | 131 |
| 6.3.270 | <code>\boxtotal</code>              | 122 | 6.3.319 | <code>\day</code>                      | 132 |
| 6.3.271 | <code>\boxvadjust</code>            | 122 | 6.3.320 | <code>\dbox</code>                     | 132 |
| 6.3.272 | <code>\boxxmove</code>              | 123 | 6.3.321 | <code>\deadcycles</code>               | 132 |
| 6.3.273 | <code>\boxxoffset</code>            | 123 | 6.3.322 | <code>\def</code>                      | 132 |
| 6.3.274 | <code>\boxymove</code>              | 123 | 6.3.323 | <code>\defaultthyphenchar</code>       | 133 |
| 6.3.275 | <code>\boxyoffset</code>            | 123 | 6.3.324 | <code>\defaultskewchar</code>          | 133 |
| 6.3.276 | <code>\brokenpenalties</code>       | 123 | 6.3.325 | <code>\defcsname</code>                | 133 |

|         |                                     |     |         |                                     |     |
|---------|-------------------------------------|-----|---------|-------------------------------------|-----|
| 6.3.326 | <code>\deferred</code>              | 133 | 6.3.375 | <code>\endmvl</code>                | 142 |
| 6.3.327 | <code>\delcode</code>               | 134 | 6.3.376 | <code>\endsimplegroup</code>        | 142 |
| 6.3.328 | <code>\delimiter</code>             | 134 | 6.3.377 | <code>\enforced</code>              | 142 |
| 6.3.329 | <code>\delimiterfactor</code>       | 134 | 6.3.378 | <code>\eofinput</code>              | 142 |
| 6.3.330 | <code>\delimitershortfall</code>    | 134 | 6.3.379 | <code>\eqno</code>                  | 143 |
| 6.3.331 | <code>\detokened</code>             | 134 | 6.3.380 | <code>\errhelp</code>               | 143 |
| 6.3.332 | <code>\detokenize</code>            | 135 | 6.3.381 | <code>\errmessage</code>            | 143 |
| 6.3.333 | <code>\detokenized</code>           | 135 | 6.3.382 | <code>\errorcontextlines</code>     | 143 |
| 6.3.334 | <code>\dimen</code>                 | 135 | 6.3.383 | <code>\errorstopmode</code>         | 143 |
| 6.3.335 | <code>\dimendef</code>              | 135 | 6.3.384 | <code>\escapechar</code>            | 143 |
| 6.3.336 | <code>\dimensiondef</code>          | 135 | 6.3.385 | <code>\etexexprmode</code>          | 143 |
| 6.3.337 | <code>\dimexperimental</code>       | 136 | 6.3.386 | <code>\etoks</code>                 | 143 |
| 6.3.338 | <code>\dimexpr</code>               | 136 | 6.3.387 | <code>\etoksapp</code>              | 143 |
| 6.3.339 | <code>\dimexpression</code>         | 136 | 6.3.388 | <code>\etokspre</code>              | 144 |
| 6.3.340 | <code>\directlua</code>             | 136 | 6.3.389 | <code>\eufactor</code>              | 144 |
| 6.3.341 | <code>\discretionary</code>         | 137 | 6.3.390 | <code>\everybeforepar</code>        | 144 |
| 6.3.342 | <code>\discretionaryoptions</code>  | 137 | 6.3.391 | <code>\everycr</code>               | 144 |
| 6.3.343 | <code>\displayindent</code>         | 137 | 6.3.392 | <code>\everydisplay</code>          | 144 |
| 6.3.344 | <code>\displaylimits</code>         | 137 | 6.3.393 | <code>\everyeof</code>              | 144 |
| 6.3.345 | <code>\displaystyle</code>          | 137 | 6.3.394 | <code>\everyhbox</code>             | 145 |
| 6.3.346 | <code>\displaywidowpenalties</code> | 138 | 6.3.395 | <code>\everyjob</code>              | 145 |
| 6.3.347 | <code>\displaywidowpenalty</code>   | 138 | 6.3.396 | <code>\everymath</code>             | 145 |
| 6.3.348 | <code>\displaywidth</code>          | 138 | 6.3.397 | <code>\everymathatom</code>         | 145 |
| 6.3.349 | <code>\divide</code>                | 138 | 6.3.398 | <code>\everypar</code>              | 145 |
| 6.3.350 | <code>\divideby</code>              | 138 | 6.3.399 | <code>\everyparbegin</code>         | 145 |
| 6.3.351 | <code>\doublehyphendemerits</code>  | 138 | 6.3.400 | <code>\everyparend</code>           | 145 |
| 6.3.352 | <code>\doublepenaltymode</code>     | 138 | 6.3.401 | <code>\everytab</code>              | 146 |
| 6.3.353 | <code>\dp</code>                    | 138 | 6.3.402 | <code>\everyvbox</code>             | 146 |
| 6.3.354 | <code>\dpack</code>                 | 138 | 6.3.403 | <code>\exapostrophechar</code>      | 146 |
| 6.3.355 | <code>\dsplit</code>                | 139 | 6.3.404 | <code>\exceptionpenalty</code>      | 146 |
| 6.3.356 | <code>\dump</code>                  | 139 | 6.3.405 | <code>\exhyphenchar</code>          | 146 |
| 6.3.357 | <code>\edef</code>                  | 139 | 6.3.406 | <code>\exhyphenpenalty</code>       | 146 |
| 6.3.358 | <code>\edefcsname</code>            | 139 | 6.3.407 | <code>\expand</code>                | 146 |
| 6.3.359 | <code>\edivide</code>               | 139 | 6.3.408 | <code>\expandactive</code>          | 146 |
| 6.3.360 | <code>\edivideby</code>             | 140 | 6.3.409 | <code>\expandafter</code>           | 147 |
| 6.3.361 | <code>\efcode</code>                | 140 | 6.3.410 | <code>\expandafterpars</code>       | 147 |
| 6.3.362 | <code>\else</code>                  | 140 | 6.3.411 | <code>\expandafterspaces</code>     | 147 |
| 6.3.363 | <code>\emergencyextrastretch</code> | 140 | 6.3.412 | <code>\expandcstoken</code>         | 148 |
| 6.3.364 | <code>\emergencyleftskip</code>     | 140 | 6.3.413 | <code>\expanded</code>              | 148 |
| 6.3.365 | <code>\emergencyrightskip</code>    | 140 | 6.3.414 | <code>\expandedafter</code>         | 149 |
| 6.3.366 | <code>\emergencystretch</code>      | 140 | 6.3.415 | <code>\expandeddetokenize</code>    | 149 |
| 6.3.367 | <code>\emptyparagraphmode</code>    | 140 | 6.3.416 | <code>\expandedendless</code>       | 149 |
| 6.3.368 | <code>\end</code>                   | 141 | 6.3.417 | <code>\expandedloop</code>          | 150 |
| 6.3.369 | <code>\endcsname</code>             | 141 | 6.3.418 | <code>\expandedrepeat</code>        | 150 |
| 6.3.370 | <code>\endgroup</code>              | 141 | 6.3.419 | <code>\expandparameter</code>       | 150 |
| 6.3.371 | <code>\endinput</code>              | 141 | 6.3.420 | <code>\expandtoken</code>           | 150 |
| 6.3.372 | <code>\endlinechar</code>           | 142 | 6.3.421 | <code>\expandtoks</code>            | 151 |
| 6.3.373 | <code>\endlocalcontrol</code>       | 142 | 6.3.422 | <code>\explicitdiscretionary</code> | 151 |
| 6.3.374 | <code>\endmathgroup</code>          | 142 | 6.3.423 | <code>\explicithyphenpenalty</code> | 152 |

|         |  |     |         |                                      |     |
|---------|--|-----|---------|--------------------------------------|-----|
| 6.3.424 | <code>\explicititaliccorrection</code> | 152 | 6.3.473 | <code>\givenmathstyle</code>         | 162 |
| 6.3.425 | <code>\explicitspace</code>            | 152 | 6.3.474 | <code>\gleaders</code>               | 162 |
| 6.3.426 | <code>\fam</code>                      | 152 | 6.3.475 | <code>\glet</code>                   | 162 |
| 6.3.427 | <code>\fi</code>                       | 152 | 6.3.476 | <code>\gletcsname</code>             | 162 |
| 6.3.428 | <code>\finalhyphenemerits</code>       | 152 | 6.3.477 | <code>\glettonothing</code>          | 163 |
| 6.3.429 | <code>\firstmark</code>                | 152 | 6.3.478 | <code>\global</code>                 | 163 |
| 6.3.430 | <code>\firstmarks</code>               | 152 | 6.3.479 | <code>\globaldefs</code>             | 163 |
| 6.3.431 | <code>\firstvalidlanguage</code>       | 153 | 6.3.480 | <code>\glueexpr</code>               | 163 |
| 6.3.432 | <code>\fitnessclasses</code>           | 153 | 6.3.481 | <code>\glueshrink</code>             | 163 |
| 6.3.433 | <code>\float</code>                    | 153 | 6.3.482 | <code>\glueshrinkorder</code>        | 163 |
| 6.3.434 | <code>\floatdef</code>                 | 154 | 6.3.483 | <code>\gluespecdef</code>            | 163 |
| 6.3.435 | <code>\floatexpr</code>                | 154 | 6.3.484 | <code>\gluestretch</code>            | 164 |
| 6.3.436 | <code>\floatingpenalty</code>          | 154 | 6.3.485 | <code>\gluestretchorder</code>       | 164 |
| 6.3.437 | <code>\flushmarks</code>               | 154 | 6.3.486 | <code>\gluetomu</code>               | 164 |
| 6.3.438 | <code>\flushmvl</code>                 | 154 | 6.3.487 | <code>\glyph</code>                  | 164 |
| 6.3.439 | <code>\font</code>                     | 155 | 6.3.488 | <code>\glyphdatafield</code>         | 164 |
| 6.3.440 | <code>\fontcharba</code>               | 155 | 6.3.489 | <code>\glyphoptions</code>           | 164 |
| 6.3.441 | <code>\fontchardp</code>               | 155 | 6.3.490 | <code>\glyphscale</code>             | 165 |
| 6.3.442 | <code>\fontcharht</code>               | 155 | 6.3.491 | <code>\glyphscriptfield</code>       | 165 |
| 6.3.443 | <code>\fontcharic</code>               | 155 | 6.3.492 | <code>\glyphscriptscale</code>       | 165 |
| 6.3.444 | <code>\fontcharta</code>               | 155 | 6.3.493 | <code>\glyphscriptscriptscale</code> | 165 |
| 6.3.445 | <code>\fontcharwd</code>               | 155 | 6.3.494 | <code>\glyphslant</code>             | 165 |
| 6.3.446 | <code>\fontdimen</code>                | 155 | 6.3.495 | <code>\glyphstatefield</code>        | 165 |
| 6.3.447 | <code>\fontid</code>                   | 156 | 6.3.496 | <code>\glyphtextscale</code>         | 165 |
| 6.3.448 | <code>\fontidentifier</code>           | 156 | 6.3.497 | <code>\glyphweight</code>            | 165 |
| 6.3.449 | <code>\fontmathcontrol</code>          | 156 | 6.3.498 | <code>\glyphxoffset</code>           | 166 |
| 6.3.450 | <code>\fontname</code>                 | 157 | 6.3.499 | <code>\glyphxscale</code>            | 166 |
| 6.3.451 | <code>\fontspecdef</code>              | 157 | 6.3.500 | <code>\glyphxscaled</code>           | 166 |
| 6.3.452 | <code>\fontspecid</code>               | 158 | 6.3.501 | <code>\glyphyoffset</code>           | 166 |
| 6.3.453 | <code>\fontspecifiedname</code>        | 158 | 6.3.502 | <code>\glyphyscale</code>            | 166 |
| 6.3.454 | <code>\fontspecifiedsize</code>        | 158 | 6.3.503 | <code>\glyphyscaled</code>           | 166 |
| 6.3.455 | <code>\fontspecscale</code>            | 158 | 6.3.504 | <code>\gtoksapp</code>               | 166 |
| 6.3.456 | <code>\fontspecslant</code>            | 158 | 6.3.505 | <code>\gtokspre</code>               | 166 |
| 6.3.457 | <code>\fontspecweight</code>           | 158 | 6.3.506 | <code>\halign</code>                 | 166 |
| 6.3.458 | <code>\fontspecxscale</code>           | 159 | 6.3.507 | <code>\hangafter</code>              | 167 |
| 6.3.459 | <code>\fontspecyscale</code>           | 159 | 6.3.508 | <code>\hangindent</code>             | 168 |
| 6.3.460 | <code>\fonttextcontrol</code>          | 159 | 6.3.509 | <code>\hbadness</code>               | 168 |
| 6.3.461 | <code>\forcedleftcorrection</code>     | 159 | 6.3.510 | <code>\hbadnessmode</code>           | 168 |
| 6.3.462 | <code>\forcedrightcorrection</code>    | 159 | 6.3.511 | <code>\hbox</code>                   | 168 |
| 6.3.463 | <code>\formatname</code>               | 159 | 6.3.512 | <code>\hccode</code>                 | 168 |
| 6.3.464 | <code>\frozen</code>                   | 159 | 6.3.513 | <code>\hfil</code>                   | 168 |
| 6.3.465 | <code>\futurecsname</code>             | 159 | 6.3.514 | <code>\hfill</code>                  | 169 |
| 6.3.466 | <code>\futuredef</code>                | 160 | 6.3.515 | <code>\hfilneg</code>                | 169 |
| 6.3.467 | <code>\futureexpand</code>             | 160 | 6.3.516 | <code>\hfuzz</code>                  | 169 |
| 6.3.468 | <code>\futureexpandis</code>           | 161 | 6.3.517 | <code>\hjcode</code>                 | 169 |
| 6.3.469 | <code>\futureexpandisap</code>         | 161 | 6.3.518 | <code>\hkern</code>                  | 169 |
| 6.3.470 | <code>\futurelet</code>                | 161 | 6.3.519 | <code>\hmcode</code>                 | 169 |
| 6.3.471 | <code>\gdef</code>                     | 161 | 6.3.520 | <code>\holdinginserts</code>         | 170 |
| 6.3.472 | <code>\gdefcsname</code>               | 162 | 6.3.521 | <code>\holdingmigrations</code>      | 170 |

|         |                               |     |         |                                     |     |
|---------|-------------------------------|-----|---------|-------------------------------------|-----|
| 6.3.522 | <code>\hpack</code>           | 170 | 6.3.571 | <code>\ifinner</code>               | 181 |
| 6.3.523 | <code>\hpenalty</code>        | 170 | 6.3.572 | <code>\ifinsert</code>              | 182 |
| 6.3.524 | <code>\hrule</code>           | 170 | 6.3.573 | <code>\ifintervalldim</code>        | 182 |
| 6.3.525 | <code>\hsize</code>           | 170 | 6.3.574 | <code>\ifintervalfloat</code>       | 182 |
| 6.3.526 | <code>\hskip</code>           | 171 | 6.3.575 | <code>\ifintervalnum</code>         | 182 |
| 6.3.527 | <code>\hss</code>             | 171 | 6.3.576 | <code>\iflastnamedcs</code>         | 182 |
| 6.3.528 | <code>\ht</code>              | 171 | 6.3.577 | <code>\iflist</code>                | 182 |
| 6.3.529 | <code>\hyphenation</code>     | 172 | 6.3.578 | <code>\ifmathparameter</code>       | 183 |
| 6.3.530 | <code>\hyphenationmin</code>  | 172 | 6.3.579 | <code>\ifmathstyle</code>           | 183 |
| 6.3.531 | <code>\hyphenationmode</code> | 172 | 6.3.580 | <code>\ifmmode</code>               | 183 |
| 6.3.532 | <code>\hyphenchar</code>      | 172 | 6.3.581 | <code>\ifnum</code>                 | 183 |
| 6.3.533 | <code>\hyphenpenalty</code>   | 172 | 6.3.582 | <code>\ifnumexpression</code>       | 184 |
| 6.3.534 | <code>\if</code>              | 172 | 6.3.583 | <code>\ifnumval</code>              | 184 |
| 6.3.535 | <code>\ifabsdim</code>        | 172 | 6.3.584 | <code>\ifodd</code>                 | 184 |
| 6.3.536 | <code>\ifabsfloat</code>      | 173 | 6.3.585 | <code>\ifparameter</code>           | 184 |
| 6.3.537 | <code>\ifabsnum</code>        | 173 | 6.3.586 | <code>\ifparameters</code>          | 185 |
| 6.3.538 | <code>\ifarguments</code>     | 173 | 6.3.587 | <code>\ifrelax</code>               | 185 |
| 6.3.539 | <code>\ifboolean</code>       | 174 | 6.3.588 | <code>\iftok</code>                 | 185 |
| 6.3.540 | <code>\ifcase</code>          | 174 | 6.3.589 | <code>\iftrue</code>                | 186 |
| 6.3.541 | <code>\ifcat</code>           | 174 | 6.3.590 | <code>\ifvbox</code>                | 186 |
| 6.3.542 | <code>\ifchkdim</code>        | 174 | 6.3.591 | <code>\ifvmode</code>               | 186 |
| 6.3.543 | <code>\ifchkdimension</code>  | 175 | 6.3.592 | <code>\ifvoid</code>                | 186 |
| 6.3.544 | <code>\ifchkdimexpr</code>    | 175 | 6.3.593 | <code>\ifx</code>                   | 186 |
| 6.3.545 | <code>\ifchknum</code>        | 175 | 6.3.594 | <code>\ifzerodim</code>             | 186 |
| 6.3.546 | <code>\ifchknumber</code>     | 175 | 6.3.595 | <code>\ifzeroofloat</code>          | 186 |
| 6.3.547 | <code>\ifchknumexpr</code>    | 175 | 6.3.596 | <code>\ifzeronum</code>             | 187 |
| 6.3.548 | <code>\ifcmpdim</code>        | 176 | 6.3.597 | <code>\ignorearguments</code>       | 187 |
| 6.3.549 | <code>\ifcmpnum</code>        | 176 | 6.3.598 | <code>\ignoredepthcriterion</code>  | 187 |
| 6.3.550 | <code>\ifcondition</code>     | 176 | 6.3.599 | <code>\ignorenestedupto</code>      | 187 |
| 6.3.551 | <code>\ifcramped</code>       | 177 | 6.3.600 | <code>\ignorepars</code>            | 188 |
| 6.3.552 | <code>\ifcsname</code>        | 177 | 6.3.601 | <code>\ignorereset</code>           | 188 |
| 6.3.553 | <code>\ifcstok</code>         | 177 | 6.3.602 | <code>\ignorespaces</code>          | 188 |
| 6.3.554 | <code>\ifdefined</code>       | 177 | 6.3.603 | <code>\ignoretokens</code>          | 188 |
| 6.3.555 | <code>\ifdim</code>           | 178 | 6.3.604 | <code>\ignoreupto</code>            | 188 |
| 6.3.556 | <code>\ifdimexpression</code> | 178 | 6.3.605 | <code>\immediate</code>             | 189 |
| 6.3.557 | <code>\ifdimval</code>        | 178 | 6.3.606 | <code>\immutable</code>             | 189 |
| 6.3.558 | <code>\ifempty</code>         | 178 | 6.3.607 | <code>\indent</code>                | 189 |
| 6.3.559 | <code>\iffalse</code>         | 179 | 6.3.608 | <code>\indexedsubprescript</code>   | 189 |
| 6.3.560 | <code>\ifflags</code>         | 179 | 6.3.609 | <code>\indexedsubscript</code>      | 189 |
| 6.3.561 | <code>\iffloat</code>         | 179 | 6.3.610 | <code>\indexedsuperprescript</code> | 189 |
| 6.3.562 | <code>\iffontchar</code>      | 179 | 6.3.611 | <code>\indexedsuperscript</code>    | 190 |
| 6.3.563 | <code>\ifhaschar</code>       | 179 | 6.3.612 | <code>\indexofcharacter</code>      | 190 |
| 6.3.564 | <code>\ifhastok</code>        | 180 | 6.3.613 | <code>\indexofregister</code>       | 190 |
| 6.3.565 | <code>\ifhastoks</code>       | 180 | 6.3.614 | <code>\inherited</code>             | 191 |
| 6.3.566 | <code>\ifhasxtoks</code>      | 180 | 6.3.615 | <code>\initcatcodetable</code>      | 191 |
| 6.3.567 | <code>\ifhbox</code>          | 181 | 6.3.616 | <code>\initialpageskip</code>       | 191 |
| 6.3.568 | <code>\ifhmode</code>         | 181 | 6.3.617 | <code>\initialtopskip</code>        | 191 |
| 6.3.569 | <code>\iffinalignment</code>  | 181 | 6.3.618 | <code>\input</code>                 | 191 |
| 6.3.570 | <code>\ifincsname</code>      | 181 | 6.3.619 | <code>\inputlineno</code>           | 191 |

|         |  |     |         |   |     |
|---------|--|-----|---------|---|-----|
| 6.3.620 | <code>\insert</code> .....             | 191 | 6.3.669 | <code>\lastpartrigger</code> .....        | 198 |
| 6.3.621 | <code>\insertbox</code> .....          | 192 | 6.3.670 | <code>\lastpenalty</code> .....           | 198 |
| 6.3.622 | <code>\insertcopy</code> .....         | 192 | 6.3.671 | <code>\lastrightclass</code> .....        | 198 |
| 6.3.623 | <code>\insertdepth</code> .....        | 192 | 6.3.672 | <code>\lastskip</code> .....              | 198 |
| 6.3.624 | <code>\insertdirection</code> .....    | 192 | 6.3.673 | <code>\lccode</code> .....                | 198 |
| 6.3.625 | <code>\insertdistance</code> .....     | 192 | 6.3.674 | <code>\leaders</code> .....               | 198 |
| 6.3.626 | <code>\insertheight</code> .....       | 192 | 6.3.675 | <code>\left</code> .....                  | 198 |
| 6.3.627 | <code>\insertheights</code> .....      | 192 | 6.3.676 | <code>\lefthyphenmin</code> .....         | 198 |
| 6.3.628 | <code>\insertlimit</code> .....        | 192 | 6.3.677 | <code>\leftmarginkern</code> .....        | 198 |
| 6.3.629 | <code>\insertlinedepth</code> .....    | 192 | 6.3.678 | <code>\leftskip</code> .....              | 198 |
| 6.3.630 | <code>\insertlineheight</code> .....   | 192 | 6.3.679 | <code>\lefttwindemerits</code> .....      | 199 |
| 6.3.631 | <code>\insertmaxdepth</code> .....     | 193 | 6.3.680 | <code>\leqno</code> .....                 | 199 |
| 6.3.632 | <code>\insertmode</code> .....         | 193 | 6.3.681 | <code>\let</code> .....                   | 199 |
| 6.3.633 | <code>\insertmultiplier</code> .....   | 193 | 6.3.682 | <code>\letcharcode</code> .....           | 199 |
| 6.3.634 | <code>\insertpenalties</code> .....    | 193 | 6.3.683 | <code>\letcsname</code> .....             | 199 |
| 6.3.635 | <code>\insertpenalty</code> .....      | 193 | 6.3.684 | <code>\letfrozen</code> .....             | 199 |
| 6.3.636 | <code>\insertprogress</code> .....     | 193 | 6.3.685 | <code>\letmathatomrule</code> .....       | 200 |
| 6.3.637 | <code>\insertshrink</code> .....       | 193 | 6.3.686 | <code>\letmathparent</code> .....         | 200 |
| 6.3.638 | <code>\insertstorage</code> .....      | 193 | 6.3.687 | <code>\letmathspacing</code> .....        | 200 |
| 6.3.639 | <code>\insertstoring</code> .....      | 193 | 6.3.688 | <code>\letprotected</code> .....          | 200 |
| 6.3.640 | <code>\insertstretch</code> .....      | 193 | 6.3.689 | <code>\lettolastnamedcs</code> .....      | 201 |
| 6.3.641 | <code>\insertunbox</code> .....        | 194 | 6.3.690 | <code>\lettonothing</code> .....          | 201 |
| 6.3.642 | <code>\insertuncopy</code> .....       | 194 | 6.3.691 | <code>\limits</code> .....                | 201 |
| 6.3.643 | <code>\insertwidth</code> .....        | 194 | 6.3.692 | <code>\linebreakchecks</code> .....       | 201 |
| 6.3.644 | <code>\instance</code> .....           | 194 | 6.3.693 | <code>\linebreakoptional</code> .....     | 201 |
| 6.3.645 | <code>\integerdef</code> .....         | 194 | 6.3.694 | <code>\linebreakpasses</code> .....       | 201 |
| 6.3.646 | <code>\interactionmode</code> .....    | 194 | 6.3.695 | <code>\linedirection</code> .....         | 202 |
| 6.3.647 | <code>\interlinepenalties</code> ..... | 195 | 6.3.696 | <code>\linepenalty</code> .....           | 202 |
| 6.3.648 | <code>\interlinepenalty</code> .....   | 195 | 6.3.697 | <code>\lineskip</code> .....              | 202 |
| 6.3.649 | <code>\jobname</code> .....            | 195 | 6.3.698 | <code>\lineskiplimit</code> .....         | 202 |
| 6.3.650 | <code>\kern</code> .....               | 195 | 6.3.699 | <code>\localbreakpar</code> .....         | 202 |
| 6.3.651 | <code>\language</code> .....           | 195 | 6.3.700 | <code>\localbrokenpenalty</code> .....    | 202 |
| 6.3.652 | <code>\lastarguments</code> .....      | 195 | 6.3.701 | <code>\localcontrol</code> .....          | 202 |
| 6.3.653 | <code>\lastatomclass</code> .....      | 196 | 6.3.702 | <code>\localcontrolled</code> .....       | 203 |
| 6.3.654 | <code>\lastboundary</code> .....       | 196 | 6.3.703 | <code>\localcontrolledendless</code> .... | 203 |
| 6.3.655 | <code>\lastbox</code> .....            | 196 | 6.3.704 | <code>\localcontrolledloop</code> .....   | 203 |
| 6.3.656 | <code>\lastchkdimension</code> .....   | 196 | 6.3.705 | <code>\localcontrolledrepeat</code> ....  | 204 |
| 6.3.657 | <code>\lastchknumber</code> .....      | 196 | 6.3.706 | <code>\localinterlinepenalty</code> ....  | 204 |
| 6.3.658 | <code>\lastkern</code> .....           | 196 | 6.3.707 | <code>\localleftbox</code> .....          | 204 |
| 6.3.659 | <code>\lastleftclass</code> .....      | 196 | 6.3.708 | <code>\localleftboxbox</code> .....       | 204 |
| 6.3.660 | <code>\lastlinecount</code> .....      | 196 | 6.3.709 | <code>\localmiddlebox</code> .....        | 204 |
| 6.3.661 | <code>\lastlinefit</code> .....        | 196 | 6.3.710 | <code>\localmiddleboxbox</code> .....     | 204 |
| 6.3.662 | <code>\lastlinewidth</code> .....      | 196 | 6.3.711 | <code>\localpretolerance</code> .....     | 205 |
| 6.3.663 | <code>\lastloopiterator</code> .....   | 196 | 6.3.712 | <code>\localrightbox</code> .....         | 205 |
| 6.3.664 | <code>\lastnamedcs</code> .....        | 197 | 6.3.713 | <code>\localrightboxbox</code> .....      | 205 |
| 6.3.665 | <code>\lastnodesubtype</code> .....    | 197 | 6.3.714 | <code>\localtolerance</code> .....        | 205 |
| 6.3.666 | <code>\lastnodetype</code> .....       | 197 | 6.3.715 | <code>\long</code> .....                  | 205 |
| 6.3.667 | <code>\lastpageextra</code> .....      | 197 | 6.3.716 | <code>\looseness</code> .....             | 205 |
| 6.3.668 | <code>\lastparcontext</code> .....     | 197 | 6.3.717 | <code>\lower</code> .....                 | 205 |

|         |   |     |         |   |     |
|---------|---|-----|---------|---|-----|
| 6.3.718 | <code>\lowercase</code> .....             | 205 | 6.3.767 | <code>\mathgluemode</code> .....          | 215 |
| 6.3.719 | <code>\lrcode</code> .....                | 206 | 6.3.768 | <code>\mathgroupingmode</code> .....      | 215 |
| 6.3.720 | <code>\luaboundary</code> .....           | 206 | 6.3.769 | <code>\mathinlinepenaltyfactor</code> ... | 215 |
| 6.3.721 | <code>\luabytecode</code> .....           | 206 | 6.3.770 | <code>\mathinner</code> .....             | 215 |
| 6.3.722 | <code>\luabytecodecall</code> .....       | 206 | 6.3.771 | <code>\mathleftclass</code> .....         | 215 |
| 6.3.723 | <code>\luacopyinputnodes</code> .....     | 206 | 6.3.772 | <code>\mathlimitsmode</code> .....        | 215 |
| 6.3.724 | <code>\luadef</code> .....                | 206 | 6.3.773 | <code>\mathmainstyle</code> .....         | 216 |
| 6.3.725 | <code>\luaescapestring</code> .....       | 207 | 6.3.774 | <code>\mathop</code> .....                | 217 |
| 6.3.726 | <code>\luafunction</code> .....           | 207 | 6.3.775 | <code>\mathopen</code> .....              | 217 |
| 6.3.727 | <code>\luafunctioncall</code> .....       | 207 | 6.3.776 | <code>\mathoptions</code> .....           | 217 |
| 6.3.728 | <code>\luametatexmajorversion</code> .... | 207 | 6.3.777 | <code>\mathord</code> .....               | 217 |
| 6.3.729 | <code>\luametatexminorversion</code> .... | 208 | 6.3.778 | <code>\mathparentstyle</code> .....       | 217 |
| 6.3.730 | <code>\luametatexrelease</code> .....     | 208 | 6.3.779 | <code>\mathpenaltiesmode</code> .....     | 217 |
| 6.3.731 | <code>\luatexbanner</code> .....          | 208 | 6.3.780 | <code>\mathpretolerance</code> .....      | 218 |
| 6.3.732 | <code>\luatexrevision</code> .....        | 208 | 6.3.781 | <code>\mathpunct</code> .....             | 218 |
| 6.3.733 | <code>\luatexversion</code> .....         | 208 | 6.3.782 | <code>\mathrel</code> .....               | 218 |
| 6.3.734 | <code>\mark</code> .....                  | 208 | 6.3.783 | <code>\mathrightclass</code> .....        | 218 |
| 6.3.735 | <code>\marks</code> .....                 | 208 | 6.3.784 | <code>\mathrulesfam</code> .....          | 218 |
| 6.3.736 | <code>\mathaccent</code> .....            | 208 | 6.3.785 | <code>\mathrulesmode</code> .....         | 218 |
| 6.3.737 | <code>\mathatom</code> .....              | 208 | 6.3.786 | <code>\mathscale</code> .....             | 218 |
| 6.3.738 | <code>\mathatomglue</code> .....          | 209 | 6.3.787 | <code>\mathscriptsmode</code> .....       | 218 |
| 6.3.739 | <code>\mathatomskip</code> .....          | 209 | 6.3.788 | <code>\mathslackmode</code> .....         | 219 |
| 6.3.740 | <code>\mathbackwardpenalties</code> ....  | 209 | 6.3.789 | <code>\mathspacingmode</code> .....       | 219 |
| 6.3.741 | <code>\mathbeginclass</code> .....        | 209 | 6.3.790 | <code>\mathstack</code> .....             | 219 |
| 6.3.742 | <code>\mathbin</code> .....               | 209 | 6.3.791 | <code>\mathstackstyle</code> .....        | 220 |
| 6.3.743 | <code>\mathboundary</code> .....          | 209 | 6.3.792 | <code>\mathstyle</code> .....             | 220 |
| 6.3.744 | <code>\mathchar</code> .....              | 210 | 6.3.793 | <code>\mathstylefontid</code> .....       | 220 |
| 6.3.745 | <code>\mathcharclass</code> .....         | 210 | 6.3.794 | <code>\mathsurround</code> .....          | 220 |
| 6.3.746 | <code>\mathchardef</code> .....           | 210 | 6.3.795 | <code>\mathsurroundmode</code> .....      | 220 |
| 6.3.747 | <code>\mathcharfam</code> .....           | 210 | 6.3.796 | <code>\mathsurroundskip</code> .....      | 220 |
| 6.3.748 | <code>\mathcharslot</code> .....          | 210 | 6.3.797 | <code>\maththreshold</code> .....         | 220 |
| 6.3.749 | <code>\mathcheckfencesmode</code> .....   | 210 | 6.3.798 | <code>\mathtolerance</code> .....         | 220 |
| 6.3.750 | <code>\mathchoice</code> .....            | 210 | 6.3.799 | <code>\maxdeadcycles</code> .....         | 221 |
| 6.3.751 | <code>\mathclass</code> .....             | 211 | 6.3.800 | <code>\maxdepth</code> .....              | 221 |
| 6.3.752 | <code>\mathclose</code> .....             | 211 | 6.3.801 | <code>\meaning</code> .....               | 221 |
| 6.3.753 | <code>\mathcode</code> .....              | 211 | 6.3.802 | <code>\meaningasis</code> .....           | 221 |
| 6.3.754 | <code>\mathdictgroup</code> .....         | 211 | 6.3.803 | <code>\meaningful</code> .....            | 221 |
| 6.3.755 | <code>\mathdictionary</code> .....        | 212 | 6.3.804 | <code>\meaningfull</code> .....           | 221 |
| 6.3.756 | <code>\mathdictproperties</code> .....    | 212 | 6.3.805 | <code>\meaningles</code> .....            | 221 |
| 6.3.757 | <code>\mathdirection</code> .....         | 212 | 6.3.806 | <code>\meaningless</code> .....           | 222 |
| 6.3.758 | <code>\mathdiscretionary</code> .....     | 212 | 6.3.807 | <code>\medmuskip</code> .....             | 222 |
| 6.3.759 | <code>\mathdisplaymode</code> .....       | 212 | 6.3.808 | <code>\message</code> .....               | 222 |
| 6.3.760 | <code>\mathdisplaypenaltyfactor</code> .  | 212 | 6.3.809 | <code>\middle</code> .....                | 222 |
| 6.3.761 | <code>\mathdisplayskipmode</code> .....   | 213 | 6.3.810 | <code>\mkern</code> .....                 | 222 |
| 6.3.762 | <code>\mathdoublescriptmode</code> .....  | 213 | 6.3.811 | <code>\month</code> .....                 | 222 |
| 6.3.763 | <code>\mathendclass</code> .....          | 213 | 6.3.812 | <code>\moveleft</code> .....              | 222 |
| 6.3.764 | <code>\matheqnogapstep</code> .....       | 213 | 6.3.813 | <code>\moveright</code> .....             | 222 |
| 6.3.765 | <code>\mathfontcontrol</code> .....       | 213 | 6.3.814 | <code>\mskip</code> .....                 | 222 |
| 6.3.766 | <code>\mathforwardpenalties</code> .....  | 214 | 6.3.815 | <code>\muexpr</code> .....                | 223 |

|         |  |     |         |   |     |
|---------|--|-----|---------|---|-----|
| 6.3.816 | <code>\mugluespecdef</code> .....      | 223 | 6.3.865 | <code>\outer</code> .....                 | 233 |
| 6.3.817 | <code>\multiply</code> .....           | 223 | 6.3.866 | <code>\output</code> .....                | 233 |
| 6.3.818 | <code>\multiplyby</code> .....         | 223 | 6.3.867 | <code>\outputbox</code> .....             | 233 |
| 6.3.819 | <code>\muskip</code> .....             | 223 | 6.3.868 | <code>\outputpenalty</code> .....         | 233 |
| 6.3.820 | <code>\muskipdef</code> .....          | 223 | 6.3.869 | <code>\over</code> .....                  | 233 |
| 6.3.821 | <code>\mutable</code> .....            | 223 | 6.3.870 | <code>\overfullrule</code> .....          | 234 |
| 6.3.822 | <code>\mutoglua</code> .....           | 223 | 6.3.871 | <code>\overline</code> .....              | 234 |
| 6.3.823 | <code>\mvlcurrentlyactive</code> ..... | 223 | 6.3.872 | <code>\overloaded</code> .....            | 234 |
| 6.3.824 | <code>\nestedloopiterator</code> ..... | 223 | 6.3.873 | <code>\overloadmode</code> .....          | 235 |
| 6.3.825 | <code>\newlinechar</code> .....        | 224 | 6.3.874 | <code>\overshoot</code> .....             | 235 |
| 6.3.826 | <code>\noalign</code> .....            | 224 | 6.3.875 | <code>\overwithdelims</code> .....        | 236 |
| 6.3.827 | <code>\noaligned</code> .....          | 224 | 6.3.876 | <code>\pageboundary</code> .....          | 236 |
| 6.3.828 | <code>\noarguments</code> .....        | 224 | 6.3.877 | <code>\pagedepth</code> .....             | 236 |
| 6.3.829 | <code>\noatomruling</code> .....       | 224 | 6.3.878 | <code>\pagediscards</code> .....          | 236 |
| 6.3.830 | <code>\noboundary</code> .....         | 225 | 6.3.879 | <code>\pageexcess</code> .....            | 236 |
| 6.3.831 | <code>\noexpand</code> .....           | 225 | 6.3.880 | <code>\pageextragoal</code> .....         | 236 |
| 6.3.832 | <code>\nohrule</code> .....            | 225 | 6.3.881 | <code>\pagefillllstretch</code> .....     | 236 |
| 6.3.833 | <code>\noindent</code> .....           | 225 | 6.3.882 | <code>\pagefillstretch</code> .....       | 236 |
| 6.3.834 | <code>\nolimits</code> .....           | 225 | 6.3.883 | <code>\pagefilstretch</code> .....        | 236 |
| 6.3.835 | <code>\nomathchar</code> .....         | 225 | 6.3.884 | <code>\pagefistretch</code> .....         | 236 |
| 6.3.836 | <code>\nonscript</code> .....          | 225 | 6.3.885 | <code>\pagegoal</code> .....              | 237 |
| 6.3.837 | <code>\nonstopmode</code> .....        | 225 | 6.3.886 | <code>\pagelastdepth</code> .....         | 237 |
| 6.3.838 | <code>\nooutputboxerror</code> .....   | 226 | 6.3.887 | <code>\pagelastfillllstretch</code> ..... | 237 |
| 6.3.839 | <code>\norelax</code> .....            | 226 | 6.3.888 | <code>\pagelastfillstretch</code> .....   | 237 |
| 6.3.840 | <code>\normalizelinemode</code> .....  | 226 | 6.3.889 | <code>\pagelastfilstretch</code> .....    | 237 |
| 6.3.841 | <code>\normalizeparmode</code> .....   | 227 | 6.3.890 | <code>\pagelastfistretch</code> .....     | 237 |
| 6.3.842 | <code>\noscript</code> .....           | 227 | 6.3.891 | <code>\pagelastheight</code> .....        | 237 |
| 6.3.843 | <code>\nospaces</code> .....           | 227 | 6.3.892 | <code>\pagelastshrink</code> .....        | 237 |
| 6.3.844 | <code>\nosubprescript</code> .....     | 227 | 6.3.893 | <code>\pagelaststretch</code> .....       | 237 |
| 6.3.845 | <code>\nosubscript</code> .....        | 227 | 6.3.894 | <code>\pageshrink</code> .....            | 237 |
| 6.3.846 | <code>\nosuperprescript</code> .....   | 227 | 6.3.895 | <code>\pagestretch</code> .....           | 238 |
| 6.3.847 | <code>\nosuperscript</code> .....      | 228 | 6.3.896 | <code>\pagetotal</code> .....             | 238 |
| 6.3.848 | <code>\notexpanded</code> .....        | 228 | 6.3.897 | <code>\pagevsize</code> .....             | 238 |
| 6.3.849 | <code>\novrule</code> .....            | 228 | 6.3.898 | <code>\par</code> .....                   | 238 |
| 6.3.850 | <code>\nulldelimiterspace</code> ..... | 228 | 6.3.899 | <code>\parametercount</code> .....        | 238 |
| 6.3.851 | <code>\nullfont</code> .....           | 228 | 6.3.900 | <code>\parameterdef</code> .....          | 238 |
| 6.3.852 | <code>\number</code> .....             | 228 | 6.3.901 | <code>\parameterindex</code> .....        | 238 |
| 6.3.853 | <code>\numericsscale</code> .....      | 228 | 6.3.902 | <code>\parametermark</code> .....         | 238 |
| 6.3.854 | <code>\numericsscaled</code> .....     | 229 | 6.3.903 | <code>\parametermode</code> .....         | 239 |
| 6.3.855 | <code>\numexperimental</code> .....    | 229 | 6.3.904 | <code>\parattribute</code> .....          | 239 |
| 6.3.856 | <code>\numexpr</code> .....            | 229 | 6.3.905 | <code>\pardirection</code> .....          | 239 |
| 6.3.857 | <code>\numexpression</code> .....      | 229 | 6.3.906 | <code>\parfillleftskip</code> .....       | 239 |
| 6.3.858 | <code>\omit</code> .....               | 230 | 6.3.907 | <code>\parfillrightskip</code> .....      | 239 |
| 6.3.859 | <code>\optionalboundary</code> .....   | 231 | 6.3.908 | <code>\parfillskip</code> .....           | 239 |
| 6.3.860 | <code>\or</code> .....                 | 231 | 6.3.909 | <code>\parindent</code> .....             | 239 |
| 6.3.861 | <code>\orelse</code> .....             | 231 | 6.3.910 | <code>\parinitleftskip</code> .....       | 239 |
| 6.3.862 | <code>\orphanlinefactors</code> .....  | 233 | 6.3.911 | <code>\parinitrightskip</code> .....      | 239 |
| 6.3.863 | <code>\orphanpenalties</code> .....    | 233 | 6.3.912 | <code>\paroptions</code> .....            | 239 |
| 6.3.864 | <code>\orunless</code> .....           | 233 | 6.3.913 | <code>\parpasses</code> .....             | 240 |

|         |   |     |          |  |     |
|---------|---|-----|----------|--|-----|
| 6.3.914 | <code>\parpassesexception</code>                            | 240 | 6.3.962  | <code>\relpenalty</code>                                   | 246 |
| 6.3.915 | <code>\parshape</code>                                      | 240 | 6.3.963  | <code>\resetlocalboxes</code>                              | 247 |
| 6.3.916 | <code>\parshapedimen</code>                                 | 240 | 6.3.964  | <code>\resetmathspacing</code>                             | 247 |
| 6.3.917 | <code>\parshapeindent</code>                                | 240 | 6.3.965  | <code>\restorecatcodetable</code>                          | 247 |
| 6.3.918 | <code>\parshapelength</code>                                | 240 | 6.3.966  | <code>\retained</code>                                     | 249 |
| 6.3.919 | <code>\parshapewidth</code>                                 | 240 | 6.3.967  | <code>\retokenized</code>                                  | 250 |
| 6.3.920 | <code>\parskip</code>                                       | 240 | 6.3.968  | <code>\right</code>  | 250 |
| 6.3.921 | <code>\patterns</code>                                      | 240 | 6.3.969  | <code>\righthyphenmin</code>                               | 250 |
| 6.3.922 | <code>\pausing</code>                                       | 240 | 6.3.970  | <code>\rightmarginkern</code>                              | 250 |
| 6.3.923 | <code>\penalty</code>                                       | 241 | 6.3.971  | <code>\rightskip</code>                                    | 250 |
| 6.3.924 | <code>\permanent</code>                                     | 241 | 6.3.972  | <code>\righttwindemerits</code>                            | 250 |
| 6.3.925 | <code>\pettymuskip</code>                                   | 241 | 6.3.973  | <code>\romannumeral</code>                                 | 251 |
| 6.3.926 | <code>\positdef</code>                                      | 241 | 6.3.974  | <code>\rptide</code>                                       | 251 |
| 6.3.927 | <code>\postdisplaypenalty</code>                            | 241 | 6.3.975  | <code>\savecatcodetable</code>                             | 251 |
| 6.3.928 | <code>\postexhyphenchar</code>                              | 241 | 6.3.976  | <code>\savinghyphcodes</code>                              | 251 |
| 6.3.929 | <code>\posthyphenchar</code>                                | 242 | 6.3.977  | <code>\savingvdiscards</code>                              | 251 |
| 6.3.930 | <code>\postinlinepenalty</code>                             | 242 | 6.3.978  | <code>\scaledemwidth</code>                                | 251 |
| 6.3.931 | <code>\postshortinlinepenalty</code>                        | 242 | 6.3.979  | <code>\scaledexheight</code>                               | 251 |
| 6.3.932 | <code>\prebinoppenalty</code>                               | 242 | 6.3.980  | <code>\scaledextraspace</code>                             | 251 |
| 6.3.933 | <code>\predisplaydirection</code>                           | 242 | 6.3.981  | <code>\scaledfontcharba</code>                             | 251 |
| 6.3.934 | <code>\predisplaygapfactor</code>                           | 242 | 6.3.982  | <code>\scaledfontchardp</code>                             | 251 |
| 6.3.935 | <code>\predisplaypenalty</code>                             | 242 | 6.3.983  | <code>\scaledfontcharht</code>                             | 252 |
| 6.3.936 | <code>\predisplaysize</code>                                | 242 | 6.3.984  | <code>\scaledfontcharic</code>                             | 252 |
| 6.3.937 | <code>\preexhyphenchar</code>                               | 242 | 6.3.985  | <code>\scaledfontcharta</code>                             | 252 |
| 6.3.938 | <code>\prehyphenchar</code>                                 | 242 | 6.3.986  | <code>\scaledfontcharwd</code>                             | 252 |
| 6.3.939 | <code>\preinlinepenalty</code>                              | 243 | 6.3.987  | <code>\scaledfontdimen</code>                              | 252 |
| 6.3.940 | <code>\prerelpenalty</code>                                 | 243 | 6.3.988  | <code>\scaledfontemwidth</code>                            | 252 |
| 6.3.941 | <code>\preshortinlinepenalty</code>                         | 243 | 6.3.989  | <code>\scaledfontexheight</code>                           | 252 |
| 6.3.942 | <code>\pretolerance</code>                                  | 243 | 6.3.990  | <code>\scaledfontextraspace</code>                         | 252 |
| 6.3.943 | <code>\prevdepth</code>                                     | 243 | 6.3.991  | <code>\scaledfontinterwordshrink</code>                    | 253 |
| 6.3.944 | <code>\prevgraf</code>                                      | 243 | 6.3.992  | <code>\scaledfontinterwordspace</code>                     | 253 |
| 6.3.945 | <code>\previousloopiterator</code>                          | 243 | 6.3.993  | <code>\scaledfontinterword-</code><br><code>stretch</code> | 253 |
| 6.3.946 | <code>\primescript</code>                                   | 244 | 6.3.994  | <code>\scaledfontslantperpoint</code>                      | 253 |
| 6.3.947 | <code>\protected</code>                                     | 244 | 6.3.995  | <code>\scaledinterwordshrink</code>                        | 253 |
| 6.3.948 | <code>\protecteddetokenize</code>                           | 244 | 6.3.996  | <code>\scaledinterwordspace</code>                         | 253 |
| 6.3.949 | <code>\protectedexpandeddeto-</code><br><code>kenize</code> | 244 | 6.3.997  | <code>\scaledinterwordstretch</code>                       | 253 |
| 6.3.950 | <code>\protrudechars</code>                                 | 244 | 6.3.998  | <code>\scaledmathaxis</code>                               | 253 |
| 6.3.951 | <code>\protrusionboundary</code>                            | 244 | 6.3.999  | <code>\scaledmathemwidth</code>                            | 253 |
| 6.3.952 | <code>\pxdimen</code>                                       | 244 | 6.3.1000 | <code>\scaledmathexheight</code>                           | 253 |
| 6.3.953 | <code>\quitloop</code>                                      | 245 | 6.3.1001 | <code>\scaledmathstyle</code>                              | 253 |
| 6.3.954 | <code>\quitloopnow</code>                                   | 245 | 6.3.1002 | <code>\scaledslantperpoint</code>                          | 254 |
| 6.3.955 | <code>\quitvmode</code>                                     | 245 | 6.3.1003 | <code>\scantextokens</code>                                | 254 |
| 6.3.956 | <code>\radical</code>                                       | 245 | 6.3.1004 | <code>\scantokens</code>                                   | 254 |
| 6.3.957 | <code>\raise</code>   | 245 | 6.3.1005 | <code>\scriptfont</code>                                   | 254 |
| 6.3.958 | <code>\rdivide</code>                                       | 245 | 6.3.1006 | <code>\scriptscriptfont</code>                             | 254 |
| 6.3.959 | <code>\rdivideby</code>                                     | 246 | 6.3.1007 | <code>\scriptscriptstyle</code>                            | 254 |
| 6.3.960 | <code>\realign</code>                                       | 246 | 6.3.1008 | <code>\scriptspace</code>                                  | 254 |
| 6.3.961 | <code>\relax</code>   | 246 | 6.3.1009 | <code>\scriptspaceafterfactor</code>                       | 255 |

|          |   |     |          |  |     |
|----------|---|-----|----------|--|-----|
| 6.3.1010 | <code>\scriptspacebeforefactor</code> ... | 255 | 6.3.1059 | <code>\span</code> .....                 | 264 |
| 6.3.1011 | <code>\scriptspacebetweenfactor</code> .  | 255 | 6.3.1060 | <code>\specificationcount</code> .....   | 264 |
| 6.3.1012 | <code>\scriptstyle</code> .....           | 255 | 6.3.1061 | <code>\specificationdef</code> .....     | 264 |
| 6.3.1013 | <code>\scrollmode</code> .....            | 255 | 6.3.1062 | <code>\specificationfirst</code> .....   | 264 |
| 6.3.1014 | <code>\semiexpand</code> .....            | 255 | 6.3.1063 | <code>\specificationoptions</code> ..... | 264 |
| 6.3.1015 | <code>\semiexpanded</code> .....          | 255 | 6.3.1064 | <code>\specificationsecond</code> .....  | 264 |
| 6.3.1016 | <code>\semiprotected</code> .....         | 255 | 6.3.1065 | <code>\splitbotmark</code> .....         | 265 |
| 6.3.1017 | <code>\setbox</code> .....                | 256 | 6.3.1066 | <code>\splitbotmarks</code> .....        | 265 |
| 6.3.1018 | <code>\setdefaultmathcodes</code> .....   | 256 | 6.3.1067 | <code>\splitdiscards</code> .....        | 265 |
| 6.3.1019 | <code>\setfontid</code> .....             | 256 | 6.3.1068 | <code>\splitextraheight</code> .....     | 265 |
| 6.3.1020 | <code>\setlanguage</code> .....           | 256 | 6.3.1069 | <code>\splitfirstmark</code> .....       | 265 |
| 6.3.1021 | <code>\setmathatomrule</code> .....       | 256 | 6.3.1070 | <code>\splitfirstmarks</code> .....      | 265 |
| 6.3.1022 | <code>\setmathdisplaypostpenalty</code>   | 257 | 6.3.1071 | <code>\splitlastdepth</code> .....       | 265 |
| 6.3.1023 | <code>\setmathdisplayprepenalty</code> .  | 257 | 6.3.1072 | <code>\splitlastheight</code> .....      | 265 |
| 6.3.1024 | <code>\setmathignore</code> .....         | 257 | 6.3.1073 | <code>\splitlastshrink</code> .....      | 265 |
| 6.3.1025 | <code>\setmathoptions</code> .....        | 257 | 6.3.1074 | <code>\splitlaststretch</code> .....     | 265 |
| 6.3.1026 | <code>\setmathpostpenalty</code> .....    | 258 | 6.3.1075 | <code>\splitmaxdepth</code> .....        | 265 |
| 6.3.1027 | <code>\setmathprepenalty</code> .....     | 258 | 6.3.1076 | <code>\splittopskip</code> .....         | 266 |
| 6.3.1028 | <code>\setmathspacing</code> .....        | 258 | 6.3.1077 | <code>\srule</code> .....                | 266 |
| 6.3.1029 | <code>\sfcode</code> .....                | 258 | 6.3.1078 | <code>\string</code> .....               | 266 |
| 6.3.1030 | <code>\shapingpenaltiesmode</code> .....  | 258 | 6.3.1079 | <code>\subprescript</code> .....         | 266 |
| 6.3.1031 | <code>\shapingpenalty</code> .....        | 259 | 6.3.1080 | <code>\subscript</code> .....            | 266 |
| 6.3.1032 | <code>\shipout</code> .....               | 259 | 6.3.1081 | <code>\superprescript</code> .....       | 266 |
| 6.3.1033 | <code>\shortinlinemaththreshold</code> .  | 259 | 6.3.1082 | <code>\superscript</code> .....          | 266 |
| 6.3.1034 | <code>\shortinlineorphanpenalty</code> .  | 259 | 6.3.1083 | <code>\supmarkmode</code> .....          | 266 |
| 6.3.1035 | <code>\show</code> .....                  | 259 | 6.3.1084 | <code>\swapcsvalues</code> .....         | 267 |
| 6.3.1036 | <code>\showbox</code> .....               | 259 | 6.3.1085 | <code>\tabsize</code> .....              | 267 |
| 6.3.1037 | <code>\showboxbreadth</code> .....        | 259 | 6.3.1086 | <code>\tabskip</code> .....              | 268 |
| 6.3.1038 | <code>\showboxdepth</code> .....          | 259 | 6.3.1087 | <code>\textdirection</code> .....        | 268 |
| 6.3.1039 | <code>\showcodestack</code> .....         | 259 | 6.3.1088 | <code>\textfont</code> .....             | 268 |
| 6.3.1040 | <code>\showgroups</code> .....            | 260 | 6.3.1089 | <code>\textstyle</code> .....            | 268 |
| 6.3.1041 | <code>\showifs</code> .....               | 260 | 6.3.1090 | <code>\the</code> .....                  | 268 |
| 6.3.1042 | <code>\showlists</code> .....             | 260 | 6.3.1091 | <code>\thewithoutunit</code> .....       | 268 |
| 6.3.1043 | <code>\shownodedetails</code> .....       | 260 | 6.3.1092 | <code>\thickmuskip</code> .....          | 269 |
| 6.3.1044 | <code>\showstack</code> .....             | 260 | 6.3.1093 | <code>\thinmuskip</code> .....           | 269 |
| 6.3.1045 | <code>\showthe</code> .....               | 261 | 6.3.1094 | <code>\time</code> .....                 | 269 |
| 6.3.1046 | <code>\showtokens</code> .....            | 261 | 6.3.1095 | <code>\tinymuskip</code> .....           | 269 |
| 6.3.1047 | <code>\singlelinepenalty</code> .....     | 261 | 6.3.1096 | <code>\tocharacter</code> .....          | 269 |
| 6.3.1048 | <code>\skewchar</code> .....              | 261 | 6.3.1097 | <code>\todderpenalties</code> .....      | 269 |
| 6.3.1049 | <code>\skip</code> .....                  | 261 | 6.3.1098 | <code>\todimension</code> .....          | 269 |
| 6.3.1050 | <code>\skipdef</code> .....               | 262 | 6.3.1099 | <code>\tohexadecimal</code> .....        | 269 |
| 6.3.1051 | <code>\snapshotpar</code> .....           | 262 | 6.3.1100 | <code>\tointeger</code> .....            | 269 |
| 6.3.1052 | <code>\spacechar</code> .....             | 262 | 6.3.1101 | <code>\tokenized</code> .....            | 270 |
| 6.3.1053 | <code>\spacefactor</code> .....           | 262 | 6.3.1102 | <code>\toks</code> .....                 | 270 |
| 6.3.1054 | <code>\spacefactorormode</code> .....     | 263 | 6.3.1103 | <code>\toksapp</code> .....              | 270 |
| 6.3.1055 | <code>\spacefactoroverload</code> .....   | 263 | 6.3.1104 | <code>\toksdef</code> .....              | 271 |
| 6.3.1056 | <code>\spacefactorshrinklimit</code> .... | 263 | 6.3.1105 | <code>\tokspre</code> .....              | 271 |
| 6.3.1057 | <code>\spacefactorstretchlimit</code> ... | 263 | 6.3.1106 | <code>\tolerance</code> .....            | 271 |
| 6.3.1058 | <code>\spaceskip</code> .....             | 263 | 6.3.1107 | <code>\tolerant</code> .....             | 271 |

|          |                                  |     |          |                                 |     |
|----------|----------------------------------|-----|----------|---------------------------------|-----|
| 6.3.1108 | <code>\tolimitedfloat</code>     | 272 | 6.3.1157 | <code>\unexpanded</code>        | 279 |
| 6.3.1109 | <code>\tomathstyle</code>        | 273 | 6.3.1158 | <code>\unexpandedendless</code> | 280 |
| 6.3.1110 | <code>\topmark</code>            | 273 | 6.3.1159 | <code>\unexpandedloop</code>    | 280 |
| 6.3.1111 | <code>\topmarks</code>           | 273 | 6.3.1160 | <code>\unexpandedrepeat</code>  | 281 |
| 6.3.1112 | <code>\topskip</code>            | 273 | 6.3.1161 | <code>\unhbox</code>            | 281 |
| 6.3.1113 | <code>\toscaled</code>           | 273 | 6.3.1162 | <code>\unhcopy</code>           | 281 |
| 6.3.1114 | <code>\tosparsedimension</code>  | 273 | 6.3.1163 | <code>\unhpack</code>           | 281 |
| 6.3.1115 | <code>\tosparsescaled</code>     | 273 | 6.3.1164 | <code>\unkern</code>            | 281 |
| 6.3.1116 | <code>\tpack</code>              | 273 | 6.3.1165 | <code>\unless</code>            | 281 |
| 6.3.1117 | <code>\tracingadjusts</code>     | 274 | 6.3.1166 | <code>\unletfrozen</code>       | 281 |
| 6.3.1118 | <code>\tracingalignments</code>  | 274 | 6.3.1167 | <code>\unletprotected</code>    | 281 |
| 6.3.1119 | <code>\tracingassigns</code>     | 274 | 6.3.1168 | <code>\unpenalty</code>         | 282 |
| 6.3.1120 | <code>\tracingbalancing</code>   | 274 | 6.3.1169 | <code>\unskip</code>            | 282 |
| 6.3.1121 | <code>\tracingcommands</code>    | 274 | 6.3.1170 | <code>\untraced</code>          | 282 |
| 6.3.1122 | <code>\tracingexpressions</code> | 274 | 6.3.1171 | <code>\unvbox</code>            | 282 |
| 6.3.1123 | <code>\tracingfitness</code>     | 274 | 6.3.1172 | <code>\unvcopy</code>           | 283 |
| 6.3.1124 | <code>\tracingfullboxes</code>   | 274 | 6.3.1173 | <code>\unvpack</code>           | 283 |
| 6.3.1125 | <code>\tracinggroups</code>      | 274 | 6.3.1174 | <code>\uppercase</code>         | 283 |
| 6.3.1126 | <code>\tracinghyphenation</code> | 274 | 6.3.1175 | <code>\vadjust</code>           | 283 |
| 6.3.1127 | <code>\tracingifs</code>         | 275 | 6.3.1176 | <code>\valign</code>            | 283 |
| 6.3.1128 | <code>\tracinginserts</code>     | 275 | 6.3.1177 | <code>\variablefam</code>       | 283 |
| 6.3.1129 | <code>\tracinglevels</code>      | 275 | 6.3.1178 | <code>\vbadness</code>          | 283 |
| 6.3.1130 | <code>\tracinglists</code>       | 275 | 6.3.1179 | <code>\vbadnessmode</code>      | 283 |
| 6.3.1131 | <code>\tracingloners</code>      | 275 | 6.3.1180 | <code>\vbalance</code>          | 283 |
| 6.3.1132 | <code>\tracinglooseness</code>   | 275 | 6.3.1181 | <code>\vbancedbox</code>        | 284 |
| 6.3.1133 | <code>\tracinglostchars</code>   | 275 | 6.3.1182 | <code>\vbanceddeinsert</code>   | 284 |
| 6.3.1134 | <code>\tracingmacros</code>      | 275 | 6.3.1183 | <code>\vbanceddiscard</code>    | 284 |
| 6.3.1135 | <code>\tracingmarks</code>       | 275 | 6.3.1184 | <code>\vbancedinsert</code>     | 285 |
| 6.3.1136 | <code>\tracingmath</code>        | 275 | 6.3.1185 | <code>\vbancedreinsert</code>   | 285 |
| 6.3.1137 | <code>\tracingmvl</code>         | 276 | 6.3.1186 | <code>\vbancedtop</code>        | 285 |
| 6.3.1138 | <code>\tracingnesting</code>     | 276 | 6.3.1187 | <code>\vbox</code>              | 285 |
| 6.3.1139 | <code>\tracingnodes</code>       | 276 | 6.3.1188 | <code>\vcenter</code>           | 285 |
| 6.3.1140 | <code>\tracingonline</code>      | 276 | 6.3.1189 | <code>\vfil</code>              | 285 |
| 6.3.1141 | <code>\tracingorphans</code>     | 276 | 6.3.1190 | <code>\vfill</code>             | 285 |
| 6.3.1142 | <code>\tracingoutput</code>      | 276 | 6.3.1191 | <code>\vfildneg</code>          | 285 |
| 6.3.1143 | <code>\tracingpages</code>       | 276 | 6.3.1192 | <code>\vfuzz</code>             | 286 |
| 6.3.1144 | <code>\tracingparagraphs</code>  | 276 | 6.3.1193 | <code>\virtualhrule</code>      | 286 |
| 6.3.1145 | <code>\tracingpasses</code>      | 276 | 6.3.1194 | <code>\virtualvrule</code>      | 286 |
| 6.3.1146 | <code>\tracingpenalties</code>   | 276 | 6.3.1195 | <code>\vkern</code>             | 286 |
| 6.3.1147 | <code>\tracingrestores</code>    | 277 | 6.3.1196 | <code>\vpack</code>             | 286 |
| 6.3.1148 | <code>\tracingstats</code>       | 277 | 6.3.1197 | <code>\vpenalty</code>          | 286 |
| 6.3.1149 | <code>\tracingtoddlers</code>    | 277 | 6.3.1198 | <code>\vrule</code>             | 286 |
| 6.3.1150 | <code>\tsplit</code>             | 277 | 6.3.1199 | <code>\vsize</code>             | 286 |
| 6.3.1151 | <code>\uccode</code>             | 277 | 6.3.1200 | <code>\vskip</code>             | 286 |
| 6.3.1152 | <code>\uchyph</code>             | 277 | 6.3.1201 | <code>\vsplit</code>            | 286 |
| 6.3.1153 | <code>\uleaders</code>           | 277 | 6.3.1202 | <code>\vsplitchecks</code>      | 287 |
| 6.3.1154 | <code>\unboundary</code>         | 279 | 6.3.1203 | <code>\vss</code>               | 287 |
| 6.3.1155 | <code>\undent</code>             | 279 | 6.3.1204 | <code>\vtop</code>              | 287 |
| 6.3.1156 | <code>\underline</code>          | 279 | 6.3.1205 | <code>\wd</code>                | 287 |

|          |                              |     |          |                          |     |
|----------|------------------------------|-----|----------|--------------------------|-----|
| 6.3.1206 | <code>\widowpenalties</code> | 287 | 6.3.1212 | <code>\xleaders</code>   | 288 |
| 6.3.1207 | <code>\widowpenalty</code>   | 287 | 6.3.1213 | <code>\xspaceskip</code> | 288 |
| 6.3.1208 | <code>\wordboundary</code>   | 287 | 6.3.1214 | <code>\xtoks</code>      | 288 |
| 6.3.1209 | <code>\wrapuppar</code>      | 287 | 6.3.1215 | <code>\xtoksapp</code>   | 288 |
| 6.3.1210 | <code>\xdef</code>           | 287 | 6.3.1216 | <code>\xtokspre</code>   | 288 |
| 6.3.1211 | <code>\xdefcsname</code>     | 288 | 6.3.1217 | <code>\year</code>       | 288 |

In this document the section titles that discuss the original  $\text{\TeX}$  and e- $\text{\TeX}$  primitives have a different color those explaining the  $\text{\LuaTeX}$  and  $\text{\LuaMetaTeX}$  primitives.

Primitives that extend typesetting related functionality, provide control over subsystems (like math), allocate additional data types and resources, deal with fonts and languages, manipulate boxes and glyphs, etc. are hardly discussed here, only mentioned. Math for instance is a topic of its own. In this document we concentrate on the programming aspects.

Most of the new primitives are discussed in specific manuals and often also original primitives are covered there but the best explanations of the traditional primitives can be found in The  $\text{\TeX}$ book by Donald Knuth and  $\text{\TeX}$  by Topic from Victor Eijkhout. I see no need to try to improve on those.

## 6.2 Rationale

Some words about the why and how it came. One of the early adopters of  $\text{\ConTeXt}$  was Taco Hoekwater and we spent numerous trips to  $\text{\TeX}$  meetings all over the globe. He was also the only one I knew who had read the  $\text{\TeX}$  sources. Because  $\text{\ConTeXt}$  has always been on the edge of what is possible and at that time we both used it for rather advanced rendering, we also ran into the limitations. I'm not talking of  $\text{\TeX}$  features here. Naturally old school  $\text{\TeX}$  is not really geared for dealing with images of all kind, colors in all kind of color spaces, highly interactive documents, input methods like xml, etc. The nice thing is that it offers some escapes, like specials and writes and later execution of programs that opened up lots of possibilities, so in practice there were no real limitations to what one could do. But coming up with a consistent and extensible (multi lingual) user interface was non trivial, because it had an impact in memory usage and performance. A lot could be done given some programming, as  $\text{\ConTeXt}$  MkII proves, but it was not always pretty under the hood. The move to  $\text{\LuaTeX}$  and MkIV transferred some action to Lua, and because  $\text{\LuaTeX}$  effectively was a  $\text{\ConTeXt}$  related project, we could easily keep them in sync.

Our traveling together, meeting several times per year, and eventually email and intense  $\text{\LuaTeX}$  developments (lots of Skype sessions) for a couple of years, gave us enough opportunity to discuss all kind of nice features not present in the engine. The previous century we discussed lots of them, rejected some, stayed with others, and I admit that forgot about most of the arguments already. Some that we did was already explored in  $\text{\eetex}$ , some of those ended up in  $\text{\LuaTeX}$ , and eventually what we have in  $\text{\LuaMetaTeX}$  can be seen as the result of years of programming in  $\text{\TeX}$ , improving macros, getting more performance and efficiency out of existing  $\text{\ConTeXt}$  code and inspiration that we got out of the  $\text{\ConTeXt}$  community, a demanding lot, always willing to experiment with us.

Once I decided to work on  $\text{\LuaMetaTeX}$  and bind its source to the  $\text{\ConTeXt}$  distribution so that we can be sure that it won't get messed up and might interfere with the  $\text{\ConTeXt}$  expectations, some more primitives saw their way into it. It is very easy to come up with all kind of bells and whistles but it is equally easy to hurt performance of an engine and what might go unnoticed in simple tests can really affect a macro package that depends on stability. So, what I did was mostly looking at the  $\text{\ConTeXt}$  code and wondering how to make some of the low level macros look more natural, also because I know

that there are users who look into these sources. We spend a lot of time making them look consistent and nice and the nicer the better. Getting a better performance was seldom an argument because much is already as fast as can be so there is not that much to gain, but less clutter in tracing was an argument for some new primitives. Also, the fact that we soon might need to fall back on our phones to use  $\text{\TeX}$  a smaller memory footprint and less byte shuffling also was a consideration. The  $\text{LuaMetaTeX}$  memory footprint is somewhat smaller than the  $\text{LuaTeX}$  footprint. By binding  $\text{LuaMetaTeX}$  to  $\text{ConTeXt}$  we can also guarantee that the combinations works as expected.

I'm aware of the fact that  $\text{ConTeXt}$  is in a somewhat unique position. First of all it has always been kind of cutting edge so its users are willing to experiment. There are users who immediately update and run tests, so bugs can and will be fixed fast. Already for a long time the community has a convenient infrastructure for updating and the build farm for generating binaries (also for other engines) is running smoothly.

Then there is the  $\text{ConTeXt}$  user interface that is quite consistent and permits extensions with staying backward compatible. Sometimes users run into old manuals or examples and then complain that  $\text{ConTeXt}$  is not compatible but that then involves obsolete technology: we no longer need font and input encodings and font definitions are different for OpenType fonts. We always had an abstract backend model, but nowadays pdf is kind of dominant and drives a lot of expectations. So, some of the  $\text{MkII}$  commands are gone and  $\text{MkIV}$  has some more. Also, as  $\text{MetaPost}$  evolved that department in  $\text{ConTeXt}$  also evolved. Think of it like cars: soon all are electric so one cannot expect a hole to poor in some fluid but gets a (often incompatible) plug instead. And buttons became touch panels. There is no need to use much force to steer or brake. Navigation is different, as are many controls. And do we need to steer ourselves a decade from now?

So, just look at  $\text{\TeX}$  and  $\text{ConTeXt}$  in the same way. A system from the nineties in the previous century differs from one three decades later. Demands differ, input differs, resources change, editing and processing moves on, and so on. Manuals, although still being written are seldom read from cover to cover because online searching replaced them. And who buys books about programming? So  $\text{LuaMetaTeX}$ , while still being  $\text{\TeX}$  also moves on, as do the way we do our low level coding. This makes sense because the original  $\text{\TeX}$  ecosystem was not made with a huge and complex macro package in mind, that just happened. An author was supposed to make a style for each document. An often used argument for using another macro package over  $\text{ConTeXt}$  was that the later evolved and other macro packages would work the same forever and not change from the perspective of the user. In retrospect those arguments were somewhat strange because the world, computers, users etc. do change. Standards come and go, as do software politics and preferences. In many aspects the  $\text{\TeX}$  community is not different from other large software projects, operating system wars, library devotees, programming language addicts, paradigm shifts. But, don't worry, if you don't like  $\text{LuaMetaTeX}$  and its new primitives, just forget about them. The other engines will be there forever and are a safe bet, although  $\text{LuaTeX}$  already stirred up the pot I guess. But keep in mind that new features in the latest greatest  $\text{ConTeXt}$  version will more and more rely on  $\text{LuaMetaTeX}$  being used; after all that is where it's made for. And this manual might help understand its users why, where and how the low level code differs between  $\text{MkII}$ ,  $\text{MkIV}$  and  $\text{LMTX}$ .

Can we expect more new primitives than the ones introduced here? Given the amount of time I spent on experimenting and considering what made sense and what not, the answer probably is "no", or at least "not that much". As in the past no user ever requested the kind of primitives that were added, I don't expect users to come up with requests in the future either. Of course, those more closely related to  $\text{ConTeXt}$  development look at it from the other end. Because it's there where the low level action really is, demands might still evolve.

Basically there are two areas where the engine can evolve: the programming part and the rendering. In this manual we focus on the programming and writing the manual sort of influences how details get filled in. Rendering is more complex because there heuristics and usage plays a more dominant role. Good examples are the math, par and page builder. They were extended and features were added over time but improved rendering came later. Not all extensions are critical, some are there (and got added) in order to write more readable code but there is only so much one can do in that area. Occasionally a feature pops up that is a side effect of a challenge. No matter what gets added it might not affect complexity too much and definitely not impact performance significantly!

## 6.3 Primitives

### 1 `\<space>`

This original T<sub>E</sub>X primitive is equivalent to the more verbose `\explicit space`.

### 2 `\-`

This original T<sub>E</sub>X primitive is equivalent to the more verbose `\explicit discretionary`.

### 3 `\/`

This original T<sub>E</sub>X primitive is equivalent to the more verbose `\explicit italic correction`.

### 4 `\Uabove`

See `\Uover` for an introduction.

### 5 `\Uabovewithdelims`

See `\Uover` for an introduction.

### 6 `\Uatop`

See `\Uover` for an introduction.

### 7 `\Uatopwithdelims`

See `\Uover` for an introduction.

### 8 `\Udelcode`

*todo*

### 9 `\Udelimited`

*todo*

**10 `\Udelimiter`***todo***11 `\Udelimiterover`***todo***12 `\Udelimiterunder`***todo***13 `\Uhexensible`***todo***14 `\Uleft`**

This command is combined with `\Umiddle`, which is optional, and `\Uright`, which is mandate, although we are tolerant and do some checking. As in traditional  $\text{\TeX}$ 's `\left` and `\right` and e- $\text{\TeX}$ 's `\middle` these fences bound a sub formula and adapt their heights. They are one of the reasons why rendering math is a multi-pass affair: we first have to calculate the inner sizes in order to decide on the outer fences.

Although it might nor be clear from the names, `\Uoperator` and `\Uvextensible` use the same fencing mechanism. All of these U commands accept options. Not all options are applied to every fence, at least not now. Some in the end makes little sense but were part of experiments, so we kept them.

|                         |                 |
|-------------------------|-----------------|
| <code>attr</code>       | integer integer |
| <code>auto</code>       |                 |
| <code>axis</code>       |                 |
| <code>bottom</code>     | dimension       |
| <code>class</code>      | integer         |
| <code>depth</code>      | dimension       |
| <code>exact</code>      |                 |
| <code>factor</code>     | integer         |
| <code>height</code>     | dimension       |
| <code>leftclass</code>  | integer         |
| <code>limits</code>     |                 |
| <code>noaxis</code>     |                 |
| <code>nocheck</code>    |                 |
| <code>nolimits</code>   |                 |
| <code>nooverflow</code> |                 |
| <code>middle</code>     |                 |
| <code>phantom</code>    |                 |
| <code>rightclass</code> | integer         |
| <code>scale</code>      |                 |
| <code>single</code>     |                 |
| <code>source</code>     | integer         |

`symbolattr`    integer integer  
`top`            dimension  
`usecallback`  
`variant`        integer  
`void`

In due time more explanation will be added here. The usage is straightforward so when no options are given we can do:

```

\im {\Uleft ( x \Umiddle | y \Uright )} and
\im {\Uleft ( x \Uright )} and
\im {\Umiddle |} and
\im {x \Uright )} and
\im {\Uleft nocheck ( x )}

```

and get:  $(x | y)$  and  $(x)$  and  $|$  and  $x)$  and  $(x$ .

## 15 `\Umathaccent`

*todo*

`attr`            integer integer  
`base`  
`bottom`        [fixed] <char>  
`both`          [fixed] <char> [fixed] <char>  
`center`  
`class`         integer  
`exact`  
`fraction`      integer  
`fixed`          char  
`keepbase`  
`nooverflow`  
`overlay`       [fixed] char  
`shrink`  
`single`  
`source`        integer  
`stretch`  
`symbolattr`    integer integer  
`top`            [fixed] char  
`usecallback`

## 16 `\Umathaccentbasedepth`

*todo*

## 17 `\Umathaccentbaseheight`

*todo*

## 18 `\Umathaccentbottomovershoot`

*todo*

**19 \Umathaccentbottomshiftdown***todo***20 \Umathaccentextendmargin***todo***21 \Umathaccentsuperscriptdrop***todo***22 \Umathaccentsuperscriptpercent***todo***23 \Umathaccenttopovershoot***todo***24 \Umathaccenttopshiftup***todo***25 \Umathaccentvariant**

The current value of this parameter is 0x67676767 or SS SS' SS SS' SS SS' SS SS'.

**26 \Umathadapttopleft***todo***27 \Umathadapttright***todo***28 \Umathaxis***todo***29 \Umathbottomaccentvariant**

The current value of this parameter is 0x11335577 or D' D' T' T' S' S' SS' SS'.

**30 \Umathchar***todo*

**31 \Umathchardef***todo***32 \Umathcode***todo***33 \Umathconnectoroverlapmin***todo***34 \Umathdegreevariant**

The current value of this parameter is 0x11335577 or  $D' D' T' T' S' S' SS' SS'$ .

**35 \Umathdelimiterextendmargin***todo***36 \Umathdelimiterovervariant**

The current value of this parameter is 0x01234567 or  $D D' T T' S S' SS SS'$ .

**37 \Umathdelimiterpercent***todo***38 \Umathdelimitershortfall***todo***39 \Umathdelimiterundervariant**

The current value of this parameter is 0x01234567 or  $D D' T T' S S' SS SS'$ .

**40 \Umathdenominatorvariant**

The current value of this parameter is 0x33557777 or  $T' T' S' S' SS' SS' SS' SS'$ .

**41 \Umathdictdef***todo***42 \Umathexheight***todo*

**43 \Umathextrasubpreshift***todo***44 \Umathextrasubprespace***todo***45 \Umathextrasubshift***todo***46 \Umathextrasubspace***todo***47 \Umathextrasuppreshift***todo***48 \Umathextrasupprespace***todo***49 \Umathextrasupshift***todo***50 \Umathextrasupspace***todo***51 \Umathflattenedaccentbasedepth***todo***52 \Umathflattenedaccentbaseheight***todo***53 \Umathflattenedaccentbottomshiftdown***todo***54 \Umathflattenedaccenttopshiftup***todo*

**55 \Umathfractiondelsize***todo***56 \Umathfractiondenomdown***todo***57 \Umathfractiondenomvgap***todo***58 \Umathfractionnumup***todo***59 \Umathfractionnumvgap***todo***60 \Umathfractionrule***todo***61 \Umathfractionvariant**

The current value of this parameter is 0x11335577 or D' D' T' T' S' S' SS' SS'.

**62 \Umathhextensiblevariant**

The current value of this parameter is 0x01234567 or D D' T T' S S' SS SS'.

**63 \Umathlimitabovebgap***todo***64 \Umathlimitabovekern***todo***65 \Umathlimitabovevgap***todo***66 \Umathlimitbelowbgap***todo*

**67 \Umathlimitbelowkern***todo***68 \Umathlimitbelowvgap***todo***69 \Umathlimits***todo***70 \Umathnoaxis***todo***71 \Umathnolimits***todo***72 \Umathnolimitssubfactor***todo***73 \Umathnolimitsupfactor***todo***74 \Umathnumeratorvariant**

The current value of this parameter is 0x23456767 or T T' S S' SS SS' SS SS'.

**75 \Umathopenupdepth***todo***76 \Umathopenupheight***todo***77 \Umathoperatorsized***todo***78 \Umathoverbarkern***todo*

**79 \Umathoverbarrule***todo***80 \Umathoverbarvgap***todo***81 \Umathoverdelimiterbgap***todo***82 \Umathoverdelimitervariant**

The current value of this parameter is 0x45456767 or  $S\ S'\ S\ S'\ SS\ SS'\ SS\ SS'$ .

**83 \Umathoverdelimitervgap***todo***84 \Umathoverlayaccentvariant**

The current value of this parameter is 0x11335577 or  $D'\ D'\ T'\ T'\ S'\ S'\ SS'\ SS'$ .

**85 \Umathoverlinevariant**

The current value of this parameter is 0x11335577 or  $D'\ D'\ T'\ T'\ S'\ S'\ SS'\ SS'$ .

**86 \Umathphantom***todo***87 \Umathprimeraise***todo***88 \Umathprimeraisecomposed***todo***89 \Umathprimeshiftup***todo***90 \Umathprimeshiftup***todo*

**91 \Umathprimespaceafter***todo***92 \Umathprimevariant**

The current value of this parameter is 0x45456767 or  $S\ S'\ S\ S'\ SS\ SS'\ SS\ SS'$ .

**93 \Umathquad***todo***94 \Umathradicaldegreeafter***todo***95 \Umathradicaldegreebefore***todo***96 \Umathradicaldegreeraise***todo***97 \Umathradicalextensibleafter***todo***98 \Umathradicalextensiblebefore***todo***99 \Umathradicalkern***todo***100 \Umathradicalrule***todo***101 \Umathradicalvariant**

The current value of this parameter is 0x11335577 or  $D'\ D'\ T'\ T'\ S'\ S'\ SS'\ SS'$ .

**102 \Umathradicalvgap***todo*

**103 \Umathruleddepth***todo***104 \Umathruleheight***todo***105 \Umathskeweddelimitertolerance***todo***106 \Umathskewedfractionhgap***todo***107 \Umathskewedfractionvgap***todo***108 \Umathsource***todo***109 \Umathspaceafterscript***todo***110 \Umathspacebeforescript***todo***111 \Umathspacebetweenscript***todo***112 \Umathstackdenomdown***todo***113 \Umathstacknumup***todo***114 \Umathstackvariant**

The current value of this parameter is 0x23456767 or T T' S S' SS SS' SS SS'.

**115 \Umathstackvgap***todo***116 \Umathsubscriptsnap***todo***117 \Umathsubscriptvariant**

The current value of this parameter is 0x55557777 or S' S' S' S' SS' SS' SS' SS'.

**118 \Umathsubshiftdown***todo***119 \Umathsubshiftdrop***todo***120 \Umathsubsupshiftdown***todo***121 \Umathsubsupvgap***todo***122 \Umathsubtopmax***todo***123 \Umathsupbottommin***todo***124 \Umathsupscriptsnap***todo***125 \Umathsupscriptvariant**

The current value of this parameter is 0x45456767 or S S' S S' SS SS' SS SS'.

**126 \Umathsupshiftdrop***todo*

**127 \Umathsupshiftup***todo***128 \Umathsupsubbottommax***todo***129 \Umathtopaccentvariant**

The current value of this parameter is 0x11335577 or D' D' T' T' S' S' SS' SS'.

**130 \Umathunderbarkern***todo***131 \Umathunderbarrule***todo***132 \Umathunderbarvgap***todo***133 \Umathunderdelimitebgap***todo***134 \Umathunderdelimitervariant**

The current value of this parameter is 0x45456767 or S S' S S' SS SS' SS SS'.

**135 \Umathunderdelimitervgap***todo***136 \Umathunderlinevariant**

The current value of this parameter is 0x01234567 or D D' T T' S S' SS SS'.

**137 \Umathuseaxis***todo***138 \Umathvextensiblevariant**

The current value of this parameter is 0x01234567 or D D' T T' S S' SS SS'.

### 139 `\Umathvoid`

*todo*

### 140 `\Umathxscale`

The `\Umathxscale` and `\Umathyscale` factors are applied to the horizontal and vertical parameters. They are set by style. There is no combined scaling primitive.

```

 $\Umathxscale\textstyle$  800  $a + b + x + d + e = f$   $\par$ 
 $\Umathxscale\textstyle$  1000  $a + b + x + d + e = f$   $\par$ 
 $\Umathxscale\textstyle$  1200  $a + b + x + d + e = f$   $\blank$ 

 $\Umathyscale\textstyle$  800  $\sqrt[2]{x+1}$   $\quad$ 
 $\Umathyscale\textstyle$  1000  $\sqrt[2]{x+1}$   $\quad$ 
 $\Umathyscale\textstyle$  1200  $\sqrt[2]{x+1}$   $\blank$ 

```

Normally only small deviations from 1000 make sense but here we want to show the effect and use a 20% scaling:

$$a + b + x + d + e = f$$

$$a + b + x + d + e = f$$

$$a + b + x + d + e = f$$

$$\sqrt[2]{x+1} \quad \sqrt[2]{x+1} \quad \sqrt[2]{x+1}$$

### 141 `\Umathyscale`

See `\Umathxscale`]

### 142 `\Umiddle`

See `\Uleft` for an explanation.

### 143 `\Uoperator`

*todo*

### 144 `\Uover`

This command is one of the fraction constructors.<sup>5</sup> A fraction has a numerator and a denominator and optionally a rule in between. Another option is left and right fences. You might wonder why this feature is there instead of using regular left and right fences and the reason is (but I can be mistaken) in spacing: here the open/close spacing doesn't apply, which makes sense if you take the application in mind: binominals, in which case we have what looks like a fraction, without rule but with for instance parentheses.

<sup>5</sup> The traditional commands like `\over`, `\atop` and `\above` are supported but in for instance ConTeXt they are disabled or have different meanings.

Here we show the six more or less traditional vertically stacked variants of fractions. Watch how we have a syntax where we take two arguments instead of the more operator like approach that `\over` and friends use. The atop variants have no rule.

|                          |     |     |       |                 |                                    |     |     |     |       |                              |
|--------------------------|-----|-----|-------|-----------------|------------------------------------|-----|-----|-----|-------|------------------------------|
| <code>\Uabove</code>     | 1pt | {1} | {2+x} | $\frac{1}{2+x}$ | <code>\Uabovewithdelims</code>     | ()  | 1pt | {1} | {2+x} | $\left(\frac{1}{2+x}\right)$ |
| <code>\Uatop</code>      |     | {1} | {2+x} | $\frac{1}{2+x}$ | <code>\Uatopwithdelims</code>      | ()  |     | {1} | {2+x} | $\left(\frac{1}{2+x}\right)$ |
| <code>\Uover</code>      |     | {1} | {2+x} | $\frac{1}{2+x}$ | <code>\Uoverwithdelims</code>      | ()  |     | {1} | {2+x} | $\left(\frac{1}{2+x}\right)$ |
| <code>\Uskewed</code>    | /   | {1} | {2+x} | $\frac{1}{2+x}$ | <code>\Uskewedwithdelims</code>    | /() |     | {1} | {2+x} | $\left(\frac{1}{2+x}\right)$ |
| <code>\Ustretched</code> | =   | {1} | {2+x} | $\frac{1}{2+x}$ | <code>\Ustretchedwithdelims</code> | =() |     | {1} | {2+x} | $\left(\frac{1}{2+x}\right)$ |

The relative positioning (like the gap above or below a rule) is partly determined by math font parameters but there are additional ways to influence the look and feel with options.

|              |                 |                            |
|--------------|-----------------|----------------------------|
| attr         | integer integer |                            |
| class        | integer         |                            |
| exact        |                 | reserved, not used         |
| font         |                 | use font related thickness |
| hfactor      | integer         |                            |
| noaxis       |                 |                            |
| nooverflow   |                 |                            |
| proportional |                 | reserved, not used         |
| style        | integer or id   |                            |
| source       | integer         |                            |
| symbolattr   | integer integer |                            |
| thickness    | dimension       |                            |
| usecallback  |                 |                            |
| vfactor      | integer         |                            |

Not all apply to every fraction but it made sense to just accept all. When the thickness is specified, scanning the formal dimension skipped. In due time these options will be discussed in more detail.

## 145 \Uoverdelimter

*todo*

## 146 \Uoverwithdelims

See `\Uover` for an introduction.

## 147 \Uradical

*todo*

## 148 \Uright

See `\Uleft` for an explanation.

## 149 \Uroot

*todo*

**150 \Urooted***todo***151 \Uskewed**

See \Uover for an introduction.

**152 \Uskewedwithdelims**

See \Uover for an introduction.

**153 \Ustartdisplaymath**

This is equivalent to the first of a pair of  $\$$ .

**154 \Ustartmath**

This is equivalent to the first of a pair of  $\$$ .

**155 \Ustartmathmode**

This command starts math mode with a given style.

**156 \Ustopdisplaymath**

This is equivalent to the second of a pair of  $\$$ .

**157 \Ustopmath**

This is equivalent to the second of a pair of  $\$$ .

**158 \Ustopmathmode**

This command is the companion of \Ustartmathmode.

**159 \Ustretched**

See \Uover for an introduction.

**160 \Ustretchedwithdelims**

See \Uover for an introduction.

**161 \Uunderdelimater***todo*

**162 \Uvextensible***todo***163 \above**

This is a variant of `\over` that doesn't put a rule in between.

**164 \abovedisplayshortskip**

The glue injected before a display formula when the line above it is not overlapping with the formula. Watch out for interference with `\baselineskip`. It can be controlled by `\displayskipmode`.

**165 \abovedisplayskip**

The glue injected before a display formula. Watch out for interference with `\baselineskip`. It can be controlled by `\displayskipmode`.

**166 \abovewithdelims**

This is a variant of `\atop` but with delimiters. It has a more advanced upgrade in `\Uabovewithdelims`.

**167 \accent**

This primitive is kind of obsolete in wide engines and takes two arguments: the indexes of an accent and a base character.

**168 \additionalpageskip**

This quantity will be added to the current page goal, stretch and shrink after which it will be set to zero.

**169 \adjacentdemerits**

This is a more granular variant of `\adjdemerits` and mostly meant for multipass par building, for instance:

```
\adjacentdemerits 8 0 2500 5000 7500 10000 12500 15000 20000
```

More details can be found in the 'beyond paragraphs' chapter of the 'beyond' progress report. One can also discriminate between loose and tight deltas. In these examples we also assume a more granular fitness classes setup.

```
\adjacentdemerits 8 double
      0 2500 5000 7500 10000 12500 15000 20000
20000 15000 125000 10000 7500 5000 2500 0
```

**170 \adjdemerits**

When  $\text{\TeX}$  considers to lines to be incompatible it will add this penalty to its verdict when considering this breakpoint.

### 171 \adjustspacing

This parameter controls expansion (hz). A value 2 expands glyphs and font kerns and a value of 3 only glyphs. Expansion of kerns can have side effects when they are used for positioning by OpenType features.

### 172 \adjustspacingshrink

When set to a non zero value this overloads the shrink maximum in a font when expansion is applied. This is then the case for all fonts.

### 173 \adjustspacingstep

When set to a non zero value this overloads the expansion step in a font when expansion is applied. This is then the case for all fonts.

### 174 \adjustspacingstretch

When set to a non zero value this overloads the stretch maximum in a font when expansion is applied. This is then the case for all fonts.

### 175 \advance

Advances the given register by an also given value:

```
\advance\scratchdimen      10pt
\advance\scratchdimen      by 3pt
\advance\scratchcounterone \zerocount
\advance\scratchcounterone \scratchcountertwo
```

The by keyword is optional.

### 176 \advanceby

This is slightly more efficient variant of \advance that doesn't look for by and therefore, if one is missing, doesn't need to push back the last seen token. Using \advance with by is nearly as efficient but takes more tokens.

### 177 \afterassigned

The \afterassignment primitive stores a token to be injected (and thereby expanded) after an assignment has happened. Unlike \aftergroup, multiple calls are not accumulated, and changing that would be too incompatible. This is why we have \afterassigned, which can be used to inject a bunch of tokens. But in order to be consistent this one is also not accumulative.

```
\afterassigned{done}%
\afterassigned{{\bf done}}%
\scratchcounter=123
```

results in: **done** being typeset.

### 178 \afterassignment

The token following \afterassignment, a traditional T<sub>E</sub>X primitive, is saved and gets injected (and then expanded) after a following assignment took place.

```
\afterassignment !\def\MyMacro {} \quad
\afterassignment !\let\MyMacro ? \quad
\afterassignment !\scratchcounter 123 \quad
\afterassignment !%
\afterassignment ?\advance\scratchcounter by 1
```

The \afterassignments are not accumulated, the last one wins:

! ! ! ?

### 179 \aftergroup

The traditional T<sub>E</sub>X \aftergroup primitive stores the next token and expands that after the group has been closed.

Multiple \aftergroups are combined:

```
before{ ! \aftergroup a\aftergroup f\aftergroup t\aftergroup e\aftergroup r}
```

before ! after

### 180 \aftergrouped

The in itself powerful \aftergroup primitives works quite well, even if you need to do more than one thing: you can either use it multiple times, or you can define a macro that does multiple things and apply that after the group. However, you can avoid that by using this primitive which takes a list of tokens.

```
regular
\bgroup
\aftergrouped{regular}%
\bf bold
\egroup
```

Because it happens after the group, we're no longer typesetting in bold.

regular **bold** regular

You can mix \aftergroup and \aftergrouped. Which one is more efficient depends on how many tokens are delayed. Picking up one token is faster than scanning a list.

```
{
  \aftergroup A \aftergroup B \aftergroup C
test 1 : }

{
  \aftergrouped{What comes next 1}
  \aftergrouped{What comes next 2}
```

```

\aftergrouped{What comes next 3}
test 2 : }

{
  \aftergroup A \aftergrouped{What comes next 1}
  \aftergroup B \aftergrouped{What comes next 2}
  \aftergroup C \aftergrouped{What comes next 3}
test 3 : }

{
  \aftergrouped{What comes next 1} \aftergroup A
  \aftergrouped{What comes next 2} \aftergroup B
  \aftergrouped{What comes next 3} \aftergroup C
test 4 : }

```

This gives:

```

test 1 : ABC
test 2 : What comes next 1What comes next 2What comes next 3
test 3 : AWhat comes next 1BWhat comes next 2CWhat comes next 3
test 4 : What comes next 1AWhat comes next 2BWhat comes next 3C

```

## 181 \aliased

This primitive is part of the overload protection subsystem where control sequences can be tagged.

```

\permanent\def\foo{F00}
      \let\of\foo
\aliased \let\oof\foo

\meaningasis\foo
\meaningasis\of
\meaningasis\oof

```

gives:

```

\permanent \def \foo {F00}
\def \of {F00}
\permanent \def \oof {F00}

```

When a something is \let the ‘permanent’, ‘primitive’ and ‘immutable’ flags are removed but the \aliased prefix retains them.

```

\let\relaxed\relax

\meaningasis\relax
\meaningasis\relaxed

```

So in this example the \relaxed alias is not flagged as primitive:

```

\global \primitive \relax
\relax

```

**182 \aligncontent**

This is equivalent to a hash in an alignment preamble. Contrary to `\alignmark` there is no need to duplicate inside a macro definition.

**183 \alignmark**

When you have the `#` not set up as macro parameter character `cq. align mark`, you can use this primitive instead. The same rules apply with respect to multiple such tokens in (nested) macros and alignments.

**184 \alignmentcellsource**

This sets the source id (a box property) of the current alignment cell.

**185 \alignmentwrapsource**

This sets the source id (a box property) of the current alignment row (in a `\halign`) or column (in a `\valign`).

**186 \aligntab**

When you have the `&` not set up as align tab, you can use this primitive instead. The same rules apply with respect to multiple such tokens in (nested) macros and alignments.

**187 \allcrampedstyles**

A symbolic representation of `\crampeddisplaystyle`, `\crampedtextstyle`, `\crampedscriptstyle` and `\crampedscriptscriptstyle`; integer representation: 17.

**188 \alldisplaystyles**

A symbolic representation of `\displaystyle` and `\crampeddisplaystyle`; integer representation: 8.

**189 \allmainstyles**

A symbolic representation of `\displaystyle`, `\crampeddisplaystyle`, `\textstyle` and `\crampedtextstyle`; integer representation: 13.

**190 \allmathstyles**

A symbolic representation of `\displaystyle`, `\crampeddisplaystyle`, `\textstyle`, `\crampedtextstyle`, `\scriptstyle`, `\crampedscriptstyle`, `\scriptscriptstyle` and `\crampedscriptscriptstyle`; integer representation: 12.

**191 \allscriptscriptstyles**

A symbolic representation of `\scriptscriptstyle` and `\crampedscriptscriptstyle`; integer representation: 11.

## 192 \allscriptstyles

A symbolic representation of `\scriptstyle` and `\crampedscriptstyle`; integer representation: 10.

## 193 \allsplitstyles

A symbolic representation of `\displaystyle` and `\textstyle` but not `\scriptstyle` and `\scriptscriptstyle`: set versus reset; integer representation: 14.

## 194 \alltextstyles

A symbolic representation of `\textstyle` and `\crampedtextstyle`; integer representation: 9.

## 195 \alluncrampedstyles

A symbolic representation of `\displaystyle`, `\textstyle`, `\scriptstyle` and `\scriptscriptstyle`; integer representation: 16.

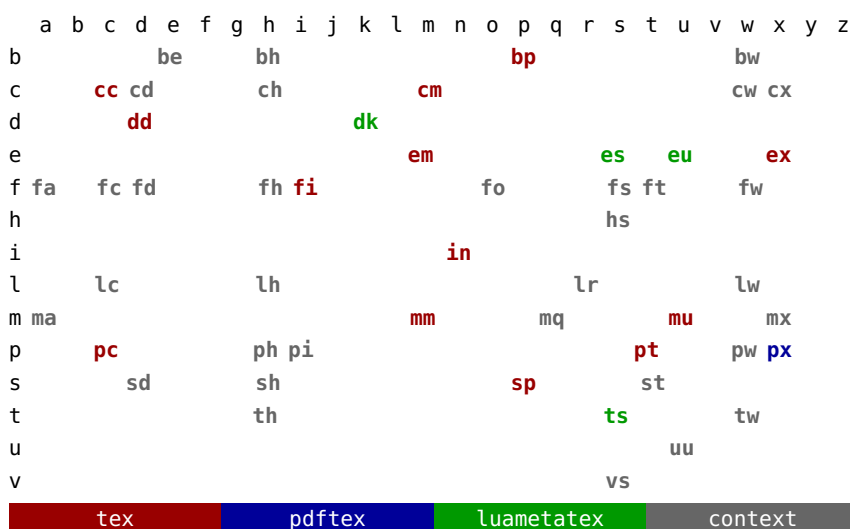
## 196 \allunsplitstyles

A symbolic representation of `\scriptstyle` and `\scriptscriptstyle`; integer representation: 15.

## 197 \amcode

## 198 \associateunit

The T<sub>E</sub>X engine comes with some build in units, like pt (fixed) and em (adaptive). On top of that a macro package can add additional units, which is what we do in ConT<sub>E</sub>Xt. In figure 6.1 we show the current repertoire.



**Figure 6.1** Available units

When this primitive is used in a context where a number is expected it returns the origin of the unit (in the color legend running from 1 upto 4). A new unit is defined as:

```
\newdimen\MyDimenZA \MyDimenZA=10pt
```

```
\protected\def\MyDimenAB{\dimexpr\hsize/2\relax}
```

```
\associateunit za \MyDimenZA
```

```
\associateunit zb \MyMacroZB
```

Possible associations are: macros that expand to a dimension, internal dimension registers, register dimensions (`\dimendef`), direct dimensions (`\dimensiondef`) and Lua functions that return a dimension.

One can run into scanning ahead issues where  $\TeX$  expects a unit and a user unit gets expanded. This is why for instance in Con $\TeX$ t we define the `ma` unit as:

```
\protected\def\mathaxisunit{\scaledmathaxis\mathstyle\norelax}
```

```
\associateunit ma \mathaxisunit % or \newuserunit \mathaxisunit ma
```

So that it can be used in rule specifications that themselves look ahead for keywords and therefore are normally terminated by a `\relax`. Adding the extra `\norelax` will make the scanner see one that doesn't get fed back into the input. Of course a macro package has to manage extra units in order to avoid conflicts.

## 199 \atendoffile

The `\everyeof` primitive is kind of useless because you don't know if a file (which can be a tokenlist processed as pseudo file) itself includes a file, which then results in nested application of this token register. One way around this is:

```
\atendoffile\SomeCommand
```

This acts on files the same way as `\atendofgroup` does. Multiple calls will be accumulated and are bound to the current file.

## 200 \atendoffiled

This is the multi token variant of `\atendoffile`. Multiple invocations are accumulated and by default prepended to the existing list. As with grouping this permits proper nesting. You can force an append by the optional keyword `reverse`.

## 201 \atendofgroup

The token provided will be injected just before the group ends. Because these tokens are collected, you need to be aware of possible interference between them. However, normally this is managed by the macro package.

```
\bgroup
```

```
\atendofgroup\unskip
```

```
\atendofgroup )%
```

```
(but it works okay
```

```
\egroup
```

Of course these effects can also be achieved by combining (extra) grouping with `\aftergroup` calls, so this is more a convenience primitives than a real necessity: (but it works okay), as proven here.

## 202 `\atendofgrouped`

This is the multi token variant of `\atendofgroup`. Of course the next example is somewhat naive when it comes to spacing and so, but it shows the purpose.

`\bgroup`

`\atendofgrouped{\bf QED}%`

`\atendofgrouped{ (indeed) }%`

This sometimes looks nicer.

`\egroup`

Multiple invocations are accumulated: This sometimes looks nicer. **QED (indeed).**

## 203 `\atop`

This one stack two math elements on top of each other, like a fraction but with no rule. It has a more advanced upgrade in `\Uatop`.

## 204 `\atopwithdelims`

This is a variant of `\atop` but with delimiters. It has a more advanced upgrade in `\Uatopwithdelims`.

## 205 `\attribute`

The following sets an `attribute(register)` value:

`\attribute 999 = 123`

An attribute is unset by assigning -2147483647 to it. A user needs to be aware of attributes being used now and in the future of a macro package and setting them this way is very likely going to interfere.

## 206 `\attributeboundary`

This creates a boundary node with two properties that can be picked up at the Lua end: `data` and `reserved`; after all we had that second field anyway so why now exploit it.

## 207 `\attributedef`

This primitive can be used to relate a control sequence to an attribute register and can be used to implement a mechanism for defining unique ones that won't interfere. As with other registers: leave management to the macro package in order to avoid unwanted side effects!

## 208 `\automaticdiscretionary`

This is an alias for the automatic hyphen trigger `-`.

## 209 `\automatichyphenpenalty`

The penalty injected after an automatic discretionary `-`, when `\hyphenationmode` enables this.

## 210 `\automigrationmode`

This bitset determines what will bubble up to an outer level:

```

0x01 mark
0x02 insert
0x04 adjust
0x08 pre
0x10 post

```

The current value is 0xFFFF.

## 211 `\autoparagraphmode`

A paragraph can be triggered by an empty line, a `\par` token or an equivalent of it. This parameter controls how `\par` is interpreted in different scenarios:

```

0x01 text
0x02 macro
0x04 continue

```

The current value is 0x1 and setting it to a non-zero value can have consequences for mechanisms that expect otherwise. The text option uses the same code as an empty line. The macro option checks a token in a macro preamble against the frozen `\par` token. The last option ignores the `par` token.

## 212 `\badness`

This one returns the last encountered badness value.

## 213 `\balanceadjdemerits`

These are added to the accumulated demerits depending on the fitness of neighbouring slots in balancing act.

## 214 `\balancebottomskip`

The counterpart of `\balancetopskip` and ensures that the last depth honors this criterium.

## 215 `\balanceboundary`

This boundary is triggering a callback that can itself trigger a try break call. It's up to the macro package to come up with a usage scenario.

## 216 `\balancebreakpasses`

See (upcoming) ConT<sub>E</sub>Xt documentation for an explanation.

## 217 `\balancechecks`

The balance tracer callback gets this parameter passed.

**218 \balanceemergencyshrink**

*This is a reserved parameter.*

**219 \balanceemergencystretch**

When set this will make the balancer more tolerant. It's comparable to \emergencystretch in the par builder.

**220 \balancefinalpenalties**

This is a penalty array which values will be applied to the end of the to be balanced list, starting at the end. Widow, club and other encountered penalties will be overloaded.

**\balancefinalpenalties 4**

10000 9000 8000 7000

**\relax**

The last one is not repetitive so here at most four penalties will be injected between lines (that is: hlists with the line subtype).

**221 \balancelineheight**

*This is a reserved parameter.*

**222 \balancelooseness**

When set the balancer tries to produce more or less slots. As with the par builder the result of looseness is kind of unpredictable. One needs plenty of glue and normally that is not present in a vertical list.

**223 \balancepasses**

Specifies one or more recipes for additional second balance passes. Examples can be found in the ConT<sub>E</sub>Xt distribution (in due time).

**224 \balancepenalty**

This is the penalty applied between slots, pretty much like \linepenalty.

**225 \balanceshape****226 \balanceshapebottomspace**

This gives the (fixed) amount of space added at the bottom of the given shape slot.

**\the\balanceshapebottomspace 1 \space**

**\the\balanceshapebottomspace 3**

We get: 21.0pt 23.0pt.

**227 `\balanceshapetopspace`**

This provides (fixed) amount of space added at the top of the given shape slot.

```
\the\balanceshapetopspace 1 \space
\the\balanceshapetopspace 3
```

This results in: 11.0pt 13.0pt.

**228 `\balanceshapevsize`**

This returns the the target height of the given shape slot.

```
\the\balanceshapevsize 1 \space
\the\balanceshapevsize 3
```

This results in: 91.0pt 93.0pt.

**229 `\balancetolerance`**

This parameter sets the criterium for a slot being bad (pretty much like in the linebreak for a line). Although the code is able to have a pre balance pass it has no meaning here so we don't have a `\balancepretolerance`.<sup>6</sup>

**230 `\balancetopskip`**

This glue ensures the height of the first content (box or rule) in a slot. It can be compared to `\topskip` and `\splittopskip`.

**231 `\balancevsize`**

This sets the target height of a balance slot unless `\balanceshape` is used.

**232 `\baselineskip`**

This is the maximum glue put between lines. The depth of the previous and height of the next line are subtracted.

**233 `\batchmode`**

This command disables (error) messages which can save some runtime in situations where T<sub>E</sub>X's character-by-character log output impacts runtime. It only makes sense in automated workflows where one doesn't look at the log anyway.

**234 `\begincsname`**

The next code creates a control sequence token from the given serialized tokens:

---

<sup>6</sup> We might find usage for it some day.

**\csname** mymacro**\endcsname**

When **\mymacro** is not defined a control sequence will be created with the meaning **\relax**. A side effect is that a test for its existence might fail because it now exists. The next sequence will *not* create an control sequence:

**\begincsname** mymacro**\endcsname**

This actually is kind of equivalent to:

```
\ifcsname mymacro\endcsname
  \csname mymacro\endcsname
\fi
```

## 235 **\begingroup**

This primitive starts a group and has to be ended with **\endgroup**. See **\beginsimplegroup** for more info.

## 236 **\beginlocalcontrol**

Once T<sub>E</sub>X is initialized it will enter the main loop. In there certain commands trigger a function that itself can trigger further scanning and functions. In LuaMetaT<sub>E</sub>X we can have local main loops and we can either enter it from the Lua end (which we don't discuss here) or at the T<sub>E</sub>X end using this primitive.

**\scratchcounter**100

```
\edef\whatever{
  a
  \beginlocalcontrol
    \advance\scratchcounter 10
  b
  \endlocalcontrol
  \beginlocalcontrol
    c
  \endlocalcontrol
  d
  \advance\scratchcounter 10
}
```

```
\the\scratchcounter
\whatever
\the\scratchcounter
```

A bit of close reading probably gives an impression of what happens here:

b c

110 a d 120

The local loop can actually result in material being injected in the current node list. However, where normally assignments are not taking place in an `\edef`, here they are applied just fine. Basically we have a local  $\TeX$  job, be it that it shares all variables with the parent loop.

### 237 `\beginmathgroup`

In math mode grouping with `\begingroup` and `\endgroup` in some cases works as expected, but because the math input is converted in a list that gets processed later some settings can become persistent, like changes in style or family. The engine therefore provides the alternatives `\beginmathgroup` and `\endmathgroup` that restore some properties.

### 238 `\beginmvl`

This initiates intercepting the main vertical list (the page). There has to be a matching `\endmvl`. For example:

```
\beginmvl 1 the main vertical list, one \endmvl
\beginmvl 2 the main vertical list, two \endmvl
```

The streams can be flushed out of order:

```
\setbox\scratchboxone\flushmvl 2
\setbox\scratchboxtwo\flushmvl 1
```

One can be more specific:

```
\beginmvl
  index    1
  options 5 % ignore prevdepth (1) and discard top (4)
\relax
  ....
\endmvl
```

More details can be found in the Con $\TeX$ t low level manuals that describe this feature in combination with balancing.

### 239 `\beginsimplegroup`

The original  $\TeX$  engine distinguishes two kind of grouping that at the user end show up as:

```
\begingroup \endgroup
\bggroup \egroup { }
```

where the last two pairs are equivalent unless the scanner explicitly wants to see a left and/or right brace and not an equivalent. For the sake of simplify we use the aliases here. It is not possible to mix these pairs, so:

```
\bggroup xxx\endgroup
\begingroup xxx\egroup
```

will in both cases issue an error. This can make it somewhat hard to write generic grouping macros without somewhat dirty trickery. The way out is to use the generic group opener `\beginsimplegroup`.

Internally LuaMetaTeX is aware of what group it currently is dealing with and there we distinguish:

|                   |                                |  |
|-------------------|--------------------------------|--|
| simple group      | <code>\bgroup</code>           | <code>\egroup</code>                           |
| semi simple group | <code>\beginngroup</code>      | <code>\endgroup \endsimplegroup</code>         |
| also simple group | <code>\beginsimplegroup</code> | <code>\egroup \endgroup \endsimplegroup</code> |
| math simple group | <code>\beginmathgroup</code>   | <code>\endmathgroup</code>                     |

This means that you can say:

```
\beginsimplegroup xxx\endsimplegroup
\beginsimplegroup xxx\endgroup
\beginsimplegroup xxx\egroup
```

So a group started with `\beginsimplegroup` can be finished in three ways which means that the user (or calling macro) doesn't have take into account what kind of grouping was used to start with. Normally usage of this primitive is hidden in macros and not something the user has to be aware of.

#### 240 `\belowdisplayshortskip`

The glue injected after a display formula when the line above it is not overlapping with the formula (TeX can't look ahead). Watch out for interference with `\baselineskip`. It can be controlled by `\displayskipmode`.

#### 241 `\belowdisplayskip`

The glue injected after a display formula. Watch out for interference with `\baselineskip`. It can be controlled by `\displayskipmode`.

#### 242 `\binoppenalty`

This internal quantity is a compatibility feature because normally we will use the inter atom spacing variables.

#### 243 `\botmark`

This is a reference to the last mark on the current page, it gives back tokens.

#### 244 `\botmarks`

This is a reference to the last mark with the given id (a number) on the current page, it gives back tokens.

#### 245 `\bottomskip`

*This is a reserved parameter.*

#### 246 `\boundary`

Boundaries are signals added to the current list. This primitive injects a user boundary with the given (integer) value. Such a boundary can be consulted at the Lua end or with `\lastboundary`.

**247 \box**

This is the box register accessor. While other registers have one property a box has many, like `\wd`, `\ht` and `\dp`. This primitive returns the box and resets the register.

**248 \boxadapt**

Adapting will recalculate the dimensions with a scale factor for the glue:

```
\setbox 0 \hbox {test test test}
\setbox 2 \hbox {\red test test test} \boxadapt 0 200
\setbox 4 \hbox {\blue test test test} \boxadapt 0 -200
\ruledhbox{\box0} \vskip-\lineheight
\ruledhbox{\box0} \vskip-\lineheight
\ruledhbox{\box0}
```

Like `\boxfreeze` and `\boxrepack` this primitive has been introduced for experimental usage, although we do use some in production code.

```
test test test
```

**249 \boxanchor**

This feature is part of an (experimental) mechanism that relates boxes. The engine just tags a box and it is up to the macro package to deal with it.

```
\setbox0\hbox anchor "01010202 {test}\tohexadecimal\boxanchor0
```

This gives: 1010202. Of course this feature is very macro specific and should not be used across macro packages without coordination. An anchor has two parts each not exceeding 0x0FFF.

**250 \boxanchors**

This feature is part of an (experimental) mechanism that relates boxes. The engine just tags a box and it is up to the macro package to deal with it.

```
\setbox0\hbox anchors "0101 "0202 {test}\tohexadecimal\boxanchors0
```

This gives: 1010202. Of course this feature is very macro specific and should not be used across macro packages without coordination. An anchor has two parts each not exceeding 0x0FFF.

**251 \boxattribute**

Every node, and therefore also every box gets the attributes set that are active at the moment of creation. Additional attributes can be set too:

```
\darkred
\setbox0\hbox attr 999 1 {whatever}
\the\boxattribute 0 \colorattribute
\the\boxattribute 0 998
\the\boxattribute 0 999
```

A macro package should make provide a way define attributes that don't clash the ones it needs itself, like, in ConT<sub>E</sub>Xt, the ones that can set a color

```
4
-2147483647
1
```

The number -2147483647 (-7FFFFFFF) indicates an unset attribute.

## 252 \boxdirection

The direction of a box defaults to l2r but can be explicitly set:

```
\setbox0\hbox direction 1 {this is a test}\textdirection1
\setbox2\hbox direction 0 {this is a test}\textdirection0
\the\boxdirection0: \box0
\the\boxdirection2: \box2
```

The \textdirection does not influence the box direction:

```
1: tset a si siht
0: this is a test
```

## 253 \boxfinalize


This is special version of \boxfreeze which we demonstrate with an example:

```
\boxlimitate 0 0 % don't recurse
\boxfreeze 2 0 % don't recurse
\boxfinalize 4 500 % scale glue multiplier by .50
\boxfinalize 6 250 % scale glue multiplier by .25
\boxfinalize 8 100 % scale glue multiplier by .10

\hpack\bgroup
\copy0\quad\copy2\quad\copy4\quad\copy6\quad\copy8
\egroup
```

where the boxes are populated with:

```
\setbox0\rule\vbox to 3cm{\hsize 2cm test\vskip10pt plus 10pt test}
\setbox2\copy0\setbox4\copy0\setbox6\copy0\setbox8\copy0
```



## 254 \boxfreeze

Glue in a box has a fixed component that will always be used and stretch and shrink that kicks in when needed. The effective value (width) of the glue is driven by some box parameters that are set

by the packaging routine. This is why we can unbox: the original value is kept. It is the backend that calculates the effective value. The `\boxfreeze` primitive can do the same: turn the flexible glue into a fixed one.

```
\setbox 0 \hbox to 6cm {\hss frost}
\setbox 2 \hbox to 6cm {\hss frost}
\boxfreeze 2 0
\ruledhbox{\unhbox 0}
\ruledhbox{\unhbox 2}
```

The second parameter to `\boxfreeze` determines recursion. We don't recurse here so just freeze the outer level:

frost

\_\_\_\_\_frost

## 255 `\boxgeometry`

A box can have an orientation, offsets and/or anchors. These are stored independently but for efficiency reasons we register if one or more of these properties is set. This primitive accesses this state; it is a bitset:

```
0x01 offset
0x02 orientation
0x04 anchor
```

## 256 `\boxinserts`

A non zero value return indicates that there are inserts in this box. This primitive is meant to be used with the balancer.

## 257 `\boxlimit`

This primitive will freeze the glue in a box but only when there is glue marked with the limit option.

## 258 `\boxlimitate`

This primitive will freeze the glue in a box. It takes two arguments, a box number and an number that when set to non-zero will recurse into nested lists.

## 259 `\boxlimitmode`

This variable controls if boxes with glue marked 'limit' will be checked and frozen.

## 260 `\boxmaxdepth`

You can limit the depth of boxes being constructed. It's one of these parameters that should be used with care because when that box is filled nested boxes can be influenced.

## 261 `\boxmigrate`

When the given box has pre migration material the value will have 0x08 set. When there is post material the 0x10 bit is set. Of course both can be set.

## 262 `\boxorientation`

The orientation field can take quite some values and is discussed in one of the low level ConT<sub>E</sub>Xt manuals. Some properties are dealt with in the T<sub>E</sub>X engine because they influence dimensions but in the end it is the backend that does the work.

## 263 `\boxrepack`

When a box is too wide or tight we can tweak it a bit with this primitive. The primitive expects a box register and a dimension, where a positive number adds and a negative subtracts from the current box width.

```
\setbox 0 \hbox {test test test}
\setbox 2 \hbox {\red test test test} \boxrepack0 +.2em
\setbox 4 \hbox {\green test test test} \boxrepack0 -.2em
\ruledhbox{\box0} \vskip-\lineheight
\ruledhbox{\box0} \vskip-\lineheight
\ruledhbox{\box0}
```

test test test

We can also use this primitive to check the natural dimensions of a box:

```
\setbox 0 \hbox spread 10pt {test test test}
\ruledhbox{\box0} (\the\boxrepack0,\the\wd0)
```

In this context only one argument is expected.

test...test...test

(0.0pt,0.0pt)

## 264 `\boxshift`

Returns or sets how much the box is shifted: up or down in horizontal mode, left or right in vertical mode.

## 265 `\boxshrink`

Returns the amount of shrink found (applied) in a box:

```
\setbox0\hbox to 4em {m m m m}
\the\boxshrink0
```

gives: 3.17871pt

## 266 `\boxsource`

This feature is part of an (experimental) mechanism that relates boxes. The engine just tags a box and it is up to the macro package to deal with it.

```
\setbox0\hbox source 123 {m m m m}
\the\boxsource0
```

This gives: 123. Of course this feature is very macro specific and should not be used across macro packages without coordination.

## 267 `\boxstretch`

Returns the amount of stretch found (applied) in a box:

```
\setbox0\hbox to 6em {m m m m}
\the\boxstretch0
```

gives: 4.76807pt

## 268 `\boxsubtype`

Returns the subtype of the given box.

```
\setbox0\hbox {test}[\the\boxsubtype0]
\setbox2\hbox container {test}[\the\boxsubtype2]
```

gives: [2] [4]. Beware that the numbers can change so best use the symbolic values that can be queried via Lua.

## 269 `\boxtarget`

This feature is part of an (experimental) mechanism that relates boxes. The engine just tags a box and it is up to the macro package to deal with it.

```
\setbox0\hbox source 123 {m m m m}
\the\boxsource0
```

This gives: 123. Of course this feature is very macro specific and should not be used across macro packages without coordination.

## 270 `\boxtotal`

Returns the total of height and depth of the given box.

## 271 `\boxvadjust`

When used as query this returns a bitset indicating the associated adjust and migration (marks and inserts) data:

```
0x1 pre adjusted
0x2 post adjusted
```

0x4 pre migrated  
 0x8 post migrated

When used as a setter it directly adds adjust data to the box and it accepts the same keywords as `\vadjust`.

## 272 `\boxxmove`

This will set the vertical offset and adapt the dimensions accordingly.

## 273 `\boxxoffset`

Returns or sets the horizontal offset of the given box.

## 274 `\boxymove`

This will set the vertical offset and adapt the dimensions accordingly.

## 275 `\boxyoffset`

Returns or sets the vertical offset of the given box.

## 276 `\brokenpenalties`

Together with `\widowpenalties` and `\clubpenalties` this one permits discriminating left- and right page (doublesided) penalties. For this one needs to also specify `\options 4` and provide penalty pairs. Where the others accept multiple pairs, this primitives expects a count value one.

## 277 `\brokenpenalty`

This penalty is added after a line that ends with a hyphen; it can help to discourage a page break (or split in a box).

## 278 `\catcode`

Every character can be put in a category, but this is typically something that the macro package manages because changes can affect behavior. Also, once passed as an argument, the catcode of a character is frozen. There are 16 different values:

|                                |    |                                  |    |
|--------------------------------|----|----------------------------------|----|
| <code>\escapecatcode</code>    | 0  | <code>\begingroupcatcode</code>  | 1  |
| <code>\endgroupcatcode</code>  | 2  | <code>\mathshiftcatcode</code>   | 3  |
| <code>\alignmentcatcode</code> | 4  | <code>\endoflinecatcode</code>   | 5  |
| <code>\parametercatcode</code> | 6  | <code>\superscriptcatcode</code> | 7  |
| <code>\subscriptcatcode</code> | 8  | <code>\ignorecatcode</code>      | 9  |
| <code>\spacecatcode</code>     | 10 | <code>\lettercatcode</code>      | 11 |
| <code>\othercatcode</code>     | 12 | <code>\activecatcode</code>      | 13 |
| <code>\commentcatcode</code>   | 14 | <code>\invalidcatcode</code>     | 15 |

The first column shows the constant that ConT<sub>E</sub>Xt provides and the name indicates the purpose. Here are two examples:

```
\catcode123=\begingroupcatcode
\catcode125=\endgroupcatcode
```

## 279 \catcodetable

The catcode table with the given index will become active.

## 280 \cccode

This is an experimental feature that can set some processing options. The character specific code is stored in the glyph node and consulted later. An example of such option is ‘ignore twin’, bit one, which we set for a few punctuation characters.

## 281 \cdef

This primitive is like \edef but in some usage scenarios is slightly more efficient because (delayed) expansion is ignored which in turn saves building a temporary token list.

```
\edef\FooA{this is foo} \meaningfull\FooA\crlf
\cdef\FooB{this is foo} \meaningfull\FooB\par
```

```
macro:this is foo
constant macro:this is foo
```

## 282 \cdefcsname

This primitive is like \edefcsname but in some usage scenarios is slightly more efficient because (delayed) expansion is ignored which in turn saves building a temporary token list.

```
\edefcsname FooA\endcsname{this is foo} \meaningasis\FooA\crlf
\cdefcsname FooB\endcsname{this is foo} \meaningasis\FooB\par
```

```
\def \FooA {this is foo}
\constant \def \FooB {this is foo}
```

## 283 \cfcode

This primitive is a companion to \efcode and sets the compression factor. It takes three values: font, character code, and factor.

## 284 \char

This appends a character with the given index in the current font.

## 285 \chardef

The following definition relates a control sequence to a specific character:

```
\chardef\copyrightsign"A9
```

However, because in a context where a number is expected, such a `\chardef` is seen as valid number, there was a time when this primitive was used to define constants without overflowing the by then limited pool of count registers. In e-TeX aware engines this was less needed, and in LuaMetaTeX we have `\integerdef` as a more natural candidate.

## 286 `\cleaders`

See `\gleaders` for an explanation.

## 287 `\clearmarks`

This primitive is an addition to the multiple marks mechanism that originates in e-TeX and reset the mark registers of the given category (a number).

## 288 `\clubpenalties`

This is an array of penalty put before the first lines in a paragraph. High values discourage (or even prevent) a lone line at the end of a page. This command expects a count value indicating the number of entries that will follow. The first entry is ends up after the first line.

## 289 `\clubpenalty`

This is the penalty put before a club line in a paragraph. High values discourage (or even prevent) a lone line at the end of a next page.

## 290 `\constant`

This prefix tags a macro (without arguments) as being constant. The main consequence is that in some cases expansion gets delayed which gives a little performance boost and less (temporary) memory usage, for instance in `\csname` like scenarios.

## 291 `\constrained`

See previous section about `\retained`.

## 292 `\copy`

This is the box register accessor that returns a copy of the box.

## 293 `\copymathatomrule`

This copies the rule bitset from the parent class (second argument) to the target class (first argument). The bitset controls the features that apply to atoms.

## 294 `\copymathparent`

This binds the given class (first argument) to another class (second argument) so that one doesn't need to define all properties.

**295 \copymathspacing**

This copies an class spacing specification to another one, so in

```
\copymathspacing 34 2
```

class 34 (a user one) get the spacing from class 2 (binary).

**296 \copysplitdiscards**

This is a variant of \splitdiscards that keep the original.

**297 \count**

This accesses a count register by index. This is kind of ‘not done’ unless you do it local and make sure that it doesn’t influence macros that you call.

```
\count4023=10
```

In standard T<sub>E</sub>X the first 10 counters are special because they get reported to the console, and **\count0** is then assumed to be the page counter.

**298 \countdef**

This primitive relates a control sequence to a count register. Compare this to the example in the previous section.

```
\countdef\MyCounter4023
\MyCounter=10
```

However, this is also ‘not done’. Instead one should use the allocator that the macro package provides.

```
\newcount\MyCounter
\MyCounter=10
```

In LuaMetaT<sub>E</sub>X we also have integers that don’t rely on registers. These are assigned by the primitive \integerdef:

```
\integerdef\MyCounterA 10
```

Or better \newinteger.

```
\newinteger\MyCounterB
\MyCounterN10
```

There is a lowlevel manual on registers.

**299 \cr**

This ends a row in an alignment. It also ends an alignment preamble.

**300 \crampeddisplaystyle**

A less spacy alternative of \displaystyle; integer representation: 4.

**301 \crampedscriptscriptstyle**

A less spacy alternative of \scriptscriptstyle; integer representation: 6.

**302 \crampedscriptstyle**

A less spacy alternative of \scriptstyle; integer representation: 4.

**303 \crampedtextstyle**

A less spacy alternative of \textstyle; integer representation: 2.

**304 \crrc**

This ends a row in an alignment when it hasn't ended yet.

**305 \csactive**

Because Lua<sub>T</sub><sub>E</sub>X (and LuaMeta<sub>T</sub><sub>E</sub>X) are Unicode engines active characters are implemented a bit differently. They don't occupy a eight bit range of characters but are stored as control sequence with a special prefix U+FFFF which never shows up in documents. The \csstring primitive injects the name of a control sequence without leading escape character, the \csactive injects the internal name of the following (either of not active) character. As we cannot display the prefix: `\csactive~` will inject the utf sequences for U+FFFF and U+007E, so here we get the bytes EFBFBF7E. Basically the next token is preceded by \string, so when you don't provide a character you are in for a surprise.

**306 \csname**

This original <sub>T</sub><sub>E</sub>X primitive starts the construction of a control sequence reference. It does a lookup and when no sequence with than name is found, it will create a hash entry and defaults its meaning to \relax.

`\csname` letters and other characters `\endcsname`

**307 \csnamestring**

This is a companion of \lastnamedcs that injects the name of the found control sequence. When used inside a csname constructor it is more efficient than repeating a token list, compare:

```
\csname\ifcsname whatever\endcsname\csnamestring\endcsname % referenced
\csname\ifcsname whatever\endcsname      whatever\endcsname % scanned
```

**308 \csstring**

This primitive returns the name of the control sequence given without the leading escape character (normally a backslash). Of course you could strip that character with a simple helper but this is more natural.

`\csstring\mymacro`

We get the name, not the meaning: `mymacro`.

### 309 `\currentgrouplevel`

The next example gives: `[1][2][3][2][1]`.

```
[\the\currentgrouplevel] \bgroup
  [\the\currentgrouplevel] \bgroup
    [\the\currentgrouplevel]
      \egroup [\the\currentgrouplevel]
\egroup [\the\currentgrouplevel]
```

### 310 `\currentgrouptype`

The next example gives: `[22][1][22][1][1][23][1][1]`.

```
[\the\currentgrouptype] \bgroup
  [\the\currentgrouptype] \begingroup
    [\the\currentgrouptype]
      \endgroup [\the\currentgrouptype]
        [\the\currentgrouptype] \beginmathgroup
          [\the\currentgrouptype]
            \endmathgroup [\the\currentgrouptype]
[\the\currentgrouptype] \egroup
```

The possible values depend in the engine and for LuaMetaTeX they are:

|   |              |    |                |    |              |    |                    |
|---|--------------|----|----------------|----|--------------|----|--------------------|
| 0 | bottomlevel  | 9  | output         | 18 | mathoperator | 27 | mathequationnumber |
| 1 | simple       | 10 | mathsubformula | 19 | mathradical  | 28 | localbox           |
| 2 | hbox         | 11 | mathstack      | 20 | mathchoice   | 29 | splitoff           |
| 3 | adjustedhbox | 12 | mathcomponent  | 21 | alsosimple   | 30 | splitkeep          |
| 4 | vbox         | 13 | discretionary  | 22 | semisimple   | 31 | preamble           |
| 5 | vtop         | 14 | insert         | 23 | mathsimple   | 32 | alignset           |
| 6 | dbbox        | 15 | vadjust        | 24 | mathfence    | 33 | finishrow          |
| 7 | align        | 16 | vcenter        | 25 | mathinline   | 34 | lua                |
| 8 | noalign      | 17 | mathfraction   | 26 | mathdisplay  |    |                    |

### 311 `\currentifbranch`

The next example gives: `[0][1][-1][1][0]`.

```
[\the\currentifbranch] \iftrue
  [\the\currentifbranch] \iffalse
    [\the\currentifbranch]
  \else
    [\the\currentifbranch]
  \fi [\the\currentifbranch]
\fi [\the\currentifbranch]
```

So when in the ‘then’ branch we get plus one and when in the ‘else’ branch we end up with a minus one.

### 312 `\currentiflevel`

The next example gives: [0] [1][2] [3] [2] [1] [0].

```
[\\the\\currentiflevel] \\iftrue
  [\\the\\currentiflevel]\\iftrue
    [\\the\\currentiflevel] \\iftrue
      [\\the\\currentiflevel]
    \\fi [\\the\\currentiflevel]
  \\fi [\\the\\currentiflevel]
\\fi [\\the\\currentiflevel]
```

### 313 `\currentifttype`

The next example gives: [-1] [25][25] [25] [25] [25] [-1].

```
[\\the\\currentifttype] \\iftrue
  [\\the\\currentifttype]\\iftrue
    [\\the\\currentifttype] \\iftrue
      [\\the\\currentifttype]
    \\fi [\\the\\currentifttype]
  \\fi [\\the\\currentifttype]
\\fi [\\the\\currentifttype]
```

The values are engine dependent:

- 0 char
- 1 cat
- 2 num
- 3 absnum
- 4 zeronum
- 5 intervalnum
- 6 float
- 7 absfloat
- 8 zerofloat
- 9 intervalfloat
- 10 dim
- 11 absdim
- 12 zerodim
- 13 intervaldim
- 14 odd
- 15 vmode
- 16 hmode
- 17 mmode
- 18 inner
- 19 void
- 20 hbox

```

21 vbox
22 tok
23 ctoken
24 x
25 true
26 false
27 chknum
28 chknumber
29 chknumexpr
30 numval
31 cmpnum
32 chkdim
33 chkdimension
34 chkdimexpr

```

### 314 \currentloopiterator

Here we show the different expanded loop variants:

```

\edef\testA{\expandedloop 1 10 1{!}}
\edef\testB{\expandedrepeat 10 {!}}
\edef\testC{\expandedendless {\ifnum\currentloopiterator>10 \quitloop\else !\fi}}
\edef\testD{\expandedendless {\ifnum#I>10 \quitloop\else !\fi}}

```

All these give the same result:

```

\def \testA {!!!!!!!!!!!!}
\def \testB {!!!!!!!!!!!!}
\def \testC {!!!!!!!!!!!!}
\def \testD {!!!!!!!!!!!!}

```

The `#I` is a shortcut to the current loop iterator; other shortcuts are `#P` for the parent iterator value and `#G` for the grand parent.

### 315 \currentloopnesting

This integer reports how many nested loops are currently active. Of course in practice the value only has meaning when you know at what outer level your nested loop started.

```

\expandedloop 1 10 1 {%
  \ifodd\currentloopiterator\else
    [\expandedloop 1 \currentloopiterator 1 {%
      \the\currentloopnesting
    }]
  \fi
}

```

Here we use the two numeric state primitives `\currentloopiterator` and `\currentloopnesting`. This results in:

```
[22] [2222] [222222] [22222222] [2222222222]
```

**316 \currentlysetmathstyle**

TODO

**317 \currentmarks**

Marks only get updated when a page is split off or part of a box using `\vsplit` gets wrapped up. This primitive gives access to the current value of a mark and takes the number of a mark class.

**318 \currentstacksize**

This is more diagnostic feature than a useful one but we show it anyway. There is some basic overhead when we enter a group:

```
\bgroup [\the\currentstacksize]
  \bgroup [\the\currentstacksize]
    \bgroup [\the\currentstacksize]
      [\the\currentstacksize] \egroup
    [\the\currentstacksize] \egroup
  [\the\currentstacksize] \egroup
```

[218] [219] [220] [220] [219] [218]

As soon as we define something or change a value, the stack gets populated by information needed for recovery after the group ends.

```
\bgroup [\the\currentstacksize]
  \scratchcounter 1
  \bgroup [\the\currentstacksize]
    \scratchdimen 1pt
    \scratchdimen 2pt
    \bgroup [\the\currentstacksize]
      \scratchcounter 2
      \scratchcounter 3
      [\the\currentstacksize] \egroup
    [\the\currentstacksize] \egroup
  [\the\currentstacksize] \egroup
```

[218] [220] [222] [223] [221] [219]

The stack also keeps some state information, for instance when a box is being built. In LuaMetaTeX that is quite a bit more than in other engines but it is compensated by more efficient save stack handling elsewhere.

```
\hbox \bgroup [\the\currentstacksize]
  \hbox \bgroup [\the\currentstacksize]
    \hbox \bgroup [\the\currentstacksize]
      [\the\currentstacksize] \egroup
    [\the\currentstacksize] \egroup
  [\the\currentstacksize] \egroup
```

[227] [237] [247] [247] [237] [227]

**319 \day**

This internal number starts out with the day that the job started.

**320 \dbox**

A `\dbox` is just a `\vbox` (baseline at the bottom) but it has the property ‘dual baseline’ which means that in some cases it will behave like a `\vtop` (baseline at the top) too. Like:

|                    |                    |                    |                       |
|--------------------|--------------------|--------------------|-----------------------|
| <code>\dbox</code> | <code>\vbox</code> |                    |                       |
| <code>\dbox</code> | <code>\vbox</code> |                    | <code>\vcenter</code> |
| <code>\dbox</code> | <code>\vbox</code> | <code>\vtop</code> | <code>\vcenter</code> |
|                    |                    | <code>\vtop</code> | <code>\vcenter</code> |
|                    |                    | <code>\vtop</code> |                       |

A `\dbox` behaves like a `\vtop` when it’s appended to a vertical list which means that the height of the first box or rule determines the (base)line correction that gets applied.

```

XXXXXXXXXXXXXXXXX
The Earth, as a habitat for animal life, is in old age
and has a fatal illness. Several, in fact. It would
be happening whether humans had ever evolved or
not. But our presence is like the effect of an old-age
patient who smokes many packs of cigarettes per
day—and we humans are the cigarettes.
XXXXXXXXXXXXXXXXX

```

`\vbox`

```

XXXXXXXXXXXXXXXXX
The Earth, as a habitat for animal life, is in old age
and has a fatal illness. Several, in fact. It would
be happening whether humans had ever evolved or
not. But our presence is like the effect of an old-age
patient who smokes many packs of cigarettes per
day—and we humans are the cigarettes.
XXXXXXXXXXXXXXXXX

```

`\vtop`

```

XXXXXXXXXXXXXXXXX
The Earth, as a habitat for animal life, is in old age
and has a fatal illness. Several, in fact. It would
be happening whether humans had ever evolved or
not. But our presence is like the effect of an old-age
patient who smokes many packs of cigarettes per
day—and we humans are the cigarettes.
XXXXXXXXXXXXXXXXX

```

`\dbox`

**321 \deadcycles**

This counter is incremented every time the output routine is entered. When `\maxdeadcycles` is reached  $\TeX$  will issue an error message, so you’d better reset its value when a page is done.

**322 \def**

This is the main definition command, as in:

```
\def\foo{I me}
```

with companions like `\gdef`, `\edef`, `\xdef`, etc. and variants like:

```
\def\foo#1{... #1...}
```

where the hash is used in the preamble and for referencing. More about that can be found in the low level manual about macros.

In the Con $\TeX$ t distribution you can find explanations about how LuaMeta $\TeX$  extends the argument parser. When defining a macro you can do this:

```
\def\foo(#1)#2{...}
```

Here the first argument between parentheses is mandatory. But the magic prefix `\tolerant` makes that limitation go away:

`\tolerant\def\foo(#1)#2{...}`

A variant is this:

`\tolerant\def\foo(#1)*(#2){...}`

Here we have two optional arguments, possibly be separated by spaces. There are more parsing options, that we just mention:

|     |  |
|-----|--|
| +   | keep the braces                            |
| -   | discard and don't count the argument       |
| /   | remove leading an trailing spaces and pars |
| =   | braces are mandate                         |
| —   | braces are mandate and kept                |
| ^   | keep leading spaces                        |
| 1-9 | an argument                                |
| 0   | discard but count the argument             |
| *   | ignore spaces                              |
| .   | ignore pars and spaces                     |
| ,   | push back space when no match              |
| :   | pick up scanning here                      |
| ;   | quit scanning                              |

### 323 `\defaultthyphenchar`

When a font is loaded its hyphen character is set to this value. It can be changed afterwards. However, in LuaMetaTeX font loading is under Lua control so these properties can be set otherwise.

### 324 `\defaultskewchar`

When a font is loaded its skew character is set to this value. It can be changed afterwards. However, in LuaMetaTeX font loading is under Lua control so these properties can be set otherwise. Also, OpenType math fonts have top anchor instead.

### 325 `\defcsname`

We now get a series of log clutter avoidance primitives. It's fine if you argue that they are not really needed, just don't use them.

```
\expandafter\def\csname MyMacro:1\endcsname{...}
\defcsname MyMacro:1\endcsname{...}
```

The fact that T<sub>E</sub>X has three (expanded and global) companions can be seen as a signal that less verbosity makes sense. It's just that macro packages use plenty of `\csname`'s.

### 326 `\deferred`

This is mostly a compatibility prefix and it can be checked at the Lua end when there is a Lua based assignment going on. It is the counterpart of `\immediate`. In the traditional engines a `\write` is

normally deferred (turned into a node) and can be handled `\immediate`, while a `\special` does the opposite.

### 327 `\delcode`

This assigns delimiter properties to an eight bit character so it has little use in an OpenType math setup. When the assigned value is hex encoded, the first byte denotes the small family, then we have two bytes for the small index, followed by three similar bytes for the large variant.

### 328 `\delimiter`

This command inserts a delimiter with the given specification. In OpenType math we use a different command so it is unlikely that this primitive is used in LuaMetaTeX. It takes a number that can best be coded hexadecimal: one byte for the class, one for the small family, two for the small index, one for the large family and two for the large index. This demonstrates that it can't handle wide fonts. Also, in OpenType math fonts the larger sizes and extensible come from the same font as the small symbol. On top of that, in LuaMetaTeX we have more classes than fit in a byte.

### 329 `\delimiterfactor`

This is one of the parameters that determines the size of a delimiter: at least this factor times the formula height divided by 1000. In OpenType math different properties and strategies are used.

### 330 `\delimitershortfall`

This is one of the parameters that determines the size of a delimiter: at least the formula height minus this parameter. In OpenType math different properties and strategies are used.

### 331 `\detokened`

The following token will be serialized into characters with category 'other'.

```
\toks0{123}
\def\foo{let's be \relax'd}
\def\oof#1{let's see #1}
\detokened\toks0
\detokened\foo
\detokened\oof
\detokened\setbox
\detokened X
```

Gives:

```
123
let's be \relax 'd
\oof
\setbox
X
```

Macros with arguments are not shown.

### 332 `\detokenize`

This e-TeX primitive turns the content of the provides list will become characters, kind of verbatim.

```
\expandafter\let\expandafter\temp\detokenize{1} \meaning\temp
\expandafter\let\expandafter\temp\detokenize{A} \meaning\temp
```

the character U+0031 1

the character U+0041 A

### 333 `\detokenized`

The following (single) token will be serialized into characters with category ‘other’.

```
\toks0{123}
\def\foo{let's be \relax'd}
\def\oof#1{let's see #1}
\detokenized\toks0
\detokenized\foo
\detokenized\oof
\detokenized\setbox
\detokenized X
```

Gives:

```
\toks 0
\foo
\oof
\setbox
X
```

It is one of these new primitives that complement others like `\detokened` and such, and they are often mostly useful in experiments of some low level magic, which made them stay.

### 334 `\dimen`

Like `\count` this is a register accessor which is described in more detail in a low level manual.

```
\dimen0=10pt
```

While TeX has some assumptions with respect to the first ten count registers (as well as the one that holds the output, normally 255), all dimension registers are treated equal. However, you need to be aware of clashes with other usage. Therefore you can best use the predefined scratch registers or define dedicate ones with the `\newdimen` macro.

### 335 `\dimendef`

This primitive is used by the `\newdimen` macro when it relates a control sequence with a specific register. Only use it when you know what you’re doing.

### 336 `\dimensiondef`

A variant of `\integerdef` is:

```
\dimensiondef\MyDimen = 1234pt
```

The properties are comparable to the ones described in the section `\integerdef`.

### 337 `\dimexperimental`

This is the most extensive of the triplet `\dimexpr`, `\dimexpression` and `\dimexperimental`. The first one is the simple e-TeX scanner, the second one adds a few more operators and the third one adds even more and uses a reverse polish notation stack internally which means that it is better with priorities and nesting. The reason for calling it experimental is that it needs testing and is less of a drop-in than the second one.

For more about this scanner we refer to the ConTeXt lowlevel manuals, especially the one about expressions..

### 338 `\dimexpr`

This primitive is similar to `\numexpr` but operates on dimensions instead. Integer quantities are interpreted as dimensions in scaled points.

```
\the\dimexpr (1pt + 2pt - 5pt) * 10 / 2 \relax
```

gives: -10.0pt. You can mix in symbolic integers and dimensions. This doesn't work:

because the engine scans for a dimension and only for an integer (or equivalent) after a `*` or `/`.

### 339 `\dimexpression`

This command is like `\numexpression` but results in a dimension instead of an integer. Where `\dimexpr` doesn't like `2 * 10pt` this expression primitive is quite happy with it.

You can get an idea what the engines sees by setting `\tracingexpressions` to a value larger than zero. It shows the expression in rpn form.

```
\dimexpression 4pt * 2 + 6pt \relax
\dimexpression 2 * 4pt + 6pt \relax
\dimexpression 4pt * 2.5 + 6pt \relax
\dimexpression 2.5 * 4pt + 6pt \relax
\numexpression 2 * 4 + 6 \relax
\numexpression (1 + 2) * (3 + 4) \relax
```

The `\relax` is mandated simply because there are keywords involved so the parser needs to know where to stop scanning. It made no sense to be more clever and introduce fuzziness (so there is no room for exposing in-depth TeX insight and expertise here). In case you wonder: the difference in performance between the e-TeX expression mechanism and the more extended variant will normally not be noticed, probably because they both use a different approach and because the e-TeX variant also has been optimized.

### 340 `\directlua`

This is the low level interface to Lua:

Gives: “Greetings from the lua end!” as expected. In Lua we have access to all kind of internals of the engine. In LuaMetaT<sub>E</sub>X the interfaces have been polished and extended compared to LuaT<sub>E</sub>X. Although many primitives and mechanisms were added to the T<sub>E</sub>X frontend, the main extension interface remains Lua. More information can be found in documents that come with ConT<sub>E</sub>Xt, in presentations and in articles.

### 341 `\discretionary`

The three snippets given with this command determine the pre, post and replace component of the injected discretionary node. The `penalty` keyword permits setting a penalty with this node. The `postword` keyword indicates that this discretionary starts a word, and `preword` ends it. With `break` the line break algorithm will prefer a pre or post component over a replace, and with `nobreak` replace will win over pre. With `class` you can set a math class that will determine spacing and such for discretionaries used in math mode.

### 342 `\discretionaryoptions`

Processing of discretionaries is controlled by this bitset:

```
0x00000000 normalword
0x00000001 preword
0x00000002 postword
0x00000010 preferbreak
0x00000020 prefernobreak
0x00000040 noitaliccorrection
0x00000080 nozeroitaliccorrection
0x00000100 standalone
0x00010000 userfirst
0x40000000 userlast
```

These can also be set on `\discretionary` using the `options` key.

### 343 `\displayindent`

The `\displaywidth`, `\displayindent` and `\prelabeledsize` parameters are set by the line break routine (but can be adapted by the user), so that mid-par display formula can adapt itself to hanging indentation and par shapes. In order to calculate these values and adapt the line break state afterwards such a display formula is assumed to occupy three lines, so basically a rather compact formula.

### 344 `\displaylimits`

By default in math display mode limits are placed on top while in inline mode they are placed like scripts, after the operator. Placement can be forced with the `\limits` and `\nolimits` modifiers (after the operator). Because there can be multiple of these in a row there is `\displaylimits` that forces the default placement, so effectively it acts here as a reset modifier.

### 345 `\displaystyle`

One of the main math styles; integer representation: 0.

**346 `\displaywidowpenalties`**

This is a math specific variant of `\widowpenalties`.

**347 `\displaywidowpenalty`**

This is a math specific variant of `\widowpenalty`.

**348 `\displaywidth`**

This parameter determines the width of the formula and normally defaults to the `\hsize` unless we are in the middle of a paragraph in which case it is compensated for hanging indentation or the par shape.

**349 `\divide`**

The `\divide` operation can be applied to integers, dimensions, float, attribute and glue quantities. There are subtle rounding differences between the divisions in expressions and `\divide`:

```
\scratchcounter 1049 \numexpr\scratchcounter / 10\relax : 105
```

```
\scratchcounter 1049 \numexpr\scratchcounter : 10\relax : 104
```

```
\scratchcounter 1049 \divide\scratchcounter by 10 : 104
```

The `:` divider in `\dimexpr` is something that we introduced in Lua<sub>T</sub><sub>E</sub>X.

**350 `\divideby`**

This is slightly more efficient variant of `\divide` that doesn't look for `by`. See previous section.

**351 `\doublehyphendemerits`**

This penalty will be added to the penalty assigned to a breakpoint that results in two lines ending with a hyphen.

**352 `\doublepenaltymode`**

When set to one this parameter signals the backend to use the alternative (left side) penalties of the pairs set on `\widowpenalties`, `\clubpenalties` and `\brokenpenalties`. For more information on this you can consult manuals (and articles) that come with ConT<sub>E</sub>Xt.

**353 `\dp`**

Returns the depth of the given box.

**354 `\dpack`**

This does what `\dbox` does but without callback overhead.

### 355 \dsplit

This is the dual baseline variant of \vsplit (see \dbox for what that means).

### 356 \dump

This finishes an (ini) run and dumps a format (basically the current state of the engine).

### 357 \edef

This is the expanded version of \def.

```

\def \foo{foo}      \meaning\foo
\def \of{\foo\foo}  \meaning\of
\edef\oof{\foo\foo} \meaning\oof

```

Because \foo is unprotected it will expand inside the body definition:

```

macro:foo
macro:\foo \foo
macro:foofoo

```

### 358 \edefcsname

This is the companion of \edef:

```

\expandafter\edef\csname MyMacro:1\endcsname{...}
\edefcsname MyMacro:1\endcsname{...}

```

### 359 \edivide

When expressions were introduced the decision was made to round the divisions which is incompatible with the way \divide works. The expression scanners in LuaMetaTeX compensates that by providing a : for integer division. The \edivide does the opposite: it rounds the way expressions do.

```

\the\dimexpr .4999pt : 2 \relax      =.24994pt
\the\dimexpr .4999pt / 2 \relax      =.24995pt
\scratchdimen.4999pt \divide \scratchdimen 2 \the\scratchdimen=.24994pt
\scratchdimen.4999pt \edivide\scratchdimen 2 \the\scratchdimen=.24995pt

\the\numexpr 1001 : 2 \relax          =500
\the\numexpr 1001 / 2 \relax          =501
\scratchcounter1001 \divide \scratchcounter 2 \the\scratchcounter=500
\scratchcounter1001 \edivide\scratchcounter 2 \the\scratchcounter=501

```

Keep in mind that with dimensions we have a fractional part so we actually rounding applies to the fraction. For that reason we also provide \rdivide.

```

0.24994pt=.24994pt
0.24995pt=.24995pt
0.24994pt=.24994pt

```

0.24995pt=.24995pt

500=500

501=501

500=500

501=501

### 360 `\edivideby`

This the by-less variant of `\edivide`.

### 361 `\efcode`

This primitive originates in pdf $\TeX$  and can be used to set the expansion factor of a glyph (characters). This primitive is obsolete because the values can be set in the font specification that gets passed via Lua to  $\TeX$ . Keep in mind that setting font properties at the  $\TeX$  end is a global operation and can therefore influence related fonts. In LuaMeta $\TeX$  the `\cf` code can be used to specify the compression factor independent from the expansion factor. The primitive takes three values: font, character code, and factor.

### 362 `\else`

This traditional primitive is part of the condition testing mechanism. When a condition matches,  $\TeX$  will continue till it sees an `\else` or `\or` or `\orelse` (to be discussed later). It will then do a fast skipping pass till it sees an `\fi`.

### 363 `\emergencyextrastretch`

This is one of the extended parbuilder parameters. You can you it so temporary increase the permitted stretch without knowing or messing with the normal value.

### 364 `\emergencyleftskip`

This is one of the extended parbuilder parameters (playground). It permits going ragged left in case of a too bad result.

### 365 `\emergencyrightskip`

This is one of the extended parbuilder parameters (playground). It permits going ragged right in case of a too bad result.

### 366 `\emergencystretch`

When set the par builder will run a third pass in order to fit the set criteria.

### 367 `\emptyparagraphmode`

An empty display math environment can add bogus nodes to the list. Although we don't use the engine's display math in Con $\TeX$ t, we do support this parameter because it permitted us to test a comparable feature in Lua $\TeX$ . In our case the value is a bitmap:

0x01 par  
0x02 dir

0x04 indentlist  
0x08 indentglue

### 368 \end

This ends a T<sub>E</sub>X run, unless of course this primitive is redefined.

### 369 \endcsname

This primitive is used in combination with \csname, \ifcsname and \begincsname where its end the scanning for the to be constructed control sequence token.

### 370 \endgroup

This is the companion of the \begingroup primitive that opens a group. See \beginsimplegroup for more info.

### 371 \endinput

The engine can be in different input modes: reading from file, reading from a token list, expanding a macro, processing something that comes back from Lua, etc. This primitive quits reading from file:

```
this is seen
\endinput
here we're already quit
```

There is a catch. This is what the above gives:

```
this is seen
```

but how about this:

```
this is seen
before \endinput after
here we're already quit
```

Here we get:

```
this is seen before after
```

Because a token list is one line, the following works okay:

```
\def\quitrun{\ifsomething \endinput \fi}
```

but in a file you'd have to do this when you quit in a conditional:

```
\ifsomething
  \expandafter \endinput
\fi
```

While the one-liner works as expected:

**`\ifsomething \endinput \fi`**

### 372 `\endlinechar`

This is an internal integer register. When set to positive value the character with that code point will be appended to the line. The current value is 13. Here is an example:

**`\endlinechar\hyphenasciicode`**

line 1

line 2

line 1-line 2-

If the character is active, the property is honored and the command kicks in. The maximum value is 127 (the maximum character code a single byte utf character can carry.)

### 373 `\endlocalcontrol`

See `\beginlocalcontrol`.

### 374 `\endmathgroup`

This primitive is the counterpart of `\beginmathgroup`.

### 375 `\endmvl`

This ends `\beginmvl`.

### 376 `\endsimplegroup`

This one ends a simple group, see `\beginsimplegroup` for an explanation about grouping primitives.

### 377 `\enforced`

The engine can be set up to prevent overloading of primitives and macros defined as `\permanent` or `\immutable`. However, a macro package might want to get around this in controlled situations, which is why we have a `\enforced` prefix. This prefix is interpreted differently in so called ‘ini’ mode when macro definitions can be dumped in the format. Internally they get an `always` flag as indicator that in these places an overload is possible.

**`\permanent\def\foo{original}`**

**`\def\oof { \def\foo{fails} }`**

**`\def\oof{ \enforced\def\foo{succeeds} }`**

Of course this only has an effect when overload protection is enabled.

### 378 `\eofinput`

This is a variant on `\input` that takes a token list as first argument. That list is expanded when the file ends. It has companion primitives `\atendoffile` (single token) and `\atendoffiled` (multiple tokens).

**379 `\eqno`**

This primitive stores the (typeset) content (presumably a number) and when the display formula is wrapped that number will end up right of the formula.

**380 `\errhelp`**

This is additional help information to `\errmessage` that triggers an error and shows a message.

**381 `\errmessage`**

This primitive expects a token list and shows its expansion on the console and/or in the log file, depending on how  $\text{\TeX}$  is configured. After that it will enter the error state and either goes on or waits for input, again depending on how  $\text{\TeX}$  is configured. For the record: we don't use this primitive in  $\text{\ConTeXt}$ .

**382 `\errorcontextlines`**

This parameter determines the number on lines shown when an error is triggered.

**383 `\errorstopmode`**

This directive stops at every opportunity to interact. In  $\text{\ConTeXt}$  we overload the actions in a callback and quit the run because we can assume that a successful outcome is unlikely.

**384 `\escapechar`**

This internal integer has the code point of the character that get prepended to a control sequence when it is serialized (for instance in tracing or messages).

**385 `\etexexprmode`**

When set to a positive value the `:` and `;` operators are not interpreted. In  $\text{\ConTeXt}$  we keep this value zero! This flag was added in 2024 for  $\text{\LaTeX}$  where in places `;` is used as signal to end an expression instead of `\relax`). Because one never knows what users expect this flag disables both.

**386 `\etoks`**

This assigns an expanded token list to a token register:

```
\def\temp{less stuff}
\etoks\scratchtoks{a bit \temp}
```

The original value of the register is lost.

**387 `\etoksapp`**

A variant of `\toksapp` is the following: it expands the to be appended content.

```
\def\temp{more stuff}
\etoksapp\scratchtoks{some \temp}
```

### 388 \etokspre

A variant of \tokspre is the following: it expands the to be prepended content.

```
\def\temp{less stuff}
\etokspre\scratchtoks{a bit \temp}
```

### 389 \eufactor

When we introduced the es (2.5cm) and ts (2.5mm) units as metric variants of the in we also added the eu factor. One eu equals one tenth of a es times the \eufactor. The ts is a convenient offset in test files, the es a convenient ones for layouts and image dimensions and the eu permits definitions that scale nicely without the need for dimensions. They also were a prelude to what later became possible with \associateunit.

### 390 \everybeforepar

This token register is expanded before a paragraph is triggered. The reason for triggering is available in \lastpartrigger.

### 391 \everycr

This token list gets expanded when a row ends in an alignment. Normally it will use \noalign as wrapper

```
{\everycr{\noalign{H}} \halign{#\cr test\cr test\cr}}
{\everycr{\noalign{V}} \hsize 4cm \valign{#\cr test\cr test\cr}}
```

Watch how the \cr ending the preamble also get this treatment:

H  
test

H  
test

H  
Vtest                      Vtest                      V

### 392 \everydisplay

This token list gets expanded every time we enter display mode. It is a companion of \everymath.

### 393 \everyeof

The content of this token list is injected when a file ends but it can only be used reliably when one is really sure that no other file is loaded in the process. So in the end it is of no real use in a more complex macro package.

**394 \everyhbox**

This token list behaves similar to `\everyvbox` so look there for an explanation.

**395 \everyjob**

This token list register is injected at the start of a job, or more precisely, just before the main control loop starts.

**396 \everymath**

Often math needs to be set up independent from the running text and this token list can be used to do that. There is also `\everydisplay`.

**397 \everymathatom**

When a math atom is seen this tokenlist is expanded before content is processed inside the atom body. It is basically a math companion for `\everyhbox` and friends and it is therefore probably just as useless. The next example shows how it works:

```
\everymathatom
{\begingroup
 \scratchcounter\lastatomclass
 \everymathatom{}}%
 \mathghost{\hbox to 0pt yoffset -lex{\smallinfofont \setstrut\strut \the
 \scratchcounter\hss}}}%
 \endgroup}
```

```
$ a = \mathatom class 4 {b} + \mathatom class 5 {c} $
```

We get a formula with open- and close atom spacing applied to *b* and *c*:

$$a = b + c$$

This example shows bit of all: we want the number to be invisible to the math machinery so we ghost it. So, we need to make sure we don't get recursion due to nested injection and expansion of `\everymathatom` and of course we need to store the number. The `\lastatomclass` state variable is only meaningful inside an explicit atom wrapper like `\mathatom` and `\mathatom`.

**398 \everypar**

When a paragraph starts this tokenlist is expanded before content is processed.

**399 \everyparbegin**

This token list is inserted *before* `\everypar` and likewise it's not reset.

**400 \everyparend**

This token lists is injected at the end of a paragraph but before collected end of group tokens. This register is not reset afterwards.

#### 401 `\everytab`

This token list gets expanded every time we start a table cell in `\halign` or `\valign`.

#### 402 `\everyvbox`

This token list gets expanded every time we start a vertical box. Like `\everyhbox` this is not that useful unless you are certain that there are no nested boxes that don't need this treatment. Of course you can wipe this register in this expansion, like:

```
\everyvbox{\kern10pt\everyvbox{}}
```

#### 403 `\exapostrophechar`

This parameter is like `\exhyphenchar` marks a character code as being an explicit apostrophe. This feature related to the `node.direct.collapsing` function that turns replaces some sequences that relate to traditional T<sub>E</sub>X usage: hyphens, en-dashes (U+2013), em-dashes (U+2014) and apostrophes (U+2019). For this to kick in, the font's text control option must enable it and hyphenation mode must have the replace apostrophe bit set.

#### 404 `\exceptionpenalty`

In exceptions we can indicate a penalty by `[digit]` in which case a penalty is injected set by this primitive, multiplied by the digit.

#### 405 `\exhyphenchar`

The character that is used as pre component of the related discretionary.

#### 406 `\exhyphenpenalty`

The penalty injected after `-` or `\-` unless `\hyphenationmode` is set to force the dedicated penalties.

#### 407 `\expand`

Beware, this is not a prefix but a directive to ignore the protected characters of the following macro.

```
\protected \def \testa{\the\scratchcounter}
\edef\testb{\testa}
\edef\testc{\expand\testa}
```

The meaning of the three macros is:

protected macro:\the \scratchcounter

macro:\testa

macro:123

#### 408 `\expandactive`

This a bit of an outlier and mostly there for completeness.

```

\meaningasis~
\edef\foo{~}          \meaningasis\foo
\edef\foo{\expandactive~} \meaningasis\foo

```

There seems to be no difference but the real meaning of the first `\foo` is ‘active character 126’ while the second `\foo` ‘protected call ’ is.

```

\global \permanent \protected \def ~ {\nobreakspace }
\def \foo {~}
\def \foo {~}

```

Of course the definition of the active tilde is ConT<sub>E</sub>Xt specific and situation dependent.

#### 409 \expandafter

This original T<sub>E</sub>X primitive stores the next token, does a one level expansion of what follows it, which actually can be an not expandable token, and reinjects the stored token in the input. Like:

```
\expandafter\let\csname my weird macro name\endcsname{m w m n}
```

Without `\expandafter` the `\csname` primitive would have been let to the left brace (effectively then a begin group). Actually in this particular case the control sequence with the weird name is injected and when it didn’t yet exist it will get the meaning `\relax` so we sort of have two assignments in a row then.

#### 410 \expandafterpars

Here is another gobbler: the next token is reinjected after following spaces and par tokens have been read. So:

```

[\expandafterpars 1 2]
[\expandafterpars 3
4]
[\expandafterpars 5
6]

```

gives us: [12] [34] [56], because empty lines are like `\par` and therefore ignored.

#### 411 \expandafterspaces

This is a gobbler: the next token is reinjected after following spaces have been read. Here is a simple example:

```

[\expandafterspaces 1 2]
[\expandafterspaces 3
4]
[\expandafterspaces 5
6]

```

We get this typeset: [12] [34] [5

6], because a newline normally is configured to be a space (and leading spaces in a line are normally being ignored anyway).

## 412 `\expandcstoken`

The rationale behind this primitive is that when we `\let` a single token like a character it is hard to compare that with something similar, stored in a macro. This primitive pushes back a single token alias created by `\let` into the input.

```
\let\tempA + \meaning\tempA

\let\tempB X \meaning\tempB \crlf
\let\tempC $ \meaning\tempC \par

\edef\temp      {\tempA} \doifelse{\temp}{+}{Y}{N} \meaning\temp \crlf
\edef\temp      {\tempB} \doifelse{\temp}{X}{Y}{N} \meaning\temp \crlf
\edef\temp      {\tempC} \doifelse{\temp}{X}{Y}{N} \meaning\temp \par

\edef\temp{\expandcstoken\tempA} \doifelse{\temp}{+}{Y}{N} \meaning\temp \crlf
\edef\temp{\expandcstoken\tempB} \doifelse{\temp}{X}{Y}{N} \meaning\temp \crlf
\edef\temp{\expandcstoken\tempC} \doifelse{\temp}{$}{Y}{N} \meaning\temp \par

\doifelse{\expandcstoken\tempA}{+}{Y}{N}
\doifelse{\expandcstoken\tempB}{X}{Y}{N}
\doifelse{\expandcstoken\tempC}{$}{Y}{N} \par
```

The meaning of the `\let` macros shows that we have a shortcut to a character with (in this case) catcode letter, other (here ‘other character’ gets abbreviated to ‘character’), math shift etc.

the character U+002B ‘plus sign’

the letter U+0058 X

math shift character U+0024 ‘dollar sign’

N macro:\tempA

N macro:\tempB

N macro:\tempC

Y macro:+

Y macro:X

Y macro:\$

Y Y Y

Here we use the ConT<sub>E</sub>Xt macro `\doifelse` which can be implemented in different ways, but the only property relevant to the user is that the expanded content of the two arguments is compared.

## 413 `\expanded`

This primitive complements the two expansion related primitives mentioned in the previous two sections. This time the content will be expanded and then pushed back into the input. Protected macros will not be expanded, so you can use this primitive to expand the arguments in a call.

```

\def\A{!}
\def\B#1{\string#1} \B{\A}
\def\B#1{\string#1} \expanded{\noexpand\B{\A}}
\protected\def\B#1{\string#1} \B{\A}

\A
!
\A

```

#### 414 \expandedafter

The following two lines are equivalent:

```

\def\foo{123}
\expandafter[\expandafter[\expandafter\secondofthreearguments\foo]]
\expandedafter{[[\secondofthreearguments]\foo]]

```

In ConT<sub>E</sub>Xt MkIV the number of times that one has multiple `\expandafters` is much larger than in ConT<sub>E</sub>Xt LMTX thanks to some of the new features in LuaMetaT<sub>E</sub>X, and this primitive is not really used yet in the core code.

```

[[2]]
[[2]]

```

#### 415 \expandeddetokenize

This is a companion to `\detokenize` that expands its argument:

```

\def\foo{12#H3}
\def\oof{\foo}
\detokenize      {\foo} \detokenize      {\oof}
\expandeddetokenize{\foo} \expandeddetokenize{\oof}
\edef\ofo{\expandeddetokenize{\foo}} \meaningless\ofo
\edef\ofo{\expandeddetokenize{\oof}} \meaningless\ofo

```

This is a bit more convenient than

```

\detokenize \expandafter {\expanded {\foo}}

```

kind of solutions. We get:

```

\foo \oof
12#3 12#3
12#3
12#3

```

#### 416 \expandedendless

This one loops forever but because the loop counter is not set you need to find a way to quit it.

## 417 \expandedloop

This variant of the previously introduced `\localcontrolledloop` doesn't enter a local branch but immediately does its work. This means that it can be used inside an expansion context like `\edef`.

```
\edef\whatever
  {\expandedloop 1 10 1
   {\scratchcounter=\the\currentloopiterator\relax}}
```

```
\meaningasis\whatever
```

```
\def \whatever {\scratchcounter =1\relax \scratchcounter =2\relax \scratchcounter =3\relax \scratchcounter
=4\relax \scratchcounter =5\relax \scratchcounter =6\relax \scratchcounter =7\relax \scratchcounter =8\relax
\scratchcounter =9\relax \scratchcounter =10\relax }
```

## 418 \expandedrepeat

This one takes one instead of three arguments which is sometimes more convenient.

## 419 \expandparameter

This primitive is a predecessor of `\parameterdef` so we stick to a simple example.

```
\def\foo#1#2%
  {\integerdef\MyIndexOne\parameterindex\plusone % 1
   \integerdef\MyIndexTwo\parameterindex\plustwo % 2
   \oof{P}\oof{Q}\oof{R}\norelax}

\def\oof#1%
  {<1:\expandparameter\MyIndexOne><1:\expandparameter\MyIndexOne>%
   #1%
   <2:\expandparameter\MyIndexTwo><2:\expandparameter\MyIndexTwo>}

\foo{A}{B}
```

In principle the whole parameter stack can be accessed but often one never knows if a specific macro is called nested. The original idea behind this primitive was tracing but it can also be used to avoid passing parameters along a chain of calls.

```
<1:A><1:A>P<2:B><2:B><1:A><1:A>Q<2:B><2:B><1:A><1:A>R<2:B><2:B>
```

## 420 \expandtoken

This primitive creates a token with a specific combination of catcode and character code. Because it assumes some knowledge of  $\mathrm{T}_{\mathrm{E}}\mathrm{X}$  we can show it using some `\expandafter` magic:

```
\expandafter\let\expandafter\temp\expandtoken 11 `X \meaning\temp
\expandafter\let\expandafter\temp\expandtoken 12 `X \meaning\temp
```

The meanings are:

the letter U+0058 X

the character U+0058 X

Using other catcodes is possible but the results of injecting them into the input directly (or here by injecting `\temp`) can be unexpected because of what T<sub>E</sub>X expects. You can get messages you normally won't get, for instance about unexpected alignment interference, which is a side effect of T<sub>E</sub>X using some catcode/character combinations as signals and there is no reason to change those internals. That said:

```
\xdef\tempA{\expandtoken 9 `X} \meaning\tempA
\xdef\tempB{\expandtoken 10 `X} \meaning\tempB
\xdef\tempC{\expandtoken 11 `X} \meaning\tempC
\xdef\tempD{\expandtoken 12 `X} \meaning\tempD
```

are all valid and from the meaning you cannot really deduce what's in there:

```
macro:X
macro:X
macro:X
macro:X
```

But you can be assured that:

```
[AB: \ifx\tempA\tempB Y\else N\fi]
[AC: \ifx\tempA\tempC Y\else N\fi]
[AD: \ifx\tempA\tempD Y\else N\fi]
[BC: \ifx\tempB\tempC Y\else N\fi]
[BD: \ifx\tempB\tempD Y\else N\fi]
[CD: \ifx\tempC\tempD Y\else N\fi]
```

makes clear that they're different: [AB: N] [AC: N] [AD: N] [BC: N] [BD: N] [CD: N], and in case you wonder, the characters with catcode 10 are spaces, while those with code 9 are ignored.

## 421 \expandtoks

This is a more efficient equivalent of `\the` applied to a token register, so:

```
\scratchtoks{just some tokens}
\edef\TestA{[\the \scratchtoks]}
\edef\TestB{[\expandtoks\scratchtoks]}
[\the \scratchtoks] [\TestA] \meaning\TestA
[\expandtoks\scratchtoks] [\TestB] \meaning\TestB
```

does the expected:

```
[just some tokens] [[just some tokens]] macro:[just some tokens]
[just some tokens] [[just some tokens]] macro:[just some tokens]
```

The `\expandtoken` primitive avoid a copy into the input when there is no need for it.

## 422 \explicitdiscretionary

This is the verbose alias for one of T<sub>E</sub>X's single character control sequences: `\-`.

**423 \explicitthyphenpenalty**

The penalty injected after an automatic discretionary `\-`, when `\hyphenationmode` enables this.

**424 \explicititaliccorrection**

This is the verbose alias for one of  $\text{T}_{\text{E}}\text{X}$ 's single character control sequences: `\/`. Italic correction is a character property specific to  $\text{T}_{\text{E}}\text{X}$  and the concept is not present in modern font technologies. There is a callback that hooks into this command so that a macro package can provide its own solution to this (or alternatively it can assign values to the italic correction field).

**425 \explicitSPACE**

This is the verbose alias for one of  $\text{T}_{\text{E}}\text{X}$ 's single character control sequences: `\` . A space is inserted with properties according the space related variables. There is look-back involved in order to deal with space factors.

When `\nospaces` is set to 1 no spaces are inserted, when its value is 2 a zero space is inserted.

**426 \fam**

In a numeric context it returns the current family number, otherwise it sets the given family. The number of families in a traditional engine is 16, in  $\text{LuaT}_{\text{E}}\text{X}$  it is 256 and in  $\text{LuaMetaT}_{\text{E}}\text{X}$  we have at most 64 families. A future version can lower that number when we need more classes.

**427 \fi**

This traditional primitive is part of the condition testing mechanism and ends a test. So, we have:

```
\ifsomething ... \else ... \fi
\ifsomething ... \or ... \or ... \else ... \fi
\ifsomething ... \orelse \ifsomething ... \else ... \fi
\ifsomething ... \or ... \orelse \ifsomething ... \else ... \fi
```

The `\orelse` is new in  $\text{LuaMetaT}_{\text{E}}\text{X}$  and a continuation like we find in other programming languages (see later section).

**428 \finalhyphendemerits**

This penalty will be added to the penalty assigned to a breakpoint when that break results in a pre-last line ending with a hyphen.

**429 \firstmark**

This is a reference to the first mark on the (split off) page, it gives back tokens.

**430 \firstmarks**

This is a reference to the first mark with the given id (a number) on the (split off) page, it gives back tokens.

### 431 `\firstvalidlanguage`

Language id's start at zero, which makes it the first valid language. You can set this parameter to indicate the first language id that is actually a language. The current value is 1, so lower values will not trigger hyphenation.

### 432 `\fitnessclasses`

We can have more fitness classes than traditional  $\text{\TeX}$  that has 'very loose', 'loose', 'decent' and 'tight'. In  $\text{\ConTeXt}$  we have 'veryloose', 'loose', 'almostloose', 'barelyloose', 'decent', 'barelytight', 'almost-tight', 'tight' and 'verytight'. Although we can go up to 31 this is already more than enough. The default is the same as in regular  $\text{\TeX}$ .

The `\fitnessclasses` can be used to set the criteria and like other specification primitives (like `\par-shape` and `\widowpenalties`, it expects a count. With `\adjacentdemerits` one can set the demerits that are added depending on the distance between classes (in traditional  $\text{\TeX}$  that is `adjdemerits` for all distances larger than one. With the `double` option the demerits come in pairs because we can go up or down in the list of fitness classes.

### 433 `\float`

In addition to integers and dimensions, which are fixed 16.16 integer floats we also have 'native' floats, based on 32 bit posit unums.

```
\float0 = 123.456           \the\float0
\float2 = 123.456           \the\float0
\advance \float0 by 123.456 \the\float0
\advance \float0 by \float2 \the\float0
\divideby\float0 3          \the\float0
```

They come with the same kind of support as the other numeric data types:

```
123.456000328
123.456000328
246.912000656
370.368003845
123.456001282
```

We leave the subtle differences between floats and dimensions to the user to investigate:

```
\dimen00 = 123.456pt        \the\dimen0
\dimen02 = 123.456pt        \the\dimen0
\advance \dimen0 by 123.456pt \the\dimen0
\advance \dimen0 by \dimen2  \the\dimen0
\divideby\dimen0 3          \the\dimen0
```

The nature of posits is that they are more accurate around zero (or smaller numbers in general).

```
123.456pt
123.456pt
246.91199pt
```

370.36798pt  
123.456pt

This also works:

```
\float0=123.456e4
\float2=123.456    \multiply\float2 by 10000
\the\float0
\the\float2
```

The values are (as expected) the same:

1234560  
1234560

#### 434 \floatdef

This primitive defines a symbolic (macro) alias to a float register, just like \countdef and friends do.

#### 435 \floatexpr

This is the companion of \numexpr, \dimexpr etc.

```
\scratchcounter 200
\the    \floatexpr 123.456/456.123    \relax
\the    \floatexpr 1.2*\scratchcounter \relax
\the    \floatexpr \scratchcounter/3   \relax
\number\floatexpr \scratchcounter/3   \relax
```

Watch the difference between \the and \number:

0.270663833  
240  
66.666666985  
67

#### 436 \floatingpenalty

When an insertion is split (across pages) this one is added to to accumulated \insertpenalties. In LuaMetaTeX this penalty can be stored per insertion class.

#### 437 \flushmarks

This primitive is an addition to the multiple marks mechanism that originates in e-TeX and inserts a reset signal for the mark given category that will perform a clear operation (like \clearmarks which operates immediately).

#### 438 \flushmvl

This returns a vertical box with the content of the accumulated mvl list (see \beginmvl).

**439 \font**

This primitive is either a symbolic reference to the current font or in the perspective of an assignment is used to trigger a font definitions with a given name (cs) and specification. In LuaMetaTeX the assignment will trigger a callback that then handles the definition; in addition to the filename an optional size specifier is checked (at or scaled).

In LuaMetaTeX *all* font loading is delegated to Lua, and there is no loading code built in the engine. Also, instead of \font in ConTeXt one uses dedicated and more advanced font definition commands.

**440 \fontcharba**

Fetches the bottom anchor of a character in the given font, so:

results in: 1.8275pt. However, this anchor is only available when it is set and it is not part of OpenType; it is something that ConTeXt provides for math fonts.

**441 \fontchardp**

Fetches the depth of a character in the given font, so:

results in: 2.22168pt.

**442 \fontcharht**

Fetches the width of a character in the given font, so:

results in: 5.33203pt.

**443 \fontcharic**

Fetches the italic correction of a character in the given font, but because it is not an OpenType property it is unlikely to return something useful. Although math fonts have such a property in ConTeXt we deal with it differently.

**444 \fontcharta**

Fetches the top anchor of a character in the given font, so:

results in: 1.8275pt. This is a specific property of math characters because in text mark anchoring is driven by a feature.

**445 \fontcharwd**

Fetches the width of a character in the given font, so:

results in: 6.40137pt.

**446 \fontdimen**

A traditional TeX font has a couple of font specific dimensions, we only mention the seven that come with text fonts:

1. The slant (slope) is an indication that we have an italic shape. The value divided by 65.536 is a fraction that can be compared with for instance the slanted operator in MetaPost. It is used for positioning accents, so actually not limited to oblique fonts (just like italic correction can be a property of any character). It is not relevant in the perspective of OpenType fonts where we have glyph specific top and bottom anchors.
2. Unless is it overloaded by `\spaceskip` this determines the space between words (or actually anything separated by a space).
3. This is the stretch component of `\fontdimen 2(space)`.
4. This is the shrink component of `\fontdimen 2(space)`.
5. The so called ex-height is normally the height of the ‘x’ and is also accessible as em unit.
6. The so called em-width or in T<sub>E</sub>X speak quad width is about the with of an ‘M’ but in many fonts just matches the font size. It is also accessible as em unit.
7. This is a very T<sub>E</sub>X specific property also known as extra space. It gets *added* to the regular space after punctuation when `\spacefactor` is 2000 or more. It can be overloaded by `\xspaceskip`.

This primitive expects a a number and a font identifier. Setting a font dimension is a global operation as it directly pushes the value in the font resource.

#### 447 `\fontid`

Returns the (internal) number associated with the given font:

```
{\bf \xdef\MyFontA{\the\fontid\font}}
{\sl \xdef\MyFontB{\setfontid\the\fontid\font}}
```

with:

```
test {\setfontid\MyFontA test} test {\MyFontB test} test
```

gives: test **test** test *test* test.

#### 448 `\fontidentifier`

This one is just there for completeness: it reports the string used to identify a font when logging. Compare:

```
\fontname\font      DejaVuSerif at 10.0pt
\fontidentifier\font <1: DejaVuSerif @ 10.0pt>
\the\fontid\font    1
```

#### 449 `\fontmathcontrol`

The `\fontmathcontrol` parameter controls how the engine deals with specific font related properties and possibilities. It is set at the T<sub>E</sub>X end. It makes it possible to fine tune behavior in this mixed traditional and not perfect OpenType math font arena. One can also set this bitset when initializing (loading) the font (at the Lua end) and the value set there is available in `\fontmathcontrol`. The bits set in the font win over those in `\fontmathcontrol`. There are a few cases where we set these options in the (so called) goodie files. For instance we ignore font kerns in Libertinus, Antykwa and some more.

```
modern      0x0
pagella     0x0
```

```
antykwa    0x37EF3FF
libertinus 0x37EF3FF
```

#### 450 \fontname

Depending on how the font subsystem is implemented this gives some information about the used font:

```
{\tf \fontname\font}
{\bf \fontname\font}
{\sl \fontname\font}
```

DejaVuSerif at 10.0pt

**DejaVuSerif-Bold at 10.0pt**

*DejaVuSerif-Italic at 10.0pt*

#### 451 \fontspecdef

This primitive creates a reference to a specification that when triggered will change multiple parameters in one go.

```
\fontspecdef\MyFontSpec
  \fontid\font
  scale 1200
  xscale 1100
  yscale 800
  weight 200
  slant 500
\relax
```

is equivalent to:

```
\fontspecdef\MyFontSpec
  \fontid\font
  all 1200 1100 800 200 500
\relax
```

while

```
\fontspecdef\MyFontSpec
  \fontid\font
  all \glyphscale \glyphxscale \glyphyscale \glyphslant \glyphweight
\relax
```

is the same as

```
\fontspecdef\MyFontSpec
  \fontid\font
\relax
```

The engine adapts itself to these glyph parameters but when you access certain quantities you have to make sure that you use the scaled ones. The same is true at the Lua end. This is somewhat fundamental

in the sense that when one uses these sort of dynamic features one also need to keep an eye on code that uses font specific dimensions.

#### 452 `\fontspecid`

Internally a font reference is a number and this primitive returns the number of the font bound to the specification.

#### 453 `\fontspecifiedname`

Depending on how the font subsystem is implemented this gives some information about the (original) definition of the used font:

```
{\tf \fontspecifiedname\font}
{\bf \fontspecifiedname\font}
{\sl \fontspecifiedname\font}
```

Serif sa 1

**SerifBold sa 1**

*SerifSlanted sa 1*

#### 454 `\fontspecifiedsize`

Depending on how the font subsystem is implemented this gives some information about the (original) size of the used font:

```
{\tf \the\fontspecifiedsize\font : \the\glyphscale}
{\bfa \the\fontspecifiedsize\font : \the\glyphscale}
{\slx \the\fontspecifiedsize\font : \the\glyphscale}
```

Depending on how the font system is setup, this is not the real value that is used in the text because we can use for instance `\glyphscale`. So the next lines depend on what font mode this document is typeset.

10.0pt: 1000

**10.0pt: 1200**

*10.0pt: 800*

#### 455 `\fontspecscale`

This returns the scale factor of a fontspec where as usual 1000 means scaling by 1.

#### 456 `\fontspecslant`

This returns the slant factor of a font specification, usually between zero and 1000 with 1000 being maximum slant.

#### 457 `\fontspecweight`

This returns the weight of the font specification. Reasonable values are between zero and 500.

**458 \fontspecxscale**

This returns the scale factor of a font specification where as usual 1000 means scaling by 1.

**459 \fontspecyscale**

This returns the scale factor of a font specification where as usual 1000 means scaling by 1.

**460 \fonttextcontrol**

This returns the text control flags that are set on the given font, here 0x208. Bits that can be set are:

```
0x01 collapsehyphens
0x02 baseligaturing
0x04 basekerning
0x08 noneprotected
0x10 hasitalics
0x20 autoitalics
0x40 replaceapostrophe
```

**461 \forcedleftcorrection**

This is a callback driven left correction signal similar to italic corrections.

**462 \forcedrightcorrection**

This is a callback driven right correction signal similar to italic corrections.

**463 \formatname**

It is in the name: cont-en, but we cheat here by only showing the filename and not the full path, which in a ConT<sub>E</sub>Xt setup can span more than a line in this paragraph.

**464 \frozen**

You can define a macro as being frozen:

```
\frozen\def\MyMacro{...}
```

When you redefine this macro you get an error:

```
! You can't redefine a frozen macro.
```

This is a prefix like \global and it can be combined with other prefixes.<sup>7</sup>

**465 \futurecsname**

In order to make the repertoire of def, let and futurelet primitives complete we also have:

<sup>7</sup> The \outer and \long prefixes are no-ops in LuaMetaT<sub>E</sub>X and LuaT<sub>E</sub>X can be configured to ignore them.

```
\futurecsname MyMacro:1\endcsname\MyAction
```

#### 466 \futuredef

We elaborate on the example of using \futurelet in the previous section. Compare that one with the next:

```
\def\MySpecialToken{[]
\def\DoWhatever{\ifx\NextToken\MySpecialToken YES\else NOP\fi : }
\futurelet\NextToken\DoWhatever [A]\crlf
\futurelet\NextToken\DoWhatever (A)\par
```

This time we get:

NOP: [A]

NOP: (A)

It is for that reason that we now also have \futuredef:

```
\def\MySpecialToken{[]
\def\DoWhatever{\ifx\NextToken\MySpecialToken YES\else NOP\fi : }
\futuredef\NextToken\DoWhatever [A]\crlf
\futuredef\NextToken\DoWhatever (A)\par
```

So we're back to what we want:

YES: [A]

NOP: (A)

#### 467 \futureexpand

This primitive can be used as an alternative to a \futurelet approach, which is where the name comes from.<sup>8</sup>

```
\def\variantone<#1>{(#1)}
\def\varianttwo#1{[#1]}
\futureexpand<\variantone\varianttwo<one>
\futureexpand<\variantone\varianttwo{two}
```

So, the next token determines which of the two variants is taken:

(one) [two]

Because we look ahead there is some magic involved: spaces are ignored but when we have no match they are pushed back into the input. The next variant demonstrates this:

```
\def\variantone<#1>{(#1)}
\def\varianttwo{}
\def\temp{\futureexpand<\variantone\varianttwo}
[ \temp <one>]
```

<sup>8</sup> In the engine primitives that have similar behavior are grouped in commands that are then dealt with together, code wise.

```
[\temp {two}]
[\expandafter\temp\space <one>]
[\expandafter\temp\space {two}]
```

This gives us:

```
[(one)] [two] [(one)] [ two]
```

#### 468 \futureexpandis

We assume that the previous section is read. This variant will not push back spaces, which permits a consistent approach i.e. the user can assume that macro always gobbles the spaces.

```
\def\variantone<#1>{(#1)}
\def\varianttwo{}
\def\temp{\futureexpandis<\variantone\varianttwo}
[\temp <one>]
[\temp {two}]
[\expandafter\temp\space <one>]
[\expandafter\temp\space {two}]
```

So, here no spaces are pushed back. This is in the name of this primitive means ‘ignore spaces’, but having that added to the name would have made the primitive even more verbose (after all, we also don’t have \expandeddef but \edef and no \globalexpandeddef but \xdef.

```
[(one)] [two] [(one)] [two]
```

#### 469 \futureexpandisap

This primitive is like the one in the previous section but also ignores par tokens, so isap means ‘ignore spaces and paragraphs’.

#### 470 \futurelet

The original  $\text{\TeX}$  primitive \futurelet can be used to create an alias to a next token, push it back into the input and then expand a given token.

```
\let\MySpecialTokenL[
\let\MySpecialTokenR] % nicer for checker
\def\DoWhatever{\ifx\NextToken\MySpecialTokenL YES\else NOP\fi : }
\futurelet\NextToken\DoWhatever [A]\crlf
\futurelet\NextToken\DoWhatever (A)\par
```

This is typically the kind of primitive that most users will never use because it expects a sane follow up handler (here \DoWhatever) and therefore is related to user interfacing.

```
YES: [A]
```

```
NOP: (A)
```

#### 471 \gdef

This is the global companion of \def.

## 472 `\gdefcsname`

As with standard  $\TeX$  we also define global ones:

```

\expandafter\gdef\csname MyMacro:1\endcsname{...}
\gdefcsname MyMacro:1\endcsname{...}

```

## 473 `\givenmathstyle`

This primitive expects a math style and returns it when valid or otherwise issues an error.

## 474 `\gleaders`

Leaders are glue with special property: a box, rule of (in  $\text{LuaMeta}\TeX$ ) glyph, like:

```

x  MMMMMMMMMMMMMMMMMMMMMMMMMMMMMMMMMMMMMMMMMMMMMMMMMMMMMMMMMMMMMMMMMMMMMMMMMMMMMMMMMMMMMMMx
xx MMMMMMMMMMMMMMMMMMMMMMMMMMMMMMMMMMMMMMMMMMMMMMMMMMMMMMMMMMMMMMMMMMMMMMMMMMMMMMMMMMMMM  xx

xMMMMMMMMMMMMMMMMMMMMMMMMMMMMMMMMMMMMMMMMMMMMMMMMMMMMMMMMMMMMMMMMMMMMMMMMMMMMMMMMMMMMMx
xx MMMMMMMMMMMMMMMMMMMMMMMMMMMMMMMMMMMMMMMMMMMMMMMMMMMMMMMMMMMMMMMMMMMMMMMMMMMMMMMMMMMMM  xx

xMMMMMMMMMMMMMMMMMMMMMMMMMMMMMMMMMMMMMMMMMMMMMMMMMMMMMMMMMMMMMMMMMMMMMMMMMMMMMMMMMMMMMx
xxMMMMMMMMMMMMMMMMMMMMMMMMMMMMMMMMMMMMMMMMMMMMMMMMMMMMMMMMMMMMMMMMMMMMMMMMMMMMMMMMMMMMxx

xMMMMMMMMMMMMMMMMMMMMMMMMMMMMMMMMMMMMMMMMMMMMMMMMMMMMMMMMMMMMMMMMMMMMMMMMMMMMMMMMMMMMMx
xx MMMMMMMMMMMMMMMMMMMMMMMMMMMMMMMMMMMMMMMMMMMMMMMMMMMMMMMMMMMMMMMMMMMMMMMMMMMMMMMMMMMMM  xx

```

Leaders fill the available space. The `\leaders` command starts at the left edge and stops when there is no more space. The blobs get centered when we use `\cleaders`: excess space is distributed before and after a blob while `\xleaders` also puts space between the blobs.

When a rule is given the advance (width or height and depth) is ignored, so these are equivalent.

```

x\leaders \hrule \hfill x
x\leaders \hrule width 1cm \hfill x

```

When a box is used one will normally have some alignment in that box.

```

x\leaders \hbox {\hss.\hss} \hfill x
x\leaders \hbox {\hss.\hss} \hskip 6cm \relax x

```

The reference point is the left edge of the current (outer) box and the effective glue (when it has stretch or shrink) depends on that box. The `\gleaders` variant takes the page as reference. That makes it possible to ‘align’ across boxes.

## 475 `\glet`

This is the global companion of `\let`. The fact that it is not an original primitive is probably due to the expectation for it not being used (as) often (as in  $\text{Con}\TeX$ ).

## 476 `\gletcsname`

Naturally  $\text{LuaMeta}\TeX$  also provides a global variant:

```

\expandafter\global\expandafter\let\csname MyMacro:1\endcsname\relax
\expandafter          \glet\csname MyMacro:1\endcsname\relax
          \gletcsname MyMacro:1\endcsname\relax

```

So, here we save even more.

#### 477 \glettonothing

This is the global companion of \lettonothing.

#### 478 \global

This is one of the original prefixes that can be used when we define a macro of change some register.

```

\bgroup
  \def\MyMacroA{a}
\global\def\MyMacroB{a}
  \gdef\MyMacroC{a}
\egroup

```

The macro defined in the first line is forgotten when the groups is left. The second and third definition are both global and these definitions are retained.

#### 479 \globaldefs

When set to a positive value, this internal integer will force all definitions to be global, and in a complex macro package that is not something a user will do unless it is very controlled.

#### 480 \glueexpr

This is a more extensive variant of \dimexpr that also handles the optional stretch and shrink components.

#### 481 \glueshrink

This returns the shrink component of a glue quantity. The result is a dimension so you need to apply \the when applicable.

#### 482 \glueshrinkorder

This returns the shrink order of a glue quantity. The result is a integer so you need to apply \the when applicable.

#### 483 \gluespecdef

A variant of \integerdef and \dimensiondef is:

```
\gluespecdef\MyGlue = 3pt plus 2pt minus 1pt
```

The properties are comparable to the ones described in the previous sections.

**484 \gluestretch**

This returns the stretch component of a glue quantity. The result is a dimension so you need to apply \the when applicable.

**485 \gluestretchorder**

This returns the stretch order of a glue quantity. The result is a integer so you need to apply \the when applicable.

**486 \gluetomu**

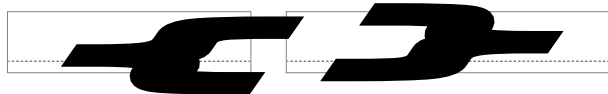
The sequence `\the\gluetomu 20pt plus 10pt minus 5pt` gives 20.0mu plus 10.0mu minus 5.0mu.

**487 \glyph**

This is a more extensive variant of \char that permits setting some properties if the injected character node.

```
\ruledhbox{\glyph
  scale 2000 xscale 9000 yscale 1200
  slant 700 weight 200
  xoffset 10pt yoffset -5pt left 10pt right 20pt
  123}
\quad
\ruledhbox{\glyph
  scale 2000 xscale 9000 yscale 1200
  slant 700 weight 200
  125}
```

In addition one can specify font (symbol), id (valid font id number), an options (bit set) and raise.



When no parameters are set, the current ones are used. More details and examples of usage can be found in the ConT<sub>E</sub>Xt distribution.

**488 \glyphdatafield**

The value of this parameter is assigned to data field in glyph nodes that get injected. It has no meaning in itself but can be used at the Lua end.

**489 \glyphoptions**

The value of this parameter is assigned to the options field in glyph nodes that get injected.

|            |                 |            |             |
|------------|-----------------|------------|-------------|
| 0x00000000 | normal          | 0x00000004 | noleftkern  |
| 0x00000001 | noleftligature  | 0x00000008 | norightkern |
| 0x00000002 | norightligature | 0x00000010 | noexpansion |

|            |                        |            |                     |
|------------|------------------------|------------|---------------------|
| 0x00000020 | noprotrusion           | 0x00004000 | spacefactoroverload |
| 0x00000040 | noitaliccorrection     | 0x00008000 | checktoddler        |
| 0x00000080 | nozeroitaliccorrection | 0x00010000 | checktwin           |
| 0x00000100 | applyxoffset           | 0x00020000 | istoddler           |
| 0x00000200 | applyyoffset           | 0x00040000 | iscontinuation      |
| 0x00000400 | mathdiscretionary      | 0x00080000 | keepspaceing        |
| 0x00000800 | mathsitalicstoo        | 0x01000000 | userfirst           |
| 0x00001000 | mathartifact           | 0x40000000 | userlast            |
| 0x00002000 | weightless             |            |                     |

#### 490 \glyphscale

An integer parameter defining the current glyph scale, assigned to glyphs (characters) inserted into the current list.

#### 491 \glyphscriptfield

The value of this parameter is assigned to script field in glyph nodes that get injected. It has no meaning in itself but can be used at the Lua end.

#### 492 \glyphscriptscale

This multiplier is applied to text font and glyph dimension properties when script style is used.

#### 493 \glyphscriptscriptscale

This multiplier is applied to text font and glyph dimension properties when script script style is used.

#### 494 \glyphslant

An integer parameter defining the current glyph slant, assigned to glyphs (characters) inserted into the current list.

#### 495 \glyphstatefield

The value of this parameter is assigned to script state in glyph nodes that get injected. It has no meaning in itself but can be used at the Lua end.

#### 496 \glyphtextscale

This multiplier is applied to text font and glyph dimension properties when text style is used.

#### 497 \glyphweight

An integer parameter defining the current glyph weight, assigned to glyphs (characters) inserted into the current list.

**498 \glyphxoffset**

An integer parameter defining the current glyph x offset, assigned to glyphs (characters) inserted into the current list. Normally this will only be set when one explicitly works with glyphs and defines a specific sequence.

**499 \glyphxscale**

An integer parameter defining the current glyph x scale, assigned to glyphs (characters) inserted into the current list.

**500 \glyphxscaled**

This primitive returns the given dimension scaled by the `\glyphscale` and `\glyphxscale`.

**501 \glyphyoffset**

An integer parameter defining the current glyph y offset, assigned to glyphs (characters) inserted into the current list. Normally this will only be set when one explicitly works with glyphs and defines a specific sequence.

**502 \glyphyscale**

An integer parameter defining the current glyph y scale, assigned to glyphs (characters) inserted into the current list.

**503 \glyphyscaled**

This primitive returns the given dimension scaled by the `\glyphscale` and `\glyphyscale`.

**504 \gtoksapp**

This is the global variant of `\toksapp`.

**505 \gtokspre**

This is the global variant of `\tokspre`.

**506 \halign**

This command starts horizontally aligned material. Macro packages use this command in table mechanisms and math alignments. It starts with a preamble followed by entries (rows and columns). There are some related primitives, for instance `\alignmark` duplicates the functionality of `#` inside alignment preambles, while `\alignstab` duplicates the functionality of `&`. The `\aligncontent` primitive directly refers to an entry so that one does not get repeated.

Alignments can be traced with `\tracingalignments`. When set to 1 basics usage is shown, for instance of `\noalign` but more interesting is 2 or more: you then get the preambles reported.



**508 \hangindent**

This parameter relates to \hangafter and sets the amount of indentation. When larger than zero indentation happens left, otherwise it starts at the right edge.

**509 \hbadness**

This sets the threshold for reporting a horizontal badness value, its current value is 0.

**510 \hbadnessmode**

This parameter determines what gets reported when the (in the horizontal packer) badness exceeds some limit. The current value of this bitset is "F.

0x01 underfull            0x02 loose            0x04 tight            0x08 overfull

**511 \hbox**

This constructs a horizontal box. There are a lot of optional parameters so more details can be found in dedicated manuals. When the content is packed a callback can kick in that can be used to apply for instance font features.

**512 \hcode**

The T<sub>E</sub>X engine is good at hyphenating but traditionally that has been limited to hyphens. Some languages however use different characters. You can set up a different \hyphenchar as well as pre and post characters, but there's also a dedicated code for controlling this.

```
\hcode"2013 "2013
```

```
\hsize 50mm test\char"2013test\par
```

```
\hsize 1mm test\char"2013test\par
```

```
\hcode"2013 `!
```

```
\hsize 50mm test\char"2013test\par
```

```
\hsize 1mm test\char"2013test\par
```

This example shows that we can mark a character as hyphen-like but also can remap it to something else:

```
test-test
```

```
test-
```

```
test
```

```
test-test
```

```
test!
```

```
test
```

**513 \hfil**

This is a shortcut for \hskip plus 1 fil (first order filler).

**514 \hfill**

This is a shortcut for `\hskip plus 1 fill` (second order filler).

**515 \hfilneg**

This is a shortcut for `\hskip plus - 1 fil` so it can compensate `\hfil`.

**516 \hfuzz**

This dimension sets the threshold for reporting horizontal boxes that are under- or overfull. The current value is 0.1pt.

**517 \hjcode**

The so called lowercase code determines if a character is part of a to-be-hyphenated word. In LuaT<sub>E</sub>X we introduced the ‘hyphenation justification’ code as replacement. When a language is saved and no `\hjcode` is set the `\lccode` is used instead. This code serves a second purpose. When the assigned value is greater than 0 but less than 32 it indicated the to be used length when checking for left- and righthyphenmin. For instance it make sense to set the code to 2 for characters like øe.

**518 \hkern**

This primitive is like `\kern` but will force the engine into horizontal mode if it isn’t yet.

**519 \hmcode**

The hm stands for ‘hyphenation math’. When bit 1 is set the characters will be repeated on the next line after a break. The second bit concerns italic correction but is of little relevance now that we moved to a different model in ConT<sub>E</sub>Xt. Here are some examples, we also show an example of `\mathdiscretionary` because that is what this code triggers:

```
test $ \dorecurse {50} {
  a \discretionary class 2 {$\darkred +}{$\darkgreen +}{$\darkblue +}
} b$
```

```
test $ a \mathdiscretionary class 1 {-}{-}{-} b$
```

**\bgroup**

```
\hmcode"002B=1 % +
\hmcode"002D=1 % -
\hmcode"2212=1 % -
test $ \dorecurse{50}{a + b - } c$
```

**\egroup**

```
test a + a + a + a + a + a + a + a + a + a + a + a + a + a + a + a + a + a + a + a + a + a + a +
+ a + a + a + a + a + a + a + a + a + a + a + a + a + a + a + a + a + a + a + a + a + a + a + b
```

```
test a - b
```

[illegible]

520 \holdinginserts

When set to a positive value inserts will be kept in the stream and not moved to the insert registers.

## 521 \holdingmigrations

When set to a positive value marks (and adjusts) will be kept in the stream and not moved to the outer level or related registers.

## 522 \hpack

This primitive is like `\hbox` but without the callback overhead.

523 \hpenalty

This primitive is like `\penalty` but will force the engine into horizontal mode if it isn't yet.

## 524 \hrule

This creates a horizontal rule. Unless the width is set it will stretch to fix the available width. In addition to the traditional width, height and depth specifiers some more are accepted. These are discussed in other manuals. To give an idea:

```
h\hrule width 10mm height 2mm depth 1mm \relax rule
h\hrule width 10mm height 2mm depth 1mm xoffset 30mm yoffset -10mm \relax rule
v\vrule width 10mm height 2mm depth 1mm \relax rule
v\vrule width 10mm height 2mm depth 1mm xoffset 30mm yoffset 10mm \relax rule
```

The `\relax` stops scanning and because we have more keywords we get a different error report than in traditional  $\text{\TeX}$  when a lookahead confuses the engine. On separate lines we get the following.

h  
rule  
h  
rule  
v rule  
v rule

525 \hspace

This sets (or gets) the current horizontal size.

```
\hsize 40pt \setbox\ vbox{x} hsize: \the\wd0
\setbox\ vbox{\hsize 40pt x} hsize: \the\wd0
```

In both cases we get the same size reported but the first one will also influence the current paragraph when used ungrouped.

```
hsize:
40.0pt
hsize:
40.0pt
```

## 526 \hskip

The given glue is injected in the horizontal list. If possible horizontal mode is entered.

## 527 \hss

In traditional  $\text{\TeX}$  glue specifiers are shared. This makes a lot of sense when memory has to be saved. For instance spaces in a paragraph of text are often the same and a glue specification has at least an amount, stretch, shrink, stretch order and shrink order field plus a leader pointer; in  $\text{\LuaMetaTeX}$  we have even more fields. In  $\text{\LuaTeX}$  these shared (and therefore referenced) glue spec nodes became just copies.

```
x\hbox to 0pt{\hskip 0pt plus 1 fil minus 1 fil\relax test}x
x\hbox to 0pt{\hss test}x
x\hbox to 0pt{test\hskip 0pt plus 1 fil minus 1 fil\relax}x
x\hbox to 0pt{test\hss}x
```

The  $\text{\hss}$  primitives injects a glue node with one order stretch and one order shrink. In traditional  $\text{\TeX}$  this is a reference to a shared specification, and in  $\text{\LuaTeX}$  just a copy of a predefined specifier. The only gain is now in tokens because one could just be explicit or use a glue register with that value because we have plenty glue registers.

```
testx
testx
xtest
xtest
```

We could have this:

```
\permanent\protected\untraced\def\hss
{\hskip0pt plus 1 fil minus 1 fil\relax}
```

or this:

```
\gluespecdef\hssglue 0pt plus 1 fil minus 1 fil

\permanent\protected\untraced\def\hss
{\hskip\hssglue}
```

but we just keep the originals around.

## 528 \ht

Returns the height of the given box.

**529 \hyphenation**

The list passed to this primitive contains hyphenation exceptions that get bound to the current language. In LuaMetaTeX this can be managed at the Lua end. Exceptions are not stored in the format file.

**530 \hyphenationmin**

This property (that also gets bound to the current language) sets the minimum length of a word that gets hyphenated.

**531 \hyphenationmode**

TODO

**532 \hyphenchar**

This is one of the font related primitives: it returns the number of the hyphen set in the given font.

**533 \hyphenpenalty**

Discretionary nodes have a related default penalty. The `\hyphenpenalty` is injected after a regular discretionary, and `\exhyphenpenalty` after `\-` or `-\`. The later case is called an automatic discretionary. In LuaMetaTeX we have two extra penalties: `\explicithyphenpenalty` and `\automatichyphenpenalty` and these are used when the related bits are set in `\hyphenationmode`.

**534 \if**

This traditional TeX conditional checks if two character codes are the same. In order to understand unexpanded results it is good to know that internally TeX groups primitives in a way that serves the implementation. Each primitive has a command code and a character code, but only for real characters the name character code makes sense. This condition only really tests for character codes when we have a character, in all other cases, the result is true.

```
\def\A{A}\def\B{B} \chardef\C=`C \chardef\D=`D \def\AA{AA}

[\if AA YES \else NOP \fi] [\if AB YES \else NOP \fi]
[\if \A\B YES \else NOP \fi] [\if \A\A YES \else NOP \fi]
[\if \C\D YES \else NOP \fi] [\if \C\C YES \else NOP \fi]
[\if \count\dimen YES \else NOP \fi] [\if \AA\A YES \else NOP \fi]
```

The last example demonstrates that the tokens get expanded, which is why we get the extra A:

```
[ YES ] [ NOP ] [ NOP ] [ YES ] [ YES ] [ YES ] [ YES ] [ AYES ]
```

**535 \ifabsdim**

This test will negate negative dimensions before comparison, as in:

```
\def\TestA#1{\ifdim #1<2pt too small\orelse\ifdim #1>4pt too large\else okay\fi}
```

```

\def\TestB#1{\ifabsdim#1<2pt too small\orelse\ifabsdim#1>4pt too large\else okay\fi}

\TestA {1pt}\quad\TestA {3pt}\quad\TestA {5pt}\crlf
\TestB {1pt}\quad\TestB {3pt}\quad\TestB {5pt}\crlf
\TestB{-1pt}\quad\TestB{-3pt}\quad\TestB{-5pt}\par

```

So we get this:

```

too small  okay  too large
too small  okay  too large
too small  okay  too large

```

### 536 \ifabsfloat

This test will negate negative floats before comparison, as in:

```

\def\TestA#1{\iffloat #1<2.46 small\orelse\iffloat #1>4.68 large\else medium\fi}
\def\TestB#1{\ifabsfloat#1<2.46 small\orelse\ifabsfloat#1>4.68 large\else medium\fi}

\TestA {1.23}\quad\TestA {3.45}\quad\TestA {5.67}\crlf
\TestB {1.23}\quad\TestB {3.45}\quad\TestB {5.67}\crlf
\TestB{-1.23}\quad\TestB{-3.45}\quad\TestB{-5.67}\par

```

So we get this:

```

small  medium  large
small  medium  large
small  medium  large

```

### 537 \ifabsnum

This test will negate negative numbers before comparison, as in:

```

\def\TestA#1{\ifnum #1<100 too small\orelse\ifnum #1>200 too large\else okay\fi}
\def\TestB#1{\ifabsnum#1<100 too small\orelse\ifabsnum#1>200 too large\else okay\fi}

\TestA {10}\quad\TestA {150}\quad\TestA {210}\crlf
\TestB {10}\quad\TestB {150}\quad\TestB {210}\crlf
\TestB{-10}\quad\TestB{-150}\quad\TestB{-210}\par

```

Here we get the same result each time:

```

too small  okay  too large
too small  okay  too large
too small  okay  too large

```

### 538 \ifarguments

This is a variant of \ifcase where the selector is the number of arguments picked up. For example:

```

\def\MyMacro#1#2#3{\ifarguments\0\or1\or2\or3\else ?\fi} \MyMacro{A}{B}{C}
\def\MyMacro#1#0#3{\ifarguments\0\or1\or2\or3\else ?\fi} \MyMacro{A}{B}{C}

```

```
\def\MyMacro#1#-#2{\ifarguments\0\or1\or2\or3\else ?\fi} \MyMacro{A}{B}{C}\par
```

Watch the non counted, ignored, argument in the last case. Normally this test will be used in combination with `\ignorearguments`.

3 3 2

### 539 `\ifboolean`

This tests a number (register or equivalent) and any nonzero value represents true, which is nicer than using an `\unless\ifcase`.

### 540 `\ifcase`

This numeric  $\TeX$  conditional takes a counter (literal, register, shortcut to a character, internal quantity) and goes to the branch that matches.

```
\ifcase 3 zero\or one\or two\or three\or four\else five or more\fi
```

Indeed: three equals three. In later sections we will see some LuaMeta $\TeX$  primitives that behave like an `\ifcase`.

### 541 `\ifcat`

Another traditional  $\TeX$  primitive: what happens with what gets read in depends on the catcode of a character, think of characters marked to start math mode, or alphabetic characters (letters) versus other characters (like punctuation).

```
\def\A{A}\def\B{,} \chardef\C=`C \chardef\D=` , \def\AA{AA}

[\ifcat $! YES \else NOP \fi] [\ifcat () YES \else NOP \fi]
[\ifcat AA YES \else NOP \fi] [\ifcat AB YES \else NOP \fi]
[\ifcat \A\B YES \else NOP \fi] [\ifcat \A\A YES \else NOP \fi]
[\ifcat \C\D YES \else NOP \fi] [\ifcat \C\C YES \else NOP \fi]
[\ifcat \count\dimen YES \else NOP \fi] [\ifcat \AA\A YES \else NOP \fi]
```

Close reading is needed here:

```
[NOP ] [ YES ] [ YES ] [ YES ] [NOP ] [YES ] [YES ] [YES ] [YES ] [AYES ]
```

This traditional  $\TeX$  condition as well as the one in the previous section are hardly used in Con $\TeX$ t, if only because they expand what follows and we seldom need to compare characters.

### 542 `\ifchkdim`

A variant on the checker in the previous section is a dimension checker:

```
\ifchkdim oeps \or okay\else error\fi\quad
\ifchkdim 12 \or okay\else error\fi\quad
\ifchkdim 12pt \or okay\else error\fi\quad
\ifchkdim 12pt or more\or okay\else error\fi
```

We get:

error error okay okay

### 543 `\ifchkdimension`

COntrary to `\ifchkdim` this test doesn't accept trailing crap:

```
\ifchkdimension oeps      \or okay\else error\fi\quad
\ifchkdimension 12        \or okay\else error\fi\quad
\ifchkdimension 12pt      \or okay\else error\fi\quad
\ifchkdimension 12pt or more\or okay\else error\fi
```

reports:

error error okay error

### 544 `\ifchkdimexpr`

This primitive is like `\ifchkdim` but handles an expression.

### 545 `\ifchknum`

In ConT<sub>E</sub>Xt there are quite some cases where a variable can have a number or a keyword indicating a symbolic name of a number or maybe even some special treatment. Checking if a valid number is given is possible to some extend, but a native checker makes much sense too. So here is one:

```
\ifchknum oeps      \or okay\else error\fi\quad
\ifchknum 12        \or okay\else error\fi\quad
\ifchknum 12pt      \or okay\else error\fi\quad
\ifchknum 12pt or more\or okay\else error\fi
```

The result is as expected:

error okay okay okay

### 546 `\ifchknumber`

This check is more restrictive than `\ifchknum` discussed in the previous section:

```
\ifchknumber oeps      \or okay\else error\fi\quad
\ifchknumber 12        \or okay\else error\fi\quad
\ifchknumber 12pt      \or okay\else error\fi\quad
\ifchknumber 12pt or more\or okay\else error\fi
```

Here we get:

error okay error error

### 547 `\ifchknumexpr`

This primitive is like `\ifchknum` but handles an expression.

**548 \ifcmpdim**

This is a less strict variant of `\ifchkdimension` that doesn't bark on trailing tokens.

**549 \ifcmpnum**

This is a less strict variant of `\ifchknumber` that doesn't bark on trailing tokens.

**550 \ifcondition**

The conditionals in T<sub>E</sub>X are hard coded as primitives and although it might look like `\newif` creates one, it actually just defined three macros.

```
\newif\ifMyTest
\meaning\MyTesttrue \crlf
\meaning\MyTestfalse \crlf
\meaning\ifMyTest    \crlf \MyTesttrue
\meaning\ifMyTest    \par
```

```
protected macro:\always \let \ifMyTest \iftrue
protected macro:\always \let \ifMyTest \iffalse
\iffalse
\iftrue
```

This means that when you say:

```
\ifMytest ... \else ... \fi
```

You actually have one of:

```
\iftrue ... \else ... \fi
\iffalse ... \else ... \fi
```

and because these are proper conditions nesting them like:

```
\ifnum\scratchcounter > 0 \ifMyTest A\else B\fi \fi
```

will work out well too. This is not true for macros, so for instance:

```
\scratchcounter = 1
\unexpanded\def\ifMyTest{\iftrue}
\ifnum\scratchcounter > 0 \ifMyTest A\else B\fi \fi
```

will make a run fail with an error (or simply loop forever, depending on your code). This is where `\ifcondition` enters the picture:

```
\def\MyTest{\iftrue} \scratchcounter0
\ifnum\scratchcounter > 0
  \ifcondition\MyTest A\else B\fi
\else
  x
\fi
```

This primitive is seen as a proper condition when T<sub>E</sub>X is in “fast skipping unused branches” mode but when it is expanding a branch, it checks if the next expanded token is a proper tests and if so, it deals with that test, otherwise it fails. The main condition here is that the `\MyTest` macro expands to a proper true or false test, so, a definition like:

```
\def\MyTest{\ifnum\scratchcounter<10 }
```

is also okay. Now, is that neat or not?

### 551 `\ifcramped`

Depending on the given math style this returns true of false:

```
\ifcramped\mathstyle      no  \fi
\ifcramped\crampedtextstyle yes \fi
\ifcramped\textstyle       no  \fi
\ifcramped\displaystyle    yes \fi
```

gives: yes.

### 552 `\ifcsname`

This is an e-T<sub>E</sub>X conditional that complements the one on the previous section:

```
\expandafter\ifx\csname MyMacro\endcsname\relax ... \else ... \fi
\ifcsname MyMacro\endcsname ... \else ... \fi
```

Here the first one has the side effect of defining the macro and defaulting it to `\relax`, while the second one doesn't do that. Just think of checking a few million different names: the first one will deplete the hash table and probably string space too.

In LuaMetaT<sub>E</sub>X the construction stops when there is no letter or other character seen (T<sub>E</sub>X expands on the go so expandable macros are dealt with). Instead of an error message, the match is simply false and all tokens till the `\endcsname` are gobbled.

### 553 `\ifcstok`

A variant on the primitive mentioned in the previous section is one that operates on lists and macros:

```
\def\A{a} \def\B{b} \def\C{a}
```

This:

```
\ifcstok\A\B Y\else N\fi\space
\ifcstok\A\C Y\else N\fi\space
\ifcstok{A}\C Y\else N\fi\space
\ifcstok{A}\C Y\else N\fi
```

will give us: N Y Y Y.

### 554 `\ifdefined`

In traditional T<sub>E</sub>X checking for a macro to exist was a bit tricky and therefore e-T<sub>E</sub>X introduced a convenient conditional. We can do this:

```
\ifx\MyMacro\undefined ... \else ... \fi
```

but that assumes that `\undefined` is indeed undefined. Another test often seen was this:

```
\expandafter\ifx\csname MyMacro\endcsname\relax ... \else ... \fi
```

Instead of comparing with `\undefined` we need to check with `\relax` because the control sequence is defined when not yet present and defaults to `\relax`. This is not pretty.

## 555 \ifdim

Dimensions can be compared with this traditional T<sub>E</sub>X primitive.

```
\scratchdimen=1pt \scratchcounter=65536
```

```
\ifdim\scratchdimen=\scratchcounter sp YES \else NOP\fi
\ifdim\scratchdimen=1 pt YES \else NOP\fi
```

The units are mandate:

YES YES

## 556 \ifdimexpression

The companion of the previous primitive is:

This matches when the result is non zero, and you can mix calculations and tests as with normal expressions. Contrary to the number variant units can be used and precision kicks in.

## 557 \ifdimval

This conditional is a variant on `\ifchkdim` and provides some more detailed information about the value:

```
[-12pt : \ifdimval-12pt\or negative\or zero\or positive\else error\fi]\quad
[0pt : \ifdimval 0pt\or negative\or zero\or positive\else error\fi]\quad
[12pt : \ifdimval 12pt\or negative\or zero\or positive\else error\fi]\quad
[oeps : \ifdimval oeps\or negative\or zero\or positive\else error\fi]
```

This gives:

```
[-12pt : negative] [0pt : zero] [12pt : positive] [oeps : error]
```

## 558 \ifempty

This conditional checks if a control sequence is empty:

```
is \ifempty\MyMacro \else not \fi empty
```

It is basically a shortcut of:

```
is \ifx\MyMacro\empty \else not \fi empty
```

with:

```
\def\empty{}
```

Of course this is not empty at all:

```
\def\notempty#1{}
```

## 559 \iffalse

Here we have a traditional T<sub>E</sub>X conditional that is always false (therefore the same is true for any macro that is \let to this primitive).

## 560 \ifflags

This test primitive relates to the various flags that one can set on a control sequence in the perspective of overload protection and classification.

```
\protected\untraced\tolerant\def\foo[#1]{...#1...}
\permanent\constant          \def\oof{okay}
```

| flag      | \foo | \oof | flag          | \foo | \oof |
|-----------|------|------|---------------|------|------|
| frozen    | N    | N    | permanent     | N    | Y    |
| immutable | N    | N    | mutable       | N    | N    |
| noaligned | N    | N    | instance      | N    | N    |
| untraced  | Y    | N    | global        | N    | N    |
| tolerant  | Y    | N    | constant      | N    | Y    |
| protected | Y    | N    | semiprotected | N    | N    |

Instead of checking against a prefix you can test against a bitset made from:

|         |               |         |           |         |             |         |            |
|---------|---------------|---------|-----------|---------|-------------|---------|------------|
| 0x1     | frozen        | 0x2     | permanent | 0x4     | immutable   | 0x8     | primitive  |
| 0x10    | mutable       | 0x20    | noaligned | 0x40    | instance    | 0x80    | untraced   |
| 0x100   | global        | 0x200   | tolerant  | 0x400   | protected   | 0x800   | overloaded |
| 0x1000  | aliased       | 0x2000  | immediate | 0x4000  | conditional | 0x8000  | value      |
| 0x10000 | semiprotected | 0x20000 | inherited | 0x40000 | constant    | 0x80000 | deferred   |

## 561 \iffloat

This test does for floats what \ifnum, \ifdim do for numbers and dimensions: comparing two of them.

## 562 \iffontchar

This is an e-T<sub>E</sub>X conditional. It takes a font identifier and a character number. In modern fonts simply checking could not be enough because complex font features can swap in other ones and their index can be anything. Also, a font mechanism can provide fallback fonts and characters, so don't rely on this one too much. It just reports true when the font passed to the frontend has a slot filled.

## 563 \ifhaschar

This one is a simplified variant of the above:

```
\ifhaschar !{this ! works} yes \else no \fi
```

and indeed we get: yes! Of course the spaces in this this example code are normally not present in such a test.

#### 564 \ifhastok

This conditional looks for occurrences in token lists where each argument has to be a proper list.

```
\def\scratchtoks{x}
```

```
\ifhastoks{yz}      {xyz} Y\else N\fi\quad
\ifhastoks\scratchtoks {xyz} Y\else N\fi
```

We get:

Y Y

#### 565 \ifhastoks

This test compares two token lists. When a macro is passed it's meaning gets used.

```
\def\x {x}
\def\xyz{xyz}

(\ifhastoks {x} {xyz}Y\else N\fi)\quad
(\ifhastoks {\x} {xyz}Y\else N\fi)\quad
(\ifhastoks \x {xyz}Y\else N\fi)\quad
(\ifhastoks {y} {xyz}Y\else N\fi)\quad
(\ifhastoks {yz} {xyz}Y\else N\fi)\quad
(\ifhastoks {yz} {\xyz}Y\else N\fi)
```

(Y) (N) (Y) (Y) (Y) (N)

#### 566 \ifhasxtoks

This primitive is like the one in the previous section but this time the given lists are expanded.

```
\def\x {x}
\def\xyz{\x yz}

(\ifhasxtoks {x} {xyz}Y\else N\fi)\quad
(\ifhasxtoks {\x} {xyz}Y\else N\fi)\quad
(\ifhasxtoks \x {xyz}Y\else N\fi)\quad
(\ifhasxtoks {y} {xyz}Y\else N\fi)\quad
(\ifhasxtoks {yz} {xyz}Y\else N\fi)\quad
(\ifhasxtoks {yz} {\xyz}Y\else N\fi)
```

(Y) (Y) (Y) (Y) (Y) (Y)

This primitive has some special properties.

```
\edef\+{\expandtoken 9 `+}
```

```
\ifhasxtoks {xy} {xyz}Y\else N\fi\quad
\ifhasxtoks {x\+y} {xyz}Y\else N\fi
```

Here the first argument has a token that has category code ‘ignore’ which means that such a character will be skipped when seen. So the result is:

Y Y

This permits checks like these:

```
\edef\,{\expandtoken 9 ` ,}

\ifhasxtoks{\,x\,} {,x,y,z,}Y\else N\fi\quad
\ifhasxtoks{\,y\,} {,x,y,z,}Y\else N\fi\quad
\ifhasxtoks{\,z\,} {,x,y,z,}Y\else N\fi\quad
\ifhasxtoks{\,x\,} {,xy,z,}Y\else N\fi
```

I admit that it needs a bit of a twisted mind to come up with this, but it works ok:

Y Y Y N

## 567 \ifhbox

This traditional conditional checks if a given box register or internal box variable represents a horizontal box,

## 568 \ifhmode

This traditional conditional checks we are in (restricted) horizontal mode.

## 569 \iffinalignment

As the name indicates, this primitive tests for being in an alignment. Roughly spoken, the engine is either in a state of align, handling text or dealing with math.

## 570 \ifincsname

This conditional is sort of obsolete and can be used to check if we’re inside a \cscname or \ifcscname construction. It’s not used in ConT<sub>E</sub>Xt.

## 571 \ifinner

This traditional one can be confusing. It is true when we are in restricted horizontal mode (a box), internal vertical mode (a box), or inline math mode.

```
test \ifhmode \ifinner INNER\fi HMODE\fi\crlf
\hbox{test \ifhmode \ifinner INNER \fi HMODE\fi} \par

\ifvmode \ifinner INNER\fi VMODE \fi\crlf
\ vbox{\ifvmode \ifinner INNER \fi VMODE\fi} \crlf
\ vbox{\ifinner INNER \ifvmode VMODE \fi \fi} \par
```

Watch the last line: because we typeset `INNER` we enter horizontal mode:

```
test HMODE
test INNER HMODE
```

```
VMODE
INNER VMODE
INNER
```

## 572 `\ifinsert`

This is the equivalent of `\ifvoid` for a given insert class.

## 573 `\ifintervalldim`

This conditional is true when the intervals around the values of two dimensions overlap. The first dimension determines the interval.

```
[\ifintervalldim1pt 20pt 21pt \else no \fi overlap]
[\ifintervalldim1pt 18pt 20pt \else no \fi overlap]
```

So here: [overlap] [no overlap]

## 574 `\ifintervalfloat`

This one does with floats what we described under `\ifintervalldim`.

## 575 `\ifintervalnum`

This one does with integers what we described under `\ifintervalldim`.

## 576 `\iflastnamedcs`

When a `\csname` is constructed and succeeds the last one is remembered and can be accessed with `\lastnamedcs`. It can however be an undefined one. That state can be checked with this primitive. Of course it also works with the `\ifcsname` and `\begincsname` variants.

## 577 `\iflist`

The `\ifvoid` conditional checks is a box is unset, that is, no `hlist` or `vlist` node is assigned. The `\iflist` conditional also checks is a list is assigned to this node. If there is a node assigned the box can of course have dimensions, but it's the presence of a list (content) that matters here.

```
[\setbox0\hbox{!}\iflist0 \else no \fi list, \ifvoid0 \else not \fi void]
[\setbox0\hbox{ }\iflist0 \else no \fi list, \ifvoid0 \else not \fi void]
[\box0 \iflist0 \else no \fi list, \ifvoid0 \else not \fi void]
```

We get: [list, not void] [no list, not void] [no list, void]

**578 \ifmathparameter**

This is an \ifcase where the value depends on if the given math parameter is zero, (0), set (1), or unset (2).

```
\ifmathparameter\Umathpunctclosespacing\displaystyle
  zero      \or
  nonzero   \or
  unset     \fi
```

**579 \ifmathstyle**

This is a variant of \ifcase where the number is one of the seven possible styles: display, text, cramped text, script, cramped script, script script, cramped script script.

```
\ifmathstyle
  display
\or
  text
\or
  cramped text
\else
  normally smaller than text
\fi
```

**580 \ifmmode**

This traditional conditional checks we are in (inline or display) math mode mode.

**581 \ifnum**

This is a frequently used conditional: it compares two numbers where a number is anything that can be seen as such.

```
\scratchcounter=65 \chardef\A=65

\ifnum65=`A          YES \else NOP\fi
\ifnum\scratchcounter=65 YES \else NOP\fi
\ifnum\scratchcounter=\A YES \else NOP\fi
```

Unless a number is an unexpandable token it ends with a space or \relax, so when you end up in the true branch, you'd better check if T<sub>E</sub>X could determine where the number ends.

YES YES YES

On top of these ascii combinations, the engine also accepts some Unicode characters. This brings the full repertoire to:

| character | operation |       |
|-----------|-----------|-------|
| 0x003C    | <         | less  |
| 0x003D    | =         | equal |

|        |      |                   |
|--------|------|-------------------|
| 0x003E | >    | more              |
| 0x2208 | ∈    | element of        |
| 0x2209 | ∉    | not element of    |
| 0x2260 | ≠ != | not equal         |
| 0x2264 | ≤ !> | less equal        |
| 0x2265 | ≥ !< | greater equal     |
| 0x2270 | ⩽    | not less equal    |
| 0x2271 | ⩾    | not greater equal |

---

This also applied to `\ifdim` although in the case of element we discard the fractional part (read: divide the numeric representation by 65536).

## 582 `\ifnumexpression`

Here is an example of a conditional using expressions:

This matches when the result is non zero, and you can mix calculations and tests as with normal expressions.

## 583 `\ifnumval`

This conditional is a variant on `\ifchknm`. This time we get some more detail about the value:

```
[-12 : \ifnumval -12\or negative\or zero\or positive\else error\fi]\quad
[0 : \ifnumval 0\or negative\or zero\or positive\else error\fi]\quad
[12 : \ifnumval 12\or negative\or zero\or positive\else error\fi]\quad
[oeps : \ifnumval oeps\or negative\or zero\or positive\else error\fi]
```

This gives:

```
[-12 : negative] [0 : zero] [12 : positive] [oeps : error]
```

## 584 `\ifodd`

One reason for this condition to be around is that in a double sided layout we need test for being on an odd or even page. It scans for a number the same was as other primitives,

```
\ifodd65 YES \else NO\fi &
\ifodd`B YES \else NO\fi .
```

So: YES & NO.

## 585 `\ifparameter`

In a macro body `#1` is a reference to a parameter. You can check if one is set using a dedicated parameter condition:

```
\tolerant\def\foo[#1]#*[#2]%
{\ifparameter#1\or one\else no one\fi\enspace
\ifparameter#2\or two\else no two\fi\emspace}
```

```
\foo
\foo[1]
\foo[1][2]
```

We get:

no one no two one no two one two

## 586 \ifparameters

This is equivalent to an `\ifcase` with as value the number of parameters passed to the current macro.

## 587 \ifrelax

This is a convenient shortcut for `\ifx\relax` and the motivation for adding this one is (as with some others) to get less tracing.

## 588 \iftok

When you want to compare two arguments, the usual way to do this is the following:

```
\edef\tempA{#1}
\edef\tempB{#2}
\ifx\tempA\tempB
  the same
\else
  different
\fi
```

This works quite well but the fact that we need to define two macros can be considered a bit of a nuisance. It also makes macros that use this method to be not so called ‘fully expandable’. The next one avoids both issues:

```
\iftok{#1}{#2}
  the same
\else
  different
\fi
```

Instead of direct list you can also pass registers, so given:

```
\scratchtoks{a}%
\toks0{a}%
```

This:

```
\iftok 0 \scratchtoks Y\else N\fi\space
\iftok{a}\scratchtoks Y\else N\fi\space
\iftok\scratchtoks\scratchtoks Y\else N\fi
```

gives: Y Y Y.

**589 \iftrue**

Here we have a traditional T<sub>E</sub>X conditional that is always true (therefore the same is true for any macro that is \let to this primitive).

**590 \ifvbox**

This traditional conditional checks if a given box register or internal box variable represents a vertical box,

**591 \ifvmode**

This traditional conditional checks we are in (internal) vertical mode.

**592 \ifvoid**

This traditional conditional checks if a given box register or internal box variable has any content.

**593 \ifx**

We use this traditional T<sub>E</sub>X conditional a lot in ConT<sub>E</sub>Xt. Contrary to \if the two tokens that are compared are not expanded. This makes it possible to compare the meaning of two macros. Depending on the need, these macros can have their content expanded or not. A different number of parameters results in false.

Control sequences are identical when they have the same command code and character code. Because a \let macro is just a reference, both let macros are the same and equal to \relax:

```
\let\one\relax \let\two\relax
```

The same is true for other definitions that result in the same (primitive) or meaning encoded in the character field (think of \chardefs and so).

**594 \ifzerodim**

This tests for a dimen (dimension) being zero so we have:

```
\ifdim<dimension>=0pt  
\ifzerodim<dimension>  
\ifcase<dimension register>
```

**595 \ifzerofloat**

As the name indicated, this tests for a zero float value.

```
[\scratchfloat\zerofloat \ifzerofloat\scratchfloat \else not \fi zero]  
[\scratchfloat\plusone \ifzerofloat\scratchfloat \else not \fi zero]  
[\scratchfloat 0.01 \ifzerofloat\scratchfloat \else not \fi zero]  
[\scratchfloat 0.0e0 \ifzerofloat\scratchfloat \else not \fi zero]  
[\scratchfloat \zeropoint\ifzerofloat\scratchfloat \else not \fi zero]
```

So: [zero] [not zero] [ not zero] [ zero] [zero]

### 596 \ifzeronum

This tests for a number (integer) being zero so we have these variants now:

```
\ifnum<integer or equivalent>=0
\ifzeronum<integer or equivalent>
\ifcase<integer or equivalent>
```

### 597 \ignorearguments

This primitive will quit argument scanning and start expansion of the body of a macro. The number of grabbed arguments can be tested as follows:

```
\def\MyMacro[#1][#2][#3]%
  {\ifarguments zero\or one\or two\or three \else hm\fi}

\MyMacro          \ignorearguments \quad
\MyMacro          [1]\ignorearguments \quad
\MyMacro          [1][2]\ignorearguments \quad
\MyMacro [1][2][3]\ignorearguments \par
```

zero one two three

*Todo: explain optional delimiters.*

### 598 \ignoredepthcriterion

When setting the \prevdepth (either by T<sub>E</sub>X or by the current user) of the current vertical list the value 1000pt is a signal for special treatment of the skip between ‘lines’. There is an article on that in the distribution. It also demonstrates that \ignoredepthcriterion can be used to change this special signal, just in case it is needed.

### 599 \ignorenestedupto

This primitive gobbles following tokens and can deal with nested ‘environments’, for example:

```
\def\StartFoo{\ignorenestedupto\StartFoo\StopFoo}

(before
\StartFoo
  test \StartFoo test \StopFoo
  {test \StartFoo test \StopFoo}
\StopFoo
after)
```

delivers:

(before after)

## 600 `\ignorepars`

This is a variant of `\ignorespaces`: following spaces *and* `\par` equivalent tokens are ignored, so for instance:

```
one + \ignorepars
two = \ignorepars \par
three
```

renders as: one + two = three. Traditionally  $\text{\TeX}$  has been sensitive to `\par` tokens in some of its building blocks. This has to do with the fact that it could indicate a runaway argument which in the times of slower machines and terminals was best to catch early. In  $\text{\LuaMetaTeX}$  we no longer have long macros and the mechanisms that are sensitive can be told to accept `\par` tokens (and  $\text{\ConTeXt}$  set them such that this is the case).

## 601 `\ignorerest`

An example shows what this primitive does:

```
\tolerant\def\foo[#1]#*[#2]%
{1234
  \ifparameter#1\or\else
    \expandafter\ignorerest
  \fi
  /#1/
  \ifparameter#2\or\else
    \expandafter\ignorerest
  \fi
  /#2/ }

\foo test \foo[456] test \foo[456][789] test
```

As this likely makes most sense in conditionals you need to make sure the current state is properly finished. Because `\expandafter` bumps the input state, here we actually quit two levels; this is because so called ‘backed up text’ is intercepted by this primitive.

```
1234 test 1234 /456/ test 1234 /456/ /789/ test
```

## 602 `\ignorespaces`

This traditional  $\text{\TeX}$  primitive signals the scanner to ignore the following spaces, if any. We mention it because we show a companion in the next section.

## 603 `\ignoretokens`

This primitive is an input command that reads a balanced list and discards what it sees upto a matching right brace.

## 604 `\ignoreupto`

This ignores everything upto the given token, so

`\ignoreupto \foo` not this but `\foo` only this

will give: only this.

## 605 `\immediate`

This one has no effect unless you intercept it at the Lua end and act upon it. In original  $\TeX$  `immediate` is used in combination with `read` from and `write` to file operations. So, this is an old primitive with a new meaning.

## 606 `\immutable`

This prefix flags what follows as being frozen and is usually applied to for instance `\integerdef`'d control sequences. In that respect it is like `\permanent` but it makes it possible to distinguish quantities from macros.

## 607 `\indent`

In engines other than  $\text{LuaMeta}\TeX$  a paragraph starts with an indentation box. The width of that (empty) box is determined by `\parindent`. In  $\text{LuaMeta}\TeX$  we can use a dedicated indentation skip instead (as part of paragraph normalization). An indentation can be zero'd with `\undent`.

## 608 `\indexedsuperscript`

This primitive (or `_____`) puts a flag on the script but renders the same:

```
$
x \indexedsuperscript{2} \subscript      {2} +
x \superscript          {2} \indexedsuperscript{2} +
x \superscript          {2} _____ {2} =
x \superscript          {2} \subscript      {2}
$
```

Gives:  $\frac{2}{2}x + \frac{2}{2}x + \frac{2}{2}x = \frac{2}{2}x$ .

## 609 `\indexedsuperscript`

This primitive (or `___`) puts a flag on the script but renders the same:

```
$
x \indexedsuperscript{2} \subscript      {2} +
x \superscript          {2} \indexedsuperscript{2} +
x \superscript          {2} _____ {2} =
x \superscript          {2} \subscript      {2}
$
```

Gives:  $x_2^2 + x_2^2 + x_2^2 = x_2^2$ .

## 610 `\indexedsuperscript`

This primitive (or `^^^`) puts a flag on the script but renders the same:

```
$
x \indexedsuperprescript{2} \subprescript      {2} +
x ^^^^ {2} \subprescript      {2} +
x \superprescript      {2} \indexedsubprescript{2} =
x \superprescript      {2} \subprescript      {2}
```

\$

Gives:  $\frac{2}{2}x + \frac{2}{2}x + \frac{2}{2}x = \frac{2}{2}x$ .

### 611 \indexedsuperscript

This primitive (or ^^) puts a flag on the script but renders the same:

```
$
x \indexedsuperscript{2} \subscript      {2} +
x ^^ {2} \subscript      {2} +
x \superscript      {2} \indexedsubscript{2} =
x \superscript      {2} \subscript      {2}
```

\$

Gives:  $x_2^2 + x_2^2 + x_2^2 = x_2^2$ .

### 612 \indexofcharacter

This primitive is more versatile variant of the backward quote operator, so instead of:

```
\number`|
\number`~
\number`a
\number`q
```

you can say:

```
\the\indexofcharacter |
\the\indexofcharacter ~
\the\indexofcharacter a
\the\indexofcharacter q
```

In both cases active characters and unknown single character control sequences are valid. In addition this also works:

```
\chardef    \foo 128
\mathchardef\oof 130

\the\indexofcharacter \foo
\the\indexofcharacter \oof
```

An important difference is that \indexofcharacter returns an integer and not a serialized number. A negative value indicates no valid character.

### 613 \indexofregister

You can use this instead of \number for determining the index of a register but it also returns a number when a register value is seen. The result is an integer, not a serialized number.

When you have defined a register with one of the `\...def` primitives but for some reasons needs to know the register index you can query that:

```
\the\indexofregister \scratchcounterone,  
\the\indexofregister \scratchcountertwo,  
\the\indexofregister \scratchwidth,  
\the\indexofregister \scratchheight,  
\the\indexofregister \scratchdepth,  
\the\indexofregister \scratchbox
```

We lie a little here because in ConT<sub>E</sub>Xt the box index `\scratchbox` is actually defined as: `\global\permanent\constant` integer 257 but it still is a number so it fits in.

0, 0, 0, 0, 0, 257

#### 614 `\inherited`

When this prefix is used in a definition using `\let` the target will inherit all the properties of the source.

#### 615 `\initcatcodetable`

This initializes the catcode table with the given index.

#### 616 `\initialpageskip`

When a page starts the value of this register are used to initialize `\pagetotal`, `\pagestretch` and `\pageshrink`. This make nicer code than using a `\topskip` with weird values.

#### 617 `\initialtopskip`

When set this one will be used instead of `\topskip`. The rationale is that the `\topskip` is often also used for side effects and compensation.

#### 618 `\input`

There are several ways to use this primitive:

```
\input test  
\input {test}  
\input "test"  
\input 'test'
```

When no suffix is given, T<sub>E</sub>X will assume the suffix is `.tex`. The second one is normally used.

#### 619 `\inputlineno`

This integer holds the current linenummer but it is not always reliable.

#### 620 `\insert`

This stores content in the insert container with the given index. In LuaMetaT<sub>E</sub>X inserts bubble up to outer boxes so we don't have the 'deeply buried insert issue'.

**621 `\insertbox`**

This is the accessor for the box (with results) of an insert with the given index. This is equivalent to the `\box` in the traditional method.

**622 `\insertcopy`**

This is the accessor for the box (with results) of an insert with the given index. It makes a copy so the original is kept. This is equivalent to a `\copy` in the traditional method.

**623 `\insertdepth`**

This is the (current) depth of the inserted material with the given index. It is comparable to the `\dp` in the traditional method.

**624 `\insertdirection`**

This sets the direction of the inserted material with the given index.

**625 `\insertdistance`**

This is the space before the inserted material with the given index. This is equivalent to `\glue` in the traditional method.

**626 `\insertheight`**

This is the (current) depth of the inserted material with the given index. It is comparable to the `\ht` in the traditional method.

**627 `\insertheights`**

This is the combined height of the inserted material.

**628 `\insertlimit`**

This is the maximum height that the inserted material with the given index can get. This is equivalent to `\dimen` in the traditional method.

**629 `\insertlinedepth`**

This property is used in the balancer where the currently checked insert has no depth. It is experimental.

**630 `\insertlineheight`**

This is a reserved property.

**631 `\insertmaxdepth`**

This is the maximum depth that the inserted material with the given index can get.

**632 `\insertmode`**

In traditional  $\text{\TeX}$  inserts are controlled by a `\box`, `\dimen`, `\glue` and `\count` register with the same index. The allocators have to take this into account. When this primitive is set to one a different model is followed with its own namespace. There are more abstract accessors to interface to this.<sup>9</sup>

**633 `\insertmultiplier`**

This is the height (contribution) multiplier for the inserted material with the given index. This is equivalent to `\count` in the traditional method.

**634 `\insertpenalties`**

This dual purpose internal counter holds the sum of penalties for insertions that got split. When we're the output routine in reports the number of insertions that is kept in store.

**635 `\insertpenalty`**

This is the insert penalty associated with the inserted material with the given index.

**636 `\insertprogress`**

This returns the current accumulated insert height of the insert with the given index.

**637 `\insertshrink`**

When set this will be taken into account. It basically turns an insert into a kind of glue but without it being a valid break point.

**638 `\insertstorage`**

The value passed will enable (one) or disable (zero) the insert with the given index.

**639 `\insertstoring`**

The value passed will enable (one) or disable (zero) inserts.

**640 `\insertstretch`**

When set this will be taken into account. It basically turns an insert into a kind of glue but without it being a valid break point.

---

<sup>9</sup> The old model might be removed at some point.

**641 \insertunbox**

This is the accessor for the box (with results) of an insert with the given index. It makes a copy so the original is kept. The content is unpacked and injected. This is equivalent to an \unvbox in the traditional method.

**642 \insertuncopy**

This is the accessor for the box (with results) of an insert with the given index. It makes a copy so the original is kept. The content is unpacked and injected. This is equivalent to the \unvcopy in the traditional method.

**643 \insertwidth**

This is the (current) width of the inserted material with the given index. It is comparable to the \wd in the traditional method.

**644 \instance**

This prefix flags a macro as an instance which is mostly relevant when a macro package want to categorize macros.

**645 \integerdef**

You can alias to a count (integer) register with \countdef:

```
\countdef\MyCount134
```

Afterwards the next two are equivalent:

```
\MyCount    = 99
\count1234 = 99
```

where \MyCount can be a bit more efficient because no index needs to be scanned. However, in terms of storage the value (here 99) is always in the register so \MyCount has to get there. This indirectness has the benefit that directly setting the value is reflected in the indirect accessor.

```
\integerdef\MyCount = 99
```

This primitive also defines a numeric equivalent but this time the number is stored with the equivalent. This means that:

```
\let\MyCopyOfCount = \MyCount
```

will store the *current* value of \MyCount in \MyCopyOfCount and changing either of them is not reflected in the other.

The usual \advance, \multiply and \divide can be used with these integers and they behave like any number. But compared to registers they are actually more a constant.

**646 \interactionmode**

This internal integer can be used to set or query the current interaction mode:

`\batchmode`      0   omits all stops and terminal output  
`\nonstopmode`    1   omits all stops  
`\scrollmode`     2   omits error stops  
`\errorstopmode` 3   stops at every opportunity to interact

#### 647 `\interlinepenalties`

This is a more granular variant of `\interlinepenalty`: an array of penalties to be put between successive line from the start of a paragraph. The list starts with the number of penalties that gets passed.

#### 648 `\interlinepenalty`

This is the penalty that is put between lines.

#### 649 `\jobname`

This gives the current job name without suffix: `luametatex`.

#### 650 `\kern`

A kern is injected with the given dimension. For variants that switch to a mode we have `\hkern` and `\vkern`.

#### 651 `\language`

Sets (or returns) the current language, a number. In `LuaTeX` and `LuaMetaTeX` the current language is stored in the glyph nodes.

#### 652 `\lastarguments`

```

\def\MyMacro    #1{\the\lastarguments (#1) }           \MyMacro{1}      \crlf
\def\MyMacro    #1#2{\the\lastarguments (#1) (#2)}     \MyMacro{1}{2}    \crlf
\def\MyMacro#1#2#3{\the\lastarguments (#1) (#2) (#3)} \MyMacro{1}{2}{3} \par

\def\MyMacro    #1{(#1)           \the\lastarguments} \MyMacro{1}      \crlf
\def\MyMacro    #1#2{(#1) (#2)     \the\lastarguments} \MyMacro{1}{2}    \crlf
\def\MyMacro#1#2#3{(#1) (#2) (#3) \the\lastarguments} \MyMacro{1}{2}{3} \par
  
```

The value of `\lastarguments` can only be trusted in the expansion until another macro is seen and expanded. For instance in these examples, as soon as a character (like the left parenthesis) is seen, horizontal mode is entered and `\everypar` is expanded which in turn can involve macros. You can see that in the second block (that is: unless we changed `\everypar` in the meantime).

```

1(1)
2(1) (2)
3(1) (2) (3)
  
```

```

(1) 0
(1) (2) 2
(1) (2) (3) 3
  
```

**653 `\lastatomclass`**

This returns the class number of the last atom seen in the math input parser.

**654 `\lastboundary`**

This primitive looks back in the list for a user boundary injected with `\boundary` and when seen it returns that value or otherwise zero.

**655 `\lastbox`**

When issued this primitive will, if possible, pull the last box from the current list.

**656 `\lastchkdimension`**

When the last check for a dimension with `\ifchkdimension` was successful this primitive returns the value.

**657 `\lastchknumber`**

When the last check for an integer with `\ifchknumber` was successful this primitive returns the value.

**658 `\lastkern`**

This returns the last kern seen in the list (if possible).

**659 `\lastleftclass`**

This variable registers the first applied math class in a formula.

**660 `\lastlinecount`**

This state variable holds the most recent number of lines in a paragraph broken into lines.

**661 `\lastlinefit`**

The e-TeX manuals explains this parameter in detail but in practice it is enough to know that when set to 1000 spaces in the last line might match those in the previous line. Basically it counters the strong push of a `\parfillskip`.

**662 `\lastlinewidth`**

This state variable holds the width of the last line in the most recently paragraph broken into lines.

**663 `\lastloopiterator`**

In addition to `\currentloopiterator` we have a variant that stores the value in case an unexpanded loop is used:

```

\localcontrolledrepeat 8 { [\the\currentloopiterator\eq\the\lastloopiterator] }
\expandedrepeat      8 { [\the\currentloopiterator\eq\the\lastloopiterator] }
\unexpandedrepeat    8 { [\the\currentloopiterator\ne\the\lastloopiterator] }

```

```
[1=1] [2=2] [3=3] [4=4] [5=5] [6=6] [7=7] [8=8]
```

```
[1=1] [2=2] [3=3] [4=4] [5=5] [6=6] [7=7] [8=8]
```

```
[0≠1] [0≠2] [0≠3] [0≠4] [0≠5] [0≠6] [0≠7] [0≠8]
```

## 664 \lastnamedcs

The example code in the previous section has some redundancy, in the sense that there to be looked up control sequence name `mymacro` is assembled twice. This is no big deal in a traditional eight bit  $\text{\TeX}$  but in a Unicode engine multi-byte sequences demand some more processing (although it is unlikely that control sequences have many multi-byte utf8 characters).

```

\ifcsname mymacro\endcsname
  \csname mymacro\endcsname
\fi

```

Instead we can say:

```

\ifcsname mymacro\endcsname
  \lastnamedcs
\fi

```

Although there can be some performance benefits another advantage is that it uses less tokens and parsing. It might even look nicer.

## 665 \lastnodesubtype

When possible this returns the subtype of the last node in the current node list. Possible values can be queried (for each node type) via Lua helpers.

## 666 \lastnodetype

When possible this returns the type of the last node in the current node list. Possible values can be queried via Lua helpers.

## 667 \lastpageextra

This reports the last applied (permitted) overshoot.

## 668 \lastparcontext

When a paragraph is wrapped up the reason is reported by this state variable. Possible values are:

|      |        |      |         |      |         |      |       |
|------|--------|------|---------|------|---------|------|-------|
| 0x00 | normal | 0x04 | dbbox   | 0x08 | output  | 0x0C | math  |
| 0x01 | vmode  | 0x05 | vcenter | 0x09 | align   | 0x0D | lua   |
| 0x02 | vbox   | 0x06 | vadjust | 0x0A | noalign | 0x0E | reset |
| 0x03 | vtop   | 0x07 | insert  | 0x0B | span    |      |       |

**669 \lastpartrigger**

There are several reasons for entering a paragraphs and some are automatic and triggered by other commands that force  $\text{\TeX}$  into horizontal mode.

|      |          |      |          |      |        |      |        |
|------|----------|------|----------|------|--------|------|--------|
| 0x00 | normal   | 0x04 | mathchar | 0x08 | math   | 0x0C | valign |
| 0x01 | force    | 0x05 | char     | 0x09 | kern   | 0x0D | vrule  |
| 0x02 | indent   | 0x06 | boundary | 0x0A | hskip  |      |        |
| 0x03 | noindent | 0x07 | space    | 0x0B | unhbox |      |        |

**670 \lastpenalty**

This returns the last penalty seen in the list (if possible).

**671 \lastrightclass**

This variable registers the last applied math class in a formula.

**672 \lastskip**

This returns the last glue seen in the list (if possible).

**673 \lccode**

When the `\lowercase` operation is applied the lowercase code of a character is used for the replacement. This primitive is used to set that code, so it expects two character number. The code is also used to determine what characters make a word suitable for hyphenation, although in  $\text{\LuaTeX}$  we introduced the `\hj` code for that.

**674 \leaders**

See `\gleaders` for an explanation.

**675 \left**

Inserts the given delimiter as left fence in a math formula.

**676 \lefthyphenmin**

This is the minimum number of characters after the last hyphen in a hyphenated word.

**677 \leftmarginkern**

The dimension returned is the protrusion kern that has been added (if at all) to the left of the content in the given box.

**678 \leftskip**

This skip will be inserted at the left of every line.

## 679 `\lefttwindemerits`

Additional demerits for a glyph sequence at the left edge when a previous line also has that sequence.

## 680 `\leqno`

This primitive stores the (typeset) content (presumably a number) and when the display formula is wrapped that number will end up left of the formula.

## 681 `\let`

Where a `\def` creates a new macro, either or not with argument, a `\let` creates an alias. You are not limited to aliasing macros, basically everything can be aliased.

## 682 `\letcharcode`

Assigning a meaning to an active character can sometimes be a bit cumbersome; think of using some documented uppercase magic that one tends to forget as it's used only a few times and then never looked at again. So we have this:

```
{\letcharcode 65 1 \catcode 65 13 A : \meaning A}\crlf
{\letcharcode 65 2 \catcode 65 13 A : \meaning A}\par
```

here we define A as an active character with meaning 1 in the first line and 2 in the second.

```
1 : the character U+0031 1
2 : the character U+0032 2
```

Normally one will assign a control sequence:

```
{\letcharcode 66 \bf \catcode 66 13 {B bold}: \meaning B}\crlf
{\letcharcode 73 \it \catcode 73 13 {I italic}: \meaning I}\par
```

Of course `\bf` and `\it` are ConT<sub>E</sub>Xt specific commands:

```
bold: protected macro:\ifmmode \expandafter \mathbf \else \expandafter \normalbf \fi
italic: protected macro:\ifmmode \expandafter \mathit \else \expandafter \normalit
\fi
```

## 683 `\letcsname`

It is easy to see that we save two tokens when we use this primitive. As with the `..defcs..` variants it also saves a push back of the composed macro name.

```
\expandafter\let\csname MyMacro:1\endcsname\relax
\letcsname MyMacro:1\endcsname\relax
```

## 684 `\letfrozen`

You can explicitly freeze an unfrozen macro:

```
\def\MyMacro{...}
\letfrozen\MyMacro
```

A redefinition will now give:

! You can't redefine a frozen macro.

## 685 \letmathatomrule

You can change the class for a specific style. This probably only makes sense for user classes. It's one of those features that we used when experimenting with more control.

```
\letmathatomrule 4 = 4 4 0 0
\letmathatomrule 5 = 5 5 0 0
```

This changes the classes 4 and 5 into class 0 in the two script styles and keeps them the same in display and text. We leave it to the reader to ponder how useful this is.

## 686 \letmathparent

This primitive takes five arguments: the target class, and four classes that determine the pre penalty class, post penalty class, options class and a dummy class for future use.

## 687 \letmathspacing

By default inter-class spacing inherits from the ordinary class but you can remap specific combinations is you want:

```
\letmathspacing \mathfunctioncode
\mathordinarycode \mathordinarycode
\mathordinarycode \mathordinarycode
```

The first value is the target class, and the nest four tell how it behaves in display, text, script and script script style. Here `\mathfunctioncode` is a ConT<sub>E</sub>Xt specific class (26), one of the many.

## 688 \letprotected

Say that you have these definitions:

```
\def \MyMacroA{alpha}
\protected \def \MyMacroB{beta}
\edef \MyMacroC{\MyMacroA\MyMacroB}
\letprotected \MyMacroA
\edef \MyMacroD{\MyMacroA\MyMacroB}
\meaning \MyMacroC\crlf
\meaning \MyMacroD\par
```

The typeset meaning in this example is:

```
macro:alpha\MyMacroB
macro:\MyMacroA \MyMacroB
```

### 689 `\lettolastnamedcs`

The `\lastnamedcs` primitive is somewhat special as it is a (possible) reference to a control sequence which is why we have a dedicated variant of `\let`.

```
\csname relax\endcsname\let           \foo\lastnamedcs \meaning\foo
\csname relax\endcsname\expandafter\let\expandafter \oof\lastnamedcs \meaning\oof
\csname relax\endcsname\lettolastnamedcs           \ofo           \meaning\ofo
```

These give the following where the first one obviously is not doing what we want and the second one is kind of cumbersome.

```
\lastnamedcs
\relax
\relax
```

### 690 `\lettonothing`

This one let's a control sequence to nothing. Assuming that `\empty` is indeed empty, these two lines are equivalent.

```
\let           \foo\empty
\lettonothing\oof
```

### 691 `\limits`

This is a modifier: it flags the previous math atom to have its scripts above and below the (summation, product, integral etc.) symbol. In LuaMetaTeX this can be any atom (that is: any class). In display mode the location defaults to above and below.

Like any modifier it looks back for a math specific element. This means that the following will work well:

```
\sum \limits ^2 _3
\sum ^2 \limits _3
\sum ^2 _3 \limits
\sum ^2 _3 \limits \nolimits \limits
```

because scripts are bound to these elements so looking back just sees the element.

### 692 `\linebreakchecks`

The value of this parameter is passed to the linebreak callback so that one can act on it if needed.

### 693 `\linebreakoptional`

This selects the optional text range that is to be used. Optional content is marked with optionalboundary nodes.

### 694 `\linebreakpasses`

When set to a positive value it will apply additional line break runs defined with `\parpasses` until the criteria set in there are met.

**695 \linedirection**

This sets the text direction (1 for r2l) to the given value but keeps preceding glue into the range.

**696 \linepenalty**

Every line gets this penalty attached, so normally it is a small value, like here: 10.

**697 \lineskip**

This is the amount of glue that gets added when the distance between lines falls below \lineskiplimit.

**698 \lineskiplimit**

When the distance between two lines becomes less than \lineskiplimit a \lineskip glue item is added.

```
\ruledvbox{
  \lineskiplimit 0pt \lineskip3pt \baselineskip0pt
  \ruledhbox{line 1}
  \ruledhbox{line 2}
  \ruledhbox{\tx line 3}
}
```

Normally the \baselineskip kicks in first but here we've set that to zero, so we get two times a 3pt glue injected.

```
line 1
line 2
line 3
```

**699 \localbreakpar**

This forces a newline in a paragraph without side effects so that for instance \widowpenalties work as expected in scenarios where using a \par would have been the solution. This is an experimental primitive!

**700 \localbrokenpenalty**

TODO

**701 \localcontrol**

This primitive takes a single token:

```
\edef\testa{\scratchcounter123 \the\scratchcounter}
\edef\testc{\testa \the\scratchcounter}
\edef\testd{\localcontrol\testa \the\scratchcounter}
```

The three meanings are:

123

```
\testa macro:\scratchcounter 123 123
\testc macro:\scratchcounter 123 123123
\testd macro:123
```

The `\localcontrol` makes that the following token gets expanded so we don't see the yet to be expanded assignment show up in the macro body.

## 702 `\localcontrolled`

The previously described local control feature comes with two extra helpers. The `\localcontrolled` primitive takes a token list and wraps this into a local control sidetrack. For example:

```
\edef\testa{\scratchcounter123 \the\scratchcounter}
\edef\testb{\localcontrolled{\scratchcounter123}\the\scratchcounter}
```

The two meanings are:

```
\testa macro:\scratchcounter 123 123
\testb macro:123
```

The assignment is applied immediately in the expanded definition.

## 703 `\localcontrolledendless`

As the name indicates this will loop forever. You need to explicitly quit the loop with `\quitloop` or `\quitloopnow`. The first quitter aborts the loop at the start of a next iteration, the second one tries to exit immediately, but is sensitive for interference with for instance nested conditionals. Of course in the next case one can just adapt the final iterator value instead. Here we step by 2:

```
\expandedloop 1 20 2 {%
  \ifnum\currentloopiterator>10
    \quitloop
  \else
    [!]
  \fi
}
```

This results in:

```
[!] [!] [!] [!] [!]
```

## 704 `\localcontrolledloop`

As with more of the primitives discussed here, there is a manual in the 'lowlevel' subset that goes into more detail. So, here a simple example has to do:

```
\localcontrolledloop 1 100 1 {%
  \ifnum\currentloopiterator>6\relax
    \quitloop
  \else
```

```

[\number\currentloopnesting:\number\currentloopiterator]
\localcontrolledloop 1 8 1 {%
  (\number\currentloopnesting:\number\currentloopiterator)
}\par
\fi
}

```

Here we see the main loop primitive being used nested. The code shows how we can `\quitloop` and have access to the `\currentloopiterator` as well as the nesting depth `\currentloopnesting`.

```

[1:1] (2:1) (2:2) (2:3) (2:4) (2:5) (2:6) (2:7) (2:8)
[1:2] (2:1) (2:2) (2:3) (2:4) (2:5) (2:6) (2:7) (2:8)
[1:3] (2:1) (2:2) (2:3) (2:4) (2:5) (2:6) (2:7) (2:8)
[1:4] (2:1) (2:2) (2:3) (2:4) (2:5) (2:6) (2:7) (2:8)
[1:5] (2:1) (2:2) (2:3) (2:4) (2:5) (2:6) (2:7) (2:8)
[1:6] (2:1) (2:2) (2:3) (2:4) (2:5) (2:6) (2:7) (2:8)

```

Be aware of the fact that `\quitloop` will end the loop at the *next* iteration so any content after it will show up. Normally this one will be issued in a condition and we want to end that properly. Also keep in mind that because we use local control (a nested  $\text{\TeX}$  expansion loop) anything you feed back can be injected out of order.

The three numbers can be separated by an equal sign which is a trick to avoid look ahead issues that can result from multiple serialized numbers without spaces that indicate the end of sequence of digits.

## 705 `\localcontrolledrepeat`

This one takes one instead three arguments which looks a bit better in simple looping.

## 706 `\localinterlinepenalty`

TODO

## 707 `\localleftbox`

This sets the box that gets injected at the left of every line.

## 708 `\localleftboxbox`

This returns the box set with `\localleftbox`.

## 709 `\localmiddlebox`

This sets the box that gets injected at the left of every line but its width is ignored.

## 710 `\localmiddleboxbox`

This returns the box set with `\localmiddlebox`.

**711 \localpretolerance**

TODO

**712 \localrightbox**

This sets the box that gets injected at the right of every line.

**713 \localrightboxbox**

This returns the box set with \localrightbox.

**714 \localtolerance**

TODO

**715 \long**

This original prefix gave the macro being defined the property that it could not have \par (or the often equivalent empty lines) in its arguments. It was mostly a protection against a forgotten right curly brace, resulting in a so called run-away argument. That mattered on a paper terminal or slow system where such a situation should be caught early. In LuaT<sub>E</sub>X it was already optional, and in LuaMetaT<sub>E</sub>X we dropped this feature completely (so that we could introduce others).

**716 \looseness**

The number of lines in the current paragraph will be increased by given number of lines. For this to succeed there needs to be enough stretch in the spacing to make that happen. There is some wishful thinking involved.

**717 \lower**

This primitive takes two arguments, a dimension and a box. The box is moved down. The operation only succeeds in horizontal mode.

**718 \lowercase**

This token processor converts character tokens to their lowercase counterparts as defined per \lcode. In order to permit dirty tricks active characters are also processed. We don't really use this primitive in ConT<sub>E</sub>Xt, but for consistency we let it respond to \expand:<sup>10</sup>

```
\edef          \foo      {\lowercase{tex TeX \TEX}} \meaningless\foo
\lowercase{\edef\foo      {tex TeX \TEX}} \meaningless\foo
\edef          \foo{\expand\lowercase{tex TeX \TEX}} \meaningless\foo
```

Watch how \lowercase is not expandable but can be forced to. Of course, as the logo macro is protected the T<sub>E</sub>X logo remains mixed case.

<sup>10</sup> Instead of providing \lowercased and \uppercased primitives that would clash with macros anyway.

```
\lowercase {tex TeX \TeX }
tex tex \TeX
tex tex \TeX
```

## 719 \lpcode

This one can be used to set the left protrusion factor of a glyph in a font and takes three arguments: font, character code and factor. It is kind of obsolete because we can set up vectors at definition time and tweaking from  $\TeX$  can have side effects because it globally adapts the font.

## 720 \luaboundary

This primitive inserts a boundary that takes two integer values. Some mechanisms (like math constructors) can trigger a callback when preceded by such a boundary. As we go more mechanisms might do such a check but we don't want a performance hit on Con $\TeX$ t as we do so (nor unwanted interference).

## 721 \luabytecode

This behaves like `\luafunction` but here the number is a byte code register. These bytecodes are in the `lua.bytecode` array.

## 722 \luabytecodecall

This behaves like `\luafunctioncall` but here the number is a byte code register. These bytecodes are in the `lua.bytecode` array.

## 723 \luacopyinputnodes

When set to a positive value this will ensure that when nodes are printed from Lua to  $\TeX$  copies are used.

## 724 \luadef

This command relates a (user) command to a Lua function registered in the `lua.lualib_get_functions_table()`, so after:

```
\luadef\foo123
```

the `\foo` command will trigger the function at index 123. Of course a macro package has to make sure that these definitions are unique.<sup>11</sup>

This command is accompanied by `\luafunctioncall` and `\luafunction`. When we have function 123 defined as

```
function() tex.sprint("!") end
```

the following:

<sup>11</sup> Plain  $\TeX$  established a norm for allocating registers, like `\newdimen` but there is no such convention for Lua functions.

```
(\luafunctioncall \foocode ?)
(\normalluafunction\foocode ?)
(\foo ?)
```

gives three times (!?). But this:

```
\edef\oof{\foo } \meaning\oof % protected
\edef\oof{\luafunctioncall \foocode} \meaning\oof % protected
\edef\oof{\normalluafunction\foocode} \meaning\oof % expands
```

returns:

```
macro:!  
macro:\luafunctioncall 1740  
macro:!
```

Because the definition command is like any other

```
\permanent\protected\luadef\foo123
```

boils down to:

```
permanent protected luacall 123
```

## 725 \luaescapestring

This command converts the given (token) list into something that is acceptable for Lua. It is inherited from Lua<sub>T</sub><sub>E</sub>X and not used in ConT<sub>E</sub>Xt.

```
\directlua { tex.print ("luaescapestring {\tt This is a "test".}) } }
```

Results in: This is a "test". (Watch the grouping.)

## 726 \luafunction

The integer passed to this primitive is the index in the table returned by `lua.lualib_get_functions_table()`. Of course a macro package has to provide reliable management for this. This is a so called convert command so it expands in an expansion context (like an `\edef`).

## 727 \luafunctioncall

The integer passed to this primitive is the index in the table returned by `lua.lualib_get_functions_table()`. Of course a macro package has to provide reliable management for this. This primitive doesn't expand in an expansion context (like an `\edef`).

## 728 \luametatexmajorversion

This is the numeric major version number, so it's an integer: 2, which will only change when we have very drastic changes. The whole repertoire of numbers is:

```
\the\luametatexmajorversion 2  
\the\luametatexminorversion 11
```

|                                     |     |
|-------------------------------------|-----|
| <code>\the\luametateXrelease</code> | 8   |
| <code>\the\luatexversion</code>     | 211 |
| <code>\the\luatexrevision</code>    | 0   |

The last two are there because they might be tested but the first three are the official ones.

### 729 `\luametateXminorversion`

This is a numeric minor version number, so it's an integer: 11. It changes when we add functionality. Intermediate updates

### 730 `\luametateXrelease`

This is a numeric release number, so it's an integer: 8. It changes when we are developing functionality.

### 731 `\luatexbanner`

This gives: This is LuaMetaTeX, Version 2.11.08.

### 732 `\luatexrevision`

This is an integer. The current value is: 0.

### 733 `\luatexversion`

This is an integer. The current value is: 211.

### 734 `\mark`

The given token list is stored in a node in the current list and might become content of `\topmark`, `\botmark` or `\firstmark` when a page split off, or in the case of a box split in `\splitbotmark` or `\splitfirstmark`. In LuaMetaTeX deeply buried marks bubble up to an outer box level.

### 735 `\marks`

This command is similar to `\mark` but first expects a number of a mark register. Multiple marks were introduced in e-TeX.

### 736 `\mathaccent`

This takes a number and a math object to put the accent on. The four byte number has a dummy class byte, a family byte and two index bytes. It is replaced by `\Umathaccent` that handles wide fonts.

### 737 `\mathatom`

This operation wraps following content in a atom with the given class. It is part of LuaMetaTeX's extended math support. There are three class related key/values: `class`, `leftclass` and `rightclass`

(or all for all of them). When none is given this command expects a class number before scanning the content. The options key expects a bitset but there are also direct option keys, like `limits`, `nolimits`, `unpack`, `unroll`, `single`, `nooverflow`, `void` and `phantom`. A source id can be set, one or more `attr` assigned, and for specific purposes `textfont` and `mathfont` directives are accepted. Features like this are discussed in dedicated manuals.

### 738 `\mathatomglue`

This returns the glue that will be inserted between two atoms of a given class for a specific style.

```
\the\mathatomglue \textstyle 1 1
\the\mathatomglue \textstyle 0 2
\the\mathatomglue \scriptstyle 1 1
\the\mathatomglue \scriptstyle 0 2

1.66667mu
2.22223mu plus 1.11111mu minus 1.11111mu
1.66667mu
0.55556mu minus 0.27777mu
```

### 739 `\mathatomskip`

This injects a glue with the given style and class pair specification: `xx xx xx xx xx xx`.

```
$x x$
$x \mathatomskip \textstyle 1 1 x$
$x \mathatomskip \textstyle 0 2 x$
$x \mathatomskip \scriptstyle 1 1 x$
$x \mathatomskip \scriptstyle 0 2 x$
```

### 740 `\mathbackwardpenalties`

See `\mathforwardpenalties` for an explanation.

### 741 `\mathbeginclass`

This variable can be set to signal the class that starts the formula (think of an imaginary leading atom).

### 742 `\mathbin`

This operation wraps following content in a atom with class ‘binary’.

### 743 `\mathboundary`

This primitive is part of an experiment with granular penalties in math. When set nested fences will use the `\mathdisplaypenaltyfactor` or `\mathinlinepenaltyfactor` to increase nested penalties. A bit more control is possible with `\mathboundary`:

```
0 begin factor 1000
1 end factor 1000
```

```
2 begin given factor
3 end given factor
```

These will be used when the mentioned factors are zero. The last two variants expect factor to be given.

#### 744 `\mathchar`

Replaced by `\Umathchar` this old one takes a four byte number: one byte for the class, one for the family and two for the index. The specified character is appended to the list.

#### 745 `\mathcharclass`

Returns the slot (in the font) of the given math character.

```
\the\mathcharclass\Umathchar 4 2 123
```

The first passed number is the class, so we get: 4.

#### 746 `\mathchardef`

Replaced by `\Umathchardef` this primitive relates a control sequence with a four byte number: one byte for the class, one for the family and two for the index. The defined command will insert that character.

#### 747 `\mathcharfam`

Returns the family number of the given math character.

```
\the\mathcharfam\Umathchar 4 2 123
```

The second passed number is the family, so we get: 2.

#### 748 `\mathcharslot`

Returns the slot (or index in the font) of the given math character.

```
\the\mathcharslot\Umathchar 4 2 123
```

The third passed number is the slot, so we get: 123.

#### 749 `\mathcheckfencesmode`

When set to a positive value there will be no warning if a right fence (`\right` or `\Uright`) is missing.

#### 750 `\mathchoice`

This command expects four subformulas, for display, text, script and scriptscript and it will eventually use one of them depending on circumstances later on. Keep in mind that a formula is first scanned and when that is finished the analysis and typesetting happens.

**751 `\mathclass`**

There are build in classes and user classes. The first possible user class is 20 and the last one is 60. You can better not touch the special classes ‘all’ (61), ‘begin’ (62) and ‘end’ (63). The basic 8 classes that original  $\text{\TeX}$  provides are of course also present in  $\text{\LuaMetaTeX}$ . In addition we have some that relate to constructs that the engine builds.

---

|             |       |   |   |
|-------------|-------|---|---|
| ordinary    | ord   | 0 | the default                               |
| operator    | op    | 1 | small and large operators                 |
| binary      | bin   | 2 |   |
| relation    | rel   | 3 |   |
| open        |       | 4 |   |
| close       |       | 5 |   |
| punctuation | punct | 6 |   |
| variable    |       | 7 | adapts to the current family              |
| active      |       | 8 | character marked as such becomes active   |
| inner       |       | 9 | this class is not possible for characters |

---

|          |  |    |  |
|----------|--|----|--|
| under    |  | 10 |  |
| over     |  | 11 |  |
| fraction |  | 12 |  |
| radical  |  | 13 |  |
| middle   |  | 14 |  |
| accent   |  | 16 |  |
| fenced   |  | 17 |  |
| ghost    |  | 18 |  |
| vcenter  |  | 19 |  |

---

There is no standard for user classes but  $\text{\ConTeXt}$  users should be aware of quite some additional ones that are set up. The engine initialized the default properties of classes (spacing, penalties, etc.) the same as original  $\text{\TeX}$ .

Normally characters have class bound to them but you can (temporarily) overload that one. The `\mathclass` primitive expects a class number and a valid character number or math character and inserts the symbol as if it were of the given class; so the original class is replaced.

`\ruledhbox{$(x)$}` and `\ruledhbox{$\mathclass 1 `(x\mathclass 1 `)$}`

Changing the class is likely to change the spacing, compare  $\mathbb{X}$  and  $\mathbb{X}$ .

**752 `\mathclose`**

This operation wraps following content in a atom with class ‘close’.

**753 `\mathcode`**

This maps a character to one in a family: the assigned value has one byte for the class, one for the family and two for the index. It has little use in an OpenType math setup.

**754 `\mathdictgroup`**

This is an experimental feature that in due time will be explored in  $\text{\ConTeXt}$ . It currently has no consequences for rendering.

### 755 `\mathdictionary`

This is an experimental feature that in due time will be explored in ConT<sub>E</sub>Xt. It currently has no consequences for rendering.

### 756 `\mathdictproperties`

This is an experimental feature that in due time will be explored in ConT<sub>E</sub>Xt. It currently has no consequences for rendering.

### 757 `\mathdirection`

When set to 1 this will result in r2l typeset math formulas but of course you then also need to set up math accordingly (which is the case in ConT<sub>E</sub>Xt).

### 758 `\mathdiscretionary`

The usual `\discretionary` command is supported in math mode but it has the disadvantage that one needs to make sure that the content triplet does the math right (especially the style). This command takes an optional class specification.

```
\mathdiscretionary          {+} {+} {+}
\mathdiscretionary class \mathbinarycode {+} {+} {+}
```

It uses the same logic as `\mathchoice` but in this case we handle three snippets in the current style.

A fully automatic mechanism kicks in when a character has a `\hmcode` set:

| bit | meaning | explanation  |
|-----|---------|--|
| 1   | normal  | a discretionary is created with the same components    |
| 2   | italic  | following italic correction is kept with the component |

So we can say:

```
\hmcode `+ 3
```

When the italic bit is set italic correction is kept at a linebreak.

### 759 `\mathdisplaymode`

Display mode is entered with two dollars (other characters can be used but the dollars are a convention). Mid paragraph display formulas get a different treatment with respect to the width and indentation than stand alone. When `\mathdisplaymode` is larger than zero the double dollars (or equivalents) will behave as inline formulas starting out in `\displaystyle` and with `\everydisplay` expanded.

### 760 `\mathdisplaypenaltyfactor`

This one is similar to `\mathinlinepenaltyfactor` but is used when we're in display style.

## 761 `\mathdisplayskipmode`

A display formula is preceded and followed by vertical glue specified by `\abovedisplayskip` and `\belowdisplayskip` or `\abovedisplayshortskip` and `\belowdisplayshortskip`. Spacing ‘above’ is always inserted, even when zero, but the spacing ‘below’ is only inserted when it is non-zero. There’s also `\baselineskip` involved. The way spacing is handled can be influenced with `\mathdisplayskipmode`, which takes the following values:

| value | meaning                                      |
|-------|--|
| 0     | does the same as any T <sub>E</sub> X engine |
| 1     | idem   |
| 2     | only insert spacing when it is not zero      |
| 3     | never insert spacing                         |

## 762 `\mathdoublescriptmode`

When this parameter has a negative value double scripts trigger an error, so with `\superscript`, `\nosuperscript`, `\indexedsuperscript`, `\superprescript`, `\nosuperprescript`, `\indexedsuperprescript`, `\subscript`, `\nosubscript`, `\indexedsubscript`, `\subprescript`, `\nosubprescript`, `\indexedsubprescript` and `\primescript`, as well as their (multiple) `_` and `^` aliases.

A value of zero does the normal and inserts a dummy atom (basically a `{}`) but a positive value is more interesting. Compare these:

```
{\mathdoublescriptmode 0      $x_x_x$}
{\mathdoublescriptmode"000000 $x_x_x$}
{\mathdoublescriptmode"030303 $x_x_x$}
{$x_x_x$}
```

The three pairs of bytes indicate the main class, left side class and right side class of the inserted atom, so we get this:  $x_{xx} x_{xx} x_x x_{xx}$ . The last line gives what ConT<sub>E</sub>Xt is configured for.

## 763 `\mathendclass`

This variable can be set to signal the class that ends the formula (think of an imaginary trailing atom).

## 764 `\matheqnogapstep`

The display formula number placement heuristic puts the number on the same line when there is place and then separates it by a quad. In LuaT<sub>E</sub>X we decided to keep that quantity as it can be tight into the math font metrics but introduce a multiplier `\matheqnogapstep` that defaults to 1000.

## 765 `\mathfontcontrol`

This bitset controls how the math engine deals with fonts, and provides a way around dealing with inconsistencies in the way they are set up. The `\fontmathcontrol` makes it possible to bind options of a specific math font. In practice, we just set up the general approach which is possible because we normalize the math fonts and ‘fix’ issues at runtime.

```

0x00000001 usefontcontrol
0x00000002 overrule
0x00000004 underrule
0x00000008 radicalrule
0x00000010 fractionrule
0x00000020 accentskewhalf
0x00000040 accentskewapply
0x00000080 applyordinarykernpair
0x00000100 applyverticalitalickern
0x00000200 applyordinaryitalickern
0x00000400 applycharitalickern
0x00000800 reboxcharitalickern
0x00001000 applyboxeditalickern
0x00002000 staircasekern
0x00004000 applytextitalickern
0x00008000 checktextitalickern
0x00010000 checkspaceitalickern
0x00020000 applyscriptitalickern
0x00040000 analyzescrptnucleuschar
0x00080000 analyzescrptnucleuslist
0x00100000 analyzescrptnucleusbox
0x00200000 accenttopskewwithoffset
0x00400000 ignorekerndimensions
0x00800000 ignoreflataccents
0x01000000 extendaccents
0x02000000 extenddelimiters

```

## 766 \mathforwardpenalties

Inline math can have multiple atoms and constructs and one can configure the penalties between them based on classes. In addition it is possible to configure additional penalties starting from the beginning or end using `\mathforwardpenalties` and `\mathbackwardpenalties`. This is one of the features that we added in the perspective of breaking paragraphs heavy on math into lines. It is not that easy to come up with useable values.

These penalties are added to the regular penalties between atoms. Here is an example, as with other primitives that take more arguments the first number indicates how much follows.

```

$ a + b + c + d + e + f + g + h = x $ \par
\mathforwardpenalties 3 300 200 100
\mathbackwardpenalties 3 250 150 50
$ a + b + c + d + e + f + g + h = x $ \par

```

You'll notice that we apply more severe penalties at the edges:

$a + b + c + d + e + f + g + h = x$

$a + b + c + d + e + f + g + h = x$

## 767 `\mathgluemode`

We can influence the way math glue is handled. By default stretch and shrink is applied but this variable can be used to change that. The limit option ensures that the stretch and shrink doesn't go beyond their natural values.

```
0x01 stretch
0x02 shrink
0x04 limit
```

## 768 `\mathgroupingmode`

Normally a `{ }` or `\bgroup-\egroup` pair in math create a math list. However, users are accustomed to using it also for grouping and then a list being created might not be what a user wants. As an alternative to the more verbose `\begingroup-\endgroup` or even less sensitive `\beginmathgroup-\endmathgroup` you can set the math grouping mode to a non zero value which makes curly braces (and the aliases) behave as expected.

## 769 `\mathinlinepenaltyfactor`

A math formula can have nested (sub)formulas and one might want to discourage a line break inside those. If this value is non zero it becomes a multiplier, so a value of 1000 will make an inter class penalty of 100 into 200 when at nesting level 2 and 500 when at level 5.

## 770 `\mathinner`

This operation wraps following content in a atom with class 'inner'. In LuaMetaTeX we have more classes and this general wrapper one is therefore kind of redundant.

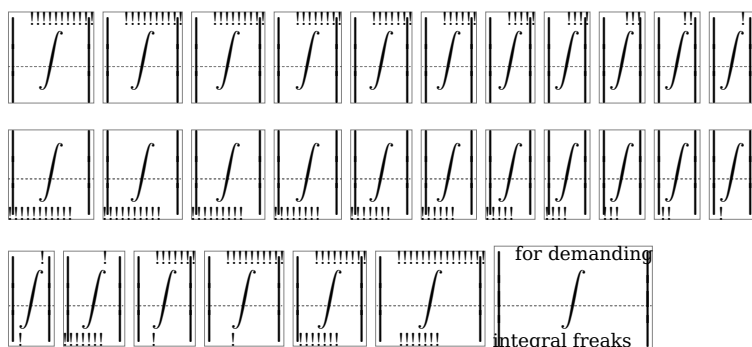
## 771 `\mathleftclass`

When set this class will be used when a formula starts.

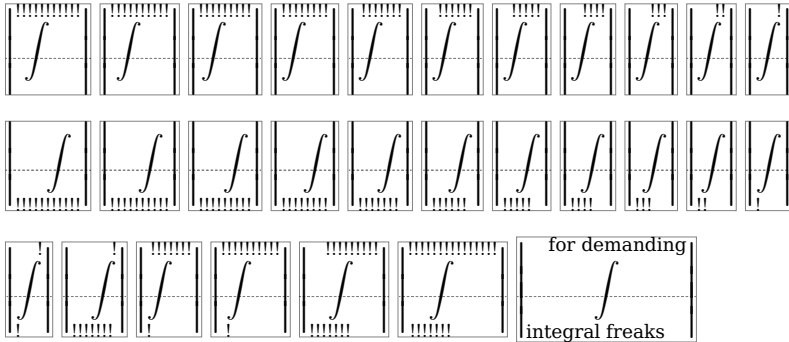
## 772 `\mathlimitsmode`

When this parameter is set to a value larger than zero real dimensions are used and longer limits will not stick out, which is a traditional T<sub>E</sub>X feature. We could have more advanced control but this will do.

Compare the zero setting:



with the positive variant:



Here we switched to Latin Modern because it's font dependent how serious this issue is. In Pagella all is fine in both modes.

### 773 `\mathmainstyle`

This inspector returns the outermost math style (contrary to `\mathstyle`), as we can see in the next examples where use these snippets:

```
\def\foo{(\the\mathmainstyle,\the\mathstyle)}
\def\oof{\sqrt{\foo}}{\foo}}
\def\of{\frac{\foo}{\foo}}
\def\fof{\mathchoice{\foo}{\foo}{\foo}{\foo}}
```

When we use the regular math triggers we get this:

```
$\displaystyle \foo + \oof + \of$
$\textstyle \foo + \oof + \of$
$\displaystyle \foo + \fof$
$\textstyle \foo + \fof$
$\scriptstyle \foo + \fof$
$\scriptscriptstyle \foo + \fof$
```

```
(2, 0) + (2,0)√(2, 0) + (2,5)
(2, 2) + (2,2)√(2, 2) + (2,5)
(2, 0) + (2, 0)
(2, 2) + (2, 2)
(2, 4) + (2, 4)
(2, 6) + (2, 6)
```

But we can also do this:

```
\Ustartmathmode \displaystyle \foo + \oof + \of \Ustopmathmode
\Ustartmathmode \textstyle \foo + \oof + \of \Ustopmathmode
\Ustartmathmode \displaystyle \foo + \fof \Ustopmathmode
\Ustartmathmode \textstyle \foo + \fof \Ustopmathmode
\Ustartmathmode \scriptstyle \foo + \fof \Ustopmathmode
\Ustartmathmode \scriptscriptstyle \foo + \fof \Ustopmathmode

(0, 0) + (0,0)√(0, 0) + (0,5)
(2, 2) + (2,2)√(2, 2) + (2,5)
```

$$(0, 0) + (0, 0)$$

$$(2, 2) + (2, 2)$$

$$(4, 4) + (4, 4)$$

$$(6, 6) + (6, 6)$$

## 774 `\mathop`

This operation wraps following content in a atom with class ‘operator’.

## 775 `\mathopen`

This operation wraps following content in a atom with class ‘open’.

## 776 `\mathoptions`

The math renderer can set some options in the process and these are kept with the result in the math nodes. The snapping options in this set can be controlled by the user. The engine itself doesn’t anything with these.

0x00 normal

0x01 short

0x02 orphaned

0x04 display

0x08 cramped

0x10 snapping

0x20 nosnapping

## 777 `\mathord`

This operation wraps following content in a atom with class ‘ordinary’.

## 778 `\mathparentstyle`

This inspector returns the math style used in a construct, so is is either equivalent to `\mathmainstyle` or a nested `\mathstyle`. For instance in a nested fraction we get this (in ConT<sub>E</sub>Xt) in display formulas:

$$\frac{\frac{\frac{(0, 1, 5)}{(0, 1, 5)}}{(0, 1, 5)}}{(0, 1, 5)} + (0, 0, 0)$$

but this in inline formulas:

$$\frac{\frac{\frac{(2, 5, 7)}{(2, 5, 7)}}{(2, 5, 7)}}{(2, 5, 7)} + (2, 2, 2)$$

where the first element in a nested fraction.

## 779 `\mathpenaltiesmode`

Normally the T<sub>E</sub>X math engine only inserts penalties when in textstyle. You can force penalties in displaystyle with this parameter. In inline math we always honor penalties, with mode 0 and mode 1 we get this:

$$\begin{array}{c}
 x + 2x = 0 \\
 \text{mp:0} \quad \text{mp:700} \quad \text{mp:500 mp:0} \\
 x + 2x = 1 \\
 \text{mp:0} \quad \text{mp:700} \quad \text{mp:500 mp:0}
 \end{array}$$

However in ConT<sub>E</sub>Xt, where all is done in inline math mode, we set this parameter to 1, otherwise we wouldn't get these penalties, as shown next:

$$x + 2x = 0$$

$$x + 2x = 1$$

If one uses a callback it is possible to force penalties from there too.

## 780 `\mathpretolerance`

This is used instead of `\pretolerance` when a breakpoint is calculated when a math formula starts.

## 781 `\mathpunct`

This operation wraps following content in a atom with class 'punctuation'.

## 782 `\mathrel`

This operation wraps following content in a atom with class 'relation'.

## 783 `\mathrightclass`

When set this class will be used when a formula ends.

## 784 `\mathrulesfam`

When set, this family will be used for setting rule properties in fractions, under and over.

## 785 `\mathrulesmode`

When set to a non zero value rules (as in fractions and radicals) will be based on the font parameters in the current family.

## 786 `\mathscale`

In LuaMetaT<sub>E</sub>X we can either have a family of three (text, script and scriptscript) fonts or we can use one font that we scale and where we also pass information about alternative shapes for the smaller sizes. When we use this more compact mode this primitive reflects the scale factor used.

What gets reported depends on how math is implemented, where in ConT<sub>E</sub>Xt we can have either normal or compact mode: 1000 700 550 1000 700 550. In compact mode we have the same font three times so then it doesn't matter which of the three is passed.

## 787 `\mathscriptsmode`

There are situations where you don't want T<sub>E</sub>X to be clever and optimize the position of super- and subscripts by shifting. This parameter can be used to influence this.

|                                |                                |                                |
|--------------------------------|--------------------------------|--------------------------------|
| $0: x_2^2 + y_x^x + z_2 + w^2$ | $0: x_2^2 + y_x^x + z_2 + w^2$ | $1: x_2^2 + y_x^x + z_2 + w^2$ |
| $0: x_f^f + y_x^x + z_f + w^f$ | $0: x_f^f + y_x^x + z_f + w^f$ | $1: x_f^f + y_x^x + z_f + w^f$ |
| 1 over 0                       | 2 over 0                       | 2 over 1                       |

The next table shows what parameters kick in when:

|       | or (1)         | and (2)            | otherwise   |
|-------|----------------|--------------------|---|
| super | sup shift up   | sup shift up       | sup shift up, sup bot min                         |
| sub   | sub shift down | sub sup shift down | sub shift down, sub top max                       |
| both  | sub shift down | sub sup shift down | sub sup shift down, sub sup vgap, sup sub bot max |

### 788 `\mathslackmode`

When positive this parameter will make sure that script spacing is discarded when there is no reason to add it.

|                 |                 |                       |
|-----------------|-----------------|-----------------------|
| $x^2 + x^2 x^2$ | $x^2 + x^2 x^2$ | $x^2 + x^2 x^2$       |
| disabled (0)    | enabled (1)     | enabled over disabled |

### 789 `\mathspacingmode`

Zero inter-class glue is not injected but setting this parameter to a positive value bypasses that check. This can be handy when checking (tracing) how (and what) spacing is applied. Keep in mind that glue in math is special in the sense that it is not a valid breakpoint. Line breaks in (inline) math are driven by penalties.

### 790 `\mathstack`

There are a few commands in  $\text{T}_{\text{E}}\text{X}$  that can behave confusing due to the way they are scanned. Compare these:

```
$ 1 \over 2 $
$ 1 + x \over 2 + x$
$ {1 + x} \over {2 + x}$
$ {{1 + x} \over {2 + x}}$
```

A single 1 is an atom as is the curly braced 1 + x. The two arguments to `\over` eventually will get typeset in the style that this fraction constructor uses for the numerator and denominator but on might actually also like to relate that to the circumstances. It is comparable to using a `\mathchoice`. In order not to waste runtime on four variants, which itself can have side effects, for instance when counters are involved,  $\text{LuaT}_{\text{E}}\text{X}$  introduced `\mathstack`, used like:

```
$\mathstack {1 \over 2}$
```

This `\mathstack` command will scan the next brace and opens a new math group with the correct (in this case numerator) math style. The `\mathstackstyle` primitive relates to this feature that defaults to ‘smaller unless already scriptscript’.

**791 `\mathstackstyle`**

This returns the (normally) numerator style but the engine can be configured to default to another style. Although all these in the original T<sub>E</sub>X engines hard coded style values can be changed in Lua-MetaT<sub>E</sub>X it is unlikely to happen. So this primitive will normally return the (current) style ‘smaller unless already scriptscript’.

**792 `\mathstyle`**

This returns the current math style, so `$\the\mathstyle$` gives 2.

**793 `\mathstylefontid`**

This returns the font id (a number) of a style/family combination. What you get back depends on how a macro package implements math fonts.

```
(\the\mathstylefontid\textstyle      \fam)
(\the\mathstylefontid\scriptstyle   \fam)
(\the\mathstylefontid\scriptscriptstyle\fam)
```

In ConT<sub>E</sub>Xt gives: (2) (2) (2).

**794 `\mathsurround`**

The kern injected before and after an inline math formula. In practice it will be set to zero, if only because otherwise nested math will also get that space added. We also have `\mathsurroundskip` which, when set, takes precedence. Spacing is controlled by `\mathsurroundmode`.

**795 `\mathsurroundmode`**

The possible ways to control spacing around inline math formulas in other manuals and mostly serve as playground.

**796 `\mathsurroundskip`**

When set this one wins over `\mathsurround`.

**797 `\maththreshold`**

This is a glue parameter. The amount determines what happens: when it is non zero and the inline formula is less than that value it will become a special kind of box that can stretch and/ or shrink within the given specification. The par builder will use these stretch and/ or shrink components but it is up to one of the Lua callbacks to deal with the content eventually (if at all). As this is somewhat specialized, more details can be found on ConT<sub>E</sub>Xt documentation.

**798 `\mathtolerance`**

This is used instead of `\tolerance` when a breakpoint is calculated when a math formula starts.

**799 \maxdeadcycles**

When the output routine is called this many times and no page is shipped out an error will be triggered. You therefore need to reset its companion counter `\deadcycles` if needed. Keep in mind that LuaMeta-TeX has no real `\shipout` because providing a backend is up to the macro package.

**800 \maxdepth**

The depth of the page is limited to this value.

**801 \meaning**

We start with a primitive that will be used in the following sections. The reported meaning can look a bit different than the one reported by other engines which is a side effect of additional properties and more extensive argument parsing.

```
\tolerant\permanent\protected\gdef\foo[#1]#*[#2]{(#1)(#2)} \meaning\foo
```

```
tolerant protected macro:[#1]#*[#2]->(#1)(#2)
```

**802 \meaningasis**

Although it is not really round trip with the original due to information being lost this primitive tries to return an equivalent definition.

```
\tolerant\permanent\protected\gdef\foo[#1]#*[#2]{(#1)(#2)} \meaningasis\foo
```

```
\global \permanent \tolerant \protected \def \foo [#1]#*[#2]{(#1)(#2)}
```

**803 \meaningful**

This one reports a bit less than `\meaningful`.

```
\tolerant\permanent\protected\gdef\foo[#1]#*[#2]{(#1)(#2)} \meaningful\foo
```

```
global permanent tolerant protected macro
```

**804 \meaningfull**

This one reports a bit more than `\meaning`.

```
\tolerant\permanent\protected\gdef\foo[#1]#*[#2]{(#1)(#2)} \meaningfull\foo
```

```
global permanent tolerant protected macro:[#1]#*[#2]->(#1)(#2)
```

**805 \meaningless**

This one reports a bit less than `\meaningless`.

```
\tolerant\permanent\protected\gdef\foo[#1]#*[#2]{(#1)(#2)} \meaningless\foo
```

`[#1]#*[#2]`

## 806 `\meaningless`

This one reports a bit less than `\meaning`.

`\tolerant\permanent\protected\gdef\foo[#1]#*[#2]{(#1)(#2)} \meaningless\foo`

`[#1]#*[#2]->(#1)(#2)`

## 807 `\medmuskip`

A predefined mu skip register that can be used in math (inter atom) spacing. The current value is 4.0mu plus 2.0mu minus 2.0mu. In traditional T<sub>E</sub>X most inter atom spacing is hard coded using the predefined registers.

## 808 `\message`

Prints the serialization of the (tokenized) argument to the log file and/or console.

## 809 `\middle`

Inserts the given delimiter as middle fence in a math formula. In LuaMetaT<sub>E</sub>X it is a full blown fence and not (as in e-T<sub>E</sub>X) variation of `\open`.

## 810 `\mkern`

This one injects a kern node in the current (math) list and expects a value in so called mu units.

## 811 `\month`

This internal number starts out with the month that the job started.

## 812 `\moveleft`

This primitive takes two arguments, a dimension and a box. The box is moved to the left. The operation only succeeds in vertical mode.

## 813 `\moveright`

This primitive takes two arguments, a dimension and a box. The box is moved to the right. The operation only succeeds in vertical mode.

## 814 `\mskip`

The given math glue (in mu units) is injected in the horizontal list. For this to succeed we need to be in math mode.

**815 \muexpr**

This is a companion of `\glueexpr` so it handles the optional stretch and shrink components. Here math units (mu) are expected.

**816 \mugluespecdef**

A variant of `\gluespecdef` that expects mu units is:

```
\mugluespecdef\MyGlue = 3mu plus 2mu minus 1mu
```

The properties are comparable to the ones described in the previous sections.

**817 \multiply**

The given quantity is multiplied by the given integer (that can be preceded by the keyword 'by', like:

```
\scratchdimen=10pt \multiply\scratchdimen by 3
```

**818 \multiplyby**

This is slightly more efficient variant of `\multiply` that doesn't look for by. See previous section.

**819 \muskip**

This is the accessor for an indexed muskip (muglue) register.

**820 \muskipdef**

This command associates a control sequence with a muskip (math skip) register (accessed by number).

**821 \mutable**

This prefix flags what follows can be adapted and is not subjected to overload protection.

**822 \mutoglue**

The sequence `\the\mutoglue 20mu plus 10mu minus 5mu` gives 20.0pt plus 10.0pt minus 5.0pt.

**823 \mvlcurrentlyactive**

This numeric state variable hold the id of the currently active mvl. Unless one is in `\beginmvl` it's zero (regular page).

**824 \nestedloopiterator**

This is one of the accessors of loop iterators:

```
\expandedrepeat 2 {%
```

```

\expandedrepeat 3 {%
  (n=\the\nestedloopiterator 1,
  p=\the\previousloopiterator1,
  c=\the\currentloopiterator)
}%
}%

```

Gives:

(n=1, p=1, c=1) (n=2, p=1, c=2) (n=3, p=1, c=3) (n=1, p=2, c=1) (n=2, p=2, c=2) (n=3, p=2, c=3)

Where a nested iterator starts relative to innermost loop, the previous one is relative to the outer loop (which is less predictable because we can already be in a loop).

## 825 \newlinechar

When something is printed to one of the log channels the character with this code will trigger a linebreak. That also resets some counters that deal with suppressing redundant ones and possible indentation. Contrary to other engines LuaMetaTeX doesn't bother about the length of lines.

## 826 \noalign

The token list passed to this primitive signals that we don't enter a table row yet but for instance in a \halign do something between the lines: some calculation or injecting inter-row material. In LuaMetaTeX this primitive can be used nested.

*Todo: discuss keywords.*

## 827 \noaligned

The alignment mechanism is kind of special when it comes to expansion because it has to look ahead for a \noalign. This interferes with for instance protected macros, but using this prefix we get around that. Among the reasons to use protected macros inside an alignment is that they behave better inside for instance \expanded.

## 828 \noarguments

Sometimes picking up arguments can interfere with intentions, for instance when an optional argument uses square brackets but the ones following the command are to be typeset. The \noarguments command is a variant on \relax (and \norelax) but doesn't push back that command when seen. This permits for instance usage in an \edef comparable context where one doesn't want to end up with such artifacts.

## 829 \noatomruling

Spacing in math is based on classes and this primitive inserts a signal that there is no ruling in place here. Basically we have a zero skip glue tagged as non breakable because in math mode glue is not a valid breakpoint unless we have configured inter-class penalties.

**830 \noboundary**

This inserts a boundary node with no specific property. It can still serve as boundary but is not interpreted in special ways, like the others.

**831 \noexpand**

This prefix prevents expansion in a context where expansion happens. Another way to prevent expansion is to define a macro as `\protected`.

```

\def\foo{foo} \edef\oof{we expanded \foo} \meaning\oof
\def\foo{foo} \edef\oof{we keep \noexpand\foo} \meaning\oof
\protected\def\foo{foo} \edef\oof{we keep \foo} \meaning\oof

```

macro:we expanded foo

macro:we keep \foo

macro:we keep \foo

**832 \nohrule**

This is a rule but flagged as empty which means that the dimensions kick in as for a normal rule but the backend can decide not to show it.

**833 \noindent**

This starts a paragraph. In LuaTeX (and LuaMetaTeX) a paragraph starts with a so called par node (see `\indent` on how control that. After that comes either `\parindent` glue or a horizontal box. The `\indent` makes gives them some width, while `\noindent` keeps that zero.

**834 \nolimits**

This is a modifier: it flags the previous math atom to have its scripts after the the atom (contrary to `\limits`). In LuaMetaTeX this can be any atom (that is: any class). In display mode the location defaults to above and below.

**835 \nomathchar**

This can be used when a math character is expected but not available (or needed).

**836 \nonscript**

This prevents TeX from adding inter-atom glue at this spot in script or scriptscript mode. It actually is a special glue itself that serves as signal.

**837 \nonstopmode**

This directive omits all stops.

### 838 `\nooutputboxerror`

Setting this a positive value will silence the error triggered by a still somewhat full output box after the output routine returns. It is a bitset:

0x1 when firing up  
0x2 after output

where values larger than two will always silence,

### 839 `\norelax`

The rationale for this command can be shown by a few examples:

```
\dimen0 1pt \dimen2 1pt \dimen4 2pt
\edef\testa{\ifdim\dimen0=\dimen2\norelax N\else Y\fi}
\edef\testb{\ifdim\dimen0=\dimen2\relax N\else Y\fi}
\edef\testc{\ifdim\dimen0=\dimen4\norelax N\else Y\fi}
\edef\testd{\ifdim\dimen0=\dimen4\relax N\else Y\fi}
\edef\teste{\norelax}
```

The five meanings are:

```
\testa macro:N
\testb macro:\relax N
\testc macro:Y
\testd macro:Y
\teste macro:
```

So, the `\norelax` acts like `\relax` but is not pushed back as usual (in some cases).

### 840 `\normalizelinemode`

The  $\TeX$  engine was not designed to be opened up, and therefore the result of the linebreak effort can differ depending on the conditions. For instance not every line gets the left- or rightskip. The first and last lines have some unique components too. When Lua $\TeX$  made it possible too get the (intermediate) result manipulating the result also involved checking what one encountered, for instance glue and its origin. In LuaMeta $\TeX$  we can normalize lines so that they have for instance balanced skips.

|        |                   |        |                        |
|--------|-------------------|--------|------------------------|
| 0x0001 | normalizeline     | 0x0040 | clipwidth              |
| 0x0002 | parindent         | 0x0080 | flattendiscretionaries |
| 0x0004 | swaphangindent    | 0x0100 | discardzerotabskips    |
| 0x0008 | swapparshape      | 0x0200 | flattenhleaders        |
| 0x0010 | breakafterdir     | 0x0400 | balanceinlinemath      |
| 0x0020 | removemarginkerns |        |                        |

The order in which the skips get inserted when we normalize is as follows:

|                               |                                   |
|-------------------------------|-----------------------------------|
| <code>\lefthangskip</code>    | the hanging indentation (or zero) |
| <code>\leftskip</code>        | the value even when zero          |
| <code>\parfillleftskip</code> | only on the last line             |
| <code>\parinitleftskip</code> | only on the first line            |

|                                |  |
|--------------------------------|--|
| <code>\indentskip</code>       | the amount of indentation                                    |
| <code>...</code>               | the (optional) content                                       |
| <code>\parinitrightskip</code> | only on the first line                                       |
| <code>\parfillrightskip</code> | only on the last line  |
| <code>\correctionskip</code>   | the correction needed to stay within the <code>\hsize</code> |
| <code>\rightskip</code>        | the value even when zero                                     |
| <code>\righthangskip</code>    | the hanging indentation (or zero)                            |

The init and fill skips can both show up when we have a single line. The correction skip replaces the traditional juggling with the right skip and shift of the boxed line.

For now we leave the other options to your imagination. Some of these can be achieved by callbacks (as we did in older versions of ConT<sub>E</sub>Xt) but having the engine do the work we get a better performance.

### 841 `\normalizeparmode`

For now we just mention the few options available. It is also worth mentioning that LuaMetaT<sub>E</sub>X tries to balance the direction nodes.

|                   |                              |                   |                                     |
|-------------------|------------------------------|-------------------|-------------------------------------|
| <code>0x01</code> | <code>normalizepar</code>    | <code>0x08</code> | <code>keepinterlinepenalties</code> |
| <code>0x02</code> | <code>flattenvleaders</code> | <code>0x10</code> | <code>removetrailingspaces</code>   |
| <code>0x04</code> | <code>limitprevgraf</code>   |                   |                                     |

### 842 `\noscript`

In math we can have multiple pre- and postscript. These get typeset in pairs and this primitive can be used to skip one. More about multiple scripts (and indices) can be found in the ConT<sub>E</sub>Xt math manual.

### 843 `\nospaces`

When `\nospaces` is set to 1 no spaces are inserted, when its value is 2 a zero space is inserted. The default value is 0 which means that spaces become glue with properties depending on the font, specific parameters and/or space factors determined preceding characters. A value of 3 will inject a glyph node with code `\spacechar`. The values 4, 5 and 6 insert a fixed space. With 5 there is no stretch and 6 sets the width to the width of a zero.

### 844 `\nosubprescript`

This processes the given script in the current style, so:

comes out as:  ${}_2x + {}_2x + {}_2x$ .

### 845 `\nosubscript`

This processes the given script in the current style, so:

comes out as:  $x_2 + x_2 + x_2$ .

### 846 `\nosuperprescript`

This processes the given script in the current style, so:

comes out as:  $^2x + ^2x + ^2x$ .

### 847 `\nosuperscript`

This processes the given script in the current style, so:

comes out as:  $x^2 + ^2x + ^2x$ .

### 848 `\notexpanded`

This is an equivalent of `\unexpanded` which happens to be a ConT<sub>E</sub>Xt prefix (the pre-e-T<sub>E</sub>X equivalent of `\protected`). It permits us to transition to a regular primitive with the benefits that comes with primitives, line overload protection, syntax highlighting, etc.

### 849 `\novrule`

This is a rule but flagged as empty which means that the dimensions kick in as for a normal rule but the backend can decide not to show it.

### 850 `\nulldelimiterspace`

In fenced math delimiters can be invisible in which case this parameter determines the amount of space (width) that ghost delimiter takes.

### 851 `\nullfont`

This a symbolic reference to a font with no glyphs and a minimal set of font dimensions.

### 852 `\number`

This T<sub>E</sub>X primitive serializes the next token into a number, assuming that it is indeed a number, like

```
\number`A
\number65
\number\scratchcounter
```

For counters and such the `\the` primitive does the same, but when you're not sure if what follows is a verbose number or (for instance) a counter the `\number` primitive is a safer bet, because `\the 65` will not work.

### 853 `\numERICSCALE`

This primitive can best be explained by a few examples:

```
\the\numERICSCALE 1323
\the\numERICSCALE 1323.0
\the\numERICSCALE 1.323
\the\numERICSCALE 13.23
```

In several places T<sub>E</sub>X uses a scale but due to the lack of floats it then uses 1000 as 1.0 replacement. This primitive can be used for ‘real’ scales:

```
1323000
1323000
1323
13230
```

#### 854 `\numericsscaled`

This is a variant if `\numeralscale`:

```
\scratchcounter 1000
\the\numericsscaled 1323 \scratchcounter
\the\numericsscaled 1323.0 \scratchcounter
\the\numericsscaled 1.323 \scratchcounter
\the\numericsscaled 13.23 \scratchcounter
```

The second number gets multiplied by the first fraction:

```
1323000
1323000
1323
13230
```

#### 855 `\numexperimental`

Where `\numexpr` (from e-T<sub>E</sub>X) only does simple addition, subtraction, multiplication and division, `\numexpression` does some more. A next step in functionality is provided by `\numexperimental`. That one is discussed in more detail in the the ConT<sub>E</sub>Xt lowlevel manual about expressions.

#### 856 `\numexpr`

This primitive was introduced by e-T<sub>E</sub>X and supports a simple expression syntax:

```
\the\numexpr 10 * (1 + 2 - 5) / 2 \relax
```

gives: -10. You can mix in symbolic integers and dimensions.

#### 857 `\numexpression`

The normal `\numexpr` primitive understands the `+`, `-`, `*` and `/` operators but in LuaMetaT<sub>E</sub>X we also can use `:` for a non rounded integer division (think of Lua’s `//`). if you want more than that, you can use the new expression primitive where you can use the following operators.

|          |   |      |
|----------|---|------|
| add      | + |      |
| subtract | - |      |
| multiply | * |      |
| divide   | / | :    |
| mod      | % | mod  |
| band     | & | band |

|                        |                                |                     |
|------------------------|--------------------------------|---------------------|
| <code>bxor</code>      | <code>^</code>                 | <code>bxor</code>   |
| <code>bor</code>       | <code>  v</code>               | <code>bor</code>    |
| <code>and</code>       | <code>&amp;&amp;</code>        | <code>and</code>    |
| <code>or</code>        | <code>  </code>                | <code>or</code>     |
| <code>setbit</code>    | <code>&lt;undecided&gt;</code> | <code>bset</code>   |
| <code>resetbit</code>  | <code>&lt;undecided&gt;</code> | <code>breset</code> |
| <code>left</code>      | <code>&lt;&lt;</code>          |                     |
| <code>right</code>     | <code>&gt;&gt;</code>          |                     |
| <code>less</code>      | <code>&lt;</code>              |                     |
| <code>lessequal</code> | <code>&lt;=</code>             |                     |
| <code>equal</code>     | <code>= ==</code>              |                     |
| <code>moreequal</code> | <code>&gt;=</code>             |                     |
| <code>more</code>      | <code>&gt;</code>              |                     |
| <code>unequal</code>   | <code>&lt;&gt; != ~=</code>    |                     |
| <code>not</code>       | <code>! ~</code>               | <code>not</code>    |

An example of the verbose bitwise operators is:

```
\scratchcounter = \numexpression
"00000 bor "00001 bor "00020 bor "00400 bor "08000 bor "F0000
\relax
```

In the table you might have noticed that some operators have equivalents. This makes the scanner a bit less sensitive for catcode regimes.

When `\tracingexpressions` is set to one or higher the intermediate ‘reverse polish notation’ stack that is used for the calculation is shown, for instance:

```
4:8: {numexpression rpn: 2 5 > 4 5 > and}
```

When you want the output on your console, you need to say:

```
\tracingexpressions 1
\tracingonline      1
```

Here are some things that `\numexpr` is not suitable for but `\numexpression` can handle:

```
\scratchcounter = \numexpression
"00000 bor "00001 bor "00020 bor "00400 bor "08000 bor "F0000
\relax

\ifcase \numexpression
(\scratchcountertwo > 5) && (\scratchcountertwo > 5)
\relax yes\else nop\fi
```

**858 \omit**

This primitive cancels the template set for the upcoming cell. Often it is used in combination with `\span`.

**859 \optionalboundary**

This boundary is used to mark optional content. An positive `\optionalboundary` starts a range and a zero one ends it. Nesting is not supported. Optional content is considered when an additional paragraph pass enables it as part of its recipe.

**860 \or**

This traditional primitive is part of the condition testing mechanism and relates to an `\ifcase` test (or a similar test to be introduced in later sections). Depending on the value, `TEX` will do a fast scanning till the right `\or` is seen, then it will continue expanding till it sees a `\or` or `\else` or `\orelse` (to be discussed later). It will then do a fast skipping pass till it sees an `\fi`.

**861 \orelse**

This primitive provides a convenient way to flatten your conditional tests. So instead of

```
\ifnum\scratchcounter<-10
  too small
\else\ifnum\scratchcounter>10
  too large
\else
  just right
\fi\fi
```

You can say this:

```
\ifnum\scratchcounter<-10
  too small
\orelse\ifnum\scratchcounter>10
  too large
\else
  just right
\fi
```

You can mix tests and even the case variants will work in most cases<sup>12</sup>

```
\ifcase\scratchcounter      zero
\or                          one
\or                          two
\orelse\ifnum\scratchcounter<10 less than ten
\else                        ten or more
\fi
```

Performance wise there are no real benefits although in principle there is a bit less housekeeping involved than with nested checks. However you might like this:

```
\ifnum\scratchcounter<-10
  \expandafter\toosmall
```

<sup>12</sup> I just play safe because there are corner cases that might not work yet.

```

\orelse\ifnum\scratchcounter>10
  \expandafter\toolarge
\else
  \expandafter\justright
\fi

```

over:

```

\ifnum\scratchcounter<-10
  \expandafter\toosmall
\else\ifnum\scratchcounter>10
  \expandafter\expandafter\expandafter\toolarge
\else
  \expandafter\expandafter\expandafter\justright
\fi\fi

```

or the more ConT<sub>E</sub>Xt specific:

```

\ifnum\scratchcounter<-10
  \expandafter\toosmall
\else\ifnum\scratchcounter>10
  \doubleexpandafter\toolarge
\else
  \doubleexpandafter\justright
\fi\fi

```

But then, some T<sub>E</sub>Xies like complex and obscure code and throwing away working old code that took ages to perfect and get working and also showed that one masters T<sub>E</sub>X might hurt.

There is a nice side effect of this mechanism. When you define:

```

\def\quitcondition{\orelse\iffalse}

```

you can do this:

```

\ifnum\count0<10
  less
\orelse\ifnum\count0=10
  equal
  \quitcondition
  indeed
\else
  more
\fi

```

Of course it is only useful at the right level, so you might end up with cases like

```

\ifnum\count0<10
  less
\orelse\ifnum\count0=10
  equal
  \ifnum\count2=30

```

```

        \expandafter\quitcondition
    \fi
indeed
\else
more
\fi

```

## 862 \orphanlinefactors

Normally this (specification) parameter is set in a `\parpasses` as it supports multiple orphan penalties with a different weight (starting from the last candidate).

## 863 \orphanpenalties

This an (single entry) array parameter: first the size is given followed by that amount of penalties. These penalties are injected before spaces, going backward from the end of a paragraph. When we see a math node with a penalty set then we take the max and jump over a (preceding) skip.

## 864 \orunless

This is the negated variant of `\orelse` (prefixing that one with `\unless` doesn't work well).

## 865 \outer

An outer macro is one that can only be used at the outer level. This property is no longer supported. Like `\long`, the `\outer` prefix is now an no-op (and we don't expect this to have unfortunate side effects).

## 866 \output

This token list register holds the code that will be expanded when `TEX` enters the output routine. That code is supposed to do something with the content in the box with number `\outputbox`. By default this is box 255 but that can be changed with `\outputbox`.

## 867 \outputbox

This is where the split off page content ends up when the output routine is triggered.

## 868 \outputpenalty

This is the penalty that triggered the output routine.

## 869 \over

This math primitive is actually a bit of a spoiler for the parser as it is one of the few that looks back. The `\Uover` variant is different and takes two arguments. We leave it to the user to predict the results of:

```
$ {1} \over {x} $
$ 1 \over x $
$ 12 \over x / y $
$ a + 1 \over {x} $
```

and:

```
$ \textstyle 1 \over x $
$ {\textstyle 1} \over x $
$ \textstyle {1 \over x} $
```

It's one of the reasons why macro packages provide `\frac`.

## 870 `\overfullrule`

When an overfull box is encountered a rule can be shown in the margin and this parameter sets its width. For the record: ConT<sub>E</sub>Xt does it different.

## 871 `\overline`


This is a math specific primitive that draws a line over the given content. It is a poor mans replacement for a delimiter. The thickness is set with `\Umathoverbarrule`, the distance between content and rule is set by `\Umathoverbarvgap` and `\Umathoverbarkern` is added above the rule. The style used for the content under the rule can be set with `\Umathoverlinevariant`.

Because ConT<sub>E</sub>Xt set up math in a special way, the following example:

```
\normaloverline {
  \blackrule[color=red, height=1ex,depth=0ex,width=2cm]%
  \kern-2cm
  \blackrule[color=blue,height=0ex,depth=.5ex,width=2cm]
  x + x
}
```

gives:  `x + x`, while:

```
\mathfontcontrol\zerocount
\Umathoverbarkern\allmathstyles10pt
\Umathoverbarvgap\allmathstyles5pt
\Umathoverbarrule\allmathstyles2.5pt
\Umathoverlinevariant\textstyle\scriptstyle
```

gives this:  `x + x`. We have to disable the related `\mathfontcontrol` bits because otherwise the thickness is taken from the font. The variant is just there to overload the (in traditional T<sub>E</sub>X engines) default.

## 872 `\overloaded`

This prefix can be used to overload a frozen macro.

### 873 `\overloadmode`

The overload protection mechanism can be used to prevent users from redefining a control sequence. The mode can have several values, the higher the more strict we are:

|   |         | immutable | permanent | primitive | frozen | instance |
|---|---------|-----------|-----------|-----------|--------|----------|
| 1 | warning | +         | +         | +         |        |          |
| 2 | error   | +         | +         | +         |        |          |
| 3 | warning | +         | +         | +         | +      |          |
| 4 | error   | +         | +         | +         | +      |          |
| 5 | warning | +         | +         | +         | +      | +        |
| 6 | error   | +         | +         | +         | +      | +        |

When you set a high error value, you can of course temporary lower or even zero the mode. In ConT<sub>E</sub>Xt all macros and quantities are tagged so there setting the mode to 6 gives a proper protection against overloading. We need to zero the mode when we load for instance tikz, so when you use that generic package, you loose some.

### 874 `\overshoot`

This primitive is a companion to `\badness` and reports how much a box overflows.

```
\setbox0\hbox to 1em {mmm} \the\badness\quad\the\overshoot
\setbox0\hbox          {mm} \the\badness\quad\the\overshoot
\setbox0\hbox to 3em   {m}  \the\badness\quad\the\overshoot
```

This reports:

```
1000000 18.44727pt
0 0.0pt
10000 0.0pt
```

And:

```
\hbox to 2cm {does it fit} \the\overshoot
\hbox to 2cm {does it fit in here} \the\overshoot
\hbox to 2cm {how much does fit in here} \the\overshoot
```

gives:

```
does it fit
0.0pt
does it fit in here
25.64333pt
how much does fit in here
69.53004pt
```

When traditional T<sub>E</sub>X wraps up the lines in a paragraph it uses a mix of shift (a box property) to position the content suiting the hanging indentation and/or paragraph shape, and fills up the line using right skip glue, also in order to silence complaints in packaging. In LuaMetaT<sub>E</sub>X the lines can be normalized so that they all have all possible skips to the left and right (even if they're zero). The `\overshoot` primitive fits into this picture and is present as a compensation glue. This all fits better in a situation where the internals are opened up via Lua.

**875 `\overwithdelims`**

This is a variant of `\over` but with delimiters. It has a more advanced upgrade in `\Uoverwithdelims`.

**876 `\pageboundary`**

In order to avoid side effects of triggering the page builder with a specific penalty we can use this primitive which expects a value that actually gets inserted as zero penalty before triggering the page builder callback. Think of adding a no-op to the contribution list. We fake a zero penalty so that all gets processed. The main rationale is that we get a better indication of what we do. Of course a callback can remove this node so that it is never seen. Triggering from the callback is not doable. Consider this experimental code (which is actually used in ConT<sub>E</sub>Xt anyway).

**877 `\pagedepth`**

This page property holds the depth of the page.

**878 `\pagediscards`**

The left-overs after a page is split of the main vertical list when glue and penalties are normally discarded. The discards can be pushed back in (for instance) trial runs.

**879 `\pageexcess`**

This page property hold the amount of overflow when a page break occurs.

**880 `\pageextragoal`**

This (experimental) dimension will be used when the page overflows but a bit of overshoot is considered okay.

**881 `\pagefilllstretch`**

The accumulated amount of third order stretch on the current page.

**882 `\pagefillstretch`**

The accumulated amount of second order stretch on the current page.

**883 `\pagefilstretch`**

The accumulated amount of first order stretch on the current page.

**884 `\pagefistretch`**

The accumulated amount of zero order stretch on the current page.

**885 \pagegoal**

The target height of a page (the running text). This value will be decreased by the height of inserts something to keep into mind when messing around with this and other (pseudo) page related parameters like \pagetotal.

**886 \pagelastdepth**

The accumulated depth of the current page.

**887 \pagelastfilllstretch**

The accumulated amount of third order stretch on the current page. Contrary to \pagefilllstretch this is the really contributed amount, not the upcoming.

**888 \pagelastfillstretch**

The accumulated amount of second order stretch on the current page. Contrary to \pagefillstretch this is the really contributed amount, not the upcoming.

**889 \pagelastfilstretch**

The accumulated amount of first order stretch on the current page. Contrary to \pagefilstretch this is the really contributed amount, not the upcoming.

**890 \pagelastfistretch**

The accumulated amount of zero order stretch on the current page. Contrary to \pagefistretch this is the really contributed amount, not the upcoming.

**891 \pagelastheight**

The accumulated height of the current page.

**892 \pagelastshrink**

The accumulated amount of shrink on the current page. Contrary to \pageshrink this is the really contributed amount, not the upcoming.

**893 \pagelaststretch**

The accumulated amount of stretch on the current page. Contrary to \pagestretch this is the really contributed amount, not the upcoming.

**894 \pageshrink**

The accumulated amount of shrink on the current page.

**895 \pagestretch**

The accumulated amount of stretch on the current page.

**896 \pagetotal**

The accumulated page total (height) of the current page.

**897 \pagevsize**

This parameter, when set, is used as the target page height. This lessens the change of \vsize interfering.

**898 \par**

This is the explicit ‘finish paragraph’ command. Internally we distinguish a par triggered by a new line, as side effect of another primitive or this \par command.

**899 \parametercount**

The number of parameters passed to the current macro.

**900 \parameterdef**

Here is an example of binding a variable to a parameter. The alternative is of course to use an \edef.

```
\def\foo#1#2%
  {\parameterdef\MyIndexOne\plusone % 1
   \parameterdef\MyIndexTwo\plustwo % 2
   \oof{P}\oof{Q}\oof{R}\norelax}

\def\oof#1%
  {<1:\MyIndexOne><1:\MyIndexOne>%
   #1%
   <2:\MyIndexTwo><2:\MyIndexTwo>}

\foo{A}{B}
```

The outcome is:

```
<1:A><1:A>P<2:B><2:B><1:A><1:A>Q<2:B><2:B><1:A><1:A>R<2:B><2:B>
```

**901 \parameterindex**

This gives the zero based position on the parameter stack. One reason for introducing \parameterdef is that the position remains abstract so there we don’t need to use \parameterindex.

**902 \parametermark**

The meaning of primitive \parametermark is equivalent to # in a macro definition, just like \alignmark is in an alignment. It can be used to circumvent catcode issues. The normal “duplicate them when nesting” rules apply.

```
\def\foo\parametermark1%
  {\def\oof\parametermark\parametermark1%
    {[\parametermark1:\parametermark\parametermark1]}}
```

Here `\foo{X}\oof{Y}` gives: [X:Y].

### 903 `\parametermode`

Setting this internal integer to a positive value (best use 1 because future versions might use bit set) will enable the usage of `#` for escaped in the main text and body of macros.

### 904 `\parattribute`

This primitive takes an attribute index and value and sets that attribute on the current paragraph.

### 905 `\pardirection`

This set the text direction for the whole paragraph which in the case of `r2l` (1) makes the right edge the starting point.

### 906 `\parfillleftskip`

The glue inserted at the start of the last line.

### 907 `\parfillrightskip`

The glue inserted at the end of the last line (aka `\parfillskip`).

### 908 `\parfillskip`

The glue inserted at the end of the last line.

### 909 `\parindent`

The amount of space inserted at the start of the first line. When bit 2 is set in `\normalizelinemode` a glue is inserted, otherwise an empty `\hbox` with the given width is inserted.

### 910 `\parinitleftskip`

The glue inserted at the start of the first line.

### 911 `\parinitrightskip`

The glue inserted at the end of the first line.

### 912 `\paroptions`

This adds options to already set options in a paragraph. It is used for experiments so for now just forget about it.

**913 `\parpasses`**

Specifies one or more recipes for additional second linebreak passes. Examples can be found in the ConT<sub>E</sub>Xt distribution.

**914 `\parpassesexception`**

Specifies an alternative parpass to use in the upcoming paragraph, for instance one with a specific looseness that then demands for instance more emergency stretch.

**915 `\parshape`**

Stores a shape specification. The first argument is the length of the list, followed by that amount of indentation-width pairs (two dimensions).

**916 `\parshapedimen`**

This oddly named (e-T<sub>E</sub>X) primitive returns the width component (dimension) of the given entry (an integer). Obsoleted by `\parshapewidth`.

**917 `\parshapeindent`**

Returns the indentation component (dimension) of the given entry (an integer).

**918 `\parshapelength`**

Returns the number of entries (an integer).

**919 `\parshapewidth`**

Returns the width component (dimension) of the given entry (an integer).

**920 `\parskip`**

This is the amount of glue inserted before a new paragraph starts.

**921 `\patterns`**

The argument to this primitive contains hyphenation patterns that are bound to the current language. In LuaT<sub>E</sub>X and LuaMetaT<sub>E</sub>X we can also manage this at the Lua end. In LuaMetaT<sub>E</sub>X we don't store patterns in the format file

**922 `\pausing`**

In LuaMetaT<sub>E</sub>X this variable is ignored but in other engines it can be used to single step through the input file by setting it to a positive value.

**923 \penalty**

The given penalty (a number) is inserted at the current spot in the horizontal or vertical list. We also have `\vpenalty` and `\hpenalty` that first change modes.

**924 \permanent**

This is one of the prefixes that is part of the overload protection mechanism. It is normally used to flag a macro as being at the same level as a primitive: don't touch it. primitives are flagged as such but that property cannot be set on regular macros. The similar `\immutable` flag is normally used for variables.

**925 \pettymuskip**

A predefined mu skip register that can be used in math (inter atom) spacing. The current value is  $1.0\mu$  minus  $0.5\mu$ . This one complements `\thinmuskip`, `\medmuskip`, `\thickmuskip` and the new `\tinymuskip`.

**926 \positdef**

The engine uses 32 bit integers for various purposes and has no (real) concept of a floating point quantity. We get around this by providing a floating point data type based on 32 bit unums (posits). These have the advantage over native floats of more precision in the lower ranges but at the cost of a software implementation.

The `\positdef` primitive is the floating point variant of `\integerdef` and `\dimensiondef`: an efficient way to implement named quantities other than registers.

```
\positdef      \MyFloatA 5.678
\positdef      \MyFloatB 567.8
[\the\MyFloatA] [\todimension\MyFloatA] [\tointeger\MyFloatA]
[\the\MyFloatB] [\todimension\MyFloatB] [\tointeger\MyFloatB]
```

For practical reasons we can map posit (or float) onto an integer or dimension:

```
[5.678000003] [5.678pt] [6]
[567.800003052] [567.80005pt] [568]
```

**927 \postdisplaypenalty**

This is the penalty injected after a display formula.

**928 \postexhyphenchar**

This primitive expects a language number and a character code. A negative character code is equivalent to ignore. In case of an explicit discretionary the character is injected at the beginning of a new line.

**929 `\posthyphenchar`**

This primitive expects a language number and a character code. A negative character code is equivalent to ignore. In case of an automatic discretionary the character is injected at the beginning of a new line.

**930 `\postinlinepenalty`**

When set this penalty is inserted after an inline formula unless we have a short formula and `\postshortinlinepenalty` is set.

**931 `\postshortinlinepenalty`**

When set this penalty is inserted after a short inline formula. The criterium is set by `\shortlinemaththreshold` but only applied when it is enabled for the class involved.

**932 `\prebinoppenalty`**

This internal quantity is a compatibility feature because normally we will use the inter atom spacing variables.

**933 `\predisplaydirection`**

This is the direction that the math sub engine will take into account when dealing with right to left typesetting.

**934 `\predisplaygapfactor`**

The heuristics related to determine if the previous line in a formula overlaps with a (display) formula are hard coded but in Lua<sub>T</sub><sub>E</sub>X to be two times the quad of the current font. This parameter is a multiplier set to 2000 and permits you to change the overshoot in this heuristic.

**935 `\predisplaypenalty`**

This is the penalty injected before a display formula.

**936 `\preplaysize`**

This parameter holds the length of the last line in a paragraph when a display formula is part of it.

**937 `\preexhyphenchar`**

This primitive expects a language number and a character code. A negative character code is equivalent to ignore. In case of an explicit discretionary the character is injected at the end of the line.

**938 `\prehyphenchar`**

This primitive expects a language number and a character code. A negative character code is equivalent to ignore. In case of an automatic discretionary the character is injected at the end of the line.

**939 `\preinlinepenalty`**

When set this penalty is inserted before an inline formula unless we have a short formula and `\preshortinlinepenalty` is set. These are not real penalties but properties of the math begin and end markers. Just as with spacing as such property, these penalties are not visible as nodes in the list.

**940 `\prerelpenalty`**

This internal quantity is a compatibility feature because normally we will use the inter atom spacing variables.

**941 `\preshortinlinepenalty`**

When set this penalty is inserted before a short inline formula. The criterium is set by `\shortinline-maththreshold` but only applied when it is enabled for the class involved.

**942 `\pretolerance`**

When the badness of a line in a paragraph exceeds this value a second linebreak pass will be enabled.

**943 `\prevdepth`**

The depth of current list. It can also be set to special (signal) values in order to inhibit line corrections. It is not an internal dimension but a (current) list property.

**944 `\prevgraf`**

The number of lines in a previous paragraph.

**945 `\previousloopiterator`**

```
\edef\testA{
  \expandedrepeat 2 {%
    \expandedrepeat 3 {%
      (\the\previousloopiterator1:\the\currentloopiterator)
    }%
  }%
}
\edef\testB{
  \expandedrepeat 2 {%
    \expandedrepeat 3 {%
      (#P:#I) % #G is two levels up
    }%
  }%
}
```

These give the same result:

```
\def \testA { (1:1) (1:2) (1:3) (2:1) (2:2) (2:3) }
```

```
\def \testB { (1:1) (1:2) (1:3) (2:1) (2:2) (2:3) }
```

The number indicates the number of levels we go up the loop chain.

## 946 `\primescript`

This is a math script primitive dedicated to primes (which are somewhat troublesome on math). It complements the six script primitives (like `\subscript` and `\presuperscript`).

## 947 `\protected`

A protected macro is one that doesn't get expanded unless it is time to do so. For instance, inside an `\edef` it just stays what it is. It often makes sense to pass macros as-is to (multi-pass) file (for tables of contents).

In ConT<sub>E</sub>Xt we use either `\protected` or `\unexpanded` because the later was the command we used to achieve the same results before e-T<sub>E</sub>X introduced this protection primitive. Originally the `\protected` macro was also defined but it has been dropped.

## 948 `\protecteddetokenize`

This is a variant of `\protecteddetokenize` that uses some escapes encoded as body parameters, like `#H` for a hash.

## 949 `\protectedexpandeddetokenize`

This is a variant of `\expandeddetokenize` that uses some escapes encoded as body parameters, like `#H` for a hash.

## 950 `\protrudechars`

This variable controls protrusion (into the margin). A value 2 is comparable with other engines, while a value of 3 does a bit more checking when we're doing right-to-left typesetting.

## 951 `\protrusionboundary`

This injects a boundary with the given value:

```
0x00  skipnone
0x01  skipnext
0x02  skipprevious
0x03  skipboth
```

This signal makes the protrusion checker skip over a node.

## 952 `\pxdimen`

The current numeric value of this dimension is 65781, 1.00374pt: one bp. We kept it around because it was introduced in pdfT<sub>E</sub>X and made it into LuaT<sub>E</sub>X, where it relates to the resolution of included images. In ConT<sub>E</sub>Xt it is not used.

**953 \quitloop**

There are several loop primitives and they can be quit with `\quitloop` at the next the *next* iteration. An immediate quit is possible with `\quitloopnow`. An example is given with `\localcontrolledloop`.

**954 \quitloopnow**

There are several loop primitives and they can be quit with `\quitloopnow` at the spot.

**955 \quitvmode**

This primitive forces horizontal mode but has no side effects when we're already in that mode.

**956 \radical**

This old school radical constructor is replaced by `\Uradical`. It takes a number where the first byte is the small family, the next two index of this symbol from that family, and the next three the family and index of the first larger variant.

**957 \raise**

This primitive takes two arguments, a dimension and a box. The box is moved up. The operation only succeeds in horizontal mode.

**958 \rdivide**

This is variant of `\divide` that rounds the result. For integers the result is the same as `\edivide`.

```

\the\dimexpr .4999pt          : 2 \relax          =.24994pt
\the\dimexpr .4999pt          / 2 \relax          =.24995pt
\the\dimexpr .4999pt          ; 2 \relax          =.00002pt
\scratchdimen.4999pt \divide \scratchdimen 2 \the\scratchdimen =.24994pt
\scratchdimen.4999pt \edivide\scratchdimen 2 \the\scratchdimen =.24995pt
\scratchdimen 4999pt \rdivide\scratchdimen 2 \the\scratchdimen =2500.0pt
\scratchdimen 5000pt \rdivide\scratchdimen 2 \the\scratchdimen =2500.0pt

\the\numexpr 1001             : 2 \relax          =500
\the\numexpr 1001             / 2 \relax          =501
\the\numexpr 1001             ; 2 \relax          =1
\scratchcounter1001 \divide \scratchcounter 2 \the\scratchcounter=500
\scratchcounter1001 \edivide\scratchcounter 2 \the\scratchcounter=501
\scratchcounter1001 \rdivide\scratchcounter 2 \the\scratchcounter=501

```

```

0.24994pt=.24994pt
0.24995pt=.24995pt
0.00002pt=.00002pt
0.24994pt=.24994pt
0.24995pt=.24995pt
2500.0pt=2500.0pt
2500.0pt=2500.0pt

```

```
500=500
501=501
1=1
500=500
501=501
501=501
```

The integer division `:` and modulo `%` are an addition to the e-TeX compatible expressions.

### 959 `\rdivideby`

This is the by-less companion to `\rdivide`.

### 960 `\realign`

Where `\omit` suspends a preamble template, this one overloads is for the current table cell. It expects two token lists as arguments.

### 961 `\relax`

This primitive does nothing and is often used to end a verbose number or dimension in a comparison, for example:

```
\ifnum \scratchcounter = 123\relax
```

which prevents a lookahead. A variant would be:

```
\ifnum \scratchcounter = 123 %
```

assuming that spaces are not ignored. Another application is finishing an expression like `\numexpr` or `\dimexpr`. It is also used to prevent lookahead in cases like:

```
\vrule height 3pt depth 2pt width 5pt\relax
\hskip 5pt plus 3pt minus 2pt\relax
```

Because `\relax` is not expandable the following:

```
\edef\foo{\relax} \meaningfull\foo
\edef\oof{\norelax} \meaningfull\oof
```

gives this:

```
macro:\relax
macro:
```

A `\norelax` disappears here but in the previously mentioned scenarios it has the same function as `\relax`. It will not be pushed back either in cases where a lookahead demands that.

### 962 `\relpenalty`

This internal quantity is a compatibility feature because normally we will use the inter atom spacing variables.

**963 \resetlocalboxes**

Its purpose should be clear from the name.

**964 \resetmathspacing**

This initializes all parameters to their initial values.

**965 \restorecatcodetable**

This is an experimental feature that should be used with care. The next example shows usage. It was added when debugging and exploring a side effect.

```
\tracingonline1
```

```
\bgroup
```

```
\catcode`6 = 11 \catcode`7 = 11
```

```
\bgroup
```

```
\tracingonline1
```

```
current: \the\catcodetable
```

```
original: \the\catcode`6\quad \the\catcode`7
```

```
\catcode`6 = 11 \catcode`7 = 11
```

```
\showcodestack\catcode
```

```
assigned: \the\catcode`6\quad \the\catcode`7
```

```
\showcodestack\catcode
```

```
\catcodetable\ctxcatcodes switched: \the\catcodetable
```

```
stored: \the\catcode`6\quad \the\catcode`7
```

```
\showcodestack\catcode
```

```
\restorecatcodetable\ctxcatcodes
```

```
\showcodestack\catcode
```

```
restored: \the\catcode`6\quad \the\catcode`7
```

```
\showcodestack\catcode
```

```
\egroup
```

```
\catcodetable\ctxcatcodes
```

```
inner: \the\catcode`6\quad\the\catcode`7
```

`\egroup`

outer: `\the\catcode`6\quad\the\catcode`7`

In ConT<sub>E</sub>Xt this typesets:

```
current: 9
original: 11 11
assigned: 11 11
switched: 9
stored: 11 11
restored: 12 12
inner: 11 11
outer; 12 12
```

and on the console we see:

```
3:3: [codestack 1, size 3]
3:3: [1: level 2, code 54, value 12]
3:3: [2: level 2, code 55, value 12]
3:3: [3: level 3, code 54, value 11]
3:3: [4: level 3, code 55, value 11]
3:3: [codestack 1 bottom]
3:3: [codestack 1, size 3]
3:3: [1: level 2, code 54, value 12]
3:3: [2: level 2, code 55, value 12]
3:3: [3: level 3, code 54, value 11]
3:3: [4: level 3, code 55, value 11]
3:3: [codestack 1 bottom]
3:3: [codestack 1, size 3]
3:3: [1: level 2, code 54, value 12]
3:3: [2: level 2, code 55, value 12]
3:3: [3: level 3, code 54, value 11]
3:3: [4: level 3, code 55, value 11]
3:3: [codestack 1 bottom]
3:3: [codestack 1, size 7]
3:3: [1: level 2, code 54, value 12]
3:3: [2: level 2, code 55, value 12]
3:3: [3: level 3, code 54, value 11]
3:3: [4: level 3, code 55, value 11]
3:3: [5: level 3, code 55, value 11]
3:3: [6: level 3, code 54, value 11]
3:3: [7: level 3, code 55, value 11]
3:3: [8: level 3, code 54, value 11]
3:3: [codestack 1 bottom]
3:3: [codestack 1, size 7]
3:3: [1: level 2, code 54, value 12]
3:3: [2: level 2, code 55, value 12]
3:3: [3: level 3, code 54, value 11]
3:3: [4: level 3, code 55, value 11]
3:3: [5: level 3, code 55, value 11]
```

```

3:3: [6: level 3, code 54, value 11]
3:3: [7: level 3, code 55, value 11]
3:3: [8: level 3, code 54, value 11]
3:3: [codestack 1 bottom]

```

So basically `\restorecatcodetable` brings us (temporarily) back to the global settings.

## 966 `\retained`

When a value is assigned inside a group  $\text{\TeX}$  pushes the current value on the save stack in order to be able to restore the original value after the group has ended. You can reach over a group by using the `\global` prefix. A mix between local and global assignments can be achieved with the `\retained` primitive.

```

\MyDim 15pt \bgroup \the\MyDim \space
\bgroup
  \bgroup
    \bgroup \advance\MyDim10pt \the\MyDim \egroup\space
    \bgroup \advance\MyDim10pt \the\MyDim \egroup\space
  \egroup
  \bgroup
    \bgroup \advance\MyDim10pt \the\MyDim \egroup\space
    \bgroup \advance\MyDim10pt \the\MyDim \egroup\space
  \egroup
\egroup
\egroup \the\MyDim

\MyDim 15pt \bgroup \the\MyDim \space
\bgroup
  \bgroup
    \bgroup \global\advance\MyDim10pt \the\MyDim \egroup\space
    \bgroup \global\advance\MyDim10pt \the\MyDim \egroup\space
  \egroup
  \bgroup
    \bgroup \global\advance\MyDim10pt \the\MyDim \egroup\space
    \bgroup \global\advance\MyDim10pt \the\MyDim \egroup\space
  \egroup
\egroup
\egroup \the\MyDim

\MyDim 15pt \bgroup \the\MyDim \space
  \constrained\MyDim\zeropoint
  \bgroup
    \bgroup \retained\advance\MyDim10pt \the\MyDim \egroup\space
    \bgroup \retained\advance\MyDim10pt \the\MyDim \egroup\space
  \egroup
  \bgroup
    \bgroup \retained\advance\MyDim10pt \the\MyDim \egroup\space
    \bgroup \retained\advance\MyDim10pt \the\MyDim \egroup\space
  \egroup

```

`\egroup \the\MyDim`

These lines result in:

```
15.0pt 25.0pt 25.0pt 25.0pt 25.0pt 15.0pt
15.0pt 25.0pt 35.0pt 45.0pt 55.0pt 55.0pt
15.0pt 10.0pt 20.0pt 30.0pt 40.0pt 15.0pt
```

Because LuaMetaTeX avoids redundant stack entries and reassignments this mechanism is a bit fragile but the `\constrained` prefix makes sure that we do have a stack entry. If it is needed depends on the usage pattern.

## 967 `\retokenized`

This is a companion of `\tokenized` that accepts a catcode table, so the whole repertoire is:

```
\tokenized                                {test $x$ test: current}
\tokenized  catcodetable \ctxcatcodes {test $x$ test: context}
\tokenized  catcodetable \vrbcacodes  {test $x$ test: verbatim}
\retokenized          \ctxcatcodes {test $x$ test: context}
\retokenized          \vrbcacodes {test $x$ test: verbatim}
```

Here we pass the numbers known to ConTeXt and get:

```
test x test: current
test x test: context
test $x$ test: verbatim
test x test: context
test $x$ test: verbatim
```

## 968 `\right`

Inserts the given delimiter as right fence in a math formula.

## 969 `\righthyphenmin`

This is the minimum number of characters before the first hyphen in a hyphenated word.

## 970 `\rightmarginkern`

The dimension returned is the protrusion kern that has been added (if at all) to the left of the content in the given box.

## 971 `\rightskip`

This skip will be inserted at the right of every line.

## 972 `\righttwindemerits`

Additional demerits for a glyph sequence at the right edge when a previous line also has that sequence.

**973 \romannumeral**

This converts a number into a sequence of characters representing a roman numeral. Because the Romans had no zero, a zero will give no output, a fact that is sometimes used for hacks and showing off ones macro coding capabilities. A large number will for sure result in a long string because after thousand we start duplicating.

**974 \rpcode**

This is the companion of \lpcode (see there) and also takes three arguments: font, character code and factor.

**975 \savecatcodetable**

This primitive stores the currently set catcodes in the current table.

**976 \savingshyphcodes**

When set to non-zero, this will trigger the setting of \hjcodes from \lccodes for the current font. These codes determine what characters are taken into account when hyphenating words.

**977 \savingsdiscards**

When set to a positive value the page builder will store the discarded items (like glues) so that they can later be retrieved and pushed back if needed with \pagediscards or \splitdiscards.

**978 \scaledemwidth**

Returns the current (font specific) emwidth scaled according to \glyphscale and \glyphxscale.

**979 \scaledexheight**

Returns the current (font specific) exheight scaled according to \glyphscale and \glyphyscale.

**980 \scaledextraspaces**

Returns the current (font specific) extra space value scaled according to \glyphscale and \glyphxscale.

**981 \scaledfontcharba**

Returns the bottom accent position of the given font-character pair scaled according to \glyphscale and \glyphyscale.

**982 \scaledfontchardp**

Returns the depth of the given font-character pair scaled according to \glyphscale and \glyphyscale.

**983 \scaledfontcharht**

Returns the height of the given font-character pair scaled according to `\glyphscale` and `\glyphscale`.

**984 \scaledfontcharic**

Returns the italic correction of the given font-character pair scaled according to `\glyphscale` and `\glyphxscale`. This property is only real for traditional fonts.

**985 \scaledfontcharta**

Returns the top accent position of the given font-character pair scaled according to `\glyphscale` and `\glyphxscale`.

**986 \scaledfontcharwd**

Returns width of the given font-character pair scaled according to `\glyphscale` and `\glyphxscale`.

**987 \scaledfontdimen**

Returns value of a (numeric) font dimension of the given font-character pair scaled according to `\glyphscale` and `\glyphxscale` and/or `\glyphyscale`. Valid (text font) dimension are:

- # font dimension
- 1 slant per point
- 2 interword space
- 3 interword stretch
- 4 interword shrink
- 5 ex height
- 6 em width
- 7 extra space

Some traditional T<sub>E</sub>X fonts provide more and math fonts also have plenty although in OpenType all is different.

**988 \scaledfontemwidth**

This primitive takes a font identifier and returns the em width scaled by the current glyph scales.

**989 \scaledfontexheight**

This primitive takes a font identifier and returns the ex height scaled by the current glyph scales.

**990 \scaledfontextraspaces**

This primitive takes a font identifier and returns the extra space property scaled by the current glyph scales.

**991 \scaledfontinterwordshrink**

This primitive takes a font identifier and returns the shrink component of a space scaled by the current glyph scales.

**992 \scaledfontinterwordspace**

This primitive takes a font identifier and returns the fixed component of a space scaled by the current glyph scales.

**993 \scaledfontinterwordstretch**

This primitive takes a font identifier and returns the stretch component of a space scaled by the current glyph scales.

**994 \scaledfontslantperpoint**

This primitive takes a font identifier and (normally only for an italic font) returns the slant scaled by the current glyph scales.

**995 \scaledinterwordshrink**

Returns the current (font specific) shrink of a space value scaled according to `\glyphscale` and `\glyphxscale`.

**996 \scaledinterwordspace**

Returns the current (font specific) space value scaled according to `\glyphscale` and `\glyphxscale`.

**997 \scaledinterwordstretch**

Returns the current (font specific) stretch of a space value scaled according to `\glyphscale` and `\glyphxscale`.

**998 \scaledmathaxis**

This primitive returns the math axis of the given math style. It's a dimension.

**999 \scaledmathemwidth**

Returns the emwidth of the given style scaled according to `\glyphscale` and `\glyphxscale`.

**1000 \scaledmathexheight**

Returns the exheight of the given style scaled according to `\glyphscale` and `\glyphscale`.

**1001 \scaledmathstyle**

This command inserts a signal in the math list that tells how to scale the (upcoming) part of the formula.

$\$ x + {\scaledmathstyle900 x} + x \$$

We get:  $x + x + x$ . Of course using this properly demands integration in the macro packages font system.

### 1002 `\scaledslantperpoint`

This primitive is equivalent to `\scaledfontdimen1\font` where ‘scaled’ means that we multiply by the glyph scales.

### 1003 `\scantextokens`

This primitive scans the input as if it comes from a file. In the next examples the `\detokenize` primitive turns tokenized code into verbatim code that is similar to what is read from a file.

```
\edef\whatever{\detokenize{This is {\bf bold} and this is not.}}
\detokenize {This is {\bf bold} and this is not.}\crlf
\scantextokens{This is {\bf bold} and this is not.}\crlf
\scantextokens{\whatever}\crlf
\scantextokens\expandafter{\whatever}\par
```

This primitive does not have the end-of-file side effects of its precursor `\scantokens`.

This is `{\bf bold}` and this is not.

This is **bold** and this is not.

This is `{\bf bold}` and this is not.

This is **bold** and this is not.

### 1004 `\scantokens`

Just forget about this e-TeX primitive, just take the one in the previous section.

### 1005 `\scriptfont`

This primitive is like `\font` but with a family number as (first) argument so it is specific for math. It is the middle one of the three family members; its relatives are `\textfont` and `\scriptscriptfont`.

### 1006 `\scriptscriptfont`

This primitive is like `\font` but with a family number as (first) argument so it is specific for math. It is the smallest of the three family members; its relatives are `\textfont` and `\scriptfont`.

### 1007 `\scriptscriptstyle`

One of the main math styles, normally one size smaller than `\scriptstyle`: integer representation: 6.

### 1008 `\scriptspace`

The math engine will add this amount of space after subscripts and superscripts. It can be seen as compensation for the often too small widths of characters (in the traditional engine italic correction is used too). It prevents scripts from running into what follows.

**1009 `\scriptspaceafterfactor`**

This is a (1000 based) multiplier for `\Umathspaceafterscript`.

**1010 `\scriptspacebeforefactor`**

This is a (1000 based) multiplier for `\Umathspacebeforescript`.

**1011 `\scriptspacebetweenfactor`**

This is a (1000 based) multiplier for `\Umathspacebetweenscript`.

**1012 `\scriptstyle`**

One of the main math styles, normally one size smaller than `\displaystyle` and `\textstyle`; integer representation: 4.

**1013 `\scrollmode`**

This directive omits error stops.

**1014 `\semiexpand`**

This command expands the next macro when it is protected with `\semprotected`. See that primitive there for an example.

**1015 `\semiexpanded`**

This command expands the tokens in the given list including the macros protected by with `\semprotected`. See that primitive there for an example.

**1016 `\semiprotected`**

The working of this prefix can best be explained with an example. We define a few macros first:

```

\def\TestA{A}
\semiprotected\def\TestB{B}
\protected\def\TestC{C}

\edef\TestD{\TestA          \TestB          \TestC}
\edef\TestE{\TestA\semiexpand\TestB\semiexpand\TestC}
\edef\TestF{\TestA\expand   \TestB\expand   \TestC}

\edef\TestG{\expanded      {\TestA\TestB\TestC}}
\edef\TestH{\semiexpanded {\TestA\TestB\TestC}}
```

The meaning of the macros that are made from the other three are:

Here we use the `\normal`... variants because (currently) we still have the macro with the `\expanded` in the ConT<sub>E</sub>Xt core.

```
A\TestB \TestC
AB\TestC
ABC
A\TestB \TestC
AB\TestC
```

### 1017 `\setbox`

This important primitive is used to set a box register. It expects a number and a box, like `\hbox` or `\box`. There is no `\boxdef` primitive (analogue to other registers) because it makes no sense but numeric registers or equivalents are okay as register value.

### 1018 `\setdefaultmathcodes`

This sets the math codes of upper- and lowercase alphabet and digits and the delimiter code of the period. It's not so much a useful feature but more just an accessor to the internal initializer.

### 1019 `\setfontid`

Internally a font instance has a number and this number is what gets assigned to a glyph node. You can get the number with `\fontid` and set it with `\setfontid`.

#### `\setfontid\fontid\font`

The code above shows both primitives and effectively does nothing useful but shows the idea.

### 1020 `\setlanguage`

In `LuaTeX` and `LuaMetaTeX` this is equivalent to `\language` because we carry the language in glyph nodes instead of putting triggers in the list.

### 1021 `\setmathatomrule`

The math engine has some built in logic with respect to neighboring atoms that change the class. The following combinations are intercepted and remapped:

| old first   | old second  | new first   | new second  |
|-------------|-------------|-------------|-------------|
| begin       | binary      | ordinary    | ordinary    |
| operator    | binary      | operator    | ordinary    |
| open        | binary      | open        | ordinary    |
| punctuation | binary      | punctuation | ordinary    |
| binary      | end         | ordinary    | ordinary    |
| binary      | binary      | binary      | ordinary    |
| binary      | close       | ordinary    | close       |
| binary      | punctuation | ordinary    | punctuation |
| binary      | relation    | ordinary    | relation    |

|          |             |          |             |
|----------|-------------|----------|-------------|
| relation | binary      | relation | ordinary    |
| relation | close       | ordinary | close       |
| relation | punctuation | ordinary | punctuation |

You can change this logic if needed, for instance:

```
\setmathatomrule 1 2 \allmathstyles 1 1
```

Keep in mind that the defaults are what users expect. You might set them up for additional classes that you define but even then you probably clone an existing class and patch its properties. Most extra classes behave like ordinary anyway.

### 1022 **\setmathdisplaypostpenalty**

This penalty is inserted after an item of a given class but only in inline math when display style is used, for instance:

```
\setmathdisplayprepenalty 2 750
```

### 1023 **\setmathdisplayprepenalty**

This penalty is inserted before an item of a given class but only in inline math when display style is used, for instance:

```
\setmathdisplayprepenalty 2 750
```

### 1024 **\setmathignore**

You can flag a math parameter to be ignored, like:

```
\setmathignore \Umathxscale 2
\setmathignore \Umathyscale 2
\setmathignore \Umathspacebefore 1
\setmathignore \Umathspacebetween 1
\setmathignore \Umathspaceafter 1
```

A value of two will not initialize the variable, so its old value (when set) is kept. This is somewhat experimental and more options might show up.

### 1025 **\setmathoptions**

This primitive expects a class (number) and a bitset.

|            |                    |            |                       |
|------------|--------------------|------------|-----------------------|
| 0x00000001 | nopreslack         | 0x00000100 | checkligature         |
| 0x00000002 | nopostslack        | 0x00000200 | checkitaliccorrection |
| 0x00000004 | lefttopkern        | 0x00000400 | checkkernpair         |
| 0x00000008 | righttopkern       | 0x00000800 | flatten               |
| 0x00000010 | leftbottomkern     | 0x00001000 | omitpenalty           |
| 0x00000020 | rightbottomkern    | 0x00002000 | unpack                |
| 0x00000040 | lookaheadforend    | 0x00004000 | raiseprime            |
| 0x00000080 | noitaliccorrection | 0x00008000 | carryoverlefttopkern  |

|            |                          |            |                          |
|------------|--------------------------|------------|--------------------------|
| 0x00010000 | carryoverrighttopkern    | 0x00400000 | operatoritaliccorrection |
| 0x00020000 | carryoverleftbottomkern  | 0x00800000 | shortinline              |
| 0x00040000 | carryoverrightbottomkern | 0x01000000 | pushnesting              |
| 0x00080000 | preferdelimterdimensions | 0x02000000 | popnesting               |
| 0x00100000 | autoinject               | 0x04000000 | obeynesting              |
| 0x00200000 | removeitaliccorrection   |            |                          |

### 1026 `\setmathpostpenalty`

This penalty is inserted after an item of a given class but only in inline math when text, script or scriptscript style is used, for instance:

```
\setmathpostpenalty 2 250
```

### 1027 `\setmathprepenalty`

This penalty is inserted before an item of a given class but only in inline math when text, script or scriptscript style is used, for instance:

```
\setmathprepenalty 2 250
```

### 1028 `\setmathspacing`

More details about this feature can be found in ConT<sub>E</sub>Xt but it boils down to registering what spacing gets inserted between a pair of classes. It can be defined per style or for a set of styles, like:

```
\inherited\setmathspacing
  \mathimplicationcode \mathbinarycode
  \alldisplaystyles \thickermuskip
\inherited\setmathspacing
  \mathradicalcode \mathmiddlecode
  \allunsplitstyles \pettymuskip
```

Here the `\inherited` prefix signals that a change in for instance `\pettymuskip` is reflected in this spacing pair. In ConT<sub>E</sub>Xt there is a lot of granularity with respect to spacing and it took years of experimenting (and playing with examples) to get at the current stage. In general users are not invited to mess around too much with these values, although changing the bound registers (here `\pettymuskip` and `\thickermuskip`) is no problem as it consistently makes related spacing pairs follow.

### 1029 `\sfcode`

You can set a space factor on a character. That factor is used when a space factor is applied (as part of spacing). It is (mostly) used for adding a different space (glue) after punctuation. In some languages different punctuation has different factors.

### 1030 `\shapingpenaltiesmode`

Shaping penalties are inserted after the lines of a `\parshape` and accumulate according to this mode, a bitset of:

0x01 interlinepenalty  
 0x02 widowpenalty  
 0x04 clubpenalty  
 0x08 brokenpenalty

### 1031 `\shapingpenalty`

In order to prevent a `\parshape` to break in unexpected ways we can add a dedicated penalty, specified by this parameter.

### 1032 `\shipout`

Because there is no backend, this is not supposed to be used. As in traditional  $\text{\TeX}$  a box is grabbed but instead of it being processed it gets shown and then wiped. There is no real benefit of turning it into a callback.

### 1033 `\shortinlinemaththreshold`

This parameter determines when an inline formula is considered to be short. This criterium is used for `\preshortinlinepenalty` and `\postshortinlinepenalty`.

### 1034 `\shortinlineorphanpenalty`

Short formulas at the end of a line are normally not followed by something other than punctuation. This penalty will discourage a break before a short inline formula. In practice one can set this penalty to e.g. a relatively low 200 to get the desired effect.

### 1035 `\show`

Prints to the console (and/or log) what the token after it represents.

### 1036 `\showbox`

The given box register is shown in the log and on the console (depending on `\tracingonline`). How much is shown depends on `\showboxdepth` and `\showboxbreadth`. In  $\text{\LuaMetaTeX}$  we show more detailed information than in the other engines; some specific information is provided via callbacks.

### 1037 `\showboxbreadth`

This primitive determines how much of a box is shown when asked for or when tracing demands it.

### 1038 `\showboxdepth`

This primitive determines how deep tracing a box goes into the box. Some boxes, like the ones that has the assembled page.

### 1039 `\showcodestack`

This inspector is only useful for low level debugging and reports the current state of for instance the current catcode table: `\showcodestack\catcode`. See `\restorecatcodes` for an example.

**1040 \showgroups**

This primitive reports the group nesting. At this spot we have a not so impressive nesting:

```
2:3: simple group entered at line 9375:
1:3: semisimple group: \beginngroup
0:3: bottomlevel
```

**1041 \showifs**

This primitive will show the conditional stack in the log file or on the console (assuming \tracingonline being non-zero). The shown data is different from other engines because we have more conditionals and also support a more flat nesting model

**1042 \showlists**

This shows the currently built list.

**1043 \shownodedetails**

When set to a positive value more details will be shown of nodes when applicable. Values larger than one will also report attributes. What gets shown depends on related callbacks being set.

**1044 \showstack**

This tracer is only useful for low level debugging of macros, for instance when you run out of save space or when you encounter a performance hit.

```
test\scratchcounter0 \showstack
{test\scratchcounter1 \showstack}
{{test\scratchcounter1 \showstack}}
```

reports

```
1:3: [savestack size 0]
1:3: [savestack bottom]

2:3: [savestack size 2]
2:3: [1: restore, level 1, cs \scratchcounter=integer 1]
2:3: [0: boundary, group 'bottomlevel', boundary 0, attrlist 3600, line 0]
2:3: [savestack bottom]

3:3: [savestack size 3]
3:3: [2: restore, level 1, cs \scratchcounter=integer 1]
3:3: [1: boundary, group 'simple', boundary 0, attrlist 3600, line 12]
3:3: [0: boundary, group 'bottomlevel', boundary 0, attrlist 3600, line 0]
3:3: [savestack bottom]
```

while

```
test\scratchcounter1 \showstack
```

```
{test\scratchcounter1 \showstack}
{{test\scratchcounter1 \showstack}}
```

shows this:

```
1:3: [savestack size 0]
1:3: [savestack bottom]

2:3: [savestack size 1]
2:3: [0: boundary, group 'bottomlevel', boundary 0, attrlist 3600, line 0]
2:3: [savestack bottom]

3:3: [savestack size 2]
3:3: [1: boundary, group 'simple', boundary 0, attrlist 3600, line 16]
3:3: [0: boundary, group 'bottomlevel', boundary 0, attrlist 3600, line 0]
3:3: [savestack bottom]
```

Because in the second example the value of `\scratchcounter` doesn't really change inside the group there is no need for a restore entry on the stack. In LuaMetaTeX there are checks for that so that we consume less stack space. We also store some states (like the line number and current attribute list pointer) in a stack boundary.

#### 1045 `\showthe`

Prints to the console (and/or log) the value of token after it.

#### 1046 `\showtokens`

This command expects a (balanced) token list, like

```
\showtokens{a few tokens}
```

Depending on what you want to see you need to expand:

```
\showtokens\expandafter{\the\everypar}
```

which is equivalent to `\showthe\everypar`. It is an e-TeX extension.

#### 1047 `\singlelinepenalty`

This is a penalty that gets injected before a paragraph that has only one line. It is a one-shot parameter, so like `\looseness` it only applies to the upcoming (or current) paragraph.

#### 1048 `\skewchar`

This is an (imaginary) character that is used in math fonts. The kerning pair between this character and the current one determines the top anchor of a possible accent. In OpenType there is a dedicated character property for this (but for some reason not for the bottom anchor).

#### 1049 `\skip`

This is the accessor for an indexed skip (glue) register.

**1050 \skipdef**

This command associates a control sequence with a skip register (accessed by number).

**1051 \snapshotpar**

There are many parameters involved in typesetting a paragraph. One complication is that parameters set in the middle might have unpredictable consequences due to grouping, think of:

```
text text <some setting> text text \par
text {text <some setting> text } text \par
```

This makes in traditional T<sub>E</sub>X because there is no state related to the current paragraph. But in Lua-T<sub>E</sub>X we have the initial so called par node that remembers the direction as well as local boxes. In LuaMetaT<sub>E</sub>X we store way more when this node is created. That means that later settings no longer replace the stored ones.

The \snapshotpar takes a bitset that determine what stored parameters get updated to the current values.

|            |           |            |                |            |                   |
|------------|-----------|------------|----------------|------------|-------------------|
| 0x00000001 | hsize     | 0x00000800 | linepenalty    | 0x00400000 | toddlerpenalty    |
| 0x00000002 | skip      | 0x00001000 | clubpenalty    | 0x00800000 | emergency         |
| 0x00000004 | hang      | 0x00002000 | widowpenalty   | 0x01000000 | parpasses         |
| 0x00000008 | indent    | 0x00004000 | displaypenalty | 0x02000000 | singlelinepenalty |
| 0x00000010 | parfill   | 0x00008000 | brokenpenalty  | 0x04000000 | hyphenpenalty     |
| 0x00000020 | adjust    | 0x00010000 | demerits       | 0x08000000 | exhyphenpenalty   |
| 0x00000040 | protrude  | 0x00020000 | shape          | 0x10000000 | linebreakchecks   |
| 0x00000080 | tolerance | 0x00040000 | line           | 0x20000000 | twindemerits      |
| 0x00000100 | stretch   | 0x00080000 | hyphenation    | 0x40000000 | fitnessclasses    |
| 0x00000200 | looseness | 0x00100000 | shapingpenalty |            |                   |
| 0x00000400 | lastline  | 0x00200000 | orphanpenalty  |            |                   |

One such value covers multiple values, so for instance skip is good for storing the current \leftskip and \rightskip values. More about this feature can be found in the ConT<sub>E</sub>Xt documentation.

The list of parameters that gets reset after a paragraph is longer than for pdfT<sub>E</sub>X and LuaMeta-T<sub>E</sub>X: \emergencyleftskip, \emergencyrightskip, \hangafter, \hangindent, \interlinepenalties, \localbrokenpenalty, \localinterlinepenalty, \localpretolerance, \localtolerance, \looseness, \parshape and \singlelinepenalty.

**1052 \spacechar**

When \nospaces is set to 3 a glyph node with the character value of this parameter is injected.

**1053 \spacefactor**

The space factor is a somewhat complex feature. When during scanning a character is appended that has a \sfcode other than 1000, that value is saved. When the time comes to insert a space triggered glue, and that factor is 2000 or more, and when \xspaceskip is nonzero, that value is used and we're done.

If these criteria are not met, and `\spaceskip` is nonzero, that value is used, otherwise the space value from the font is used. Now, if the space factor is larger than 2000 the extra space value from the font is added to the set value. Next the engine is going to tweak the stretch and shrink if that value and in LuaMetaTeX that can be done in different ways, depending on `\spacefactormode`, `\spacefactorstretchlimit` and `\spacefactorshrinklimit`.

First the stretch. When the set limit is 1000 or more and the saved space factor is also 1000 or more, we multiply the stretch by the limit, otherwise the saved space factor is used.

Shrink is done differently. When the shrink limit and space factor are both 1000 or more, we will scale the shrink component by the limit, otherwise we multiply by the saved space factor but here we have three variants, determined by the value of `\spacefactormode`.

In the first case, when the limit kicks in, a mode value 1 will multiply by limit and divide by 1000. A value of 2 multiplies by 2000 and divides by the limit. Other mode values multiply by 1000 and divide by the limit. When the limit is not used, the same happens but with the saved space factor.

If this sounds complicated, here is what regular TeX does: stretch is multiplied by the factor and divided by 1000 while shrink is multiplied by 1000 and divided by the saved factor. The (new) mode driven alternatives are the result of extensive experiments done in the perspective of enhancing the rendering of inline math as well as additional par builder passes. For sure alternative strategies are possible and we can always add more modes.

A better explanation of the default strategy around spaces can be found in (of course) The TeXbook and TeX by Topic.

#### 1054 `\spacefactormode`

Its setting determines the way the glue components (currently only shrink) adapts itself to the current space factor (determined by the character preceding a space).

#### 1055 `\spacefactoroverload`

When set to value between zero and thousand, this value will be used when TeX encounters a below thousand space factor situation (usually used to suppress additional space after a period following an uppercase character which then gets (often) a 999 space factor. This feature only kicks in when the overload flag is set in the glyph options, so it can be applied selectively.

#### 1056 `\spacefactorshrinklimit`

This limit is used when `\spacefactormode` is set. See `\spacefactor` for a bit more explanation.

#### 1057 `\spacefactorstretchlimit`

This limit is used when `\spacefactormode` is set. See `\spacefactor` for a bit more explanation.

#### 1058 `\spaceskip`

Normally the glue inserted when a space is encountered is taken from the font but this parameter can overrule that.

**1059 `\span`**

This primitive combined two upcoming cells into one. Often it is used in combination with `\omit`. However, in the preamble it forces the next token to be expanded, which means that nested `\tabstops` and align content markers are seen.

**1060 `\specificationcount`**

See section 2.28 for more about specifications. This primitive returns an integer indicating how many entries the specification has.

**`\the\specificationcount\widowpenalties`**

Gives in ConT<sub>E</sub>Xt: 1.

**1061 `\specificationdef`**

There are some datastructures that are like arrays: `\adjacentedemerits`, `\brokenpenalties`, `\clubpenalties`, `\displaywidowpenalties`, `\fitnessclasses`, `\interlinepenalties`, `\mathbackwardpenalties`, `\mathforwardpenalties`, `\orphanpenalties`, `\parpasses`, `\parshape` and `\widowpenalties`. They accept a counter that tells how many entries follow and depending in the specification options, keywords and/or just values are expected.

With `\specificationdef` you can define a command that holds such an array and that can be used afterwards as a fast way to enable that specification. The way it work is as follows:

```
\specificationdef\MyWidowPenalties
  \widowpenalties 4 2000 1000 500 250
\relax
```

where the `relax` is optional but a reasonable way to make sure we end the definition (when keywords are used, as in `\parpasses` it prevents running into unexpected keywords).

**1062 `\specificationfirst`**

See section 2.28 for more about specifications. This primitive returns an integer or dimension.

**`\the\specificationfirst\widowpenalties` 1**

Gives in ConT<sub>E</sub>Xt: 2000.

**1063 `\specificationoptions`****`0x\tohexadecimal\specificationoptions\widowpenalties`**

Gives in ConT<sub>E</sub>Xt: 0x20.

**1064 `\specificationsecond`****`\the\specificationsecond\widowpenalties` 1**

Gives in ConT<sub>E</sub>Xt: 2000.

#### **1065 \splitbotmark**

This is a reference to the last mark on the currently split off box, it gives back tokens.

#### **1066 \splitbotmarks**

This is a reference to the last mark with the given id (a number) on the currently split off box, it gives back tokens.

#### **1067 \splitdiscards**

When a box is split off, items like glue are discarded. This internal register keeps the that list so that it can be pushed back if needed.

#### **1068 \splitextraheight**

A possible (permissive) overrun of the split off part in a \vsplit.

#### **1069 \splitfirstmark**

This is a reference to the first mark on the currently split off box, it gives back tokens.

#### **1070 \splitfirstmarks**

This is a reference to the first mark with the given id (a number) on the currently split off box, it gives back tokens.

#### **1071 \splitlastdepth**

This returns the last depth in a vsplit.

#### **1072 \splitlastheight**

This returns the last (accumulated) height in a vsplit.

#### **1073 \splitlastshrink**

This returns the last (accumulated) shrink in a vsplit.

#### **1074 \splitlaststretch**

This returns the last (accumulated) stretch in a vsplit.

#### **1075 \splitmaxdepth**

The depth of the box that results from a \vsplit.

**1076 \splittopskip**

This is the amount of glue that is added to the top of a (new) split of part of a box when `\vsplit` is applied.

**1077 \srule**

This inserts a rule with no width. When a font and a char are given the height and depth of that character are taken. Instead of a font fam is also accepted so that we can use it in math mode.

**1078 \string**

We mention this original primitive because of the one in the next section. It expands the next token or control sequence as if it was just entered, so normally a control sequence becomes a backslash followed by characters and a space.

**1079 \subprescript**

Instead of three or four characters with catcode 8 (`_` or `__`) this primitive can be used. It will add the following argument as lower left script to the nucleus.

**1080 \subscript**

Instead of one or two characters with catcode 7 (`_` or `__`) this primitive can be used. It will add the following argument as upper left script to the nucleus.

**1081 \superprescript**

Instead of three or four characters with catcode 7 (`^^` or `^^^`) this primitive can be used. It will add the following argument as upper left script to the nucleus.

**1082 \superscript**

Instead of one or two character with catcode 7 (`^` or `^^`) this primitive can be used. It will add the following argument as upper right script to the nucleus.

**1083 \supmarkmode**

As in other languages,  $\text{\TeX}$  has ways to escape characters and get whatever character needed into the input. By default multiple `^` are used for this. The dual `^^` variant is a bit weird as it is not continuous but `^^^^` and `^^^^^^` provide four or six byte hexadecimal references of characters. The single `^` is also used for superscripts but because we support prescripts and indices we get into conflicts with the escapes.

When this internal quantity is set to zero, multiple `^`'s are interpreted in the input and produce characters. Other values disable the multiple parsing in text and/or math mode:

```
\normalsupmarkmode0 $ X^58 \quad X^^58 $
\normalsupmarkmode1 $ X^58 \quad X^^58 $ ^^58
```

```
\normalsupmarkmode2 $ X^58 \quad X^{58} $ % ^^58 : error
```

In ConT<sub>E</sub>Xt we default to one but also have the `\catcode` set to 12, and the `\amcode` to 7.

```
X58  X X
X58  X58 X
X58  X58
```

## 1084 `\swapcsvalues`

Because we mention some `def` and `let` primitives here, it makes sense to also mention a primitive that will swap two values (meanings). This one has to be used with care. Of course that what gets swapped has to be of the same type (or at least similar enough not to cause issues). Registers for instance store their values in the token, but as soon as we are dealing with token lists we also need to keep an eye on reference counting. So, to some extent this is an experimental feature.

```
\scratchcounterone 1 \scratchcountertwo 2
(\the\scratchcounterone,\the\scratchcountertwo)
\swapcsvalues \scratchcounterone \scratchcountertwo
(\the\scratchcounterone,\the\scratchcountertwo)
\swapcsvalues \scratchcounterone \scratchcountertwo
(\the\scratchcounterone,\the\scratchcountertwo)

\scratchcounterone 3 \scratchcountertwo 4
(\the\scratchcounterone,\the\scratchcountertwo)
\bggroup
\swapcsvalues \scratchcounterone \scratchcountertwo
(\the\scratchcounterone,\the\scratchcountertwo)
\egroup
(\the\scratchcounterone,\the\scratchcountertwo)
```

We get similar results:

```
(1,2)
(2,1)
(1,2)

(3,4)
(4,3)
(3,4)
```

## 1085 `\tabsize`

This primitive can be used in the preamble of an alignment and sets the size of a column, as in:

```
\halign{%
  \aligncontent          \aligntab
  \aligncontent\tabsize 3cm \aligntab
  \aligncontent          \aligntab
  \aligncontent\tabsize 0cm \cr
1 \aligntab 111\aligntab 1111\aligntab 11\cr}
```

```
222\aligntab 2 \aligntab 2222\aligntab 22\cr
}
```

As with `\tabskip` you need to reset the value explicitly, so that is why we get two wide columns:

|      |     |      |    |
|------|-----|------|----|
| 1    | 111 | 1111 | 11 |
| 2222 | 2   | 2222 | 22 |

### 1086 `\tabskip`

This traditional primitive can be used in the preamble of an alignment and sets the space added between columns, for example:

```
\halign{%
  \aligncontent          \aligntab
  \aligncontent\tabskip 3cm \aligntab
  \aligncontent          \aligntab
  \aligncontent\tabskip 0cm \cr
  1 \aligntab 111\aligntab 1111\aligntab 11\cr
  222\aligntab 2 \aligntab 2222\aligntab 22\cr
}
```

You need to reset the skip explicitly, which is why we get it applied twice here:

|      |     |      |    |
|------|-----|------|----|
| 1    | 111 | 1111 | 11 |
| 2222 | 2   | 2222 | 22 |

### 1087 `\textdirection`

This set the text direction to `l2r` (0) or `r2l` (1). It also triggers additional checking for balanced flipping in node lists.

### 1088 `\textfont`

This primitive is like `\font` but with a family number as (first) argument so it is specific for math. It is the largest one of the three family members; its relatives are `\scriptfont` and `\scriptscriptfont`.

### 1089 `\textstyle`

One of the main math styles; integer representation: 2.

### 1090 `\the`

The `\the` primitive serializes the following token, when applicable: integers, dimensions, token registers, special quantities, etc. The catcodes of the result will be according to the current settings, so in `\the\dimen0`, the pt will have catcode ‘letter’ and the number and period will become ‘other’.

### 1091 `\thewithoutunit`

The `\the` primitive, when applied to a dimension variable, adds a pt unit. because dimensions are the only traditional unit with a fractional part they are sometimes used as pseudo floats in which

case `\thewithoutunit` can be used to avoid the unit. This is more convenient than stripping it off afterwards (via an expandable macro).

#### 1092 `\thickmuskip`

A predefined mu skip register that can be used in math (inter atom) spacing. The current value is 5.0mu plus 3.0mu minus 1.0mu. In traditional T<sub>E</sub>X most inter atom spacing is hard coded using the predefined registers.

#### 1093 `\thinmuskip`

A predefined mu skip register that can be used in math (inter atom) spacing. The current value is 3.0mu. In traditional T<sub>E</sub>X most inter atom spacing is hard coded using the predefined registers.

#### 1094 `\time`

This internal number starts out with minute (starting at midnight) that the job started.

#### 1095 `\tinymuskip`

A predefined mu skip register that can be used in math (inter atom) spacing. The current value is 2.0mu minus 1.0mu. This one complements `\thinmuskip`, `\medmuskip`, `\thickmuskip` and the new `\pettymuskip`

#### 1096 `\tocharacter`

The given number is converted into an utf-8 sequence. In LuaT<sub>E</sub>X this one is named `\Uchar`.

#### 1097 `\toddlerpenalties`

This an (possible double entry) array parameter: first the size is given followed by that amount of penalties (can be pairs). These penalties are injected after (and before) single glyphs bounded by spaces, going backward from the end of a sequence of them.

#### 1098 `\todimension`

The following code gives this: 1234.0pt and like its numeric counterparts accepts anything that resembles a number this one goes beyond (user, internal or pseudo) registers values too.

```
\scratchdimen = 1234pt \todimension\scratchdimen
```

#### 1099 `\tohexadecimal`

The following code gives this: 4D2 with uppercase letters.

```
\scratchcounter = 1234 \tohexadecimal\scratchcounter
```

#### 1100 `\tointeger`

The following code gives this: 1234 and is equivalent to `\number`.

```
\scratchcounter = 1234 \tointeger\scratchcounter
```

### 1101 \tokenized

Just as `\expanded` has a counterpart `\unexpanded`, it makes sense to give `\detokenize` a companion:

```
\edef\foo{\detokenize{\inframed{foo}}}  
\edef\oof{\detokenize{\inframed{oof}}}
```

```
\meaning\foo \crlf \dontleavehmode\foo
```

```
\edef\foo{\tokenized{\foo\foo}}
```

```
\meaning\foo \crlf \dontleavehmode\foo
```

```
\dontleavehmode\tokenized{\foo\oof}
```

```
macro:\inframed {foo}
```

```
\inframed {foo}
```

```
macro:\inframed {foo}\inframed {foo}
```

|     |     |
|-----|-----|
| foo | foo |
|-----|-----|

|     |     |     |
|-----|-----|-----|
| foo | foo | oof |
|-----|-----|-----|

This primitive is similar to:

```
\def\tokenized#1{\scantextokens\expandafter{\expanded{#1}}}
```

and should be more efficient, not that it matters much as we don't use it that much (if at all).

### 1102 \toks

This is the accessor of a token register so it expects a number or `\toksdef`'d macro.

### 1103 \toksapp

One way to append something to a token list is the following:

```
\scratchtoks\expandafter{\the\scratchtoks more stuff}
```

This works all right, but it involves a copy of what is already in `\scratchtoks`. This is seldom a real issue unless we have large token lists and many appends. This is why LuaTeX introduced:

```
\toksapp\scratchtoks{more stuff}  
\toksapp\scratchtoksone\scratchtokstwo
```

At some point, when working on LuaMetaTeX, I realized that primitives like this one and the next appenders and prependers to be discussed were always on the radar of Taco and me. Some were even implemented in what we called eetex: extended e-TeX, and we even found back the prototypes, dating from pre-pdfTeX times.

**1104 \toksdef**

The given name (control sequence) will be bound to the given token register (a number). Often this primitive is hidden in a high level macro that manages allocation.

**1105 \tokspre**

Where appending something is easy because of the possible `\expandafter` trickery a prepend would involve more work, either using temporary token registers and/or using a mixture of the (no)expansion added by e-TeX, but all are kind of inefficient and cumbersome.

```
\tokspre\scratchtoks{less stuff}
\tokspre\scratchtoksone\scratchtokstwo
```

This prepends the token list that is provided.

**1106 \tolerance**

When the par builder runs into a line with a badness larger than this value and when `\emergencys-tretch` is set a third pass is enabled. In LuaMetaTeX we can have more than one second pass and there are more parameters that influence the process.

**1107 \tolerant**

This prefix tags the following macro as being tolerant with respect to the expected arguments. It only makes sense when delimited arguments are used or when braces are mandate.

```
\tolerant\def\foo[#1]*[#2]{(#1)(#2)}
```

This definition makes `\foo` tolerant for various calls:

```
\foo \foo[1] \foo [1] \foo[1] [2] \foo [1] [2]
```

these give: `()(1)()(1)()(1)(2) (1)(2)`. The spaces after the first call disappear because the macro name parser gobbles it, while in the second case the `#*` gobbles them. Here is a variant:

```
\tolerant\def\foo[#1]#,[#2]{!#1!#2!}
```

```
\foo[?] x
\foo[?] [?] x
```

```
\tolerant\def\foo[#1]*[#2]{!#1!#2!}
```

```
\foo[?] x
\foo[?] [?] x
```

We now get the following:

```
!?! x !?! x
```

```
!?!x !?! x
```

Here the #, remembers that spaces were gobbles and they will be put back when there is no further match. These are just a few examples of this tolerant feature. More details can be found in the lowlevel manuals.

### 1108 `\tolimitedfloat`

This one is somewhat special: it limits the precision to 5 digits which is what T<sub>E</sub>X at most will give you. Here are some examples:

```
\tolimitedfloat 1223.456789
\tolimitedfloat 1223.50100
\tolimitedfloat 1223.46
\the           \floatexpr2.1 * 4.2\relax
\tolimitedfloat \floatexpr2.1 * 4.2\relax
\tolimitedfloat \floatexpr11111111111111111111\relax
```

You'll notice that accuracy is far from perfect which has to do with the fact that at some point for instance large integers have to be mapped onto a double.

```
1223.45679
1223.50101
1223.45999
8.819999933
8.82000
11110380280723013632.00000
```

Something similar happens in Lua:

```
\startluacode
  context("%.20f\\par",.111111111111111111)
  context("%.10f\\par",.111111111111111111)
  context("%.20g\\par",.111111111111111111)
  context("%.10g\\par",.111111111111111111)
  context("%.20N\\par",.111111111111111111)
  context("%.10N\\par",.111111111111111111)
  context("%.20f\\par",111111111111111111)
  context("%.10f\\par",111111111111111111)
  context("%.20g\\par",111111111111111111)
  context("%.10g\\par",111111111111111111)
  context("%.20N\\par",111111111111111111)
  context("%.10N\\par",111111111111111111)
\stopluacode
```

Fortunately we seldom have weird numbers in a T<sub>E</sub>X run, so the results are maybe sub-optimal but seldom so extreme because a T<sub>E</sub>X integer fits into a double.

```
0.111111111111111110494
0.1111111111
0.111111111111111110494
0.1111111111
0.111111111111111110494
```

```
0.1111111111
111111111111111110656.00000000000000000000
111111111111111110656.0000000000
111111111111111110656
1.111111111e+19
111111111111111110656.0
111111111111111110656.0
```

### 1109 `\tomathstyle`

Internally math styles are numbers, where `\displaystyle` is 0 and `\crampedscriptscriptstyle` is 7. You can convert the verbose style to a number with `\tomathstyle`.

### 1110 `\topmark`

This is a reference to the last mark on the previous (split off) page, it gives back tokens.

### 1111 `\topmarks`

This is a reference to the last mark with the given id (a number) on the previous page, it gives back tokens.

### 1112 `\topskip`

This is the amount of glue that is added to the top of a (new) page.

### 1113 `\toscaled`

The following code gives this: 1234.0 is similar to `\todimension` but omits the pt so that we don't need to revert to some nasty stripping code.

```
\scratchdimen = 1234pt \toscaled\scratchdimen
```

### 1114 `\tosparsedimension`

The following code gives this: 1234pt where 'sparse' indicates that redundant trailing zeros are not shown.

```
\scratchdimen = 1234pt \tosparsedimension\scratchdimen
```

### 1115 `\tosparsescaled`

The following code gives this: 1234 where 'sparse' means that redundant trailing zeros are omitted.

```
\scratchdimen = 1234pt \tosparsescaled\scratchdimen
```

### 1116 `\tpack`

This primitive is like `\vtop` but without the callback overhead.

**1117 \tracingadjusts**

In LuaMetaTeX the adjust feature has more functionality and also is carried over. When set to a positive values \vadjust processing reports details. The higher the number, the more you'll get.

**1118 \tracingalignments**

When set to a positive value the alignment mechanism will keep you informed about what is done in various stages. Higher values unleash more information, including what callbacks kick in.

**1119 \tracingassigns**

When set to a positive values assignments to parameters and variables are reported on the console and/or in the log file. Because LuaMetaTeX avoids redundant assignments these don't get reported.

**1120 \tracingbalancing**

When set to a positive some insight in the balancing process is given, kind of like with the par builder, so it can be noisy.

**1121 \tracingcommands**

When set to a positive values the commands (primitives) are reported on the console and/or in the log file.

**1122 \tracingexpressions**

The extended expression commands like \numexpression and \dimexpression can be traced by setting this parameter to a positive value.

**1123 \tracingfitness**

Because we have more fitness classes we also have (need) a (bit) more detailed tracing.

**1124 \tracingfullboxes**

When set to a positive value the box will be shown in case of an overfull box. When a quality callback is set this will not happen as all reporting is then delegated.

**1125 \tracinggroups**

When set to a positive values grouping is reported on the console and/or in the log file.

**1126 \tracinghyphenation**

When set to a positive values the hyphenation process is reported on the console and/or in the log file.

**1127 \tracingifs**

When set some details of what gets tested and what results are seen is reported.

**1128 \tracinginserts**

A positive value enables tracing where values larger than 1 will report more details.

**1129 \tracinglevels**

The lines in a log file can be prefixed with some details, depending on the bits set:

```
0x1  current group
0x2  current input
0x4  catcode table
```

**1130 \tracinglists**

At various stages the lists being processed can be shown. This is mostly an option for developers.

**1131 \tracingloners**

With loners we mean ‘widow’ and ‘club’ lines. This tracer can be handy when `\doublepenaltymode` is set and facing pages have different penalty values.

**1132 \tracinglooseness**

This tracer reports some details about the decision made towards a possible loose result.

**1133 \tracinglostchars**

When set to one characters not present in a font will be reported in the log file, a value of two will also report this on the console. In ConT<sub>E</sub>Xt we use the `missing_character` instead. Contrary to in LuaT<sub>E</sub>X values larger than two have no special meaning and we don’t error.

**1134 \tracingmacros**

This parameter controls reporting of what macros are seen and expanded.

**1135 \tracingmarks**

Marks are information blobs that track states that can be queried when a page is handled over to the shipout routine. They travel through the system in a bit different than traditionally: like like adjusts and inserts deeply buried ones bubble up to outer level boxes. This parameters controls what progress gets reported.

**1136 \tracingmath**

The higher the value, the more information you will get about the various stages in rendering math. Because tracing of nodes is rather verbose you need to know a bit what this engine does. Conceptually

there are differences between the LuaMetaTeX and traditional engine, like more passes, inter-atom spacing, different low level mechanisms. This feature is mostly meant for developers who tweak the many available parameters.

### **1137 \tracingmvl**

When set to a positive value mvl switching is reported.

### **1138 \tracingnesting**

A positive value triggers log messages about the current level.

### **1139 \tracingnodes**

When set to a positive value more details about nodes (in boxes) will be reported. Because this is also controlled by callbacks what gets reported is macro package dependent.

### **1140 \tracingonline**

The engine has two output channels: the log file and the console and by default most tracing (when enabled) goes to the log file. When this parameter is set to a positive value tracing will also happen in the console. Messages from the Lua end can be channeled independently.

### **1141 \tracingorphans**

When set to a positive value handling of orphans is shown.

### **1142 \tracingoutput**

Values larger than zero result in some information about what gets passed to the output routine.

### **1143 \tracingpages**

Values larger than one result in some information about the page building process. In LuaMetaTeX there is more info for higher values.

### **1144 \tracingparagraphs**

Values larger than one result in some information about the par building process. In LuaMetaTeX there is more info for higher values.

### **1145 \tracingpasses**

In LuaMetaTeX you can configure additional second stage par builder passes and this parameter controls what gets reported on the console and/or in the log file.

### **1146 \tracingpenalties**

This setting triggers reporting of actions due to special penalties in the page builder.

## 1147 \tracingrestores

When set to a positive values (re)assignments after grouping to parameters and variables are reported on the console and/or in the log file. Because LuaMetaTeX avoids redundant assignments these don't get reported.

**1148 \tracingstats**

This parameter is a dummy in LuaMetaTeX. There are anyway some statistic reported when the format is made but for a regular run it is up to the macro package to come up with useful information.

## 1149 \tracingtoddlers

When set to a positive value handling of toddlers is shown.

**1150 \tsplit**

This splits like `\vsplit` but it returns a `\vtop` box instead.

**1151 \uccode**

When the \uppercase operation is applied the uppercase code of a character is used for the replacement. This primitive is used to set that code, so it expects two character number.

**1152** \uchyph

When set to a positive number words that start with a capital will be hyphenated.

## 1153 \uleaders



















This leader adapts itself after a paragraph has been typeset. Here are a few examples:

|      |                  |              |                                      |      |
|------|------------------|--------------|--------------------------------------|------|
| test | <b>\leaders</b>  | <b>\hbox</b> | <b>{x}\hfill\</b>                    | test |
| test | <b>\uleaders</b> | <b>\hbox</b> | <b>{x x x x}\hfill\</b>              | test |
| test |                  | <b>\hbox</b> | <b>{x x x x}\hskip 3cm plus 1cm\</b> | test |
| test | <b>\uleaders</b> | <b>\hbox</b> | <b>{x x x x}\hskip 3cm plus 1cm\</b> | test |

When an \uleaders is used the glue in the given box will be adapted to the available space.

[illegible]

Optionally the callback followed by a number can be given, in which case a callback kicks in that gets that the node, a group identifier, and the number passed. It permits (for instance) adaptive graphics:

1=i  6=vi  11=xi  16=xvi  21=xxi  26=xxvi  31=xxxi  36=xxxvi  41=xli  
46=xlvi  51=li  56=lvi  61=lxvi  66=lxvi  71=lxxi  76=lxxvi  81=lxxxi  
86=lxxxvi  91=xci  96=xcvi  .

These \uleaders can be used in horizontal and vertical mode so we give a few more examples.

```
\unexpandedloop 1 30 1 {x \hbox{1 2 3}
}
\unexpandedloop 1 30 1 {x {\uleaders \hbox{1 2 3}\hskip 0pt plus 10pt minus
10pt\relax} x }
\unexpandedloop 1 30 1 {x {\uleaders \hbox{1 2 3}\hskip 0pt plus \interwordstretch
minus \interwordshrink} x }
\unexpandedloop 1 30 1 {x {\uleaders \hbox{1 2 3}\hskip 0pt plus 2\interwordstretch
minus 2\interwordshrink} x }
```

This renders as:

```
x 1 2 3 x x 1 2 3 x x 1 2 3 x x 1 2 3 x x 1 2 3 x x 1 2 3 x x 1 2 3 x x 1 2 3 x x 1 2 3 x x 1 2 3 x x 1 2 3 x x
1 2 3 x x 1 2 3 x x 1 2 3 x x 1 2 3 x x 1 2 3 x x 1 2 3 x x 1 2 3 x x 1 2 3 x x 1 2 3 x x 1 2 3 x x 1 2 3 x x
1 2 3 x x 1 2 3 x x 1 2 3 x x 1 2 3 x x 1 2 3 x x 1 2 3 x x 1 2 3 x x 1 2 3 x
x 1 2 3 x x 1 2 3 x x 1 2 3 x x 1 2 3 x x 1 2 3 x x 1 2 3 x x 1 2 3 x x 1 2 3 x x 1 2 3 x x 1 2 3 x x 1 2 3 x x
x x 1 2 3 x x 1 2 3 x x 1 2 3 x x 1 2 3 x x 1 2 3 x x 1 2 3 x x 1 2 3 x x 1 2 3 x x 1 2 3 x x 1 2 3 x x 1 2 3 x x
x x 1 2 3 x x 1 2 3 x x 1 2 3 x x 1 2 3 x x 1 2 3 x x 1 2 3 x x 1 2 3 x x 1 2 3 x x 1 2 3 x x 1 2 3 x x 1 2 3 x
x 1 2 3 x x 1 2 3 x x 1 2 3 x x 1 2 3 x x 1 2 3 x x 1 2 3 x x 1 2 3 x x 1 2 3 x x 1 2 3 x x 1 2 3 x x 1 2 3 x x
x x 1 2 3 x x 1 2 3 x x 1 2 3 x x 1 2 3 x x 1 2 3 x x 1 2 3 x x 1 2 3 x x 1 2 3 x x 1 2 3 x x 1 2 3 x x 1 2 3 x
x 1 2 3 x x 1 2 3 x x 1 2 3 x x 1 2 3 x x 1 2 3 x x 1 2 3 x x 1 2 3 x x 1 2 3 x x 1 2 3 x x 1 2 3 x x 1 2 3 x
```

It is clear that the flexibility of the box plays a role in the line break calculations. But in the end the backend has to do the work which is why it's a 'user' leader. Here is an example of a vertical one. Compare:

```
{\green \hrule width \hsize} \par \vskip2pt
\vbox to 40pt {
  {\red\hrule width \hsize} \par \vskip2pt
  \vbox {
    \vskip2pt {\blue\hrule width \hsize} \par
    \vskip 10pt plus 10pt minus 10pt
    {\blue\hrule width \hsize} \par \vskip2pt
  }
  \vskip2pt {\red\hrule width \hsize} \par
}
```

with:


```
{\green \hrule width \hsize} \par \vskip2pt
\vbox to 40pt {
  {\red\hrule width \hsize} \par \vskip2pt
  \uleaders\vbox {
    \vskip2pt {\blue\hrule width \hsize} \par
    \vskip 10pt plus 10pt minus 10pt
    {\blue\hrule width \hsize} \par \vskip2pt
  }
}
```

```

    }\vskip 0pt plus 10pt minus 10pt
    \vskip2pt {\red\hrule width \hsize} \par
}
\vskip2pt {\green\hrule width \hsize} \par

```

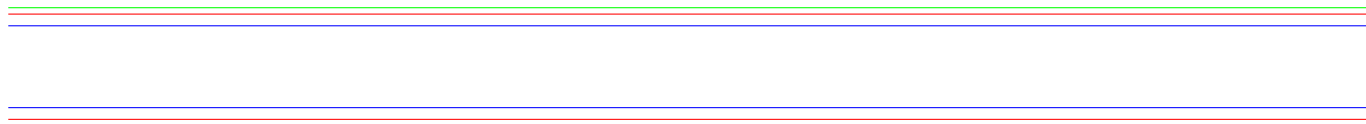
In the first case we get the this:



but with `\uleaders` we get:



or this:



In the second case we flatten the leaders in the engine by setting the second bit in the `\normalizemode` parameter (`0x2`). We actually do the same with `\normalizelinemode` where bit 10 is set (`0x200`). The `delay` keyword can be passed with a box to prevent flattening. If we don't do this in the engine, the backend has to take care of it. In principle this permits implementing variants in a macro package. Eventually there will be plenty examples in the ConT<sub>E</sub>Xt code base and documentation. Till then, consider this experimental.

#### 1154 `\unboundary`

When possible a preceding boundary node will be removed.

#### 1155 `\undent`

When possible the already added indentation will be removed.

#### 1156 `\underline`

This is a math specific primitive that draws a line under the given content. It is a poor mans replacement for a delimiter. The thickness is set with `\Umathunderbarrule`, the distance between content and rule is set by `\Umathunderbarvgap` and `\Umathunderbarkern` is added above the rule. The style used for the content under the rule can be set with `\Umathunderlinevariant`. See `\overline` for what these parameters do.

#### 1157 `\unexpanded`

This is an e-T<sub>E</sub>X enhancement. The content will not be expanded in a context where expansion is happening, like in an `\edef`. In ConT<sub>E</sub>Xt you need to use `\normalunexpanded` because we already had a macro with that name.

```

\def \A{!} \meaning\A
\def \B{?} \meaning\B
\edef\C{\A\B} \meaning\C
\edef\C{\normalunexpanded{\A}\B} \meaning\C

```

```

macro: !
macro: ?
macro: !?
macro: \A ?

```

### 1158 \unexpandedendless

This one loops forever so you need to quit explicitly.

### 1159 \unexpandedloop

As follow up on \expandedloop we now show its counterpart:

```

\edef\whatever
  {\unexpandedloop 1 10 1
   {\scratchcounter=\the\currentloopiterator\relax}}

```

```

\meaningasis\whatever

```

```

\def \whatever {\scratchcounter =0\relax \scratchcounter =0\relax \scratchcounter =0\relax \scratchcounter
=0\relax \scratchcounter =0\relax \scratchcounter =0\relax \scratchcounter =0\relax \scratchcounter =0\relax
\scratchcounter =0\relax \scratchcounter =0\relax }

```

The difference between the (un)expanded loops and a local controlled one is shown here. Watch the out of order injection of A's.

```

\edef\TestA{\localcontrolledloop 1 5 1 {A}} % out of order
\edef\TestB{\expandedloop 1 5 1 {B}}
\edef\TestC{\unexpandedloop 1 5 1 {C\relax}}

```

```

AAAAA

```

We show the effective definition as well as the outcome of using them

```

\meaningasis\TestA
\meaningasis\TestB
\meaningasis\TestC

```

```

A: \TestA
B: \TestB
C: \TestC

```

```

\def \TestA {}
\def \TestB {BBBBB}
\def \TestC {C\relax C\relax C\relax C\relax C\relax }

```

```

A:

```

B: BBBB

C: CCCC

Watch how because it is empty `\TestA` has become a constant macro because that's what deep down empty boils down to.

### 1160 `\unexpandedrepeat`

This one takes one instead of three arguments which looks better in simple loops.

### 1161 `\unhbox`

A box is a packaged list and once packed travels through the system as a single object with properties, like dimensions. This primitive injects the original list and discards the wrapper.

### 1162 `\unhcopy`

This is like `\unhbox` but keeps the original. It is one of the more costly operations.

### 1163 `\unhpack`

This primitive is like `\unhbox` but without the callback overhead.

### 1164 `\unkern`

This removes the last kern, if possible.

### 1165 `\unless`

This e-TeX prefix will negate the test (when applicable).

```
    \ifx\one\two YES\else NO\fi
\unless\ifx\one\two NO\else YES\fi
```

This primitive is hardly used in ConTeXt and we probably could get rid of these few cases.

### 1166 `\unletfrozen`

A frozen macro cannot be redefined: you get an error. But as nothing in TeX is set in stone, you can do this:

```
\frozen\def\MyMacro{...}
\unletfrozen\MyMacro
```

and `\MyMacro` is no longer protected from overloading. It is still undecided to what extent ConTeXt will use this feature.

### 1167 `\unletprotected`

The complementary operation of `\letprotected` can be used to unprotect a macro, so that it gets expandable.

```

\def \MyMacroA{alpha}
\protected \def \MyMacroB{beta}
\edef \MyMacroC{\MyMacroA\MyMacroB}
\unletprotected \MyMacroB
\edef \MyMacroD{\MyMacroA\MyMacroB}
\meaning \MyMacroC\crlf
\meaning \MyMacroD\par

```

Compare this with the example in the previous section:

```

macro:alpha\MyMacroB
macro:alphabeta

```

### 1168 \unpenalty

This removes the last penalty, if possible.

### 1169 \unskip

This removes the last glue, if possible.

### 1170 \untraced

Related to the meaning providers is the `\untraced` prefix. It marks a macro as to be reported by name only. It makes the macro look like a primitive.

```

\def\foo{}
\untraced\def\oof{}

\scratchtoks{\foo\foo\oof\oof}

\tracingall \the\scratchtoks \tracingnone

```

This will show up in the log as follows:

```

1:4: {\the}
1:5: \foo ->
1:5: \foo ->
1:5: \oof
1:5: \oof

```

This is again a trick to avoid too much clutter in a log. Often it doesn't matter to users what the meaning of a macro is (if they trace at all).<sup>13</sup>

### 1171 \unvbox

A box is a packaged list and once packed travels through the system as a single object with properties, like dimensions. This primitive injects the original list and discards the wrapper.

<sup>13</sup> An earlier variant could also hide the expansion completely but that was just confusing.

**1172 \unvcopy**

This is like \unvbox but keeps the original. It is one of the more costly operations.

**1173 \unvpack**

This primitive is like \unvbox but without the callback overhead.

**1174 \uppercase**

See its counterpart \lowercase for an explanation.

**1175 \vadjust**

This injects a node that stores material that will be injected before or after the line where it has become part of. In LuaMetaTeX there are more features, driven by keywords.

**1176 \valign**

This command starts vertically aligned material. Its counterpart \halign is used more frequently. Most macro packages provide wrappers around these commands. First one specifies a preamble which is then followed by entries (rows and columns).

**1177 \variablefam**

In traditional TeX sets the family of what are considered variables (class 7) to the current family (which often means that they adapt to the current alphabet) and then injects a math character of class ordinary. This parameter can be used to obey the given class when the family set for a character is the same as this parameter. So we then use the given class with the current family. It is mostly there for compatibility with LuaTeX and experimenting (outside ConTeXt).

**1178 \vbadness**

This sets the threshold for reporting a (vertical) badness value, its current value is 0.

**1179 \vbadnessmode**

This parameter determines what gets reported when the (in the vertical packer) badness exceeds some limit. The current value of this bitset is "F.

|      |           |      |       |      |       |      |          |
|------|-----------|------|-------|------|-------|------|----------|
| 0x01 | underfull | 0x02 | loose | 0x04 | tight | 0x08 | overfull |
|------|-----------|------|-------|------|-------|------|----------|

**1180 \vbalance**

In addition to the page builder and vbox splitter we have what's called a balancer. This routine splits a vertical list in pieces (slots) according to a specification (see [\balanceshape](#)). It can do so in multiple passes (see [\balancepasses](#)). The balancing 'framework' operates independently from the page builder and vsplitter.

Because there are multiple primitives involved and because one will normally write decent wrapper, wd delegate a more detailed explanation to a ConT<sub>E</sub>Xt low level manual.

```
\setbox 0 \vbox\bgroup \hsize 10em
  line 1\par line 2\par line 3\par
  line 4\par line 5\par line 6\par
  line 7\par line 8\par
\egroup
\balancetopskip      \strutht
\balancebottomskip  \strutht
\balancevsize        3\lineheight
\balancetolerance    100
\balanceemergencystretch 0pt
\setbox 2 \vbalance 0
\hbox \bgroup
  \vbalancedbox 2 \hskip2em
  \vbalancedbox 2 \hskip2em
  \vbalancedbox 2
\egroup
```

Here we use a simple specification (no shape). The balancer does a whole list optimization so it does honor penalties and works with some tolerance too. Decisions are made on badness and demerits. Like the par builder you can get overfull slots so in practice one might rebalance with different specifications if that happens.

The results are collected in a box (in this example box register 2) which destroys the original. With

```
\setbox 2 \vbalance trial 0
```

we keep the original and the result will have empty boxes with the dimensions of the slots. You can loop over the result and check the real height with `\balanceshapevsize`.

|        |        |        |
|--------|--------|--------|
| line 1 | line 3 | line 5 |
| line 2 | line 4 | line 6 |

### 1181 `\vbalancedbox`

This command take the topmost balanced slot from the given balanced box and wraps it in a `\vbox`. When there is is no more to fetch the result is void.

### 1182 `\vbalanceddeinsert`

This will convert the inserts in the given balancing result into a form that is useable for the balancer. This is not mandate but needed if you want split insertions. The keyword descend will locate the relevant box and forcedepth will make sure that we get constant depths (but expects `\insertlinedepth` being set).

### 1183 `\vbalanceddiscard`

One of the features of balancing is that we can can have discardable content at the top and/or bottom of slots. This primitive will remove discarded content from the given result of `\vbalance`, like:

```
\setbox 2 \vbalance 0
\vbalanceddiscard 2
```

### 1184 \vbalancedinsert

This one fetches the inserts from a balanced slot result. This happens per insert class.

```
\setbox 4 \vbalancedinsert 2 4
```

Instead you can give:

```
\setbox 4 \vbalancedinsert 2 index 4 descend \relax
```

Here descend will locate the relevant slot box which is handy in case one already wrapped the result in a box.

### 1185 \vbalancedreinsert

This will convert the inserts in the given balancing slot result into a more original form, assumign that \vbalanceddeinsert was applied.. This is not mandate and depends on what is expected further down the line (read: this is macro package specific). You can use the keyword descend to locate the relevant slot box.

### 1186 \vbalancedtop

This command take the topmost balanced slot from the given balanced box and wraps it in a `\vbox`. When there is is no more to fetch the result is void.

### 1187 \vbox

This creates a vertical box. In the process callbacks can be triggered that can preprocess the content, influence line breaking as well as assembling the resulting paragraph. More can be found in dedicated manuals. The baseline is at the bottom.

### 1188 \vcenter

In traditional  $\text{\TeX}$  this box packer is only permitted in math mode but in LuaMeta $\text{\TeX}$  it also works in text mode. The content is centered in the vertical box.

### 1189 \vfil

This is a shortcut for `\vskip plus 1 fil` (first order filler).

### 1190 \vfill

This is a shortcut for `\vskip plus 1 fill` (second order filler).

### 1191 \vfilneg

This is a shortcut for `\vskip plus - 1 fil` so it can compensate `\vfil`.

**1192 \vfuzz**

This dimension sets the threshold for reporting vertical boxes that are under- or overfull. The current value is 0.1pt.

**1193 \virtualhrule**

This is a horizontal rule with zero dimensions from the perspective of the frontend but the backend can access them as set.

**1194 \virtualvrule**

This is a vertical rule with zero dimensions from the perspective of the frontend but the backend can access them as set.

**1195 \vkern**

This primitive is like `\kern` but will force the engine into vertical mode if it isn't yet.

**1196 \vpack**

This primitive is like `\vbox` but without the callback overhead.

**1197 \vpenalty**

This primitive is like `\penalty` but will force the engine into vertical mode if it isn't yet.

**1198 \vrule**

This creates a vertical rule. Unless the height and depth are set they will stretch to fix the available space. In addition to the traditional width, height and depth specifiers some more are accepted. These are discussed in other manuals. See `\hrule` for a simple example.

**1199 \vsize**

This sets (or gets) the current vertical size. While setting the `\hsize` inside a `\vbox` has consequences, setting the `\vsize` mostly makes sense at the outer level (the page).

**1200 \vskip**

The given glue is injected in the vertical list. If possible vertical mode is entered.

**1201 \vsplit**

This operator splits a given amount from a vertical box. In LuaMetaTeX we can split to but also upto, so that we don't have to repack the result in order to see how much is actually in there.

**1202 \vsplitchecks**

This parameter is passed to the `show_vsplit` callback.

**1203 \vss**

This is the vertical variant of `\hss`. See there for what it means.

**1204 \vtop**

This creates a vertical box. In the process callbacks can be triggered that can preprocess the content, influence line breaking as well as assembling the resulting paragraph. More can be found in dedicated manuals. The baseline is at the top.

**1205 \wd**

Returns the width of the given box.

**1206 \widowpenalties**

This is an array of penalty put before the last lines in a paragraph. High values discourage (or even prevent) a lone line at the beginning of a next page. This command expects a count value indicating the number of entries that will follow. The first entry is ends up before the last line.

**1207 \widowpenalty**

This is the penalty put before a widow line in a paragraph. High values discourage (or even prevent) a lone line at the beginning of a next page.

**1208 \wordboundary**

The hyphenation routine has to decide where a word begins and ends. If you want to make sure that there is a proper begin or end of a word you can inject this boundary.

**1209 \wrapuppar**

What this primitive does can best be shown with an example:

some text\wrapuppar{one} and some\wrapuppar{two} more

We get:

some text and some more twoone

So, it is a complementary command to `\everypar`. It can only be issued inside a paragraph.

**1210 \xdef**

This is an alternative for `\global\edef`:

```
\xdef\MyMacro{...}
```

### 1211 \xdefcsname

This is the companion of \xdef:

```
\expandafter\xdef\csname MyMacro:1\endcsname{...}
\xdefcsname MyMacro:1\endcsname{...}
```

### 1212 \xleaders

See \gleaders for an explanation.

### 1213 \xspaceskip

Normally the glue inserted when a space is encountered after a character with a space factor other than 1000 is taken from the font (fontdimen 7) unless this parameter is set in which case its value is added.

### 1214 \xtoks

This is the global variant of \etoks.

### 1215 \xtoksapp

This is the global variant of \etoksapp.

### 1216 \xtokspre

This is the global variant of \etokspre.

### 1217 \year

This internal number starts out with the year that the job started.

## 6.4 Syntax

### 6.4.1 accent

**tex** : `\accent`  
           `[xoffset dimension] [yoffset dimension] integer character`

### 6.4.2 aftersomething

**luametateX** : `\afterassigned`  
                 `{tokens}`  
**tex** : `\afterassignment`  
           `token`  
**tex** : `\aftergroup`  
           `token`  
**luametateX** : `\aftergrouped`  
                 `{tokens}`  
**luametateX** : `\atendoffile`  
                 `token`  
**luametateX** : `\atendoffiled`  
                 `[reverse] {tokens}`  
**luametateX** : `\atendofgroup`  
                 `token`  
**luametateX** : `\atendofgrouped`  
                 `{tokens}`

### 6.4.3 alignmenttab

**luatex** : `\aligntab`

### 6.4.4 arithmetic

**tex** : `\advance`  
           `quantity [by] quantity`  
**luametateX** : `\advanceby`  
                 `quantity quantity`  
**tex** : `\divide`  
           `quantity [by] quantity`  
**luametateX** : `\divideby`  
                 `quantity quantity`  
**luametateX** : `\edivide`  
                 `quantity quantity`  
**luametateX** : `\edivideby`  
                 `quantity quantity`  
**tex** : `\multiply`  
           `quantity [by] quantity`

**luametateX** : `\multiplyby`  
                 `quantity quantity`  
**luametateX** : `\rdivide`  
                 `quantity quantity`  
**luametateX** : `\rdivideby`  
                 `quantity quantity`

### 6.4.5 association

**luametateX** : `\associateunit`  
                 `\cs [=] integer`  
                 `> \cs : integer`

### 6.4.6 auxiliary

**luametateX** : `\insertmode`  
                 `integer`  
                 `: integer`  
**etex** : `\interactionmode`  
           `integer`  
           `: integer`  
**tex** : `\prevdepth`  
           `dimension`  
           `: dimension`  
**tex** : `\prevgraf`  
           `integer`  
           `: integer`  
**tex** : `\spacefactor`  
           `integer`  
           `: integer`

### 6.4.7 begingroup

**tex** : `\begingroup`  
**luametateX** : `\beginmathgroup`  
**luametateX** : `\beginsimplegroup`

### 6.4.8 beginlocal

**luametateX** : `\beginlocalcontrol`  
**luametateX** : `\expandedendless`  
                 `{tokens}`  
**luametateX** : `\expandedloop`  
                 `integer integer integer {tokens}`

**luametateX** : **\expandedrepeat**  
*integer {tokens}*  
**luametateX** : **\localcontrol**  
*tokens\endlocalcontrol*  
**luametateX** : **\localcontrolled**  
*{tokens}*  
**luametateX** : **\localcontrolledendless**  
*{tokens}*  
**luametateX** : **\localcontrolledloop**  
 see **\expandedloop**  
**luametateX** : **\localcontrolledrepeat**  
*integer {tokens}*  
**luametateX** : **\unexpandedendless**  
*{tokens}*  
**luametateX** : **\unexpandedloop**  
 see **\expandedloop**  
**luametateX** : **\unexpandedrepeat**  
*integer {tokens}*

### 6.4.9 beginparagraph

**tex** : **\indent**  
**tex** : **\noindent**  
**luametateX** : **\parattribute**  
*integer [=] integer*  
**luametateX** : **\paroptions**  
*[=] integer*  
**luatex** : **\quitvmode**  
**luametateX** : **\snapshotpar**  
*cardinal*  
*: integer*  
**luametateX** : **\undent**  
**luametateX** : **\wrapuppar**  
*[reverse] {tokens}*

### 6.4.10 boundary

**luametateX** : **\attributeboundary**  
*[=] integer integer*  
**luametateX** : **\balanceboundary**  
*[=] integer integer*  
**luametateX** : **\boundary**  
*[=] integer*  
**luametateX** : **\luaboundary**  
*[=] integer integer*  
**luametateX** : **\mathboundary**  
*[=] integer [integer]*  
**luametateX** : **\noboundary**

**luametateX** : **\optionalboundary**  
*[=] integer*  
**luametateX** : **\pageboundary**  
*[=] integer*  
**luametateX** : **\protrusionboundary**  
*[=] integer*  
**luametateX** : **\wordboundary**

### 6.4.11 boxproperty

**luametateX** : **\boxadapt**  
*(index | box) [=] integer*  
*> (index | box) : dimension*  
**luametateX** : **\boxanchor**  
 see **\boxadapt**  
**luametateX** : **\boxanchors**  
*(index | box) [=] integer integer*  
*> (index | box) : integer*  
**luametateX** : **\boxattribute**  
*(index | box) integer [=] integer*  
*> (index | box) integer : integer*  
**luatex** : **\boxdirection**  
 see **\boxadapt**  
**luametateX** : **\boxfinalize**  
 see **\boxadapt**  
**luametateX** : **\boxfreeze**  
 see **\boxadapt**  
**luametateX** : **\boxgeometry**  
 see **\boxadapt**  
**luametateX** : **\boxinserts**  
 see **\boxadapt**  
**luametateX** : **\boxlimit**  
*(index | box)*  
**luametateX** : **\boxlimitate**  
 see **\boxadapt**  
**luametateX** : **\boxmigrate**  
 see **\boxadapt**  
**luametateX** : **\boxorientation**  
 see **\boxadapt**  
**luametateX** : **\boxrepack**  
 see **\boxlimit**  
**luametateX** : **\boxshift**  
*(index | box) [=] dimension*  
*> (index | box) : dimension*  
**luametateX** : **\boxshrink**  
 see **\boxlimit**  
**luametateX** : **\boxsource**  
 see **\boxadapt**

**luametateX** : **\boxstretch**  
     see **\boxlimit**

**luametateX** : **\boxsubtype**  
     see **\boxlimit**

**luametateX** : **\boxtarget**  
     see **\boxadapt**

**luametateX** : **\boxtotal**  
     see **\boxlimit**

**luametateX** : **\boxvadjust**  
     (*index* | *box*) { *tokens* }  
     > (*index* | *box*) : cardinal

**luametateX** : **\boxxmove**  
     see **\boxshift**

**luametateX** : **\boxxoffset**  
     see **\boxshift**

**luametateX** : **\boxymove**  
     see **\boxshift**

**luametateX** : **\boxyoffset**  
     see **\boxshift**

**tex** : **\dp**  
     see **\boxshift**

**tex** : **\ht**  
     see **\boxshift**

**tex** : **\wd**  
     see **\boxshift**

### 6.4.12 caseshift

**tex** : **\lowercase**  
     { *tokens* }

**tex** : **\uppercase**  
     { *tokens* }

### 6.4.13 catcodetable

**luatex** : **\initcatcodetable**  
     *integer*

**luametateX** : **\restorecatcodetable**  
     *integer*

**luatex** : **\savecatcodetable**  
     *integer*

### 6.4.14 charnumber

**tex** : **\char**  
     *integer*

**luametateX** : **\glyph**  
     [ *xoffset dimension* ] [ *yoffset*

*dimension* ] [ *scale integer* ] [ *xscale integer* ] [ *yscale integer* ] [ *left dimension* ] [ *right dimension* ] [ *raise dimension* ] [ *options integer* ] [ *font integer* ] [ *id integer* ] [ *keepspacing integer* ]

### 6.4.15 combinetoks

**luametateX** : **\etoks**  
     *toks* { *tokens* }

**luatex** : **\etoksapp**  
     *toks* { *tokens* }

**luatex** : **\etokspre**  
     *toks* { *tokens* }

**luatex** : **\gtoksapp**  
     *toks* { *tokens* }

**luatex** : **\gtokspre**  
     *toks* { *tokens* }

**luatex** : **\toksapp**  
     *toks* { *tokens* }

**luatex** : **\tokspre**  
     *toks* { *tokens* }

**luametateX** : **\xtoks**  
     *toks* { *tokens* }

**luatex** : **\xtoksapp**  
     *toks* { *tokens* }

**luatex** : **\xtokspre**  
     *toks* { *tokens* }

### 6.4.16 convert

**luametateX** : **\csactive**  
     > *token* : *tokens*

**luametateX** : **\csnamestring**  
     : *tokens*

**luatex** : **\csstring**  
     > *token* : *tokens*

**luametateX** : **\detokened**  
     > (*\cs* | { *tokens* } | *toks* ) : *tokens*

**luametateX** : **\detokenized**  
     > { *tokens* } : *tokens*

**luatex** : **\directlua**  
     > { *tokens* } : *tokens*

**luatex** : **\expanded**  
     > { *tokens* } : *tokens*

**luametateX** : **\fontidentifier**  
     > (*font* | *integer*) : *tokens*

```

tex : \fontname
    > ( font | integer ) : tokens
luametatex : \fontspecifiedname
    > ( font | integer ) : tokens
luatex : \formatname
    : tokens
tex : \jobname
    : tokens
luatex : \luabytecode
    > integer : tokens
luatex : \luaescapestring
    > { tokens } : tokens
luatex : \luafunction
    > integer : tokens
luatex : \luatexbanner
    : tokens
tex : \meaning
    > token : tokens
luametatex : \meaningasis
    > token : tokens
luametatex : \meaningful
    > token : tokens
luametatex : \meaningfull
    > token : tokens
luametatex : \meaningles
    > token : tokens
luametatex : \meaningless
    > token : tokens
tex : \number
    > integer : tokens
tex : \romannumeral
    > integer : tokens
luametatex : \semiexpanded
    > { tokens } : tokens
tex : \string
    > token : tokens
luametatex : \tocharacter
    > integer : tokens
luametatex : \todimension
    > dimension : tokens
luametatex : \tohexadecimal
    > integer : tokens
luametatex : \tointeger
    > integer : tokens
luametatex : \tolimitedfloat
    > float : tokens
luametatex : \tomathstyle
    > mathstyle : tokens
luametatex : \toscaled

```

```

    > dimension : tokens
luametatex : \tosparsedimension
    > dimension : tokens
luametatex : \tosparsescaled
    > dimension : tokens

```

## 6.4.17 csname

```

luatex : \begincsname
    tokens\endcsname
tex : \csname
    tokens\endcsname
luatex : \futurecsname
    tokens\endcsname
luatex : \lastnamedcs

```

## 6.4.18 def

```

luametatex : \cdef
    \cs [ preamble ] { tokens }
luametatex : \cdefcsname
    tokens\endcsname [ preamble ] { tokens }
tex : \def
    \cs [ preamble ] { tokens }
luametatex : \defcsname
    tokens\endcsname [ preamble ] { tokens }
tex : \edef
    \cs [ preamble ] { tokens }
luametatex : \edefcsname
    tokens\endcsname [ preamble ] { tokens }
tex : \gdef
    \cs [ preamble ] { tokens }
luametatex : \gdefcsname
    tokens\endcsname [ preamble ] { tokens }
tex : \xdef
    \cs [ preamble ] { tokens }
luametatex : \xdefcsname
    tokens\endcsname [ preamble ] { tokens }

```

## 6.4.19 definecharcode

```

luatex : \Udelcode
    integer [=] integer
    > integer : integer
luatex : \Umathcode
    integer [=] integer
    > integer : integer

```

```

luametateX : \amcode
    integer [=] integer
    > integer: integer
tex : \catcode
    integer [=] integer
    > integer: integer
luametateX : \cccode
    integer [=] integer
    > integer: integer
tex : \delcode
    integer [=] integer
    > integer: integer
luatex : \hccode
    integer [=] integer
    > integer: integer
luatex : \hmcode
    integer [=] integer
    > integer: integer
tex : \lccode
    integer [=] integer
    > integer: integer
tex : \mathcode
    integer [=] integer
    > integer: integer
tex : \sfcode
    integer [=] integer
    > integer: integer
tex : \uccode
    integer [=] integer
    > integer: integer

```

## 6.4.20 definefamily

```

tex : \scriptfont
    family ( font | integer )
    > family: integer
tex : \scriptscriptfont
    see \scriptfont
tex : \textfont
    see \scriptfont

```

## 6.4.21 definefont

```

tex : \font
    \cs ( { filename } | filename ) [ ( at
    dimension | scaled integer ) ]
    : tokens

```

## 6.4.22 delimiternumber

```

luatex : \Udelimiter
    integer integer integer
tex : \delimiter
    integer

```

## 6.4.23 discretionary

```

tex : \-
luatex : \automaticdiscretionary
tex : \discretionary
    [ penalty ] [ postword ] [ preword ]
    [ break ] [ nobreak ] [ options ] [ class ]
    [ standalone ] { tokens } { tokens }
    { tokens }
luatex : \explicitdiscretionary

```

## 6.4.24 endcsname

```

tex : \endcsname

```

## 6.4.25 endgroup

```

tex : \endgroup
luametateX : \endmathgroup
luametateX : \endsimplegroup

```

## 6.4.26 endjob

```

tex : \dump
tex : \end

```

## 6.4.27 endlower

```

luatex : \endlocalcontrol

```

## 6.4.28 endparagraph

```

luametateX : \localbreakpar
tex : \par

```

## 6.4.29 endtemplate

```

luametateX : \aligncontent

```

```

tex : \cr
tex : \crr
tex : \noalign
      {tokens}
tex : \omit
luatex : \realign
        {tokens} {tokens}
tex : \span

```

### 6.4.30 equationnumber

```

tex : \eqno
      {tokens}
tex : \legno
      {tokens}

```

### 6.4.31 expandafter

```

luametateX : \expand
              token
luametateX : \expandactive
              token
tex : \expandafter
      token token
luametateX : \expandafterpars
              token
luametateX : \expandafterspaces
              token
luametateX : \expandcstoken
              token
luametateX : \expandedafter
              token {tokens}
luametateX : \expandparameter
              integer
luametateX : \expandtoken
              token
luametateX : \expandtoks
              {tokens}
luametateX : \futureexpand
              token token token
luametateX : \futureexpandis
              TODO
luametateX : \futureexpandisap
              TODO
luametateX : \semiexpand
              token
etex : \unless

```

### 6.4.32 explicitSpace

```

tex : \
luametateX : \explicitSpace

```

### 6.4.33 fontproperty

```

luametateX : \cfcode
              (font | integer) integer [=] integer
              > (font | integer) integer : integer
luatex : \efcode
           see \cfcode
tex : \fontdimen
      (font | integer) integer [=] dimension
      > (font | integer) integer : dimension
tex : \hyphenchar
      (font | integer) [=] integer
      > (font | integer) : integer
luatex : \lpcode
           see \fontdimen
luatex : \rprcode
           see \fontdimen
luametateX : \scaledfontdimen
              see \hyphenchar
luametateX : \scaledfontemwidth
              > (font | integer) : dimension
luametateX : \scaledfontexheight
              > (font | integer) : dimension
luametateX : \scaledfontextraspaces
              > (font | integer) : dimension
luametateX : \scaledfontinterwordshrink
              > (font | integer) : dimension
luametateX : \scaledfontinterwordspace
              > (font | integer) : dimension
luametateX : \scaledfontinterwordstretch
              > (font | integer) : dimension
luametateX : \scaledfontslantperpoint
              > (font | integer) : dimension
tex : \skewchar
           see \hyphenchar

```

### 6.4.34 getmark

```

tex : \botmark
etex : \botmarks
       integer

```

**luametateX** : `\currentmarks`

*integer*

**tex** : `\firstmark`

**etex** : `\firstmarks`

*integer*

**tex** : `\splitbotmark`

**etex** : `\splitbotmarks`

*integer*

**tex** : `\splitfirstmark`

**etex** : `\splitfirstmarks`

*integer*

**tex** : `\topmark`

**etex** : `\topmarks`

*integer*

### 6.4.35 halign

**tex** : `\halign`

[*attr integer integer*] [*callback integer*] [*callbacks integer*]  
[*discard*] [*noskips*] [*nolastskip*]  
[*reverse*] [*to dimension*] [*spread dimension*] {*tokens*}

### 6.4.36 hmove

**tex** : `\moveleft`

*dimension box*

**tex** : `\moveright`

*dimension box*

### 6.4.37 hrule

**tex** : `\hrule`

[*attr integer [=] integer*] [*width dimension*] [*height dimension*] [*depth dimension*] [*pair dimension dimension*] [*xoffset dimension*]  
[*yoffset dimension*] [*running*]  
[*discardable*] [*keepspacing*]  
[*resetspacing*] [*left dimension*]  
[*right dimension*] [*top dimension*]  
[*bottom dimension*] [*on dimension*]  
[*off dimension*]

**luatex** : `\nohrule`

see `\hrule`

**luametateX** : `\virtualhrule`

see `\hrule`

### 6.4.38 hskip

**tex** : `\hfil`

**tex** : `\hfill`

**tex** : `\hfilneg`

**tex** : `\hskip`

*dimension* [*plus*  
(*dimension* | *fi* [*n\*l*]) ] [*minus*  
(*dimension* | *fi* [*n\*l*]) ]

**tex** : `\hss`

### 6.4.39 hyphenation

**luatex** : `\hjcode`

*integer* [=] *integer*

**tex** : `\hyphenation`

{*tokens*}

**luametateX** : `\hyphenationmin`

[=] *integer*

**tex** : `\patterns`

{*tokens*}

**luatex** : `\postexhyphenchar`

[=] *integer*

**luatex** : `\posthyphenchar`

[=] *integer*

**luatex** : `\preexhyphenchar`

[=] *integer*

**luatex** : `\prehyphenchar`

[=] *integer*

### 6.4.40 iftest

**tex** : `\else`

**tex** : `\fi`

**tex** : `\if`

**luatex** : `\ifabsdim`

*dimension*  
( ! | < | = | > | ∈ | ∉ | ≠ | ≤ | ≥ | ≠ | ≠ )  
*dimension*

**luametateX** : `\ifabsfloat`

*float* ( ! | < | = | > | ∈ | ∉ | ≠ | ≤ | ≥ | ≠ | ≠ )  
*float*

**luatex** : `\ifabsnum`

*integer*  
( ! | < | = | > | ∈ | ∉ | ≠ | ≤ | ≥ | ≠ | ≠ )  
*integer*

**luametateX** : `\ifarguments`

|  |   |
|--|---|
| <b>luametatex</b> : <b>\ifboolean</b><br><i>integer</i>            | <b>luametatex</b> : <b>\ifhastok</b><br><i>token {tokens}</i>                     |
| <b>tex</b> : <b>\ifcase</b><br><i>integer</i>                      | <b>luametatex</b> : <b>\ifhastoks</b><br><i>tokens\relax</i>                      |
| <b>tex</b> : <b>\ifcat</b><br><i>token</i>                         | <b>luametatex</b> : <b>\ifhasxtoks</b><br><i>tokens\relax</i>                     |
| <b>luametatex</b> : <b>\ifchkdim</b><br><i>tokens\or</i>           | <b>tex</b> : <b>\ifhbox</b><br><i>( index   box )</i>                             |
| <b>luametatex</b> : <b>\ifchkdimension</b><br><i>tokens\or</i>     | <b>tex</b> : <b>\ifhmode</b>  |
| <b>luametatex</b> : <b>\ifchkdimexpr</b><br><i>tokens\or</i>       | <b>luametatex</b> : <b>\ifinalignment</b>   |
| <b>luametatex</b> : <b>\ifchknum</b><br><i>tokens\or</i>           | <b>luametatex</b> : <b>\ifincsname</b><br><i>tokens\endcsname</i>                 |
| <b>luametatex</b> : <b>\ifchknumber</b><br><i>tokens\or</i>        | <b>tex</b> : <b>\ifinner</b>  |
| <b>luametatex</b> : <b>\ifchknumexpr</b><br><i>tokens\or</i>       | <b>luatex</b> : <b>\ifinsert</b><br><i>integer</i>                                |
| <b>luametatex</b> : <b>\ifcmpdim</b><br><i>dimension dimension</i> | <b>luametatex</b> : <b>\ifintervaldim</b><br><i>dimension dimension dimension</i> |
| <b>luametatex</b> : <b>\ifcmpnum</b><br><i>integer integer</i>     | <b>luametatex</b> : <b>\ifintervalfloat</b><br><i>integer integer integer</i>     |
| <b>luatex</b> : <b>\ifcondition</b><br><i>\if...</i>               | <b>luametatex</b> : <b>\ifintervalnum</b><br><i>float float float</i>             |
| <b>luametatex</b> : <b>\ifcramped</b>                              | <b>luametatex</b> : <b>\iflastnamedcs</b>   |
| <b>etex</b> : <b>\ifcsname</b><br><i>tokens\endcsname</i>          | <b>luatex</b> : <b>\iflist</b><br><i>see \ifhbox</i>                              |
| <b>luametatex</b> : <b>\ifcstok</b><br><i>tokens\relax</i>         | <b>luametatex</b> : <b>\ifmathparameter</b><br><i>integer</i>                     |
| <b>etex</b> : <b>\ifdefined</b><br><i>token</i>                    | <b>luametatex</b> : <b>\ifmathstyle</b><br><i>mathstyle</i>                       |
| <b>tex</b> : <b>\ifdim</b><br><i>see \ifabsdim</i>                 | <b>tex</b> : <b>\ifmmode</b>  |
| <b>luametatex</b> : <b>\ifdimexpression</b><br><i>tokens\relax</i> | <b>tex</b> : <b>\ifnum</b><br><i>see \ifabsnum</i>                                |
| <b>luametatex</b> : <b>\ifdimval</b><br><i>tokens\or</i>           | <b>luametatex</b> : <b>\ifnumexpression</b><br><i>tokens\relax</i>                |
| <b>luametatex</b> : <b>\ifempty</b><br><i>( token   {tokens} )</i> | <b>luametatex</b> : <b>\ifnumval</b><br><i>tokens\or</i>                          |
| <b>tex</b> : <b>\iffalse</b>                                       | <b>tex</b> : <b>\ifodd</b><br><i>integer</i>                                      |
| <b>luametatex</b> : <b>\ifflags</b><br><i>\cs</i>                  | <b>luametatex</b> : <b>\ifparameter</b><br><i>parameter\or</i>                    |
| <b>luametatex</b> : <b>\iffloat</b><br><i>see \ifabsfloat</i>      | <b>luametatex</b> : <b>\ifparameters</b>  |
| <b>etex</b> : <b>\iffontchar</b><br><i>integer integer</i>         | <b>luametatex</b> : <b>\ifrelax</b><br><i>token</i>                               |
| <b>luametatex</b> : <b>\ifhaschar</b><br><i>token {tokens}</i>     | <b>luametatex</b> : <b>\iftok</b><br><i>tokens\relax</i>                          |
|  | <b>tex</b> : <b>\iftrue</b>   |
|  | <b>tex</b> : <b>\ifvbox</b><br><i>see \ifhbox</i>                                 |
|  | <b>tex</b> : <b>\ifvmode</b>  |

**tex** : `\ifvoid`  
           see `\ifhbox`  
**tex** : `\ifx`  
           *token*  
**luametateX** : `\ifzerodim`  
               *dimension*  
**luametateX** : `\ifzerofloat`  
               *float*  
**luametateX** : `\ifzeronum`  
               *integer*  
**tex** : `\or`  
**luametateX** : `\orelse`  
**luametateX** : `\orunless`

### 6.4.41 ignoresomething

**luatex** : `\ignorearguments`  
**luatex** : `\ignorenestedupto`  
           *token*  
**luatex** : `\ignorepars`  
**luatex** : `\ignorereset`  
**tex** : `\ignorespaces`  
**luatex** : `\ignoreupto`  
           *token*

### 6.4.42 input

**tex** : `\endinput`  
**luametateX** : `\eofinput`  
               {*tokens*} ( {*filename*} | *filename* )  
**luametateX** : `\ignoretokens`  
               {*tokens*}  
**tex** : `\input`  
           ( {*filename*} | *filename* )  
**luametateX** : `\quitloop`  
**luametateX** : `\quitloopnow`  
**luametateX** : `\retokenized`  
               [ *catcodetable* ] {*tokens*}  
**luatex** : `\scantexttokens`  
           {*tokens*}  
**etex** : `\scantokens`  
           {*tokens*}  
**luametateX** : `\tokenized`  
               {*tokens*}

### 6.4.43 insert

**tex** : `\insert`  
           *integer*

### 6.4.44 interaction

**tex** : `\batchmode`  
**tex** : `\errorstopmode`  
**tex** : `\nonstopmode`  
**tex** : `\scrollmode`

### 6.4.45 internaldimension

**luametateX** : `\balanceemergencyshrink`  
               [ = ] *dimension*  
               : *dimension*  
**luametateX** : `\balanceemergencystretch`  
               [ = ] *dimension*  
               : *dimension*  
**luametateX** : `\balancelineheight`  
               [ = ] *dimension*  
               : *dimension*  
**luametateX** : `\balancevsize`  
               [ = ] *dimension*  
               : *dimension*  
**tex** : `\boxmaxdepth`  
           [ = ] *dimension*  
           : *dimension*  
**tex** : `\delimitershortfall`  
           [ = ] *dimension*  
           : *dimension*  
**tex** : `\displayindent`  
           [ = ] *dimension*  
           : *dimension*  
**tex** : `\displaywidth`  
           [ = ] *dimension*  
           : *dimension*  
**tex** : `\emergencyextrastretch`  
           [ = ] *dimension*  
           : *dimension*  
**tex** : `\emergencystretch`  
           [ = ] *dimension*  
           : *dimension*  
**luametateX** : `\glyphxoffset`  
               [ = ] *dimension*  
               : *dimension*

**luametateX** : **\glyphyoffset**  
     [=] *dimension*  
     : *dimension*  
**tex** : **\hangindent**  
     [=] *dimension*  
     : *dimension*  
**tex** : **\hfuzz**  
     [=] *dimension*  
     : *dimension*  
**tex** : **\hsize**  
     [=] *dimension*  
     : *dimension*  
**luatex** : **\ignoredepthcriterion**  
     [=] *dimension*  
     : *dimension*  
**tex** : **\lineskiplimit**  
     [=] *dimension*  
     : *dimension*  
**tex** : **\mathsurround**  
     [=] *dimension*  
     : *dimension*  
**tex** : **\maxdepth**  
     [=] *dimension*  
     : *dimension*  
**tex** : **\nulldelimiterspace**  
     [=] *dimension*  
     : *dimension*  
**tex** : **\overfullrule**  
     [=] *dimension*  
     : *dimension*  
**luatex** : **\pageextragoal**  
     [=] *dimension*  
     : *dimension*  
**tex** : **\parindent**  
     [=] *dimension*  
     : *dimension*  
**tex** : **\predisplaysize**  
     [=] *dimension*  
     : *dimension*  
**luatex** : **\pxdimen**  
     [=] *dimension*  
     : *dimension*  
**tex** : **\scriptspace**  
     [=] *dimension*  
     : *dimension*  
**luatex** : **\shortinlinemaththreshold**  
     [=] *dimension*  
     : *dimension*

**luametateX** : **\splitextraheight**  
     [=] *dimension*  
     : *dimension*  
**tex** : **\splitmaxdepth**  
     [=] *dimension*  
     : *dimension*  
**luametateX** : **\tabsize**  
     [=] *dimension*  
     : *dimension*  
**tex** : **\vfuzz**  
     [=] *dimension*  
     : *dimension*  
**tex** : **\vsize**  
     [=] *dimension*  
     : *dimension*

## 6.4.46 internalglue

**tex** : **\abovedisplayshortskip**  
     [=] *glue*  
     : *glue*  
**tex** : **\abovedisplayskip**  
     [=] *glue*  
     : *glue*  
**luametateX** : **\additionalpageskip**  
     [=] *glue*  
     : *glue*  
**luametateX** : **\balancebottomskip**  
     [=] *glue*  
     : *glue*  
**luametateX** : **\balancetopskip**  
     [=] *glue*  
     : *glue*  
**tex** : **\baselineskip**  
     [=] *glue*  
     : *glue*  
**tex** : **\belowdisplayshortskip**  
     [=] *glue*  
     : *glue*  
**tex** : **\belowdisplayskip**  
     [=] *glue*  
     : *glue*  
**luametateX** : **\bottomskip**  
     [=] *glue*  
     : *glue*  
**luametateX** : **\emergencyleftskip**  
     [=] *glue*  
     : *glue*

```

luametatex : \emergencyrightskip
    [=] glue
    : glue
luametatex : \initialpageskip
    [=] glue
    : glue
luametatex : \initialtopskip
    [=] glue
    : glue
tex : \leftskip
    [=] glue
    : glue
tex : \lineskip
    [=] glue
    : glue
luatex : \mathsurroundskip
    [=] glue
    : glue
luametatex : \maththreshold
    [=] glue
    : glue
luametatex : \parfillleftskip
    [=] glue
    : glue
luametatex : \parfillrightskip
    [=] glue
    : glue
tex : \parfillskip
    [=] glue
    : glue
luametatex : \parinitleftskip
    [=] glue
    : glue
luametatex : \parinitrightskip
    [=] glue
    : glue
tex : \parskip
    [=] glue
    : glue
tex : \rightskip
    [=] glue
    : glue
tex : \spaceskip
    [=] glue
    : glue
tex : \splittopskip
    [=] glue
    : glue

```

```

tex : \tabskip
    [=] glue
    : glue
tex : \topskip
    [=] glue
    : glue
tex : \xspaceskip
    [=] glue
    : glue

```

## 6.4.47 internalinteger

```

tex : \adjdemerits
    [=] integer
    : integer
luatex : \adjustspacing
    [=] integer
    : integer
luametatex : \adjustspacingshrink
    [=] integer
    : integer
luametatex : \adjustspacingstep
    [=] integer
    : integer
luametatex : \adjustspacingstretch
    [=] integer
    : integer
luametatex : \alignmentcellsource
    [=] integer
    : integer
luametatex : \alignmentwrapsource
    [=] integer
    : integer
luatex : \automatichyphenpenalty
    [=] integer
    : integer
luametatex : \automigrationmode
    [=] integer
    : integer
luametatex : \autoparagraphmode
    [=] integer
    : integer
luametatex : \balanceadjdemerits
    [=] integer
    : integer
luametatex : \balancebreakpasses
    [=] integer
    : integer

```

|  |  |
|--|--|
| <b>luametateX</b> : <b>\balancechecks</b><br>[=] <i>integer</i><br>: <i>integer</i>        | <b>luametateX</b> : <b>\doublepenaltymode</b><br>[=] <i>integer</i><br>: <i>integer</i>  |
| <b>luametateX</b> : <b>\balancelooseness</b><br>[=] <i>integer</i><br>: <i>integer</i>     | <b>luametateX</b> : <b>\emptyparagraphmode</b><br>[=] <i>integer</i><br>: <i>integer</i> |
| <b>luametateX</b> : <b>\balancepenalty</b><br>[=] <i>integer</i><br>: <i>integer</i>       | <b>tex</b> : <b>\endlinechar</b><br>[=] <i>integer</i><br>: <i>integer</i>               |
| <b>luametateX</b> : <b>\balancetolerance</b><br>[=] <i>integer</i><br>: <i>integer</i>     | <b>tex</b> : <b>\errorcontextlines</b><br>[=] <i>integer</i><br>: <i>integer</i>         |
| <b>tex</b> : <b>\binoppenalty</b><br>[=] <i>integer</i><br>: <i>integer</i>                | <b>tex</b> : <b>\escapechar</b><br>[=] <i>integer</i><br>: <i>integer</i>                |
| <b>luametateX</b> : <b>\boxlimitmode</b><br>[=] <i>integer</i><br>: <i>integer</i>         | <b>luametateX</b> : <b>\etexexprmode</b><br>[=] <i>integer</i><br>: <i>integer</i>       |
| <b>tex</b> : <b>\brokenpenalty</b><br>[=] <i>integer</i><br>: <i>integer</i>               | <b>luametateX</b> : <b>\eufactor</b><br>[=] <i>integer</i><br>: <i>integer</i>           |
| <b>luatex</b> : <b>\catcodetable</b><br>[=] <i>integer</i><br>: <i>integer</i>             | <b>luametateX</b> : <b>\exapostrophechar</b><br>[=] <i>integer</i><br>: <i>integer</i>   |
| <b>tex</b> : <b>\clubpenalty</b><br>[=] <i>integer</i><br>: <i>integer</i>                 | <b>luatex</b> : <b>\exceptionpenalty</b><br>[=] <i>integer</i><br>: <i>integer</i>       |
| <b>tex</b> : <b>\day</b><br>[=] <i>integer</i><br>: <i>integer</i>                         | <b>tex</b> : <b>\exhyphenchar</b><br>[=] <i>integer</i><br>: <i>integer</i>              |
| <b>tex</b> : <b>\defaultthyphenchar</b><br>[=] <i>integer</i><br>: <i>integer</i>          | <b>tex</b> : <b>\exhyphenpenalty</b><br>[=] <i>integer</i><br>: <i>integer</i>           |
| <b>tex</b> : <b>\defaultskewchar</b><br>[=] <i>integer</i><br>: <i>integer</i>             | <b>luatex</b> : <b>\explicithyphenpenalty</b><br>[=] <i>integer</i><br>: <i>integer</i>  |
| <b>tex</b> : <b>\delimiterfactor</b><br>[=] <i>integer</i><br>: <i>integer</i>             | <b>tex</b> : <b>\fam</b><br>[=] <i>integer</i><br>: <i>integer</i>                       |
| <b>luametateX</b> : <b>\discretionaryoptions</b><br>[=] <i>integer</i><br>: <i>integer</i> | <b>tex</b> : <b>\finalhyphendemerits</b><br>[=] <i>integer</i><br>: <i>integer</i>       |
| <b>tex</b> : <b>\displaywidowpenalty</b><br>[=] <i>integer</i><br>: <i>integer</i>         | <b>luatex</b> : <b>\firstvalidlanguage</b><br>[=] <i>integer</i><br>: <i>integer</i>     |
| <b>tex</b> : <b>\doublehyphendemerits</b><br>[=] <i>integer</i><br>: <i>integer</i>        | <b>tex</b> : <b>\floatingpenalty</b><br>[=] <i>integer</i><br>: <i>integer</i>           |

|  |   |
|--|---|
| <b>tex</b> : <b>\globaldefs</b><br>[=] <i>integer</i><br>: <i>integer</i>                    | <b>tex</b> : <b>\holdinginserts</b><br>[=] <i>integer</i><br>: <i>integer</i>           |
| <b>luametateX</b> : <b>\glyphdatafield</b><br>[=] <i>integer</i><br>: <i>integer</i>         | <b>luametateX</b> : <b>\holdingmigrations</b><br>[=] <i>integer</i><br>: <i>integer</i> |
| <b>luametateX</b> : <b>\glyphoptions</b><br>[=] <i>integer</i><br>: <i>integer</i>           | <b>luatex</b> : <b>\hyphenationmode</b><br>[=] <i>integer</i><br>: <i>integer</i>       |
| <b>luametateX</b> : <b>\glyphscale</b><br>[=] <i>integer</i><br>: <i>integer</i>             | <b>tex</b> : <b>\hyphenpenalty</b><br>[=] <i>integer</i><br>: <i>integer</i>            |
| <b>luametateX</b> : <b>\glyphscriptfield</b><br>[=] <i>integer</i><br>: <i>integer</i>       | <b>tex</b> : <b>\interlinepenalty</b><br>[=] <i>integer</i><br>: <i>integer</i>         |
| <b>luametateX</b> : <b>\glyphscriptscale</b><br>[=] <i>integer</i><br>: <i>integer</i>       | <b>tex</b> : <b>\language</b><br>[=] <i>integer</i><br>: <i>integer</i>                 |
| <b>luametateX</b> : <b>\glyphscriptscriptscale</b><br>[=] <i>integer</i><br>: <i>integer</i> | <b>etex</b> : <b>\lastlinefit</b><br>[=] <i>integer</i><br>: <i>integer</i>             |
| <b>luametateX</b> : <b>\glyphslant</b><br>[=] <i>integer</i><br>: <i>integer</i>             | <b>tex</b> : <b>\lefthyphenmin</b><br>[=] <i>integer</i><br>: <i>integer</i>            |
| <b>luametateX</b> : <b>\glyphstatefield</b><br>[=] <i>integer</i><br>: <i>integer</i>        | <b>luametateX</b> : <b>\lefttwindemerits</b><br>[=] <i>integer</i><br>: <i>integer</i>  |
| <b>luametateX</b> : <b>\glyphtextscale</b><br>[=] <i>integer</i><br>: <i>integer</i>         | <b>luametateX</b> : <b>\linebreakchecks</b><br>[=] <i>integer</i><br>: <i>integer</i>   |
| <b>luametateX</b> : <b>\glyphweight</b><br>[=] <i>integer</i><br>: <i>integer</i>            | <b>luametateX</b> : <b>\linebreakoptional</b><br>[=] <i>integer</i><br>: <i>integer</i> |
| <b>luametateX</b> : <b>\glyphxscale</b><br>[=] <i>integer</i><br>: <i>integer</i>            | <b>luametateX</b> : <b>\linebreakpasses</b><br>[=] <i>integer</i><br>: <i>integer</i>   |
| <b>luametateX</b> : <b>\glyphyscale</b><br>[=] <i>integer</i><br>: <i>integer</i>            | <b>luatex</b> : <b>\linedirection</b><br>[=] <i>integer</i><br>: <i>integer</i>         |
| <b>tex</b> : <b>\hangafter</b><br>[=] <i>integer</i><br>: <i>integer</i>                     | <b>tex</b> : <b>\linepenalty</b><br>[=] <i>integer</i><br>: <i>integer</i>              |
| <b>tex</b> : <b>\hbadness</b><br>[=] <i>integer</i><br>: <i>integer</i>                      | <b>luatex</b> : <b>\localbrokenpenalty</b><br>[=] <i>integer</i><br>: <i>integer</i>    |
| <b>luametateX</b> : <b>\hbadnessmode</b><br>[=] <i>integer</i><br>: <i>integer</i>           | <b>luatex</b> : <b>\localinterlinepenalty</b><br>[=] <i>integer</i><br>: <i>integer</i> |

|  |   |
|--|---|
| <b>luametateX</b> : <b>\localpretolerance</b><br>[=] integer<br>: integer        | <b>luametateX</b> : <b>\mathgluemode</b><br>[=] integer<br>: integer            |
| <b>luametateX</b> : <b>\localtolerance</b><br>[=] integer<br>: integer           | <b>luametateX</b> : <b>\mathgroupingmode</b><br>[=] integer<br>: integer        |
| <b>tex</b> : <b>\looseness</b><br>[=] integer<br>: integer                       | <b>luametateX</b> : <b>\mathinlinepenaltyfactor</b><br>[=] integer<br>: integer |
| <b>luatex</b> : <b>\luacopyinputnodes</b><br>[=] integer<br>: integer            | <b>luametateX</b> : <b>\mathleftclass</b><br>[=] integer<br>: integer           |
| <b>luametateX</b> : <b>\mathbeginclass</b><br>[=] integer<br>: integer           | <b>luametateX</b> : <b>\mathlimitsmode</b><br>[=] integer<br>: integer          |
| <b>luametateX</b> : <b>\mathcheckfencesmode</b><br>[=] integer<br>: integer      | <b>luametateX</b> : <b>\mathoptions</b><br>[=] integer<br>: integer             |
| <b>luametateX</b> : <b>\mathdictgroup</b><br>[=] integer<br>: integer            | <b>luatex</b> : <b>\mathpenaltiesmode</b><br>[=] integer<br>: integer           |
| <b>luametateX</b> : <b>\mathdictproperties</b><br>[=] integer<br>: integer       | <b>luametateX</b> : <b>\mathpretolerance</b><br>[=] integer<br>: integer        |
| <b>luatex</b> : <b>\mathdirection</b><br>[=] integer<br>: integer                | <b>luametateX</b> : <b>\mathrightclass</b><br>[=] integer<br>: integer          |
| <b>luametateX</b> : <b>\mathdisplaymode</b><br>[=] integer<br>: integer          | <b>luatex</b> : <b>\mathrulesfam</b><br>[=] integer<br>: integer                |
| <b>luametateX</b> : <b>\mathdisplaypenaltyfactor</b><br>[=] integer<br>: integer | <b>luatex</b> : <b>\mathrulesmode</b><br>[=] integer<br>: integer               |
| <b>luatex</b> : <b>\mathdisplayskipmode</b><br>[=] integer<br>: integer          | <b>luatex</b> : <b>\mathscriptsmode</b><br>[=] integer<br>: integer             |
| <b>luametateX</b> : <b>\mathdoublescriptmode</b><br>[=] integer<br>: integer     | <b>luametateX</b> : <b>\mathslackmode</b><br>[=] integer<br>: integer           |
| <b>luametateX</b> : <b>\mathendclass</b><br>[=] integer<br>: integer             | <b>luametateX</b> : <b>\mathspacingmode</b><br>[=] integer<br>: integer         |
| <b>luatex</b> : <b>\matheqnogapstep</b><br>[=] integer<br>: integer              | <b>luametateX</b> : <b>\mathsurroundmode</b><br>[=] integer<br>: integer        |
| <b>luametateX</b> : <b>\mathfontcontrol</b><br>[=] integer<br>: integer          | <b>luametateX</b> : <b>\mathtolerance</b><br>[=] integer<br>: integer           |

|  |   |
|--|---|
| <b>tex</b> : <b>\maxdeadcycles</b><br>[=] integer<br>: integer                 | <b>luatex</b> : <b>\prebinoppenalty</b><br>[=] integer<br>: integer             |
| <b>tex</b> : <b>\month</b><br>[=] integer<br>: integer                         | <b>luatex</b> : <b>\predisplaydirection</b><br>[=] integer<br>: integer         |
| <b>tex</b> : <b>\newlinechar</b><br>[=] integer<br>: integer                   | <b>luatex</b> : <b>\predisplaygapfactor</b><br>[=] integer<br>: integer         |
| <b>luametatex</b> : <b>\nooutputboxerror</b><br>[=] integer<br>: integer       | <b>tex</b> : <b>\predisplaypenalty</b><br>[=] integer<br>: integer              |
| <b>luametatex</b> : <b>\normalizelinemode</b><br>[=] integer<br>: integer      | <b>luametatex</b> : <b>\preinlinepenalty</b><br>[=] integer<br>: integer        |
| <b>luametatex</b> : <b>\normalizeparamode</b><br>[=] integer<br>: integer      | <b>luatex</b> : <b>\prerelpenalty</b><br>[=] integer<br>: integer               |
| <b>luatex</b> : <b>\nospaces</b><br>[=] integer<br>: integer                   | <b>luametatex</b> : <b>\preshortinlinepenalty</b><br>[=] integer<br>: integer   |
| <b>luatex</b> : <b>\outputbox</b><br>[=] integer<br>: integer                  | <b>tex</b> : <b>\pretolerance</b><br>[=] integer<br>: integer                   |
| <b>tex</b> : <b>\outputpenalty</b><br>[=] integer<br>: integer                 | <b>luatex</b> : <b>\protrudechars</b><br>[=] integer<br>: integer               |
| <b>luametatex</b> : <b>\overloadmode</b><br>[=] integer<br>: integer           | <b>tex</b> : <b>\relpenalty</b><br>[=] integer<br>: integer                     |
| <b>luametatex</b> : <b>\parametermode</b><br>[=] integer<br>: integer          | <b>tex</b> : <b>\righthyphenmin</b><br>[=] integer<br>: integer                 |
| <b>luatex</b> : <b>\pardirection</b><br>[=] integer<br>: integer               | <b>luametatex</b> : <b>\righttwindemerits</b><br>[=] integer<br>: integer       |
| <b>tex</b> : <b>\pausing</b><br>[=] integer<br>: integer                       | <b>etex</b> : <b>\savingshyphcodes</b><br>[=] integer<br>: integer              |
| <b>tex</b> : <b>\postdisplaypenalty</b><br>[=] integer<br>: integer            | <b>etex</b> : <b>\savingsvdiscards</b><br>[=] integer<br>: integer              |
| <b>luametatex</b> : <b>\postinlinepenalty</b><br>[=] integer<br>: integer      | <b>luametatex</b> : <b>\scriptspaceafterfactor</b><br>[=] integer<br>: integer  |
| <b>luametatex</b> : <b>\postshortinlinepenalty</b><br>[=] integer<br>: integer | <b>luametatex</b> : <b>\scriptspacebeforefactor</b><br>[=] integer<br>: integer |

|  |  |
|--|--|
| <b>luametatex</b> : <b>\scriptspacebetweenfactor</b><br>[=] <i>integer</i><br>: <i>integer</i> | <b>luatex</b> : <b>\textdirection</b><br>[=] <i>integer</i><br>: <i>integer</i>          |
| <b>luatex</b> : <b>\setfontid</b><br>[=] <i>integer</i><br>: <i>integer</i>                    | <b>tex</b> : <b>\time</b><br>[=] <i>integer</i><br>: <i>integer</i>                      |
| <b>tex</b> : <b>\setlanguage</b><br>[=] <i>integer</i><br>: <i>integer</i>                     | <b>tex</b> : <b>\tolerance</b><br>[=] <i>integer</i><br>: <i>integer</i>                 |
| <b>luametatex</b> : <b>\shapingpenaltiesmode</b><br>[=] <i>integer</i><br>: <i>integer</i>     | <b>luametatex</b> : <b>\tracingadjusts</b><br>[=] <i>integer</i><br>: <i>integer</i>     |
| <b>luametatex</b> : <b>\shapingpenalty</b><br>[=] <i>integer</i><br>: <i>integer</i>           | <b>luametatex</b> : <b>\tracingalignments</b><br>[=] <i>integer</i><br>: <i>integer</i>  |
| <b>luametatex</b> : <b>\shortinlineorphanpenalty</b><br>[=] <i>integer</i><br>: <i>integer</i> | <b>etex</b> : <b>\tracingassigns</b><br>[=] <i>integer</i><br>: <i>integer</i>           |
| <b>tex</b> : <b>\showboxbreadth</b><br>[=] <i>integer</i><br>: <i>integer</i>                  | <b>luametatex</b> : <b>\tracingbalancing</b><br>[=] <i>integer</i><br>: <i>integer</i>   |
| <b>tex</b> : <b>\showboxdepth</b><br>[=] <i>integer</i><br>: <i>integer</i>                    | <b>tex</b> : <b>\tracingcommands</b><br>[=] <i>integer</i><br>: <i>integer</i>           |
| <b>tex</b> : <b>\shownodedetails</b><br>[=] <i>integer</i><br>: <i>integer</i>                 | <b>luametatex</b> : <b>\tracingexpressions</b><br>[=] <i>integer</i><br>: <i>integer</i> |
| <b>luametatex</b> : <b>\singlelinepenalty</b><br>[=] <i>integer</i><br>: <i>integer</i>        | <b>luametatex</b> : <b>\tracingfitness</b><br>[=] <i>integer</i><br>: <i>integer</i>     |
| <b>luametatex</b> : <b>\spacechar</b><br>[=] <i>integer</i><br>: <i>integer</i>                | <b>luametatex</b> : <b>\tracingfullboxes</b><br>[=] <i>integer</i><br>: <i>integer</i>   |
| <b>luametatex</b> : <b>\spacefactormode</b><br>[=] <i>integer</i><br>: <i>integer</i>          | <b>etex</b> : <b>\tracinggroups</b><br>[=] <i>integer</i><br>: <i>integer</i>            |
| <b>luametatex</b> : <b>\spacefactoroverload</b><br>[=] <i>integer</i><br>: <i>integer</i>      | <b>luametatex</b> : <b>\tracinghyphenation</b><br>[=] <i>integer</i><br>: <i>integer</i> |
| <b>luametatex</b> : <b>\spacefactorshrinklimit</b><br>[=] <i>integer</i><br>: <i>integer</i>   | <b>etex</b> : <b>\tracingifs</b><br>[=] <i>integer</i><br>: <i>integer</i>               |
| <b>luametatex</b> : <b>\spacefactorstretchlimit</b><br>[=] <i>integer</i><br>: <i>integer</i>  | <b>luametatex</b> : <b>\tracinginserts</b><br>[=] <i>integer</i><br>: <i>integer</i>     |
| <b>luametatex</b> : <b>\supmarkmode</b><br>[=] <i>integer</i><br>: <i>integer</i>              | <b>luametatex</b> : <b>\tracinglevels</b><br>[=] <i>integer</i><br>: <i>integer</i>      |

```

luametateX : \tracinglists
    [=] integer
    : integer
tex : \tracingloners
    [=] integer
    : integer
luametateX : \tracinglooseness
    [=] integer
    : integer
tex : \tracinglostchars
    [=] integer
    : integer
tex : \tracingmacros
    [=] integer
    : integer
luametateX : \tracingmarks
    [=] integer
    : integer
luametateX : \tracingmath
    [=] integer
    : integer
luametateX : \tracingmvl
    [=] integer
    : integer
etex : \tracingnesting
    [=] integer
    : integer
luametateX : \tracingnodes
    [=] integer
    : integer
tex : \tracingonline
    [=] integer
    : integer
luametateX : \tracingorphans
    [=] integer
    : integer
tex : \tracingoutput
    [=] integer
    : integer
tex : \tracingpages
    [=] integer
    : integer
tex : \tracingparagraphs
    [=] integer
    : integer
luametateX : \tracingpasses
    [=] integer
    : integer

```

```

luametateX : \tracingpenalties
    [=] integer
    : integer
tex : \tracingrestores
    [=] integer
    : integer
tex : \tracingstats
    [=] integer
    : integer
luametateX : \tracingtoddlers
    [=] integer
    : integer
tex : \uchyph
    [=] integer
    : integer
luatex : \variablefam
    [=] integer
    : integer
tex : \vbadness
    [=] integer
    : integer
luametateX : \vbadnessmode
    [=] integer
    : integer
luametateX : \vsplitchecks
    [=] integer
    : integer
tex : \widowpenalty
    [=] integer
    : integer
tex : \year
    [=] integer
    : integer

```

## 6.4.48 internalmuglue

```

tex : \medmuskip
    [=] muglue
    : muglue
luametateX : \pettymuskip
    [=] muglue
    : muglue
tex : \thickmuskip
    [=] muglue
    : muglue
tex : \thinmuskip
    [=] muglue
    : muglue

```

**luametatex** : **\tinymuskip**  
     [=] *muglue*  
     : *muglue*

## 6.4.49 internaltoks

**tex** : **\errhelp**  
     [=] *toks*  
     : *toks*

**luametatex** : **\everybeforepar**  
     [=] *toks*  
     : *toks*

**tex** : **\everycr**  
     [=] *toks*  
     : *toks*

**tex** : **\everydisplay**  
     [=] *toks*  
     : *toks*

**etex** : **\everyeof**  
     [=] *toks*  
     : *toks*

**tex** : **\everyhbox**  
     [=] *toks*  
     : *toks*

**tex** : **\everyjob**  
     [=] *toks*  
     : *toks*

**tex** : **\everymath**  
     [=] *toks*  
     : *toks*

**luametatex** : **\everymathatom**  
     [=] *toks*  
     : *toks*

**tex** : **\everypar**  
     [=] *toks*  
     : *toks*

**luametatex** : **\everyparbegin**  
     [=] *toks*  
     : *toks*

**luametatex** : **\everyparend**  
     [=] *toks*  
     : *toks*

**luametatex** : **\everytab**  
     [=] *toks*  
     : *toks*

**tex** : **\everyvbox**  
     [=] *toks*  
     : *toks*

**tex** : **\output**  
     [=] *toks*  
     : *toks*

## 6.4.50 italiccorrection

**tex** : **\**  
**luametatex** : **\explicititaliccorrection**  
**luametatex** : **\forcedleftcorrection**  
**luametatex** : **\forcedrightcorrection**

## 6.4.51 kern

**tex** : **\hkern**  
     *dimension*

**tex** : **\kern**  
     *dimension*

**tex** : **\vkern**  
     *dimension*

## 6.4.52 leader

**tex** : **\cleaders**  
     (*box* | *rule* | *glyph*) *glue*

**luatex** : **\gleaders**  
     see **\cleaders**

**tex** : **\leaders**  
     see **\cleaders**

**luametatex** : **\uleaders**  
     [ *callback integer* ] [ *line* ] [ *nobreak* ]  
     (*box* | *rule* | *glyph*) *glue*

**tex** : **\xleaders**  
     see **\cleaders**

## 6.4.53 legacy

**tex** : **\shipout**  
     { *tokens* }

## 6.4.54 let

**luametatex** : **\futuredef**  
     \cs \cs

**tex** : **\futurelet**  
     \cs [=] \cs

**luametateX** : **\glet**  
           *\cs*  
**luametateX** : **\gletcsname**  
           *tokens\endcsname*  
**luametateX** : **\glettonothing**  
           *\cs*  
**tex** : **\let**  
           *\cs*  
**luametateX** : **\letcharcode**  
           *\cs*  
**luametateX** : **\letcsname**  
           *tokens\endcsname*  
**luametateX** : **\letfrozen**  
           *\cs*  
**luametateX** : **\letprotected**  
           *\cs*  
**luametateX** : **\lettolastnamedcs**  
           *\cs*  
**luametateX** : **\lettonothing**  
           *\cs*  
**luametateX** : **\swapcsvalues**  
           *\cs \cs*  
**luametateX** : **\unletfrozen**  
           *\cs*  
**luametateX** : **\unletprotected**  
           *\cs*

### 6.4.55 localbox

**luatex** : **\localleftbox**  
           *box*  
**luametateX** : **\localmiddlebox**  
           *box*  
**luatex** : **\localrightbox**  
           *box*  
**luametateX** : **\resetlocalboxes**

### 6.4.56 luafunctioncall

**luatex** : **\luabytecodecall**  
           *integer*  
**luatex** : **\luafunctioncall**  
           *integer*

### 6.4.57 makebox

**tex** : **\box**  
       (*index* | *box*)

**tex** : **\copy**  
       see **\box**  
**luametateX** : **\dbox**  
           [*target integer*] [*to dimension*]  
           [*adapt*] [*attr integer integer*]  
           [*anchor integer*] [*axis integer*]  
           [*shift dimension*] [*spread dimension*]  
           [*source integer*] [*direction integer*]  
           [*delay*] [*orientation integer*]  
           [*xoffset dimension*] [*xmove*  
           *dimension*] [*yoffset dimension*]  
           [*ymove dimension*] [*reverse*] [*retain*]  
           [*container*] [*mathtext*]  
           [*keepspacing*] [*class integer*] [*swap*]  
           {*tokens*}  
**luametateX** : **\dpack**  
       see **\dbox**  
**luametateX** : **\dsplit**  
           [*attr*] [*to*] [*upto*] {*tokens*}  
**luametateX** : **\flushmv**  
           *integer*  
**tex** : **\hbox**  
       see **\dbox**  
**luametateX** : **\hpack**  
       see **\dbox**  
**luametateX** : **\insertbox**  
           *integer*  
**luametateX** : **\insertcopy**  
           *integer*  
**tex** : **\lastbox**  
**luametateX** : **\localleftboxbox**  
**luametateX** : **\localmiddleboxbox**  
**luametateX** : **\localrightboxbox**  
**luametateX** : **\tpack**  
       see **\dbox**  
**luametateX** : **\tsplit**  
       see **\dsplit**  
**luametateX** : **\vbalance**  
           [*exactly*] [*additional*] [*trial*]  
           (*index* | *box*)  
**luametateX** : **\vbancedbox**  
       see **\box**  
**luametateX** : **\vbanceddeinsert**  
           (*index* | *box*) [*descend*] [*forceheight*]  
           [*forcedepth*]  
**luametateX** : **\vbancedddiscard**  
           (*index* | *box*) [*descend*] [*remove*]  
**luametateX** : **\vbanceddinsert**  
           (*index* | *box*) [*index*] [*descend*]

*integer*  
**luametateX** : **\vbalancedreinsert**  
           (*index* | *box*) [*descend*]  
**luametateX** : **\vbalancedtop**  
           see **\box**  
**tex** : **\vbox**  
           see **\dbox**  
**luatex** : **\vpack**  
           see **\dbox**  
**tex** : **\vsplit**  
           see **\dsplit**  
**tex** : **\vtop**  
           see **\dbox**

### 6.4.58 mark

**luatex** : **\clearmarks**  
           *integer*  
**luametateX** : **\flushmarks**  
**tex** : **\mark**  
           {*tokens*}  
**etex** : **\marks**  
           *integer* {*tokens*}

### 6.4.59 mathaccent

**luatex** : **\Umathaccent**  
           [*attr integer integer*] [*center*]  
           [*class integer*] [*exact*] [*source*  
*integer*] [*stretch*] [*shrink*]  
           [*fraction integer*] [*fixed*]  
           [*keepbase*] [*nooverflow*] [*base*]  
           (*both* [*fixed*] *character* [*fixed*]  
*character* | *bottom* [*fixed*]  
*character* | *top* [*fixed*]  
*character* | *overlay*  
*character* | *character*)  
**tex** : **\mathaccent**  
           {*tokens*}

### 6.4.60 mathcharnumber

**luatex** : **\Umathchar**  
           *integer*  
**tex** : **\mathchar**  
           *integer*  
**luametateX** : **\mathclass**  
           *integer*

**luametateX** : **\mathdictionary**  
           *integer* *mathchar*  
**luametateX** : **\nomathchar**

### 6.4.61 mathchoice

**tex** : **\mathchoice**  
           {*tokens*} {*tokens*} {*tokens*} {*tokens*}  
**luametateX** : **\mathdiscretionary**  
           [*class integer*] {*tokens*} {*tokens*}  
           {*tokens*}  
**luametateX** : **\mathstack**  
           {*tokens*}

### 6.4.62 mathcomponent

**luametateX** : **\mathatom**  
           [*attr integer integer*] [*all integer*]  
           [*leftclass integer*] [*limits*]  
           [*rightclass integer*] [*class integer*]  
           [*unpack*] [*unroll*] [*single*] [*source*  
*integer*] [*textfont*] [*mathfont*]  
           [*options integer*] [*nolimits*]  
           [*nooverflow*] [*void*] [*phantom*]  
           [*continuation*] [*integer*]  
**tex** : **\mathbin**  
           {*tokens*}  
**tex** : **\mathclose**  
           {*tokens*}  
**tex** : **\mathinner**  
           {*tokens*}  
**tex** : **\mathop**  
           {*tokens*}  
**tex** : **\mathopen**  
           {*tokens*}  
**tex** : **\mathord**  
           {*tokens*}  
**tex** : **\mathpunct**  
           {*tokens*}  
**tex** : **\mathrel**  
           {*tokens*}  
**tex** : **\overline**  
           {*tokens*}  
**tex** : **\underline**  
           {*tokens*}

## 6.4.63 mathfence

**luametateX** : **\Uleft**  
 [ *auto* ] [ *attr integer integer* ] [ *axis* ]  
 [ *bottom dimension* ] [ *depth dimension* ]  
 [ *factor integer* ] [ *height dimension* ]  
 [ *noaxis* ] [ *nocheck* ] [ *nolimits* ]  
 [ *nooverflow* ] [ *leftclass integer* ]  
 [ *limits* ] [ *exact* ] [ *void* ] [ *phantom* ]  
 [ *class integer* ] [ *rightclass integer* ]  
 [ *scale* ] [ *source integer* ] [ *top* ]  
 delimiter

**luametateX** : **\Umiddle**  
 see **\Uleft**

**luametateX** : **\Uoperator**  
 see **\Uleft**

**luametateX** : **\Uright**  
 see **\Uleft**

**luatex** : **\Uvextensible**  
 see **\Uleft**

**tex** : **\left**  
 see **\Uleft**

**tex** : **\middle**  
 see **\Uleft**

**tex** : **\right**  
 see **\Uleft**

## 6.4.64 mathfraction

**luametateX** : **\Uabove**  
*dimension* [ *attr integer integer* ]  
 [ *class integer* ] [ *center* ] [ *exact* ]  
 [ *proportional* ] [ *noaxis* ]  
 [ *nooverflow* ] [ *style mathstyle* ]  
 [ *source integer* ] [ *hfactor integer* ]  
 [ *vfactor integer* ] [ *font* ] [ *thickness dimension* ] [ *usecallback* ]

**luametateX** : **\Uabovewithdelims**  
 delimiter delimiter *dimension* [ *attr integer integer* ] [ *class integer* ]  
 [ *center* ] [ *exact* ] [ *proportional* ]  
 [ *noaxis* ] [ *nooverflow* ] [ *style mathstyle* ] [ *source integer* ] [ *hfactor integer* ] [ *vfactor integer* ] [ *font* ]  
 [ *thickness dimension* ] [ *usecallback* ]

**luametateX** : **\Uatop**  
 see **\Uabove**

**luametateX** : **\Uatopwithdelims**  
 see **\Uabovewithdelims**

**luametateX** : **\Uover**  
 [ *attr integer integer* ] [ *class integer* ] [ *center* ] [ *exact* ]  
 [ *proportional* ] [ *noaxis* ]  
 [ *nooverflow* ] [ *style mathstyle* ]  
 [ *source integer* ] [ *hfactor integer* ]  
 [ *vfactor integer* ] [ *font* ] [ *thickness dimension* ] [ *usecallback* ]

**luametateX** : **\Uoverwithdelims**  
 delimiter delimiter [ *attr integer integer* ] [ *class integer* ] [ *center* ]  
 [ *exact* ] [ *proportional* ] [ *noaxis* ]  
 [ *nooverflow* ] [ *style mathstyle* ]  
 [ *source integer* ] [ *hfactor integer* ]  
 [ *vfactor integer* ] [ *font* ] [ *thickness dimension* ] [ *usecallback* ]

**luatex** : **\Uskewed**  
 delimiter [ *attr integer integer* ]  
 [ *class integer* ] [ *center* ] [ *exact* ]  
 [ *proportional* ] [ *noaxis* ]  
 [ *nooverflow* ] [ *style mathstyle* ]  
 [ *source integer* ] [ *hfactor integer* ]  
 [ *vfactor integer* ] [ *font* ] [ *thickness dimension* ] [ *usecallback* ]

**luatex** : **\Uskewedwithdelims**  
 delimiter delimiter delimiter [ *attr integer integer* ] [ *class integer* ]  
 [ *center* ] [ *exact* ] [ *proportional* ]  
 [ *noaxis* ] [ *nooverflow* ] [ *style mathstyle* ] [ *source integer* ] [ *hfactor integer* ] [ *vfactor integer* ] [ *font* ]  
 [ *thickness dimension* ] [ *usecallback* ]

**luametateX** : **\Ustretched**  
 see **\Uskewed**

**luametateX** : **\Ustretchedwithdelims**  
 see **\Uskewedwithdelims**

**tex** : **\above**  
*dimension*

**tex** : **\abovewithdelims**  
 delimiter delimiter *dimension*

**tex** : **\atop**  
*dimension*

**tex** : **\atopwithdelims**  
 delimiter delimiter *dimension*

**tex** : **\over**

**tex** : **\overwithdelims**  
 delimiter delimiter

## 6.4.65 mathmodifier

```

luametateX : \Umathadapttolleft
luametateX : \Umathadapttoright
luametateX : \Umathlimits
luametateX : \Umathnoaxis
luametateX : \Umathnolimits
luametateX : \Umathopenupdepth
    dimension
luametateX : \Umathopenupheight
    dimension
luametateX : \Umathphantom
luametateX : \Umathsource
    [nucleus] integer
luametateX : \Umathuseaxis
luametateX : \Umathvoid
tex : \displaylimits
tex : \limits
tex : \nolimits

```

## 6.4.66 mathparameter

```

luametateX : \Umathaccentbasedepth
    mathstyle [=] dimension
> mathstyle : dimension
luametateX : \Umathaccentbaseheight
    mathstyle [=] dimension
> mathstyle : dimension
luametateX : \Umathaccentbottomovershoot
    mathstyle [=] dimension
> mathstyle : dimension
luametateX : \Umathaccentbottomshiftdown
    mathstyle [=] dimension
> mathstyle : dimension
luametateX : \Umathaccentextendmargin
    mathstyle [=] dimension
> mathstyle : dimension
luametateX : \Umathaccentsuperscriptdrop
    mathstyle [=] dimension
> mathstyle : dimension
luametateX : \Umathaccentsuperscriptpercent
    mathstyle [=] integer
> mathstyle : integer
luametateX : \Umathaccenttopovershoot
    mathstyle [=] dimension
> mathstyle : dimension
luametateX : \Umathaccenttopshiftup
    mathstyle [=] dimension

```

```

> mathstyle : dimension
luametateX : \Umathaccentvariant
    [=] mathstyle
    : mathstyle
luatex : \Umathaxis
    mathstyle [=] dimension
> mathstyle : dimension
luametateX : \Umathbottomaccentvariant
    [=] mathstyle
    : mathstyle
luatex : \Umathconnectoroverlapmin
    mathstyle [=] dimension
> mathstyle : dimension
luametateX : \Umathdegreevariant
    [=] mathstyle
    : mathstyle
luametateX : \Umathdelimiterextendmargin
    mathstyle [=] dimension
> mathstyle : dimension
luametateX : \Umathdelimiterovervariant
    [=] mathstyle
    : mathstyle
luametateX : \Umathdelimiterpercent
    mathstyle [=] integer
> mathstyle : integer
luametateX : \Umathdelimitershortfall
    mathstyle [=] dimension
> mathstyle : dimension
luametateX : \Umathdelimiterundervariant
    [=] mathstyle
    : mathstyle
luametateX : \Umathdenominatorvariant
    [=] mathstyle
    : mathstyle
luatex : \Umathexheight
    mathstyle [=] dimension
> mathstyle : dimension
luametateX : \Umathextrasubpreshift
    mathstyle [=] dimension
> mathstyle : dimension
luametateX : \Umathextrasubprespace
    mathstyle [=] dimension
> mathstyle : dimension
luametateX : \Umathextrasubshift
    mathstyle [=] dimension
> mathstyle : dimension
luametateX : \Umathextrasubspace
    mathstyle [=] dimension
> mathstyle : dimension

```

```

luametatex : \Umathextrasuppresshift
    mathstyle [=] dimension
    > mathstyle: dimension
luametatex : \Umathextrasupprespace
    mathstyle [=] dimension
    > mathstyle: dimension
luametatex : \Umathextrasupshift
    mathstyle [=] dimension
    > mathstyle: dimension
luametatex : \Umathextrasupspace
    mathstyle [=] dimension
    > mathstyle: dimension
luametatex : \Umathflattenedaccentbasedepth
    mathstyle [=] dimension
    > mathstyle: dimension
luametatex : \Umathflattenedaccentbaseheight
    mathstyle [=] dimension
    > mathstyle: dimension
luametatex : \Umathflattenedaccentbottomshift-
down
    mathstyle [=] dimension
    > mathstyle: dimension
luametatex : \Umathflattenedaccenttopshiftup
    mathstyle [=] dimension
    > mathstyle: dimension
luatex : \Umathfractiondelsize
    mathstyle [=] dimension
    > mathstyle: dimension
luatex : \Umathfractiondenomdown
    mathstyle [=] dimension
    > mathstyle: dimension
luatex : \Umathfractiondenomvgap
    mathstyle [=] dimension
    > mathstyle: dimension
luatex : \Umathfractionnumup
    mathstyle [=] dimension
    > mathstyle: dimension
luatex : \Umathfractionnumvgap
    mathstyle [=] dimension
    > mathstyle: dimension
luatex : \Umathfractionrule
    mathstyle [=] dimension
    > mathstyle: dimension
luametatex : \Umathfractionvariant
    [=] mathstyle
    : mathstyle
luametatex : \Umathhextensiblevariant
    [=] mathstyle
    : mathstyle
luatex : \Umathlimitabovebgap
    mathstyle [=] dimension
    > mathstyle: dimension
luatex : \Umathlimitabovekern
    mathstyle [=] dimension
    > mathstyle: dimension
luatex : \Umathlimitabovevgap
    mathstyle [=] dimension
    > mathstyle: dimension
luatex : \Umathlimitbelowbgap
    mathstyle [=] dimension
    > mathstyle: dimension
luatex : \Umathlimitbelowkern
    mathstyle [=] dimension
    > mathstyle: dimension
luatex : \Umathlimitbelowvgap
    mathstyle [=] dimension
    > mathstyle: dimension
luatex : \Umathnolimitsubfactor
    mathstyle [=] integer
    > mathstyle: integer
luatex : \Umathnolimitsupfactor
    mathstyle [=] integer
    > mathstyle: integer
luametatex : \Umathnumeratorvariant
    [=] mathstyle
    : mathstyle
luatex : \Umathoperatorsize
    mathstyle [=] dimension
    > mathstyle: dimension
luatex : \Umathoverbarkern
    mathstyle [=] dimension
    > mathstyle: dimension
luatex : \Umathoverbarrule
    mathstyle [=] dimension
    > mathstyle: dimension
luatex : \Umathoverbarvgap
    mathstyle [=] dimension
    > mathstyle: dimension
luatex : \Umathoverdelimterbgap
    mathstyle [=] dimension
    > mathstyle: dimension
luametatex : \Umathoverdelimitervariant
    [=] mathstyle
    : mathstyle
luatex : \Umathoverdelimitervgap
    mathstyle [=] dimension
    > mathstyle: dimension

```

**luametatex** : **\Umathoverlayaccentvariant**  
     [=] *mathstyle*  
     : *mathstyle*

**luametatex** : **\Umathoverlinevariant**  
     [=] *mathstyle*  
     : *mathstyle*

**luametatex** : **\Umathprimeraise**  
     *mathstyle* [=] *dimension*  
     > *mathstyle* : *dimension*

**luametatex** : **\Umathprimeraisecomposed**  
     *mathstyle* [=] *dimension*  
     > *mathstyle* : *dimension*

**luametatex** : **\Umathprimeshiftedrop**  
     *mathstyle* [=] *dimension*  
     > *mathstyle* : *dimension*

**luametatex** : **\Umathprimeshiftup**  
     *mathstyle* [=] *dimension*  
     > *mathstyle* : *dimension*

**luametatex** : **\Umathprimespaceafter**  
     *mathstyle* [=] *dimension*  
     > *mathstyle* : *dimension*

**luametatex** : **\Umathprimevariant**  
     [=] *mathstyle*  
     : *mathstyle*

**luatex** : **\Umathquad**  
     *mathstyle* [=] *dimension*  
     > *mathstyle* : *dimension*

**luatex** : **\Umathradicaldegreeafter**  
     *mathstyle* [=] *dimension*  
     > *mathstyle* : *dimension*

**luatex** : **\Umathradicaldegreebefore**  
     *mathstyle* [=] *dimension*  
     > *mathstyle* : *dimension*

**luatex** : **\Umathradicaldegreeraise**  
     *mathstyle* [=] *dimension*  
     > *mathstyle* : *dimension*

**luametatex** : **\Umathradicalextensibleafter**  
     *mathstyle* [=] *dimension*  
     > *mathstyle* : *dimension*

**luametatex** : **\Umathradicalextensiblebefore**  
     *mathstyle* [=] *dimension*  
     > *mathstyle* : *dimension*

**luatex** : **\Umathradicalkern**  
     *mathstyle* [=] *dimension*  
     > *mathstyle* : *dimension*

**luatex** : **\Umathradicalrule**  
     *mathstyle* [=] *dimension*  
     > *mathstyle* : *dimension*

**luametatex** : **\Umathradicalvariant**  
     [=] *mathstyle*  
     : *mathstyle*

**luatex** : **\Umathradicalvgap**  
     *mathstyle* [=] *dimension*  
     > *mathstyle* : *dimension*

**luatex** : **\Umathruleruledepth**  
     *mathstyle* [=] *dimension*  
     > *mathstyle* : *dimension*

**luatex** : **\Umathruleheight**  
     *mathstyle* [=] *dimension*  
     > *mathstyle* : *dimension*

**luatex** : **\Umathskeweddelimitertolerance**  
     *mathstyle* [=] *dimension*  
     > *mathstyle* : *dimension*

**luatex** : **\Umathskewedfractionhgap**  
     *mathstyle* [=] *dimension*  
     > *mathstyle* : *dimension*

**luatex** : **\Umathskewedfractionvgap**  
     *mathstyle* [=] *dimension*  
     > *mathstyle* : *dimension*

**luatex** : **\Umathspaceafterscript**  
     *mathstyle* [=] *dimension*  
     > *mathstyle* : *dimension*

**luatex** : **\Umathspacebeforescript**  
     *mathstyle* [=] *dimension*  
     > *mathstyle* : *dimension*

**luatex** : **\Umathspacebetweenscript**  
     *mathstyle* [=] *dimension*  
     > *mathstyle* : *dimension*

**luatex** : **\Umathstackdenomdown**  
     *mathstyle* [=] *dimension*  
     > *mathstyle* : *dimension*

**luatex** : **\Umathstacknumup**  
     *mathstyle* [=] *dimension*  
     > *mathstyle* : *dimension*

**luametatex** : **\Umathstackvariant**  
     [=] *mathstyle*  
     : *mathstyle*

**luatex** : **\Umathstackvgap**  
     *mathstyle* [=] *dimension*  
     > *mathstyle* : *dimension*

**luametatex** : **\Umathsubscriptsnap**  
     *mathstyle* [=] *dimension*  
     > *mathstyle* : *dimension*

**luametatex** : **\Umathsubscriptvariant**  
     [=] *mathstyle*  
     : *mathstyle*

```

luatex : \Umathsubshiftdown
    mathstyle [=] dimension
    > mathstyle: dimension
luatex : \Umathsubshiftdrop
    mathstyle [=] dimension
    > mathstyle: dimension
luatex : \Umathsubsupshiftdown
    mathstyle [=] dimension
    > mathstyle: dimension
luatex : \Umathsubsupvgap
    mathstyle [=] dimension
    > mathstyle: dimension
luatex : \Umathsubtopmax
    mathstyle [=] dimension
    > mathstyle: dimension
luatex : \Umathsupbottommin
    mathstyle [=] dimension
    > mathstyle: dimension
luametatex : \Umathsuperscriptsnap
    mathstyle [=] dimension
    > mathstyle: dimension
luametatex : \Umathsuperscriptvariant
    mathstyle [=] dimension
    > mathstyle: dimension
luatex : \Umathsupshiftdrop
    mathstyle [=] dimension
    > mathstyle: dimension
luatex : \Umathsupshiftdown
    mathstyle [=] dimension
    > mathstyle: dimension
luatex : \Umathsupsubbottommax
    mathstyle [=] dimension
    > mathstyle: dimension
luametatex : \Umathtopaccentvariant
    [=] mathstyle
    : mathstyle
luatex : \Umathunderbarkern
    mathstyle [=] dimension
    > mathstyle: dimension
luatex : \Umathunderbarrule
    mathstyle [=] dimension
    > mathstyle: dimension
luatex : \Umathunderbarvgap
    mathstyle [=] dimension
    > mathstyle: dimension
luatex : \Umathunderdelimiterbgap
    mathstyle [=] dimension
    > mathstyle: dimension
luametatex : \Umathunderdelimitervariant
    [=] mathstyle
    : mathstyle
luatex : \Umathunderdelimitervgap
    mathstyle [=] dimension
    > mathstyle: dimension
luametatex : \Umathunderlinevariant
    [=] mathstyle
    : mathstyle
luametatex : \Umathvextensiblevariant
    [=] mathstyle
    : mathstyle
luametatex : \Umathxscale
    mathstyle [=] integer
    > mathstyle: integer
luametatex : \Umathyscale
    mathstyle [=] integer
    > mathstyle: integer
luametatex : \copymathatomrule
    integer integer
luametatex : \copymathparent
    integer integer
luametatex : \copymathspacing
    integer integer
luametatex : \letmathatomrule
    integer integer integer integer
    integer
luametatex : \letmathparent
    integer integer
luametatex : \letmathspacing
    see \letmathatomrule
luametatex : \resetmathspacing
luametatex : \setdefaultmathcodes
luametatex : \setmathatomrule
    integer integer mathstyle integer
    integer
luametatex : \setmathdisplaypostpenalty
    integer [=] integer
luametatex : \setmathdisplayprepenalty
    integer [=] integer
luametatex : \setmathignore
    mathparameter integer
luametatex : \setmathoptions
    integer [=] integer
luametatex : \setmathpostpenalty
    integer [=] integer
luametatex : \setmathprepenalty
    integer [=] integer

```

**luametateX** : `\setmathspacing`  
*integer integer mathstyle glue*

## 6.4.67 mathradical

**luametateX** : `\Udelimited`  
`[attr integer integer] [bottom]`  
`[exact] [top] [style mathstyle]`  
`[source integer] [stretch] [shrink]`  
`[width dimension] [height dimension]`  
`[depth dimension] [left] [middle]`  
`[right] [nooverflow] [usecallback]`  
`delimiter delimiter [delimiter]`  
`[delimiter] (mathatom | {tokens})`

**luatex** : `\Udelimiterover`  
`[attr integer integer] [bottom]`  
`[exact] [top] [style mathstyle]`  
`[source integer] [stretch] [shrink]`  
`[width dimension] [height dimension]`  
`[depth dimension] [left] [middle]`  
`[right] [nooverflow] [usecallback]`  
`delimiter [delimiter] [delimiter]`  
`(mathatom | {tokens})`

**luatex** : `\Udelimiterunder`  
 see `\Udelimiterover`

**luatex** : `\Uhexensible`  
 see `\Udelimiterover`

**luatex** : `\Uoverdelimiter`  
 see `\Udelimiterover`

**luatex** : `\Uradical`  
 see `\Udelimiterover`

**luatex** : `\Uroot`  
`[attr integer integer] [bottom]`  
`[exact] [top] [style mathstyle]`  
`[source integer] [stretch] [shrink]`  
`[width dimension] [height dimension]`  
`[depth dimension] [left] [middle]`  
`[right] [nooverflow] [usecallback]`  
`delimiter [delimiter] [delimiter]`  
`(mathatom | {tokens})`  
`(mathatom | {tokens})`

**luametateX** : `\Urooted`  
`[attr integer integer] [bottom]`  
`[exact] [top] [style mathstyle]`  
`[source integer] [stretch] [shrink]`  
`[width dimension] [height dimension]`  
`[depth dimension] [left] [middle]`  
`[right] [nooverflow] [usecallback]`  
`delimiter delimiter [delimiter]`

`[delimiter] (mathatom | {tokens})`  
`(mathatom | {tokens})`

**luatex** : `\Uunderdelimiter`  
 see `\Udelimiterover`

**tex** : `\radical`  
 see `\Uroot`

## 6.4.68 mathscript

**luametateX** : `\indexedsupprescript`  
`(mathatom | {tokens})`

**luametateX** : `\indexedsupscript`  
 see `\indexedsupprescript`

**luametateX** : `\indexedsuperprescript`  
 see `\indexedsupprescript`

**luametateX** : `\indexedsuperscript`  
 see `\indexedsupprescript`

**luametateX** : `\noatomruling`

**tex** : `\nonscript`

**luatex** : `\noscript`

**luametateX** : `\nosubprescript`

**luametateX** : `\nosubscript`

**luametateX** : `\nosuperprescript`

**luametateX** : `\nosuperscript`

**luametateX** : `\primescript`

see `\indexedsupprescript`

**luametateX** : `\subprescript`

see `\indexedsupprescript`

**luatex** : `\subscript`

see `\indexedsupprescript`

**luametateX** : `\superprescript`

see `\indexedsupprescript`

**luatex** : `\superscript`

see `\indexedsupprescript`

## 6.4.69 mathshiftcs

**luatex** : `\Ustartdisplaymath`

**luatex** : `\Ustartmath`

**luametateX** : `\Ustartmathmode`

**luatex** : `\Ustopdisplaymath`

**luatex** : `\Ustopmath`

**luametateX** : `\Ustopmathmode`

## 6.4.70 mathstyle

**luametateX** : `\allcrampedstyles`

```

luametatex : \alldisplaystyles
luametatex : \allmainstyles
luametatex : \allmathstyles
luametatex : \allscriptscriptstyles
luametatex : \allscriptstyles
luametatex : \allsplitstyles
luametatex : \alltextstyles
luametatex : \alluncrampedstyles
luametatex : \allunsplitstyles
luatex : \crampeddisplaystyle
luatex : \crampedscriptscriptstyle
luatex : \crampedscriptstyle
luatex : \crampedtextstyle
luametatex : \currentlysetmathstyle
tex : \displaystyle
luametatex : \givenmathstyle
      mathstyle
luametatex : \scaledmathstyle
      integer
      > mathstyle : integer
tex : \scriptscriptstyle
tex : \scriptstyle
tex : \textstyle

```

### 6.4.71 message

```

tex : \errmessage
      {tokens}
tex : \message
      {tokens}

```

### 6.4.72 mkern

```

tex : \mkern
      dimension

```

### 6.4.73 mskip

```

luametatex : \mathatomskip
      muglue
tex : \mskip
      muglue

```

### 6.4.74 mvl

```

luametatex : \beginmvl
      [ index integer ] [ options integer ]

```

```

      [ prevdepth dimension ] [ integer ]
luametatex : \endmvl
      integer

```

### 6.4.75 noexpand

```

tex : \noexpand
      token

```

### 6.4.76 pageproperty

```

tex : \deadcycles
      [=] integer
      : integer
luametatex : \insertdepth
      integer [=] dimension
      > integer : dimension
luametatex : \insertdirection
      integer [=] integer
      > integer : integer
luametatex : \insertdistance
      integer [=] dimension
      > integer : dimension
luametatex : \insertheight
      integer [=] dimension
      > integer : dimension
luametatex : \insertheights
      [=] dimension
      : dimension
luametatex : \insertlimit
      integer [=] dimension
      > integer : dimension
luametatex : \insertlinedepth
      integer [=] dimension
      > integer : dimension
luametatex : \insertlineheight
      integer [=] dimension
      > integer : dimension
luametatex : \insertmaxdepth
      integer [=] dimension
      > integer : dimension
luametatex : \insertmultiplier
      integer [=] integer
      > integer : integer
tex : \insertpenalties
      [=] integer
      : integer
luatex : \insertpenalty
      integer [=] integer

```

```

> integer : integer
luametateX : \insertshrink
    integer [=] dimension
> integer : dimension
luametateX : \insertstorage
    integer [=] integer
> integer : integer
luametateX : \insertstoring
    [=] integer
    : integer
luametateX : \insertstretch
    integer [=] dimension
> integer : dimension
luametateX : \insertwidth
    integer [=] dimension
> integer : dimension
luametateX : \mvlcurrentlyactive
    [=] integer
    : integer
tex : \pagedepth
    [=] dimension
    : dimension
luametateX : \pageexcess
    [=] dimension
    : dimension
tex : \pagefillllstretch
    [=] dimension
    : dimension
tex : \pagefillstretch
    [=] dimension
    : dimension
tex : \pagefilstretch
    [=] dimension
    : dimension
luametateX : \pagefistretch
    [=] dimension
    : dimension
tex : \pagegoal
    [=] dimension
    : dimension
luametateX : \pagelastdepth
    [=] dimension
    : dimension
luametateX : \pagelastfillllstretch
    [=] dimension
    : dimension
luametateX : \pagelastfillstretch
    [=] dimension
    : dimension

```

```

luametateX : \pagelastfilstretch
    [=] dimension
    : dimension
luametateX : \pagelastfistretch
    [=] dimension
    : dimension
luametateX : \pagelastheight
    [=] dimension
    : dimension
luametateX : \pagelastshrink
    [=] dimension
    : dimension
luametateX : \pagelaststretch
    [=] dimension
    : dimension
tex : \pageshrink
    [=] dimension
    : dimension
tex : \pagestretch
    [=] dimension
    : dimension
tex : \pagetotal
    [=] dimension
    : dimension
luametateX : \pagevsize
    [=] dimension
    : dimension
luametateX : \splitlastdepth
    [=] dimension
    : dimension
luametateX : \splitlastheight
    [=] dimension
    : dimension
luametateX : \splitlastshrink
    [=] dimension
    : dimension
luametateX : \splitlaststretch
    [=] dimension
    : dimension

```

## 6.4.77 parameter

```

luatex : \alignmark
luametateX : \parametermark

```

## 6.4.78 penalty

```

luametateX : \hpenalty
    integer

```

**tex** : **\penalty**  
*integer*  
**luametateX** : **\vpenalty**  
*integer*

## 6.4.79 prefix

**luametateX** : **\aliased**  
**luametateX** : **\constant**  
**luametateX** : **\constrained**  
**luametateX** : **\deferred**  
**luametateX** : **\enforced**  
**luametateX** : **\frozen**  
**tex** : **\global**  
**luatex** : **\immediate**  
**luametateX** : **\immutable**  
**luametateX** : **\inherited**  
**luametateX** : **\instance**  
**tex** : **\long**  
**luametateX** : **\mutable**  
**luametateX** : **\noaligned**  
**tex** : **\outer**  
**luametateX** : **\overloaded**  
**luametateX** : **\permanent**  
**etex** : **\protected**  
**luametateX** : **\retained**  
**luametateX** : **\semiprotected**  
**luametateX** : **\tolerant**  
**luatex** : **\untraced**

## 6.4.80 register

**luatex** : **\attribute**  
 ( index | box ) [=] *integer*  
 > ( index | box ) : *integer*  
**tex** : **\count**  
 see \attribute  
**tex** : **\dimen**  
 ( index | box ) [=] *dimension*  
 > ( index | box ) : *dimension*  
**luametateX** : **\float**  
 ( index | box ) [=] *float*  
 > ( index | box ) : *float*  
**tex** : **\muskip**  
 ( index | box ) [=] *muglue*  
 > ( index | box ) : *muglue*  
**tex** : **\skip**  
 ( index | box ) [=] *glue*

> ( index | box ) : *glue*  
**tex** : **\toks**  
 ( index | box ) [=] { *tokens* }  
 > ( index | box ) : { *tokens* }

## 6.4.81 relax

**luametateX** : **\noarguments**  
**luametateX** : **\norelax**  
**tex** : **\relax**

## 6.4.82 removeitem

**tex** : **\unboundary**  
**tex** : **\unkern**  
**tex** : **\unpenalty**  
**tex** : **\unskip**

## 6.4.83 setbox

**tex** : **\setbox**  
 ( index | box ) [=]

## 6.4.84 setfont

**tex** : **\nullfont**

## 6.4.85 shorthanddef

**luatex** : **\Umathchardef**  
 \cs *integer*  
**luatex** : **\Umathdictdef**  
 \cs *integer integer*  
**luatex** : **\attributedef**  
 \cs *integer*  
**tex** : **\chardef**  
 \cs *integer*  
**tex** : **\countdef**  
 \cs *integer*  
**tex** : **\dimendef**  
 \cs *integer*  
**luametateX** : **\dimensiondef**  
 \cs *integer*  
**luametateX** : **\floatdef**  
 \cs *integer*

```

luametatex : \fontspecdef
    \cs ( font | integer )
luametatex : \gluespecdef
    \cs integer
luametatex : \integerdef
    \cs integer
luatex : \luadef
    \cs integer
tex : \mathchardef
    \cs integer
luametatex : \mugluespecdef
    \cs integer
tex : \muskipdef
    \cs integer
luametatex : \parameterdef
    \cs integer
luametatex : \positdef
    \cs integer
tex : \skipdef
    \cs integer
luametatex : \specificationdef
    \cs tokens\relax
tex : \toksdef
    \cs integer

```

## 6.4.86 someitem

```

tex : \badness
    [=] integer
    : integer
luametatex : \balanceshapebottomspace
    integer [=] dimension
    > integer : dimension
luametatex : \balanceshapetopspace
    integer [=] dimension
    > integer : dimension
luametatex : \balanceshapevsize
    integer [=] dimension
    > integer : dimension
etex : \currentgrouplevel
    [=] integer
    : integer
etex : \currentgrouptype
    [=] integer
    : integer
etex : \currentifbranch
    [=] integer
    : integer

```

```

etex : \currentiflevel
    [=] integer
    : integer
etex : \currentiftype
    [=] integer
    : integer
luametatex : \currentloopiterator
    [=] integer
    : integer
luametatex : \currentloopnesting
    [=] integer
    : integer
luametatex : \currentstacksize
    [=] integer
    : integer
luametatex : \dimexperimental
    ( tokens\relax | { tokens } ) [=]
    dimension
    > ( tokens\relax | { tokens } ) : dimension
etex : \dimexpr
    see \dimexperimental
luametatex : \dimexpression
    see \dimexperimental
luametatex : \floatexpr
    ( tokens\relax | { tokens } ) [=] float
    > ( tokens\relax | { tokens } ) : float
luametatex : \fontcharba
    integer [=] dimension
    > integer : dimension
etex : \fontchardp
    integer [=] dimension
    > integer : dimension
etex : \fontcharht
    integer [=] dimension
    > integer : dimension
etex : \fontcharic
    integer [=] dimension
    > integer : dimension
luametatex : \fontcharta
    integer [=] dimension
    > integer : dimension
etex : \fontcharwd
    integer [=] dimension
    > integer : dimension
luatex : \fontid
    ( font | integer ) [=] integer
    > ( font | integer ) : integer
luametatex : \fontmathcontrol
    see \fontid

```

|  |  |
|--|--|
| <b>luametatex</b> : <b>\fontspecid</b><br>see <b>\fontid</b>   | <b>luametatex</b> : <b>\insertprogress</b><br><i>integer [=] dimension</i><br>> <i>integer : dimension</i> |
| <b>luametatex</b> : <b>\fontspecifiedsize</b><br>see <b>\fontid</b>  | <b>luametatex</b> : <b>\lastarguments</b><br><i>[=] integer</i><br>: <i>integer</i>                        |
| <b>luametatex</b> : <b>\fontspecscale</b><br>see <b>\fontid</b>  | <b>luametatex</b> : <b>\lastatomclass</b><br><i>[=] integer</i><br>: <i>integer</i>                        |
| <b>luametatex</b> : <b>\fontspecslant</b><br>see <b>\fontid</b>  | <b>luametatex</b> : <b>\lastboundary</b><br><i>[=] integer</i><br>: <i>integer</i>                         |
| <b>luametatex</b> : <b>\fontspecweight</b><br>see <b>\fontid</b>   | <b>luametatex</b> : <b>\lastchkdimension</b><br><i>[=] dimension</i><br>: <i>dimension</i>                 |
| <b>luametatex</b> : <b>\fontspecxscale</b><br>see <b>\fontid</b>   | <b>luametatex</b> : <b>\lastchknumber</b><br><i>[=] integer</i><br>: <i>integer</i>                        |
| <b>luametatex</b> : <b>\fontspecyscale</b><br>see <b>\fontid</b>   | <b>tex</b> : <b>\lastkern</b><br><i>[=] dimension</i><br>: <i>dimension</i>                                |
| <b>luametatex</b> : <b>\fonttextcontrol</b><br>see <b>\fontid</b>  | <b>luametatex</b> : <b>\lastleftclass</b><br><i>[=] integer</i><br>: <i>integer</i>                        |
| <b>etex</b> : <b>\glueexpr</b><br><i>(tokens\relax   {tokens}) [=] glue</i><br>> <i>(tokens\relax   {tokens}) : glue</i> | <b>luametatex</b> : <b>\lastlinecount</b><br><i>[=] integer</i><br>: <i>integer</i>                        |
| <b>etex</b> : <b>\glueshrink</b><br><i>glue [=] dimension</i><br>> <i>glue : dimension</i>                               | <b>luametatex</b> : <b>\lastlinewidth</b><br><i>[=] dimension</i><br>: <i>dimension</i>                    |
| <b>etex</b> : <b>\glueshrinkorder</b><br><i>glue [=] dimension</i><br>> <i>glue : dimension</i>                          | <b>luametatex</b> : <b>\lastloopiterator</b><br><i>[=] integer</i><br>: <i>integer</i>                     |
| <b>etex</b> : <b>\gluestretch</b><br><i>glue [=] integer</i><br>> <i>glue : integer</i>                                  | <b>luametatex</b> : <b>\lastnodesubtype</b><br><i>[=] integer</i><br>: <i>integer</i>                      |
| <b>etex</b> : <b>\gluestretchorder</b><br><i>glue [=] integer</i><br>> <i>glue : integer</i>                             | <b>etex</b> : <b>\lastnodetype</b><br><i>[=] integer</i><br>: <i>integer</i>                               |
| <b>etex</b> : <b>\gluetomu</b><br><i>glue [=] glue</i><br>> <i>glue : glue</i>   | <b>luametatex</b> : <b>\lastpageextra</b><br><i>[=] dimension</i><br>: <i>dimension</i>                    |
| <b>luatex</b> : <b>\glyphxscaled</b><br><i>[=] integer</i><br>: <i>integer</i>   | <b>luametatex</b> : <b>\lastparcontext</b><br><i>[=] integer</i><br>: <i>integer</i>                       |
| <b>luatex</b> : <b>\glyphyscaled</b><br><i>[=] integer</i><br>: <i>integer</i>   | <b>luametatex</b> : <b>\lastpartrigger</b><br><i>[=] integer</i><br>: <i>integer</i>                       |
| <b>luatex</b> : <b>\indexofcharacter</b><br><i>integer [=] integer</i><br>> <i>integer : integer</i>                     |  |
| <b>luatex</b> : <b>\indexofregister</b><br><i>integer [=] integer</i><br>> <i>integer : integer</i>                      |  |
| <b>tex</b> : <b>\inputlineno</b><br><i>[=] integer</i><br>: <i>integer</i>   |  |

```

tex : \lastpenalty
    [=] integer
    : integer
luametateX : \lastrightclass
    [=] integer
    : integer
tex : \lastskip
    [=] glue
    : glue
luatex : \leftmarginkern
    [=] dimension
    : dimension
luametateX : \luametateXmajorversion
    [=] integer
    : integer
luametateX : \luametateXminorversion
    [=] integer
    : integer
luametateX : \luametateXrelease
    [=] integer
    : integer
luatex : \luatexrevision
    [=] integer
    : integer
luatex : \luatexversion
    [=] integer
    : integer
luametateX : \mathatomglue
    [=] glue
    : glue
luametateX : \mathcharclass
    integer [=] integer
    > integer : integer
luametateX : \mathcharfam
    integer [=] integer
    > integer : integer
luametateX : \mathcharslot
    integer [=] integer
    > integer : integer
luametateX : \mathmainstyle
    [=] integer
    : integer
luametateX : \mathparentstyle
    [=] integer
    : integer
luametateX : \mathscale
    [=] integer
    : integer
luametateX : \mathstackstyle
    [=] integer
    : integer
luatex : \mathstyle
    [=] integer
    : integer
luametateX : \mathstylefontid
    [=] integer
    : integer
etex : \muexpr
    (tokens\relax | {tokens}) [=] muglue
    > (tokens\relax | {tokens}) : muglue
etex : \mutoglue
    muglue [=] glue
    > muglue : glue
luametateX : \nestedloopiterator
    [=] integer
    : integer
luametateX : \numericsscale
    (integer | float) [=] integer
    > (integer | float) : integer
luametateX : \numericsscaled
    see \numericsscale
luametateX : \numexperimental
    (tokens\relax | {tokens}) [=] integer
    > (tokens\relax | {tokens}) : integer
etex : \numexpr
    see \numexperimental
luametateX : \numexpression
    see \numexperimental
luametateX : \overshoot
    [=] dimension
    : dimension
luametateX : \parametercount
    [=] integer
    : integer
luametateX : \parameterindex
    [=] integer
    : integer
etex : \parshapedimen
    integer [=] dimension
    > integer : dimension
etex : \parshapeindent
    integer [=] dimension
    > integer : dimension
etex : \parshapelength
    [=] dimension
    : dimension

```

**luametateX** : **\parshapewidth**  
     [ = ] *dimension*  
     : *dimension*

**luametateX** : **\previousloopiterator**  
     [ = ] *integer*  
     : *integer*

**luatex** : **\rightmarginkern**  
     [ = ] *dimension*  
     : *dimension*

**luametateX** : **\scaledemwidth**  
     ( *font* | *integer* ) [ = ] *dimension*  
     > ( *font* | *integer* ) : *dimension*

**luametateX** : **\scaledexheight**  
     see **\scaledemwidth**

**luametateX** : **\scaledextraspacer**  
     see **\scaledemwidth**

**luametateX** : **\scaledfontcharba**  
     *integer* [ = ] *dimension*  
     > *integer* : *dimension*

**luametateX** : **\scaledfontchardp**  
     *integer* [ = ] *dimension*  
     > *integer* : *dimension*

**luametateX** : **\scaledfontcharht**  
     *integer* [ = ] *dimension*  
     > *integer* : *dimension*

**luametateX** : **\scaledfontcharic**  
     *integer* [ = ] *dimension*  
     > *integer* : *dimension*

**luametateX** : **\scaledfontcharta**  
     *integer* [ = ] *dimension*  
     > *integer* : *dimension*

**luametateX** : **\scaledfontcharwd**  
     *integer* [ = ] *dimension*  
     > *integer* : *dimension*

**luametateX** : **\scaledinterwordshrink**  
     see **\scaledemwidth**

**luametateX** : **\scaledinterwordspace**  
     see **\scaledemwidth**

**luametateX** : **\scaledinterwordstretch**  
     see **\scaledemwidth**

**luametateX** : **\scaledmathaxis**  
     *mathstyle* [ = ] *dimension*  
     > *mathstyle* : *dimension*

**luametateX** : **\scaledmathemwidth**  
     *mathstyle* [ = ] *dimension*  
     > *mathstyle* : *dimension*

**luametateX** : **\scaledmathexheight**  
     *mathstyle* [ = ] *dimension*  
     > *mathstyle* : *dimension*

**luametateX** : **\scaledslantperpoint**  
     see **\scaledemwidth**

**luametateX** : **\specificationcount**  
     TODO

**luametateX** : **\specificationfirst**  
     TODO

**luametateX** : **\specificationoptions**  
     TODO

**luametateX** : **\specificationsecond**  
     TODO

## 6.4.87 specification

**luametateX** : **\adjacentdemerits**  
     [ options ] *integer* n \* ( *integer* )  
     : *integer*

**luametateX** : **\balancefinalpenalties**  
     see **\adjacentdemerits**

**luametateX** : **\balancepasses**  
     [ options ] n \* ( [ next ] [ quit ]  
     [ adjdemerits *integer* ] [ classes  
     *integer* ] [ demerits *integer* ]  
     [ emergencyfactor *integer* ]  
     [ emergencypercentage *dimension* ]  
     [ emergencystretch *dimension* ]  
     [ fitnessclasses <fitnessclasses> ]  
     [ identifier *integer* ]  
     [ ifemergencystretch *integer* ]  
     [ iflooseness *integer* ] [ looseness  
     *integer* ] [ threshold *dimension* ]  
     [ tolerance *integer* ] [ pagebreakchecks  
     *integer* ] [ pagepenalty *integer* ] )  
     : *integer*

**luametateX** : **\balanceshape**  
     [ options ] n \* ( [ next ] [ index  
     *integer* ] [ identifier *integer* ]  
     [ height *dimension* ] [ top glue ]  
     [ bottom glue ] [ options *integer* ] )  
     : *integer*

**luametateX** : **\brokenpenalties**  
     see **\adjacentdemerits**

**etex** : **\clubpenalties**  
     see **\adjacentdemerits**

**etex** : **\displaywidowpenalties**  
     see **\adjacentdemerits**

**luametateX** : **\fitnessclasses**  
     see **\adjacentdemerits**

**etex** : **\interlinepenalties**  
     see **\adjacentdemerits**

**luametatex** : **\mathbackwardpenalties**  
 see **\adjacentdemerits**

**luametatex** : **\mathforwardpenalties**  
 see **\adjacentdemerits**

**luametatex** : **\orphanlinefactors**  
 see **\adjacentdemerits**

**luametatex** : **\orphanpenalties**  
 see **\adjacentdemerits**

**luametatex** : **\parpasses**  
 [ options ] n \* ( [ next ] [ quit ] [ skip ]  
 [ adjdemerits *integer* ]  
 [ adjacentdemerits  
 <adjacentdemerits> ] [ adjustspacing  
*integer* ] [ adjustspacingshrink  
*integer* ] [ adjustspacingstep *integer* ]  
 [ adjustspacingstretch *integer* ]  
 [ callback *integer* ] [ classes *integer* ]  
 [ demerits *integer* ]  
 [ doubleadjdemerits *integer* ]  
 [ doublehyphendemerits *integer* ]  
 [ emergencyfactor *integer* ]  
 [ emergencyleftextra *integer* ]  
 [ emergencypercentage *dimension* ]  
 [ emergencyrightextra *integer* ]  
 [ emergencystretch *dimension* ]  
 [ emergencywidthextra *integer* ]  
 [ extrahyphenpenalty *integer* ]  
 [ finalhyphendemerits *integer* ]  
 [ fitnessclasses <fitnessclasses> ]  
 [ hyphenation *integer* ] [ identifier  
*integer* ] [ ifadjustspacing *integer* ]  
 [ ifemergencystretch *integer* ] [ ifglue  
*integer* ] [ iflooseness *integer* ]  
 [ ifmath *integer* ] [ iftext *integer* ]  
 [ lefttwindemerits *integer* ]  
 [ linebreakchecks *integer* ]  
 [ linebreakcriterium *integer* ]  
 [ linebreakoptional *integer* ]  
 [ linepenalty *integer* ] [ looseness  
*integer* ] [ mathpenaltyfactor *integer* ]  
 [ orphanpenalties ] [ toddlerpenalties  
 <toddlerpenalties> ]  
 [ righttwindemerits *integer* ]  
 [ threshold *dimension* ] [ tolerance  
*integer* ] [ unlessmath *integer* ] )  
 : *integer*

**luametatex** : **\parpassesexception**  
 see **\type{\parpasses}**  
 : *integer*

**tex** : **\parshape**  
 [ options ] *integer* n \* ( *dimension*  
*dimension* )  
 : *integer*

**luametatex** : **\toddlerpenalties**  
 see **\adjacentdemerits**

**etex** : **\widowpenalties**  
 see **\adjacentdemerits**

## 6.4.88 the

**etex** : **\detokenize**  
 { *tokens* }

**luametatex** : **\expandeddetokenize**  
 { *tokens* }

**luametatex** : **\notexpanded**  
 { *tokens* }

**luametatex** : **\protecteddetokenize**  
 { *tokens* }

**luametatex** : **\protectedexpandeddetokenize**  
 { *tokens* }

**tex** : **\the**  
*dimension*

**luametatex** : **\thewithoutunit**  
*quantity*

**etex** : **\unexpanded**  
 { *tokens* }

## 6.4.89 unhbox

**tex** : **\unhbox**  
*integer*

**tex** : **\unhcopy**  
*integer*

**luametatex** : **\unhpack**  
*integer*

## 6.4.90 unvbox

**luametatex** : **\copysplitdiscards**

**luametatex** : **\insertunbox**  
*integer*

**luametatex** : **\insertuncopy**  
*integer*

**etex** : **\pagediscards**

**etex** : **\splitdiscards**

**tex** : **\unvbox**  
*integer*

**tex** : `\unvcopy`  
*integer*  
**luametateX** : `\unvpack`  
*integer*

### 6.4.91 vadjust

**tex** : `\vadjust`  
 [ *pre* ] [ *post* ] [ *baseline* ] [ *before* ]  
 [ *index integer* ] [ *after* ] [ *attr*  
*integer integer* ] [ *depth*  
 ( *after* | *before* | *check* | *last* ) ]  
 { *tokens* }

### 6.4.92 valign

**tex** : `\valign`  
 [ *attr integer integer* ] [ *callback*  
*integer* ] [ *callbacks integer* ]  
 [ *discard* ] [ *noskips* ] [ *nolastskip* ]  
 [ *reverse* ] [ *to dimension* ] [ *spread*  
*dimension* ] { *tokens* }

### 6.4.93 vcenter

**tex** : `\vcenter`  
 [ *target integer* ] [ *to dimension* ]  
 [ *adapt* ] [ *attr integer integer* ]  
 [ *anchor integer* ] [ *axis integer* ]  
 [ *shift dimension* ] [ *spread dimension* ]  
 [ *source integer* ] [ *direction integer* ]  
 [ *delay* ] [ *orientation integer* ]  
 [ *xoffset dimension* ] [ *xmove*  
*dimension* ] [ *yoffset dimension* ]  
 [ *ymove dimension* ] [ *reverse* ] [ *retain* ]  
 [ *container* ] [ *mathtext* ]  
 [ *keepspacing* ] [ *class integer* ] [ *swap* ]  
 { *tokens* }

### 6.4.94 vmove

**tex** : `\lower`  
*dimension box*  
**tex** : `\raise`  
*dimension box*

## 6.4.95 vrule

**luatex** : `\novrule`  
 [ *attr integer [=] integer* ] [ *width*  
*dimension* ] [ *height dimension* ] [ *depth*  
*dimension* ] [ *pair dimension*  
*dimension* ] [ *xoffset dimension* ]  
 [ *yoffset dimension* ] [ *running* ]  
 [ *discardable* ] [ *keepspacing* ]  
 [ *resetspacing* ] [ *left dimension* ]  
 [ *right dimension* ] [ *top dimension* ]  
 [ *bottom dimension* ] [ *on dimension* ]  
 [ *off dimension* ]

**luametateX** : `\srule`  
 [ *attr integer [=] integer* ] [ *width*  
*dimension* ] [ *height dimension* ] [ *depth*  
*dimension* ] [ *pair dimension*  
*dimension* ] [ *xoffset dimension* ]  
 [ *yoffset dimension* ] [ *running* ]  
 [ *discardable* ] [ *keepspacing* ]  
 [ *resetspacing* ] [ *font integer* ] [ *fam*  
*integer* ] [ *char integer* ]

**luametateX** : `\virtualvrule`  
 see `\novrule`

**tex** : `\vrule`  
 see `\novrule`

### 6.4.96 vskip

**tex** : `\vfil`  
**tex** : `\vfill`  
**tex** : `\vfildneg`  
**tex** : `\vskip`  
*dimension* [ *plus*  
 ( *dimension* | *fi* [ *n\*l* ] ) ] [ *minus*  
 ( *dimension* | *fi* [ *n\*l* ] ) ]  
**tex** : `\vss`

### 6.4.97 xray

**tex** : `\show`  
*token*  
**tex** : `\showbox`  
 ( *index* | *box* )  
**luametateX** : `\showcodestack`  
**etex** : `\showgroups`  
**etex** : `\showifs`  
**tex** : `\showlists`

```
luametatex : \showstack
tex : \showthe
      quantity
etex : \showtokens
      {tokens}
```

## **6.5 To be checked primitives (new)**

## 6.6 To be checked primitives (math)

Many primitives starting with Umath are math parameters that are discussed elsewhere, if at all.

## **6.7 To be checked primitives (old)**

## 6.8 Indexed primitives

|                               |                                     |
|-------------------------------|-------------------------------------|
| -                             | Umathextrasupprespace               |
| /                             | Umathextrasupshift                  |
| <space>                       | Umathextrasupspace                  |
| Uabove                        | Umathflattenedaccentbasedepth       |
| Uabovewithdelims              | Umathflattenedaccentbaseheight      |
| Uatop                         | Umathflattenedaccentbottomshiftdown |
| Uatopwithdelims               | Umathflattenedaccenttopshiftup      |
| Udelcode                      | Umathfractiondelsize                |
| Udelimited                    | Umathfractiondenomdown              |
| Udelimiter                    | Umathfractiondenomvgap              |
| Udelimiterover                | Umathfractionnumup                  |
| Udelimiterunder               | Umathfractionnumvgap                |
| Uhextensible                  | Umathfractionrule                   |
| Uleft                         | Umathfractionvariant                |
| Umathaccent                   | Umathhextensiblevariant             |
| Umathaccentbasedepth          | Umathlimitabovebgap                 |
| Umathaccentbaseheight         | Umathlimitabovekern                 |
| Umathaccentbottomovershoot    | Umathlimitabovevgap                 |
| Umathaccentbottomshiftdown    | Umathlimitbelowbgap                 |
| Umathaccenttextendmargin      | Umathlimitbelowkern                 |
| Umathaccentsuperscriptdrop    | Umathlimitbelowvgap                 |
| Umathaccentsuperscriptpercent | Umathlimits                         |
| Umathaccenttopovershoot       | Umathnoaxis                         |
| Umathaccenttopshiftup         | Umathnolimits                       |
| Umathaccentvariant            | Umathnolimitsubfactor               |
| Umathadapttleft               | Umathnolimitsupfactor               |
| Umathadapttright              | Umathnumeratorvariant               |
| Umathaxis                     | Umathopenupdepth                    |
| Umathbottomaccentvariant      | Umathopenupheight                   |
| Umathchar                     | Umathoperatorsize                   |
| Umathchardef                  | Umathoverbarkern                    |
| Umathcode                     | Umathoverbarrule                    |
| Umathconnectoroverlapmin      | Umathoverbarvgap                    |
| Umathdegreevariant            | Umathoverdelimiterbgap              |
| Umathdelimiterextendmargin    | Umathoverdelimitervariant           |
| Umathdelimiterovervariant     | Umathoverdelimitervgap              |
| Umathdelimiterpercent         | Umathoverlayaccentvariant           |
| Umathdelimitershortfall       | Umathoverlinevariant                |
| Umathdelimiterundervariant    | Umathphantom                        |
| Umathdenominatorvariant       | Umathprimeraise                     |
| Umathdictdef                  | Umathprimeraisecomposed             |
| Umathexheight                 | Umathprimeshiftdrop                 |
| Umathextrasubpreshift         | Umathprimeshiftup                   |
| Umathextrasubprespace         | Umathprimespaceafter                |
| Umathextrasubshift            | Umathprimevariant                   |
| Umathextrasubspace            | Umathquad                           |
| Umathextrasupprespace         | Umathradicaldegreeafter             |

|                                |                                       |
|--------------------------------|---------------------------------------|
| Umathradicaldegreebefore       | Uover                                 |
| Umathradicaldegreeraise        | Uoverdelimiter                        |
| Umathradicalextensibleafter    | Uoverwithdelims                       |
| Umathradicalextensiblebefore   | Uradical                              |
| Umathradicalkern               | Uright                                |
| Umathradicalrule               | Uroot                                 |
| Umathradicalvariant            | Urooted                               |
| Umathradicalvgap               | Uskewed                               |
| Umathruledepth                 | Uskewedwithdelims                     |
| Umathruleheight                | Ustartdisplaymath                     |
| Umathskeweddelimiter tolerance | Ustartmath                            |
| Umathskewedfractionhgap        | Ustartmathmode                        |
| Umathskewedfractionvgap        | Ustopdisplaymath                      |
| Umathsource                    | Ustopmath                             |
| Umathspaceafterscript          | Ustopmathmode                         |
| Umathspacebeforescript         | Ustretched                            |
| Umathspacebetween script       | Ustretchedwithdelims                  |
| Umathstackdenomdown            | Uunderdelimiter                       |
| Umathstacknumup                | Uvextensible                          |
| Umathstackvariant              | above                                 |
| Umathstackvgap                 | abovedisplayshortskip                 |
| Umathsubscriptsnap             | abovedisplayskip                      |
| Umathsubscriptvariant          | abovewithdelims                       |
| Umathsubshiftdown              | accent                                |
| Umathsubshiftdrop              | <a href="#">additionalpageskip</a>    |
| Umathsubsupshiftdown           | <a href="#">adjacentdemerits</a>      |
| Umathsubsupvgap                | adjdemerits                           |
| Umathsubtopmax                 | <a href="#">adjustspacing</a>         |
| Umathsupbottommin              | <a href="#">adjustspacingshrink</a>   |
| Umathsupscriptsnap             | <a href="#">adjustspacingstep</a>     |
| Umathsupscriptvariant          | <a href="#">adjustspacingstretch</a>  |
| Umathsupshiftdrop              | advance                               |
| Umathsupshiftup                | <a href="#">advanceby</a>             |
| Umathsupsubbottommax           | <a href="#">afterassigned</a>         |
| Umathtopaccentvariant          | afterassignment                       |
| Umathunderbarkern              | aftergroup                            |
| Umathunderbarrule              | <a href="#">aftergrouped</a>          |
| Umathunderbarvgap              | <a href="#">aliased</a>               |
| Umathunderdelimiterbgap        | <a href="#">aligncontent</a>          |
| Umathunderdelimitervariant     | <a href="#">alignmark</a>             |
| Umathunderdelimitervgap        | <a href="#">alignmentcellsource</a>   |
| Umathunderlinevariant          | <a href="#">alignmentwrapsource</a>   |
| Umathuseaxis                   | <a href="#">aligntab</a>              |
| Umathvextensiblevariant        | <a href="#">allcrampedstyles</a>      |
| Umathvoid                      | <a href="#">alldisplaystyles</a>      |
| Umathxscale                    | <a href="#">allmainstyles</a>         |
| Umathyscale                    | <a href="#">allmathstyles</a>         |
| Umiddle                        | <a href="#">allscriptscriptstyles</a> |
| Uoperator                      | <a href="#">allscriptstyles</a>       |

|                         |                  |
|-------------------------|------------------|
| allsplitstyles          | belowdisplayskip |
| alltextstyles           | binoppenalty     |
| alluncrampedstyles      | botmark          |
| allunsplitstyles        | botmarks         |
| amcode                  | bottomskip       |
| associateunit           | boundary         |
| atendoffile             | box              |
| atendoffiled            | boxadapt         |
| atendofgroup            | boxanchor        |
| atendofgrouped          | boxanchors       |
| atop                    | boxattribute     |
| atopwithdelims          | boxdirection     |
| attribute               | boxfinalize      |
| attributeboundary       | boxfreeze        |
| attributedef            | boxgeometry      |
| automaticdiscretionary  | boxinserts       |
| automatichyphenpenalty  | boxlimit         |
| automigrationmode       | boxlimitate      |
| autoparagraphmode       | boxlimitmode     |
| badness                 | boxmaxdepth      |
| balanceadjdemerits      | boxmigrate       |
| balancebottomskip       | boxorientation   |
| balanceboundary         | boxrepack        |
| balancebreakpasses      | boxshift         |
| balancechecks           | boxshrink        |
| balanceemergencyshrink  | boxsource        |
| balanceemergencystretch | boxstretch       |
| balancefinalpenalties   | boxsubtype       |
| balancelineheight       | boxtarget        |
| balancelooseness        | boxtotal         |
| balancepasses           | boxvadjust       |
| balancepenalty          | boxxmove         |
| balanceshape            | boxxoffset       |
| balanceshapebottomspace | boxymove         |
| balanceshapetopspace    | boxyoffset       |
| balanceshapevsize       | brokenpenalties  |
| balancetolerance        | brokenpenalty    |
| balancetopskip          | catcode          |
| balancevsize            | catcodetable     |
| baselineskip            | cccode           |
| batchmode               | cdef             |
| begincsname             | cdefcsname       |
| begingroup              | cf               |
| beginlocalcontrol       | cfcode           |
| beginmathgroup          | char             |
| beginmlv                | chardef          |
| beginmvl                | cleaders         |
| beginsimplegroup        | clearmarks       |
| belowdisplayshortskip   | clubpenalties    |

|                          |                       |
|--------------------------|-----------------------|
| clubpenalty              | dimexperimental       |
| constant                 | dimexpr               |
| constrained              | dimexpression         |
| copy                     | directlua             |
| copymathatomrule         | discretionary         |
| copymathparent           | discretionaryoptions  |
| copymathspacing          | displayindent         |
| copysplitdiscards        | displaylimits         |
| correctionsskip          | displayskipmode       |
| count                    | displaystyle          |
| countdef                 | displaywidowpenalties |
| cr                       | displaywidowpenalty   |
| crampeddisplaystyle      | displaywidth          |
| crampedscriptscriptstyle | divide                |
| crampedscriptstyle       | divideby              |
| crampedtextstyle         | doublehyphendemerits  |
| crcr                     | doublepenaltymode     |
| csactive                 | dp                    |
| csname                   | dpack                 |
| csnamestring             | dsplit                |
| csstring                 | dump                  |
| currentgrouplevel        | edef                  |
| currentgroupstype        | edefcsame             |
| currentifbranch          | edefcsname            |
| currentiflevel           | edivide               |
| currentifttype           | edivideby             |
| currentloopiterator      | efcode                |
| currentloopnesting       | else                  |
| currentlysetmathstyle    | emergencyextrastretch |
| currentmarks             | emergencyleftskip     |
| currentstacksize         | emergencyrightskip    |
| day                      | emergencystretch      |
| dbox                     | emptyparagraphmode    |
| deadcycles               | end                   |
| def                      | endcsname             |
| defaultthyphenchar       | endgroup              |
| defaultskewchar          | endinput              |
| defcsname                | endlinechar           |
| deferred                 | endlocalcontrol       |
| delcode                  | endmathgroup          |
| delimiter                | endmvl                |
| delimiterfactor          | endsimplegroup        |
| delimitershortfall       | enforced              |
| detokened                | eofinput              |
| detokenize               | eqno                  |
| detokenized              | errhelp               |
| dimen                    | errmessage            |
| dimendef                 | errorcontextlines     |
| dimensiondef             | errorstopmode         |

|                          |                       |
|--------------------------|-----------------------|
| escapechar               | float                 |
| etexexprmode             | floatdef              |
| etoks                    | floatexpr             |
| etoksapp                 | floatingpenalty       |
| etokspre                 | flushmarks            |
| eufactor                 | flushmvl              |
| everybeforepar           | font                  |
| everycr                  | fontcharba            |
| everydisplay             | fontchardp            |
| everyeof                 | fontcharht            |
| everyhbox                | fontcharic            |
| everyjob                 | fontcharta            |
| everymath                | fontcharwd            |
| everymathatom            | fontdimen             |
| everypar                 | fontid                |
| everyparbegin            | fontidentifier        |
| everyparend              | fontmathcontrol       |
| everytab                 | fontname              |
| everyvbox                | fontspecdef           |
| exapostrophechar         | fontspecid            |
| exceptionpenalty         | fontspecifiedname     |
| exhyphenchar             | fontspecifiedsize     |
| exhyphenpenalty          | fontspecscale         |
| expand                   | fontspecslant         |
| expandactive             | fontspecweight        |
| expandafter              | fontspecxscale        |
| expandafterpars          | fontspecyscale        |
| expandafterspaces        | fonttextcontrol       |
| expandcstoken            | forcedleftcorrection  |
| expanded                 | forcedrightcorrection |
| expandedafter            | formatname            |
| expandeddetokenize       | frozen                |
| expandedendless          | futurecsname          |
| expandedloop             | futuredef             |
| expandedrepeat           | futureexpand          |
| expandparameter          | futureexpandis        |
| expandtoken              | futureexpandisap      |
| expandtoks               | futurelet             |
| explicitdiscretionary    | gdef                  |
| explicithyphenpenalty    | gdefcsname            |
| explicititaliccorrection | givenmathstyle        |
| explicitSPACE            | gleaders              |
| fam                      | glet                  |
| fi                       | gletcsname            |
| finalhyphendemerits      | glettonothing         |
| firstmark                | global                |
| firstmarks               | globaldefs            |
| firstvalidlanguage       | glue                  |
| fitnessclasses           | glueexpr              |

|                        |                 |
|------------------------|-----------------|
| glueshrink             | hyphenation     |
| glueshrinkorder        | hyphenationmin  |
| gluespecdef            | hyphenationmode |
| gluestretch            | hyphenchar      |
| gluestretchorder       | hyphenpenalty   |
| gluetomu               | if              |
| glyph                  | ifabsdim        |
| glyphdatafield         | ifabsfloat      |
| glyphoptions           | ifabsnum        |
| glyphscale             | ifarguments     |
| glyphscriptfield       | ifboolean       |
| glyphscriptscale       | ifcase          |
| glyphscriptscriptscale | ifcat           |
| glyphslant             | ifchkdim        |
| glyphstatefield        | ifchkdimension  |
| glyphtextscale         | ifchkdimexpr    |
| glyphweight            | ifchknum        |
| glyphxoffset           | ifchknumber     |
| glyphxscale            | ifchknumexpr    |
| glyphxscaled           | ifcmpdim        |
| glyphyoffset           | ifcmpnum        |
| glyphyscale            | ifcondition     |
| glyphyscaled           | ifcramped       |
| gtoksapp               | ifcsname        |
| gtokspre               | ifcstok         |
| halign                 | ifdefined       |
| hangafter              | ifdim           |
| hangindent             | ifdimexpression |
| hbadness               | ifdimval        |
| hbadnessmode           | ifempty         |
| hbox                   | iffalse         |
| hccode                 | ifflags         |
| hfil                   | iffloat         |
| hfill                  | iffontchar      |
| hfilneg                | ifhaschar       |
| hfuzz                  | ifhastok        |
| hj                     | ifhastoks       |
| hjcode                 | ifhasxtoks      |
| hkern                  | ifhbox          |
| hmcode                 | ifhmode         |
| holdinginserts         | iffinalignment  |
| holdingmigrations      | ifincsname      |
| hpack                  | ifinner         |
| hpenalty               | ifinsert        |
| hrule                  | ifintervaldim   |
| hsize                  | ifintervalfloat |
| hskip                  | ifintervalnum   |
| hss                    | iflastnamedcs   |
| ht                     | iflist          |

|                       |                    |
|-----------------------|--------------------|
| ifmathparameter       | insertheight       |
| ifmathstyle           | insertheights      |
| ifmmode               | insertlimit        |
| ifnum                 | insertlinedepth    |
| ifnumexpression       | insertlineheight   |
| ifnumval              | insertmaxdepth     |
| ifodd                 | insertmode         |
| ifparameter           | insertmultiplier   |
| ifparameters          | insertpenalties    |
| ifrelax               | insertpenalty      |
| iftok                 | insertprogress     |
| iftrue                | insertshrink       |
| ifvbox                | insertstorage      |
| ifvmode               | insertstoring      |
| ifvoid                | insertstretch      |
| ifx                   | insertunbox        |
| ifzerodim             | insertuncopy       |
| ifzerofloat           | insertwidth        |
| ifzeronum             | instance           |
| ignorearguments       | integerdef         |
| ignoredepthcriterion  | interactionmode    |
| ignorenestedupto      | interlinepenalties |
| ignorepars            | interlinepenalty   |
| ignorereset           | jobname            |
| ignorespaces          | kern               |
| ignoretokens          | language           |
| ignoreupto            | lastarguments      |
| immediate             | lastatomclass      |
| immutable             | lastboundary       |
| indent                | lastbox            |
| indentskip            | lastchkdimension   |
| indexedsubprescript   | lastchknumber      |
| indexedsubscript      | lastkern           |
| indexedsuperprescript | lastleftclass      |
| indexedsuperscript    | lastlinecount      |
| indexofcharacter      | lastlinefit        |
| indexofregister       | lastlinewidth      |
| inherited             | lastloopiterator   |
| initcatcodetable      | lastnamedcs        |
| initialpageskip       | lastnodesubtype    |
| initialtopskip        | lastnodetype       |
| input                 | lastpageextra      |
| inputlineno           | lastparcontext     |
| insert                | lastpartrigger     |
| insertbox             | lastpenalty        |
| insertcopy            | lastrightclass     |
| insertdepth           | lastskip           |
| insertdirection       | lccode             |
| insertdistance        | leaders            |

|                        |                          |
|------------------------|--------------------------|
| left                   | luabytecodecall          |
| lefthangskip           | luacopyinputnodes        |
| lefthyphenmin          | luadef                   |
| leftmarginkern         | luaescapestring          |
| leftskip               | luafunction              |
| lefttwindemerits       | luafunctioncall          |
| legno                  | luametatexmajorversion   |
| let                    | luametatexminorversion   |
| letcharcode            | luametatexrelease        |
| letcsname              | luatexbanner             |
| letfrozen              | luatexrevision           |
| letmathatomrule        | luatexversion            |
| letmathparent          | mark                     |
| letmathspacing         | marks                    |
| letprotected           | mathaccent               |
| lettolastnamedcs       | mathatom                 |
| lettonothing           | mathatomglue             |
| limits                 | mathatomskip             |
| linebreakchecks        | mathbackwardpenalties    |
| linebreakoptional      | mathbeginclass           |
| linebreakpasses        | mathbin                  |
| linedirection          | mathboundary             |
| linepenalties          | mathchar                 |
| linepenalty            | mathcharclass            |
| lineskip               | mathchardef              |
| lineskiplimit          | mathcharfam              |
| localbreakpar          | mathcharslot             |
| localbrokenpenalty     | mathcheckfencesmode      |
| localcontrol           | mathchoice               |
| localcontrolled        | mathclass                |
| localcontrolledendless | mathclose                |
| localcontrolledloop    | mathcode                 |
| localcontrolledrepeat  | mathdictgroup            |
| localinterlinepenalty  | mathdictionary           |
| lcalleftbox            | mathdictproperties       |
| lcalleftboxbox         | mathdirection            |
| lcalmiddlebox          | mathdiscretionary        |
| lcalmiddleboxbox       | mathdisplaymode          |
| lcalpretolerance       | mathdisplaypenaltyfactor |
| lcalrightbox           | mathdisplayskipmode      |
| lcalrightboxbox        | mathdoublescriptmode     |
| lcaltolerance          | mathendclass             |
| long                   | matheqnogapstep          |
| looseness              | mathfontcontrol          |
| lower                  | mathforwardpenalties     |
| lowercase              | mathgluemode             |
| lpcode                 | mathgroupingmode         |
| luaboundary            | mathinlinepenaltyfactor  |
| luabytecode            | mathinner                |

|                   |                    |
|-------------------|--------------------|
| mathleftclass     | muskipdef          |
| mathlimitsmode    | mutable            |
| mathmainstyle     | mutoglua           |
| mathop            | mvcurrentlyactive  |
| mathopen          | nestedloopiterator |
| mathoptions       | newlinechar        |
| mathord           | noalign            |
| mathparentstyle   | noaligned          |
| mathpenaltiesmode | noarguments        |
| mathpretolerance  | noatomruling       |
| mathpunct         | noboundary         |
| mathrel           | noexpand           |
| mathrightclass    | nohrule            |
| mathrulesfam      | noindent           |
| mathrulesmode     | nolimits           |
| mathscale         | nomathchar         |
| mathscriptsmode   | nonscript          |
| mathslackmode     | nonstopmode        |
| mathspacingmode   | nooutputboxerror   |
| mathstack         | norelax            |
| mathstackstyle    | normalizelinemode  |
| mathstyle         | normalizeparamode  |
| mathstylefontid   | normalunexpanded   |
| mathsurround      | noscript           |
| mathsurroundmode  | nospaces           |
| mathsurroundskip  | nosubprescript     |
| maththreshold     | nosubscript        |
| mathtolerance     | nosuperprescript   |
| maxdeadcycles     | nosuperscript      |
| maxdepth          | notexpanded        |
| meaning           | novrule            |
| meaningasis       | nulldelimiterspace |
| meaningful        | nullfont           |
| meaningfull       | number             |
| meaningles        | numericsscale      |
| meaningless       | numericsscaled     |
| medmuskip         | numexperimental    |
| message           | numexpr            |
| middle            | numexpression      |
| mkern             | omit               |
| month             | open               |
| moveleft          | optionalboundary   |
| moveright         | options 4          |
| mskip             | or                 |
| muexpr            | orelse             |
| mugluespecdef     | orphanlinefactors  |
| multiply          | orphanpenalties    |
| multiplyby        | orunless           |
| muskip            | outer              |

|                      |                             |
|----------------------|-----------------------------|
| output               | parshape                    |
| outputbox            | parshapedimen               |
| outputpenalty        | parshapeindent              |
| over                 | parshapelength              |
| overfullrule         | parshapewidth               |
| overline             | parskip                     |
| overloaded           | patterns                    |
| overloadmode         | pausing                     |
| overshoot            | penalty                     |
| overwithdelims       | permanent                   |
| pageboundary         | pettymuskip                 |
| pagedepth            | positdef                    |
| pagediscards         | postdisplaypenalty          |
| pageexcess           | postexhyphenchar            |
| pageextragoal        | posthyphenchar              |
| pagefilllstretch     | postinlinepenalty           |
| pagefillstretch      | postshortinlinepenalty      |
| pagefilstretch       | prebinoppenalty             |
| pagefistretch        | predisplaydirection         |
| pagegoal             | predisplaygapfactor         |
| pagelastdepth        | predisplaypenalty           |
| pagelastfilllstretch | preplaysize                 |
| pagelastfillstretch  | preexhyphenchar             |
| pagelastfilstretch   | prehyphenchar               |
| pagelastfistretch    | preinlinepenalty            |
| pagelastheight       | prerelpenalty               |
| pagelastshrink       | preshortinlinepenalty       |
| pagelaststretch      | presuperscript              |
| pageshrink           | pretolerance                |
| pagestretch          | prevdepth                   |
| pagetotal            | prevgraf                    |
| pagevsize            | previousloopiterator        |
| par                  | primescript                 |
| parametercount       | protected                   |
| parameterdef         | protecteddetokenize         |
| parameterindex       | protectedexpandeddetokenize |
| parametermark        | protrudechars               |
| parametermode        | protrusionboundary          |
| parattribute         | pxdimen                     |
| pardirection         | quitloop                    |
| parfillleftskip      | quitloopnow                 |
| parfillrightskip     | quitvmode                   |
| parfillskip          | radical                     |
| parindent            | raise                       |
| parinitleftskip      | rdivide                     |
| parinitrightskip     | rdivideby                   |
| paroptions           | realign                     |
| parpasses            | relax                       |
| parpassesexception   | relpenalty                  |

[resetlocalboxes](#)  
[resetmathspacing](#)  
[restorecatcodes](#)  
[restorecatcodetable](#)  
[retained](#)  
[retokenized](#)  
[right](#)  
[righthangskip](#)  
[righthyphenmin](#)  
[rightmarginkern](#)  
[rightskip](#)  
[righttwindemerits](#)  
[romannumeral](#)  
[rptide](#)  
[savecatcodetable](#)  
[savinghyphcodes](#)  
[savingvdiscards](#)  
[scaledemwidth](#)  
[scaledexheight](#)  
[scaledextraspac](#)  
[scaledfontcharba](#)  
[scaledfontchardp](#)  
[scaledfontcharht](#)  
[scaledfontcharic](#)  
[scaledfontcharta](#)  
[scaledfontcharwd](#)  
[scaledfontdimen](#)  
[scaledfontemwidth](#)  
[scaledfontexheight](#)  
[scaledfontextraspac](#)  
[scaledfontinterwordshrink](#)  
[scaledfontinterwordstretch](#)  
[scaledfontslantperpoint](#)  
[scaledinterwordshrink](#)  
[scaledinterwordspace](#)  
[scaledinterwordstretch](#)  
[scaledmathaxis](#)  
[scaledmathemwidth](#)  
[scaledmathexheight](#)  
[scaledmathstyle](#)  
[scaledslantperpoint](#)  
[scantextokens](#)  
[scantokens](#)  
[scriptfont](#)  
[scriptscriptfont](#)  
[scriptscriptstyle](#)  
[scriptspace](#)  
[scriptspaceafterfactor](#)

[scriptspacebeforefactor](#)  
[scriptspacebetweenfactor](#)  
[scriptstyle](#)  
[scrollmode](#)  
[semiexpand](#)  
[semiexpanded](#)  
[semiprotected](#)  
[semprotected](#)  
[setbox](#)  
[setdefaultmathcodes](#)  
[setfontid](#)  
[setlanguage](#)  
[setmathatomrule](#)  
[setmathdisplaypostpenalty](#)  
[setmathdisplayprepenalty](#)  
[setmathignore](#)  
[setmathoptions](#)  
[setmathpostpenalty](#)  
[setmathprepenalty](#)  
[setmathspacing](#)  
[sfcode](#)  
[shapingpenaltiesmode](#)  
[shapingpenalty](#)  
[shipout](#)  
[shortinlinemaththreshold](#)  
[shortinlineorphanpenalty](#)  
[show](#)  
[showbox](#)  
[showboxbreadth](#)  
[showboxdepth](#)  
[showcodestack](#)  
[showgroups](#)  
[showifs](#)  
[showlists](#)  
[shownodedetails](#)  
[showstack](#)  
[showthe](#)  
[showtokens](#)  
[singlelinepenalty](#)  
[skewchar](#)  
[skip](#)  
[skipdef](#)  
[snapshotpar](#)  
[spacechar](#)  
[spacefactor](#)  
[spacefactormode](#)  
[spacefactoroverload](#)  
[spacefactorshrinklimit](#)  
[spacefactorstretchlimit](#)

|                                |                                    |
|--------------------------------|------------------------------------|
| spaceskip                      | <a href="#">tokspre</a>            |
| span                           | <a href="#">tolerance</a>          |
| special                        | <a href="#">tolerant</a>           |
| specificationcount             | <a href="#">tolimitedfloat</a>     |
| specificationdef               | <a href="#">tomathstyle</a>        |
| specificationfirst             | <a href="#">topmark</a>            |
| specificationoptions           | <a href="#">topmarks</a>           |
| specificationsecond            | <a href="#">topskip</a>            |
| splitbotmark                   | <a href="#">toscaled</a>           |
| splitbotmarks                  | <a href="#">tosparsedimension</a>  |
| splitdiscards                  | <a href="#">tosparsescaled</a>     |
| splitextraheight               | <a href="#">tpack</a>              |
| splitfirstmark                 | <a href="#">tracingadjusts</a>     |
| splitfirstmarks                | <a href="#">tracingalignments</a>  |
| splitlastdepth                 | <a href="#">tracingassigns</a>     |
| splitlastheight                | <a href="#">tracingbalancing</a>   |
| splitlastshrink                | <a href="#">tracingcommands</a>    |
| splitlaststretch               | <a href="#">tracingexpressions</a> |
| splitmaxdepth                  | <a href="#">tracingfitness</a>     |
| splittopskip                   | <a href="#">tracingfullboxes</a>   |
| <a href="#">srule</a>          | <a href="#">tracinggroups</a>      |
| string                         | <a href="#">tracinghyphenation</a> |
| subprescript                   | <a href="#">tracingifs</a>         |
| subscript                      | <a href="#">tracinginserts</a>     |
| superprescript                 | <a href="#">tracinglevels</a>      |
| superscript                    | <a href="#">tracinglists</a>       |
| supmarkmode                    | <a href="#">tracingloners</a>      |
| swapcsvalues                   | <a href="#">tracinglooseness</a>   |
| <a href="#">tabsize</a>        | <a href="#">tracinglostchars</a>   |
| tabskip                        | <a href="#">tracingmacros</a>      |
| tabskips                       | <a href="#">tracingmarks</a>       |
| <a href="#">texdirection</a>   | <a href="#">tracingmath</a>        |
| textfont                       | <a href="#">tracingmvl</a>         |
| textstyle                      | <a href="#">tracingnesting</a>     |
| the                            | <a href="#">tracingnodes</a>       |
| <a href="#">thewithoutunit</a> | <a href="#">tracingonline</a>      |
| thickmuskip                    | <a href="#">tracingorphans</a>     |
| thinmuskip                     | <a href="#">tracingoutput</a>      |
| time                           | <a href="#">tracingpages</a>       |
| <a href="#">tinymuskip</a>     | <a href="#">tracingparagraphs</a>  |
| tocharacter                    | <a href="#">tracingpasses</a>      |
| toddlerpenalties               | <a href="#">tracingpenalties</a>   |
| todimension                    | <a href="#">tracingrestores</a>    |
| tohexadecimal                  | <a href="#">tracingstats</a>       |
| tointeger                      | <a href="#">tracingtoddlers</a>    |
| tokenized                      | <a href="#">tsplit</a>             |
| toks                           | <a href="#">uccode</a>             |
| <a href="#">toksapp</a>        | <a href="#">uchyph</a>             |
| <a href="#">toksdef</a>        | <a href="#">uleaders</a>           |

|                                   |                              |
|-----------------------------------|------------------------------|
| unboundary                        | vbox                         |
| <a href="#">undent</a>            | vcenter                      |
| underline                         | vfil                         |
| unexpanded                        | vfill                        |
| <a href="#">unexpandedendless</a> | vfilneg                      |
| <a href="#">unexpandedloop</a>    | vfuzz                        |
| <a href="#">unexpandedrepeat</a>  | <a href="#">virtualhrule</a> |
| unhbox                            | <a href="#">virtualvrule</a> |
| unhcopy                           | vkern                        |
| <a href="#">unhpack</a>           | <a href="#">vpack</a>        |
| unkern                            | <a href="#">vpenalty</a>     |
| unless                            | vrule                        |
| <a href="#">unletfrozen</a>       | vsize                        |
| <a href="#">unletprotected</a>    | vskip                        |
| unpenalty                         | vsplit                       |
| unskip                            | <a href="#">vsplitchecks</a> |
| <a href="#">untraced</a>          | vss                          |
| unvbox                            | vtop                         |
| unvcopy                           | wd                           |
| <a href="#">unvpack</a>           | widowpenalties               |
| uppercase                         | widowpenalty                 |
| vadjust                           | <a href="#">wordboundary</a> |
| valign                            | <a href="#">wrapuppar</a>    |
| <a href="#">variablefam</a>       | write                        |
| vbadness                          | xdef                         |
| <a href="#">vbadnessmode</a>      | <a href="#">xdefcsname</a>   |
| <a href="#">vbalance</a>          | xleaders                     |
| <a href="#">vbalancedbox</a>      | xspaceskip                   |
| <a href="#">vbalanceddeinsert</a> | <a href="#">xtoks</a>        |
| <a href="#">vbalanceddiscard</a>  | <a href="#">xtoksapp</a>     |
| <a href="#">vbalancedinsert</a>   | <a href="#">xtokspre</a>     |
| <a href="#">vbalancedreinsert</a> | year                         |
| <a href="#">vbalancedtop</a>      |                              |

callbacks



## 7 Callbacks

### 7.1 Introduction

Right from the start of the LuaTeX project callbacks were the way to extend the engine. At various places in processing the document source and typesetting the text the engine checks if there is a callback set and if so, calls out to Lua. Here we collect the various callbacks. For examples you can consult the ConTeXt code base.

The callback library has functions that register, find and list callbacks. Callbacks are Lua functions that are called in well defined places. There are two kinds of callbacks: those that mix with existing functionality, and those that (when enabled) replace functionality. In most cases the second category is expected to behave similar to the built in functionality because in a next step specific data is expected. For instance, you can replace the hyphenation routine. The function gets a list that can be hyphenated (or not). The final list should be valid and is (normally) used for constructing a paragraph. Another function can replace the ligature builder and/or kern routine. Doing something else is possible but in the end might not give the user the expected outcome.

In order for a callback to kick in you need register it. This can be permanent or temporarily.

```
id = callback.register(<t:string> callback_name, <function> func)
id = callback.register(<t:string> callback_name, nil)
id = callback.register(<t:string> callback_name, false)
```

Here the `callback_name` is a predefined callback name as discusses in following sections. The function returns the internal id of the callback or `nil`, if the callback could not be registered. LuaMetaTeX internalizes the callback function in such a way that it does not matter if you redefine a function accidentally.

Callback assignments are always global. You can use the special value `nil` instead of a function for clearing the callback.

For some minor speed gain, you can assign the boolean `false` to the non-file related callbacks, doing so will prevent LuaTeX from executing whatever it would execute by default (when no callback function is registered at all). *This needs checking.*

```
<table> info = callback.list()
```

The keys in the table are the known callback names, the value is a boolean where `true` means that the callback is currently set (active).

```
<function> f = callback.find(callback_name)
```

If the callback is not set, `find` returns `nil`. The known function can be used to check if a callback is supported.

```
if callback.known("foo") then
    -- do what is needed
end
```

## 7.2 Files

### 7.2.1 find\_log\_file

This is one of the callbacks that has to be set in order for the engine to work at all.

```
function (
    <t:string> askedname
)
    return <t:string> foundname
end
```

### 7.2.2 find\_format\_file

A format file is an efficient memory dump of the (in our case ConT<sub>E</sub>Xt) macro package. In LuaT<sub>E</sub>X it can have a mix of T<sub>E</sub>X and Lua code but one should be aware that storing the Lua state is not up to the engine.

```
function (<t:string> askedname)
    return <t:string> foundname
end
```

A format file can be read from any valid location but is always written in the current directory. When written the number of bytes for each section is reported. When read all kind of checks take place in order to intercept corruption or incompatibilities. Contrary to LuaT<sub>E</sub>X, the LuaMetaT<sub>E</sub>X is not (zip) compressed so, in spite of more aggressive compression of data otherwise the file is a bit larger.

### 7.2.3 open\_data\_file

This callback function gets a filename passed. The return value is either the boolean value false or a table with two functions. A mandate reader function will be called once for each new line to be read, the optional close function will be called once LuaT<sub>E</sub>X is done with the file.

```
function (
    <t:string> filename
)
    return <table> {
        <function> reader(<table> environment) end,
        <function> close (<table> environment) end,
    }
end
```

LuaMetaT<sub>E</sub>X never looks at the rest of the table, so we can use it to store additional per-file data. Both the callback functions will receive the table as their only argument.

### 7.2.4 start\_file

This callback replaces the code that LuaMetaT<sub>E</sub>X prints when a file is opened like (filename for regular files. The category is a number:

```
function (
    <t:integer> category,
    <t:string>  filename
)
    -- no return values
end
```

The following categories can occur:

| value | meaning  |
|-------|--|
| 1     | a normal data file, like a T <sub>E</sub> X source |
| 2     | a font map coupling font names to resources        |
| 3     | an image file (png, pdf, etc)                      |
| 4     | an embedded font subset                            |
| 5     | a fully embedded font                              |

### 7.2.5 stop\_file

This callback replaces the code that LuaMetaT<sub>E</sub>X prints when a file is closed like the `)` for regular files.

```
function (
    <t:integer> category
)
    -- no return values
end
```

## 7.3 Running

### 7.3.1 process\_jobname

This callback allows you to change the jobname given by `\jobname` in T<sub>E</sub>X and `tex.jobname` in Lua. It does not affect the internal job name or the name of the output or log files.

```
function (
    <t:string> jobname
)
    return <t:string> adjusted_jobname
end
```

The only argument is the actual job name; you should not use `tex.jobname` inside this function or infinite recursion may occur. If you return `nil`, LuaMetaT<sub>E</sub>X will pretend your callback never happened. This callback does not replace any internal code.

### 7.3.2 pre\_dump

This function is called just before dumping to a format file starts. It does not replace any code and there are neither arguments nor return values. It can be used to do some cleanup and other housekeeping.

```
function (
```

```

    -- no arguments
)
    -- no return values
end

```

### 7.3.3 start\_run

```

function(
    -- no arguments
)
    -- no return values
end

```

This callback replaces the code that prints LuaTeX's banner. Note that for successful use, this callback has to be set in the Lua initialization script, otherwise it will be seen only after the run has already started.

### 7.3.4 stop\_run

```

function(
    -- no arguments
)
    -- no return values
end

```

This callback replaces the code that prints LuaTeX's statistics and 'output written to' messages. The engine can still do housekeeping and therefore you should not rely on this hook for postprocessing the pdf or log file.

### 7.3.5 intercept\_tex\_error

This callback is run from inside the T<sub>E</sub>X error function, and the idea is to allow you to do some extra reporting on top of what T<sub>E</sub>X already does (none of the normal actions are removed). You may find some of the values in the status table useful. The T<sub>E</sub>X related callback gets two arguments: the current processing mode and a boolean indicating if there was a runaway.

```

function (
    -- no arguments
)
    -- no return values
end

```

### 7.3.6 intercept\_lua\_error

This callback is similar to the one discussed in the previous section but for Lua. Of course we should in a recoverable state for this to work well.

```

function (
    -- no arguments

```

```
)
    -- no return values
end
```

### 7.3.7 show\_error\_message

This callback replaces the code that prints the error message. The usual interaction after the message is not affected but it is best to quit the run after reporting.

```
function (
    -- no arguments
)
    -- no return values
end
```

### 7.3.8 show\_warning\_message

This callback replaces the code that prints a (non fatal) warning message. The usual interaction after the message is not affected.

```
function (
    -- no arguments
)
    -- no return values
end
```

### 7.3.9 wrapup\_run

This callback is called after the pdf and log files are closed. Use it at your own risk. `efine_f` risk.

```
function (
    -- no arguments
)
    -- no return values
end
```

### 7.3.10 handle\_overload

One characteristic of  $\text{\TeX}$  is that you have quite some control over what a control sequence triggers. For instance, `\hbox` normally starts a horizontal box but a user can redefine this primitive as macro to do whatever is required. This means that when other macros use this primitive their behavior will change. One way out of this is using aliases, for instance:

```
\normalsetbox0\normalhbox{test}
\normalifdim\normalwd0>10pt \normalbox0 \normalfi
```

But even these normal aliases can be redefined. Of course you can use special characters like `_` in names but once you start doing this:

```
\p_setbox0\p_hbox{test}
```

```
\p_ifdim\p_wd0>10pt \p_box0 \p_fi
```

you should wonder if you still offer the user T<sub>E</sub>X as a programming language. It's not the route that ConT<sub>E</sub>Xt takes.

In LuaMetaT<sub>E</sub>X every macro (including primitives) can be flagged and that happens with so called prefixes. Traditional T<sub>E</sub>X offers:

```
\global\def\foo{...}
\long \def\foo{...} % no-op
\outer \def\foo{...} % no-op
```

The `\long` and `\outer` made sense at that time but are no-ops in LuaMetaT<sub>E</sub>X: every macro can take `\par` equivalents as arguments and can be defined at every level. The e-T<sub>E</sub>X extensions introduced this prefix:

```
\protected\def\foo{...}
```

which prevents expansion unless the value is really expected (needed). The LuaMetaT<sub>E</sub>X engine added:

```
\semiprotected\def\foo{...}
```

but when eventually I see no reason to use it in ConT<sub>E</sub>Xt it might be dropped. A special prefix is:

```
\constant\def\foo{...}
```

This effectively is equivalent to `\edef` but signals that in some scenarios (like an `\csname` equivalent situation) no expansion and checking has to happen which improves performance.

These two prefixes are just signals to Lua driven functionality:

```
\deferred \foo
\immediate \foo
```

The prefixes do nothing except when `\foo` are Lua calls that can use this information to adapt behavior. Because we have no backend the macro package has to come up with equivalents for e.g. `\write` than can be immediate or deferred (default) operations.

Another prefix relates to alignments:

```
\noaligned\protected\def\foo{...}
```

Which makes a macro accepted between alignment rows where otherwise protected macros will trigger an error due to look ahead.

A definition with `\def` or `\gdef` can take arguments and these can be made optional with:

```
\def\tolerant[#1]{...}
```

but there are more features related to tolerant:

```
\def\tolerant[#1]#*[#2]{...}
```

that are discussed in low level manuals. Users can define macros that are reported (in tracing) as if they were primitives:

```
\untraced\protected\def\foo{...}
```

The prefixes `\constrained` and `\retained` relate to register values being saved and restored in groups. The `\inherited` is used in for instance math spacing assignments where we need dynamic binding to for instance `\muskip` registers (instead of values).

Although not related to the callback discussed here we mentioned these prefixes because they belong to the prefixed `_cmd` operator/operand pair. So to come back to users being able to use primitives instead of funny unreadable aliases. It's good to keep in mind that one can combine prefixes like the following:

```
\frozen      \foo{...}
\immutable   \foo{...}
\instance    \foo{...}
\mutable     \foo{...}
\overloaded  \foo{...}
\permanent   \foo{...}
```

so this is valid too:

```
\global\permanent\untraced\tolerant\protected\def\foo[#1]#*[#2]{...}
```

So what do these prefixes do? It depends on the value of an internal integer `\overloadmode` where the following values have meaning:

|   |         | immutable | permanent | primitive | frozen | instance |
|---|---------|-----------|-----------|-----------|--------|----------|
| 1 | warning | *         | *         | *         |        |          |
| 2 | error   | *         | *         | *         |        |          |
| 3 | warning | *         | *         | *         | *      |          |
| 4 | error   | *         | *         | *         | *      |          |
| 5 | warning | *         | *         | *         | *      | *        |
| 6 | error   | *         | *         | *         | *      | *        |

The `\enforced` prefix can be used to bypass this mechanism:

```
\permanent\protected\def\foo{...}

\protected\def\oof{\enforced\def\foo{...}}
```

But only in so called quote ini mode, that is when the format file is created. In order to save work we also have:

```
\aliased\let\foo\relax
```

This makes `\foo` a copy (or more precise, a reference) including all flags, so in this case it will be flagged a primitive which is `\permanent` too. You cannot define primitives yourself but when reported in a trace you see it being a primitive indeed.

Of course this all means that one has to define basically all relevant macros with a combination of prefixes and that happens to be the case in ConT<sub>E</sub>Xt, which in the end makes this callback a rather ConT<sub>E</sub>Xt specific one.

```
function (
```

```

    <t:boolean> error,
    <t:integer> overload,
    <t:string> csname,
    <t:integer> flags
)
-- no return values
end

```

## 7.4 Fonts

### 7.4.1 `define_font`

The engine has no font loader but it does need some information about the glyphs that are used like width, height and depth, possibly italic correction, kerns, and ligatures. And for math some more information is needed. Keep in mind that for instance italic correction is something specific for  $\text{T}_{\text{E}}\text{X}$  and that kerns and ligatures only are needed when you leave them to the engine. For modern OpenType fonts we let Lua deal with this.

```

function (
    <t:string> name,
    <t:integer> size
)
    return <t:integer> id
end

```

The string name is the filename part of the font specification, as given by the user, for instance when `\font` is used for defining an instance. The number size is a bit special:

- If it is positive, it specifies an ‘at size’ in scaled points.
- If it is negative, its absolute value represents a ‘scaled’ setting relative to the design size of the font.

The font can be defined with `font.define` which returns a font identifier that can be returned in the callback. Contrary to  $\text{LuaT}_{\text{E}}\text{X}$ , in  $\text{LuaMetaT}_{\text{E}}\text{X}$  we only accept a number.

The internal structure of the font table that is passed to `font.define` is explained elsewhere but there can be much more in that table. Likely the macro package will keep the passed table around for other usage, for instance for usage in the backend.

Setting this callback to false is pointless because it will prevent font loading completely because without fonts there is little to do for the engine.

### 7.4.2 `quality_font`

When you use font expansion you will normally pass the glyph specific expansion and compression values along with the dimensions. However, this can be delayed. When we use par passes (or otherwise set one of the adjust parameters) and a font has not yet been setup for expansion this callback will kick in but only once per font.

```

function (

```

```

    <t:integer> id
)
-- no return values
end

```

The function can set additional parameters in the font and pass them to T<sub>E</sub>X using helpers from the font library.

## 7.5 Typesetting

### 7.5.1 pre\_output

This callback is called when T<sub>E</sub>X is ready to start boxing the box 255 for \output. The callback does not replace any internal code.

```

function (
    <t:node>    head,
    <t:string>   groupcode,
    <t:integer> size,
    <t:string>   packtype,
    <t:integer> maxdepth,
    <t:integer> direction
)
    return <t:node> newhead
end

```

### 7.5.2 buildpage

This callback is called whenever LuaMetaT<sub>E</sub>X is ready to move stuff to the main vertical list. You can use this callback to do specialized manipulation of the page building stage like imposition or column balancing.

```

function (
    <t:string> extrainfo
)
-- no return values
end

```

The string extrainfo gives some additional information about what T<sub>E</sub>X's state is with respect to the 'current page'. The possible values for this callback are:

| value        | explanation                          |
|--------------|--------------------------------------|
| alignment    | a (partial) alignment is being added |
| after_output | an output routine has just finished  |
| new_graf     | the beginning of a new paragraph     |
| vmode_par    | \par was found in vertical mode      |
| hmode_par    | \par was found in horizontal mode    |
| insert       | an insert is added                   |
| penalty      | a penalty (in vertical mode)         |

|                             |  |
|-----------------------------|--|
| <code>before_display</code> | immediately before a display starts                    |
| <code>after_display</code>  | a display is finished                                  |
| <code>end</code>            | LuaMetaT <sub>E</sub> X is terminating (it's all over) |

---

### 7.5.3 hpack

This callback is called when T<sub>E</sub>X is ready to start boxing some horizontal mode material. Math items and line boxes are ignored at the moment. The callback does not replace any internal code.

```
function (
  <t:node>    head,
  <t:string>  groupcode,
  <t:integer> size,
  <t:string>  packtype
  <t:integer> direction,
  <t:node>    attributelist
)
  return <t:node> newhead
end
```

The packtype is either additional or exactly. If additional, then the size is a `\hbox` spread ... argument. If exactly, then the size is a `\hbox` to .... In both cases, the number is in scaled points.

### 7.5.4 vpack

This callback is called when T<sub>E</sub>X is ready to start boxing some vertical mode material. Math displays are ignored at the moment. The callback does not replace any internal code.

This function is very similar to hpack. Besides the fact that it is called at different moments, there is an extra variable that matches T<sub>E</sub>X's `\maxdepth` setting.

```
function (
  <t:node>    head,
  <t:string>  groupcode,
  <t:integer> size,
  <t:string>  packtype,
  <t:integer> maxdepth,
  <t:integer> direction,
  <t:node>    attributelist
)
  return <t:node> newhead
end
```

### 7.5.5 hyphenate

This callback is supposed to insert discretionary nodes in the node list it receives.

```
function (
  <t:node> head,
  <t:node> tail
```

```
)
  -- no return values
end
```

Setting this callback to `false` will prevent the internal discretionary insertion pass.

### 7.5.6 ligaturing

This callback, which expects no return values, has to apply ligaturing to the node list it receives.

```
function (
  <t:node> head,
  <t:node> tail
)
  -- no return values
end
```

You don't have to worry about return values because the head node that is passed on to the callback is guaranteed not to be a `glyph_node` (if need be, a temporary node will be prepended), and therefore it cannot be affected by the mutations that take place. After the callback, the internal value of the 'tail of the list' will be recalculated.

The next of head is guaranteed to be non-nil. The next of tail is guaranteed to be nil, and therefore the second callback argument can often be ignored. It is provided for orthogonality, and because it can sometimes be handy when special processing has to take place.

Setting this callback to `false` will prevent the internal ligature creation pass. You must not ruin the node list. For instance, the head normally is a local par node, and the tail a glue. Messing too much can push LuaT<sub>E</sub>X into panic mode.

### 7.5.7 kerning

This callback has to apply kerning between the nodes in the node list it receives. See `ligaturing` for calling conventions.

```
function (
  <t:node> head,
  <t:node> tail
)
  -- no return values
end
```

Setting this callback to `false` will prevent the internal kern insertion pass. You must not ruin the node list. For instance, the head normally is a local par node, and the tail a glue. Messing too much can push LuaT<sub>E</sub>X into panic mode.

### 7.5.8 glyph\_run

When set this callback is triggered when T<sub>E</sub>X normally handles the ligaturing and kerning. In LuaT<sub>E</sub>X you use the `hpack` and `pre_linebreak` callbacks for that (where each passes different arguments).

This callback doesn't get triggered when there are no glyphs (in LuaT<sub>E</sub>X this optimization is controlled by a variable).

```
function (
    <t:node>    head,
    <t:string>  groupcode,
    <t:integer> direction
)
    return <t:node> newhead
end
```

The traditional T<sub>E</sub>X font processing is bypassed so you need to take care of that with the helpers. (For the moment we keep the ligaturing and kerning callbacks but they are kind of obsolete.)

### 7.5.9 pre\_linebreak

This callback is called just before LuaT<sub>E</sub>X starts converting a list of nodes into a stack of **\hboxes**, after the addition of **\parfillskip**. The callback does not replace any internal code.

```
function (
    <t:node>    head,
    <t:string>  groupcode
)
    return <t:node> newhead
end
```

The string called groupcode identifies the nodelist's context within T<sub>E</sub>X's processing. The range of possibilities is given in the table below, but not all of those can actually appear here, some are for the hpack and vpack callbacks.

| value         | explanation                                   |
|---------------|---|
| <empty>       | main vertical list                            |
| hbox          | <b>\hbox</b> in horizontal mode               |
| adjusted_hbox | <b>\hbox</b> in vertical mode                 |
| vbox          | <b>\vbox</b>                                  |
| vtop          | <b>\vtop</b>                                  |
| align         | <b>\halign</b> or <b>\valign</b>              |
| disc          | discretionaries                               |
| insert        | packaging an insert                           |
| vcenter       | <b>\vcenter</b>                               |
| local_box     | <b>\localleftbox</b> or <b>\localrightbox</b> |
| split_off     | top of a <b>\vsplit</b>                       |
| split_keep    | remainder of a <b>\vsplit</b>                 |
| align_set     | alignment cell                                |
| fin_row       | alignment row                                 |

As for all the callbacks that deal with nodes, the return value can be one of three things:

- boolean true signals successful processing
- <t:node> signals that the 'head' node should be replaced by the returned node
- boolean false signals that the 'head' node list should be ignored and flushed from memory

### 7.5.10 linebreak

This callback replaces LuaTeX's line breaking algorithm. The callback does not replace any internal code.

```
function (
    <t:node>    head,
    <t:boolean> is_display
)
    return <t:node> newhead
end
```

The returned node is the head of the list that will be added to the main vertical list, the boolean argument is true if this paragraph is interrupted by a following math display.

If you return something that is not a `<t:node>`, LuaTeX will apply the internal linebreak algorithm on the list that starts at `<head>`. Otherwise, the `<t:node>` you return is supposed to be the head of a list of nodes that are all allowed in vertical mode, and at least one of those has to represent an `\hbox`. Failure to do so will result in a fatal error.

Setting this callback to false is possible, but dangerous, because it is possible you will end up in an unfixable 'deadcycles loop'.

### 7.5.11 post\_linebreak

This callback is called just after LuaTeX has converted a list of nodes into a stack of `\hboxes`.

```
function (
    <t:node>    head,
    <t:string>  groupcode
)
    return <t:node> newhead
end
```

### 7.5.12 append\_to\_vlist

This callback is called whenever LuaTeX adds a box to a vertical list (the mirrored argument is obsolete):

```
function (
    <t:node>    box,
    <t:string>  locationcode,
    <t:integer> prevdepth
)
    return <t:node> list [, <t:integer> prevdepth [, <t:boolean> checkdepth ] ]
end
```

It is ok to return nothing or nil in which case you also need to flush the box or deal with it yourself. The prevdepth is also optional. Locations are box, alignment, equation, equation\_number and post\_linebreak. When the third argument returned is true the normal prevdepth correction will be applied, based on the first node.

### 7.5.13 alignment

This is an experimental callback that when set is called several times during the construction of an alignment. The context values are available in `tex.getalignmentcontextvalues()`.

```
function (
  <t:node>    head,
  <t:string>  context,
  <t:node>    attributes,
  <t:node>    preamble
)
  -- no return values
end
```

There are no sanity checks so if a user messes up the passed node lists the results can be unpredictable and, as with other node related callbacks, crash the engine.

### 7.5.14 local\_box

Local boxes are a somewhat tricky and error prone feature so use this callback with care because the paragraph is easily messed up. A line can have a left, right and middle box where the middle one has no width. This callback does not replace any internal code. The callback gets quite some parameters passed:

```
function (
  <t:node>    linebox,
  <t:node>    leftbox,
  <t:node>    rightbox,
  <t:node>    middlebox,
  <t:integer> linenumber,
  <t:integer> leftskip,
  <t:integer> rightskip,
  <t:integer> lefthang,
  <t:integer> righthang,
  <t:integer> indentation,
  <t:integer> parinitleftskip,
  <t:integer> parinitrightskip,
  <t:integer> parfillleftskip,
  <t:integer> parfillrightskip,
  <t:integer> overshoot
)
  -- no return values
end
```

This is an experimental callback that will be tested in different ConT<sub>E</sub>Xt mechanisms before it will be declared stable.

### 7.5.15 packed\_vbox

After the `vpack` callback (see previous section) is triggered the box get packed and after that this callback can be configured to kick in.

```
function (
    <t:node>    head,
    <t:string>  groupcode
)
    return <t:node> newhead
end
```

### 7.5.16 handle\_uleader

The `\uleaders` command inserts a user leader into the list. When a list get packed and has such leaders, a run over the list happens after packing so that it can be finalized.

```
function (
    <t:node>    head,
    <t:string>  context,
    <t:integer> index,
    <t:node>    box,
    <t:integer> location
)
    return <t:node> head
end
```

### 7.5.17 italic\_correction

The concept of italic correction is very much related to traditional T<sub>E</sub>X fonts. At least in 2024 it is absent from OpenType although it has some meaning in OpenType math. In T<sub>E</sub>X this correction is normally inserted by `\/` although in LuaMetaT<sub>E</sub>X we also have `\explicititaliccorrection` as well as `\forcedleftcorrection` and `\forcedrightcorrection`.

When this callback is enabled it gets triggered when one of left or right correction commands is given and the returned kern is then used as correction.

```
function (
    <t:node>    glyph,
    <t:integer> kern,
    <t:integer> subtype,
)
    return <t:integer> kern
end
```

### 7.5.18 insert\_par

Each paragraph starts with a local par node that keeps track of for instance the direction. You can hook a callback into the creator:

```
function (
    <t:node>    par,
    <t:string>  location
)

```

```
-- no return values
end
```

There is no return value and you should make sure that the node stays valid as otherwise  $\text{T}_{\text{E}}\text{X}$  can get confused.

### 7.5.19 `append_line`

Every time a line is added this callback is triggered, when `set. migrated` material and `adjusts` also qualify as such and the detail relates to the `adjust` index.

```
function (
    <t:node>    head,
    <t:node>    tail,
    <t:string>  context,
    <t:integer> detail
)
    return <t:node> newhead
end
```

A list of possible context values can be queried with `tex.getappendlinecontextvalues()`.

### 7.5.20 `insert_distance`

This callback is called when the page builder adds an insert. There is not much control over this mechanism but this callback permits some last minute manipulations of the spacing before an insert, something that might be handy when for instance multiple inserts (types) are appended in a row.

```
function (
    <t:integer> class,
    <t:integer> order
)
    return <t:integer> register
end
```

The return value is a number indicating the skip register to use for the prepended spacing. This permits for instance a different top space (when `class` equals one) and intermediate space (when `class` is larger than one). Of course you can mess with the insert box but you need to make sure that  $\text{LuaT}_{\text{E}}\text{X}$  is happy afterwards.

### 7.5.21 `begin_paragraph`

Every time a paragraph starts this callback, when configured, will kick in:

```
function (
    <t:boolean> invmode,
    <t:boolean> indented,
    <t:string>  context
)
    return <t:boolean> indented
end
```

**end**

There are many places where a new paragraph can be triggered:

|      |        |      |         |      |         |      |       |
|------|--------|------|---------|------|---------|------|-------|
| 0x00 | normal | 0x04 | dbbox   | 0x08 | output  | 0x0C | math  |
| 0x01 | vmode  | 0x05 | vcenter | 0x09 | align   | 0x0D | lua   |
| 0x02 | vbox   | 0x06 | vadjust | 0x0A | noalign | 0x0E | reset |
| 0x03 | vtop   | 0x07 | insert  | 0x0B | span    |      |       |

### 7.5.22 paragraph\_context

When the return value of this callback is false the paragraph related settings, when they have been updated, will not be updated.

```
function (
    <t:string> context
)
    return <t:boolean> ignore
end
```

### 7.5.23 missing\_character

This callback is triggered when a character node is created and the font doesn't have the requested character.

```
function (
    <t:integer> location,
    <t:node>    glyph,
    <t:integer> font,
    <t:integer> character
)
    -- no return value
end
```

When `\tracinglostchars` is set to a positive value a message goes to the log and a value larger than one also makes it show up non the terminal. In the callback, the location is one of:

|      |           |      |           |      |            |
|------|-----------|------|-----------|------|------------|
| 0x01 | textglyph | 0x02 | mathglyph | 0x03 | mathkernel |
|------|-----------|------|-----------|------|------------|

### 7.5.24 process\_character

This callback is experimental and gets called when a glyph node is created and the callback field in a character is set.

```
function (
    <t:integer> font,
    <t:integer> character
)
    -- no return value
end
```

### 7.5.25 tail\_append

## 7.6 Tracing

### 7.6.1 hpack\_quality

This callback can be used to intercept the overfull messages that can result from packing a horizontal list (as happens in the par builder). The function takes a few arguments:

```
function (
  <t:string> incident,
  <t:integer> detail,
  <t:node>    head,
  <t:integer> first,
  <t:integer> last
)
  return <t:node> whatever
end
```

The incident is one of overfull, underfull, loose or tight. The detail is either the amount of overflow in case of overfull, or the badness otherwise. The head is the list that is constructed (when protrusion or expansion is enabled, this is an intermediate list). Optionally you can return a node, for instance an overfull rule indicator. That node will be appended to the list (just like T<sub>E</sub>X's own rule would).

### 7.6.2 vpack\_quality

This callback can be used to intercept the overfull messages that can result from packing a vertical list (as happens in the page builder). The function takes a few arguments:

```
function (
  <t:string> incident,
  <t:integer> detail,
  <t:node>    head,
  <t:integer> first,
  <t:integer> last
)
  -- no return values
end
```

The incident is one of overfull, underfull, loose or tight. The detail is either the amount of overflow in case of overfull, or the badness otherwise. The head is the list that is constructed.

### 7.6.3 line\_break

This callback is actually a set of callbacks that has to be dealt with as a whole. The main reason why we have this callback is that we wanted to be able to see what the par builder is doing, especially when we implement multiple paragraph building passes. This makes the callback pretty much a rather ConT<sub>E</sub>Xt specific one.

*We can also consider fetching the passive and active lists because we now keep much more info around.*

```

function(
    <t:integer> context,
    <t:integer> checks,
    ...
)
    -- no return values
end

function initialize (
    <t:integer> context,
    <t:integer> checks,
    <t:integer> subpasses
)
    -- no return values
end

function start (
    <t:integer> context,
    <t:integer> checks,
    <t:integer> pass,
    <t:integer> subpass,
    <t:integer> classes,
    <t:integer> decent
)
    -- no return values
end

function stop (
    <t:integer> context,
    <t:integer> checks,
    <t:integer> demerits
)
    -- no return values
end

function collect (
    <t:integer> context,
    <t:integer> checks
)
    -- no return values
end

function line (
    <t:integer> context,
    <t:integer> checks,
    <t:integer> box,
    <t:integer> badness,
    <t:integer> overshoot,
    <t:integer> shrink,

```

```

    <t:integer> stretch,
    <t:integer> line,
    <t:integer> serial
)
-- no return values
end

function delete (
    <t:integer> context,
    <t:integer> checks,
    <t:integer> serial
)
-- no return values
end

function wrapup (
    <t:integer> context,
    <t:integer> checks,
    <t:integer> demerits,
    <t:integer> looseness
)
-- no return values
end

function check (
    <t:integer> context,
    <t:integer> checks,
    <t:integer> pass,
    <t:integer> subpass,
    <t:integer> serial,
    <t:integer> prevserial,
    <t:integer> linenumber,
    <t:integer> nodetype,
    <t:integer> fitness,,
    <t:integer> demerits,
    <t:integer> classes,
    <t:integer> badness,
    <t:integer> demerits,
    <t:node> breakpoint,
    <t:integer> short,
    <t:integer> glue,
    <t:integer> linewidth
)
    return <t:integer> demerits -- optional
end

function list (
    <t:integer> context,
    <t:integer> checks,
    <t:integer> serial
)

```

```
-- no return values
end
```

Every one of these gets a context and checks passes. Possible contexts are:

|      |            |      |         |      |        |
|------|------------|------|---------|------|--------|
| 0x00 | initialize | 0x03 | stop    | 0x06 | delete |
| 0x01 | start      | 0x04 | collect | 0x07 | report |
| 0x02 | list       | 0x05 | line    | 0x08 | wrapup |

The checks parameters is the value of `\linebreakchecks` which makes it possible to plug in actions depending on that number. To give an idea if what gets called, this is what you get when typesetting `tufte.tex`: initialize, start, report, delete, delete, stop, start, report, report, delete, report, report, report, delete, delete, report, report, report, delete, report, report, report, delete, report, delete, delete, report, report, delete, report, report, delete, delete, delete, report, delete, report, delete, delete, report, report, report, delete, delete, report, delete, report, report, delete, report, delete, delete, report, report, delete, report, report, delete, report, report, delete, report, report, delete, report, report, delete, delete, delete, delete, delete, delete, report, stop, collect, list, list, list, list, list, list, list, list, list, list, line, line, line, line, line, line, line, line, line, wrapup.

#### 7.6.4 show\_build

You can trace (and even influence) the page builder with this callback. It comes in several variants that are called during the process. Callbacks like these assume that one knows what is going on in the engine.

```
function initialize (
  <t:integer> context
)
-- no return values
end
```

```
function step (
  <t:integer> context,
  <t:node>    current,
  <t:integer> pagegoal,
  <t:integer> pagetotal
)
-- no return values
end
```

```
function check (
  <t:integer> context,
  <t:node>    current,
  <t:boolean> moveon,
  <t:boolean> fireup,
  <t:integer> badness,
  <t:integer> costs,
  <t:integer> penalty
)
  return <t:boolean> moveon, <t:boolean> fireup
```

```

end

function skip (
  <t:integer> context,
  <t:node>    current,
)
  -- no return values
end

function move (
  <t:integer> context,
  <t:node>    current,
  <t:integer> lastheight,
  <t:integer> lastdepth,
  <t:integer> laststretch,
  <t:integer> lastshrink,
  <t:boolean> hasstretch
)
  -- no return values
end

function fireup (
  <t:integer> context,
  <t:node>    current
)
  -- no return values
end

function wrapup (
  <t:integer> context
)
  -- no return values
end

```

### 7.6.5 show\_whatsit

Because we only have a generic `whatsit` it is up to the macro package to provide details when tracing them.

```

function (
  <t:node>    whatsit,
  <t:integer> indentation,
  <t:integer> tracinglevel,
  <t:integer> currentlevel,
  <t:integer> inputlevel
)
  -- no return value
end

```

Here `indentation` tells how many periods are to be typeset if you want to be compatible with the rest of tracing. The `tracinglevel` indicates if the current level and/or input level are shown cf. `\tracinglevels`. Of course one is free to show whatever in whatever way suits the `whatsit` best.

### 7.6.6 linebreak\_quality

```
function (
  <t:node>    par,
  <t:integer> id,
  <t:integer> pass,
  <t:integer> subpass,
  <t:integer> subpasses,
  <t:integer> state,
  <t:integer> overfull,
  <t:integer> underfull,
  <t:integer> verdict,
  <t:integer> classified,
  <t:integer> line
)
  return <t:node> result
end
```

### 7.6.7 show\_loners

In spite of widow, club, broken and shaping penalties we can have single lines in the result. When set, this callback replaces the output that normally `\tracingleaders` produces.

```
function (
  <t:integer> options,
  <t:integer> penalty
)
  return <t:node> result
end
```

The options are those set on the encountered penalty:

|        |              |        |           |        |              |
|--------|--------------|--------|-----------|--------|--------------|
| 0x0000 | normal       | 0x0020 | toddlered | 0x0800 | doubleused   |
| 0x0001 | mathforward  | 0x0040 | widow     | 0x1000 | factorused   |
| 0x0002 | mathbackward | 0x0080 | club      | 0x2000 | endofpar     |
| 0x0004 | orphaned     | 0x0100 | broken    | 0x4000 | ininsert     |
| 0x0008 | widowed      | 0x0200 | shaping   | 0x8000 | finalbalance |
| 0x0010 | clubbed      | 0x0400 | double    |        |              |

### 7.6.8 get\_attribute

Because attributes are abstract pairs of indices and values the reported properties makes not much sense and are very macro package (and user) dependent. This callback permits more verbose reporting by the engine when tracing is enabled.

```
function (
  <t:integer> index,
  <t:integer> value
)
  return <t:string>, <t:string>
```

**end**

### 7.6.9 get\_noad\_class

We have built-in math classes but there can also be user defined ones. This callback can be used to report more meaningful strings instead of numbers when tracing.

```
function (
    <t:integer> class
)
    return <t:string>
end
```

### 7.6.10 get\_math\_dictionary

todo

### 7.6.11 show\_lua\_call

When the engine traces something that involves a Lua call it makes sense to report something more meaningful than just that. This callback can be used provide a meaningful string (like the name of a function).

```
function (
    <t:string> name,
    <t:integer> index
)
    return <t:string>
end
```

### 7.6.12 trace\_memory

When the engine starts all kind of memory is pre-allocated> depending on the configuration more gets allocated when a category runs out of memory. The LuaMetaTeX engine is more dynamic than LuaTeX. If this callback is set it will get called as follows:

```
function (
    <t:string> category,
    <t:boolean> success
)
    -- no return value
end
```

The boolean indicates if the allocation has been successful. One can best quit the run when this one is false which the engine is likely to do that anyway, be in a less graceful way that you might like.

### 7.6.13 paragraph\_pass

*This callback is not yet stable.*

## 7.7 Math

### 7.7.1 mlist\_to\_hlist

This callback replaces Lua<sub>T</sub><sub>E</sub><sub>X</sub>'s math list to node list conversion algorithm.

```
function (
  <t:node>    head,
  <t:string>  display_type,
  <t:boolean> need_penalties
)
  return <t:node> newhead
end
```

The returned node is the head of the list that will be added to the vertical or horizontal list, the string argument is either 'text' or 'display' depending on the current math mode, the boolean argument is true if penalties have to be inserted in this list, false otherwise.

Setting this callback to false is bad, it will almost certainly result in an endless loop.

### 7.7.2 math\_rule

In math rules are used for fractions, radicals and accents. In the case of radicals rules mix with glyphs to build the symbol. In Con<sub>T</sub><sub>E</sub><sub>X</sub>t we can enable an alternate approach that uses glyphs instead of rules so that we can have more consistent shapes, for instance with slopes or non square endings. This callback takes care of that.

```
function (
  <t:integer> subtype,
  <t:integer> font,
  <t:integer> width,
  <t:integer> height,
  <t:node>    attributes
)
  return <t:node> rule
end
```

### 7.7.3 make\_extensible

Like math\_rule this callback is used to construct nicer extensibles in Con<sub>T</sub><sub>E</sub><sub>X</sub>t math support. It can optionally be followed by register\_extensible.

```
function (
  <t:node>    extensible,
  <t:integer> fnt,
  <t:integer> chr,
  <t:integer> size,
  <t:integer> width,
  <t:integer> height,
```

```

    <t:integer> depth,
    <t:integer> linewidth,
    <t:integer> axis,
    <t:integer> exheight,
    <t:integer> emwidth
)
    return <t:node> -- boxed extensible
end

```

### 7.7.4 register\_extensible

This callback is a possible follow up on `make_extensible` and it can be used to share pre-build extensibles or package them otherwise (for instance as Type3 glyph).

```

function (
    <t:integer> fnt,
    <t:integer> chr,
    <t:integer> size,
    <t:node>    attributes,
    <t:node>    extensible
)
    return <t:node> -- boxed
end

```

### 7.7.5 balance

This callback is comparable with the `line_break` callback. We use it for tracing in ConT<sub>E</sub>Xt during development (as well as for documentation).

### 7.7.6 balance\_insert

This is callback kicks in every time an insert is seen when balancing.

```

function (
    <t:node>    current,
    <t:integer> callback,
    <t:integer> insert_index,
    <t:integer> insert_identifier
)
    -- no return value
end

```

### 7.7.7 balance\_boundary

When balancing, this is callback kicks in every time a node resulting from `\balanceboundary` is seen.

```

function (
    <t:integer> boundary_data,
    <t:integer> boundary_reserved,

```

```

    <t:integer> shape_identifier,
    <t:integer> shape_slot
)
return
    <t:integer>, -- action
    <t:integer>, -- penalty
    <t:integer>  -- extra
end

```

What happens after the callback returns control to T<sub>E</sub>X depends on the first return value:

### **getbalancecallbackvalues**

there is no function tex.getgetbalancecallbackvalues

This is an experimental feature. In due time there will be a bit more explanation here.



fonts



## 8 Fonts

### 8.1 Introduction

The Lua $\TeX$  engine changed the approach to loading fonts and processing kerns and ligatures by introducing a Lua loader and callbacks for processing replacement and positioning features. In LuaMeta $\TeX$  we go a step further and no longer load fonts otherwise than with Lua. In the end, all that  $\TeX$  needs are a few dimensions and optionally ligature and kerning tables. Of course for math a bit more is needed but even there we can safely delegate all loading to Lua. In LuaMeta $\TeX$  we still have the traditional kerning and ligature built in because after all that method is the reference for traditional fonts and the amount of code needed is relatively small.

The backend is gone, so here the final font inclusion is also done by Lua. This means that in the engine the amount of code involved in that is zero. In the engine we have glyphs and glyphs traditionally carry a font identifier (an number) and a glyph reference (also a number). Both are used to fetch the width, height, depth, italic correction and some more from the fonts registered in the engine. For  $\TeX$  a font is more of an abstraction than from Lua, where we can manipulate details and deal with the real shapes.

In LuaMeta $\TeX$  the situation is simplified on the one hand, read: no font loader, but complicated on the other, for instance because we have dynamic scaling. In this chapter we discuss what data is stored in glyphs, what primitives are involved, and how loading takes place. Because a lot can be done in Lua and because there are no standards involved, we don't need to discuss how a macro package is supposed to deal with all this; one can consider Con $\TeX$ t as a reference implementation if needed.

Removing the font loader and backend had relatively little impact on Con $\TeX$ t because we already did most in Lua, but as we developed LuaMeta $\TeX$  both subsystems evolved further. Especially moving more backend processing to Lua had some impact on performance but in the end the engine is much faster so we gained that back. Additions to the font system, like dynamic scaling of course have impact too but we could also limit the amount of fonts that get loaded which compensates for any loss in performance. The most complicated and demanding part of the backend code is that what deals with fonts: sharing, subsetting, devirtualizing, scaling, effects like weight, slanting, expansion, accuracy, accessibility, . . . , all of that has to be dealt with.

In this chapter we discuss a few aspects like primitives, defining fonts, Lua helpers, and virtual fonts, but for a more complete picture one really has to read the documents that describe how all evolved, how fonts are used in Con $\TeX$ t as well as look at how we apply all this. There is no reason to repeat everything here, especially because for most users this is not something they need to know. There are dedicated manuals and articles that cover different aspects.

### 8.2 Primitives

#### 8.2.1 Basic properties

Although primitives are discussed in their own chapter we repeat some here because it impacts following sections. Let's start with the commands that change the look and feel of a font:

```
\begingroup                glyphs represent characters \endgroup
\begingroup \glyphscale 1200 glyphs represent characters \endgroup
```

```

\begingroup \glyphxscale 1200 glyphs represent characters \endgroup
\begingroup \glyphyscale 800 glyphs represent characters \endgroup
\begingroup \glyphslant 200 glyphs represent characters \endgroup
\begingroup \glyphweight 200 glyphs represent characters \endgroup

```

This results in:

```

glyphs represent characters
glyphs represent characters
glyphs represent characters
glyphs represent characters
glyphs represent characters

```

These parameters are applied to glyphs that get added to the current list of nodes. Whenever the engine (or the Lua end) needs a dimension, two scales have to be applied, depending on the dimension being horizontal or vertical. Sometimes the slant and weight also have to be taken into account. Later we will see that we have additional math scaling so you can imagine that applying a handful of scales has a bit of impact on the code and also performance. However, the later will not be noticed because computers are fast enough.

Here is how we can apply the scaling factors to dimensions:

```

{\glyphxscale 1500 \the\glyphxscaled 100pt} and
{\glyphyscale 750 \the\glyphyscaled 100pt} and
{\glyphscale 1500 \glyphxscale 500 \the\glyphxscaled 100pt}

```

We get: **150.0pt** and **75.0pt** and **75.0pt**. In scenarios like these you need to keep in mind that the currently set scales also apply. The main reason why we use these 1000 based factor is that it is the way T<sub>E</sub>X does things. We could have used posits instead but those were added later so for now it's factors that dominate.

## 8.2.2 Specifications

A font is loaded at a specific size, so these properties start from that: the design size and the requested size which results in a scaling factor. Every font has a number so here we have:

```

\tf \the \fontid \font \hskip1cm
\bf \the \fontid \font \hskip1cm
\sl \the \fontid \font

```

```
1      4      7
```

A set of settings can be combined in specification, here `\font` is the current font, from which the specification takes the identifier.

```

\fontspecdef \MyFontA \font xscale 2000 yscale 800 weight 200 slant 200 \relax
\fontspecdef \MyFontB \font all 1000 1500 800 250 150 \relax

```

```

\begingroup \MyFontA Is this neat or not? \endgroup
\begingroup \MyFontB Is this neat or not? \endgroup

```

***Is this neat or not?***

***Is this neat or not?***

Instead of an id an already defined specification can be given in which case we start from a copy:

```
\fontspecdef \MyFontA 2 all 1000
\fontspecdef \MyFontB \MyFontA xscale 1200
```

Say that we have:

```
\fontspecdef\MyFoo\font xscale 1200 \relax
```

The four properties of such a specification can then be queried as follows:

```
[\the\fontspecid      \MyFoo]
[\the\fontspecscale   \MyFoo]
[\the\fontspecxscale  \MyFoo]
[\the\fontspecyscale  \MyFoo]
[\the\fontspecsize    \MyFoo]
[\fontspecifiedname   \MyFoo]
```

```
[1] [1000] [1200] [1000] [10.0pt] [Serif sa 1]
```

A font specification obeys grouping but is not a register. Like `\integerdef` and `\dimendef` it is just a control sequence with a special meaning.

If you read about compact font mode in ConT<sub>E</sub>Xt, this is what we're using there. It started out by more aggressive sharing and scaling but eventually all five properties were integrated in a fast font switch. However, setting these five properties, even with one command has some overhead because they are saved on the save stack. Okay, that was a bit of a lie: no one will notice that overhead:

```
\fontspecdef \MyFontA \font
  scale 1100 xscale 2000 yscale 800 weight 200 slant 200
\relax
\fontspecdef \MyFontB \font
  scale 1200 xscale 1000 yscale 200 weight 100 slant 100
\relax
```

A 100.000 times `{\MyFontA\MyFontB}` grouped expansion takes 0.02 seconds runtime on my 2018 laptop, which is just noise once we start processing text: 100.000 times `{\MyFontA efficient \MyFontB efficient}` takes 1.4 seconds and 100.000 times `{\MyFontA test \MyFontB test}` takes 0.4 seconds. Guess why.

### 8.2.3 Offsets

These two parameters control the horizontal and vertical shift of glyphs with, when applied to a stretch of them, the horizontal offset probably being the least useful. The values default to the currently set values. Here is a ConT<sub>E</sub>Xt example:

```
\ruledhbox \bgroup
  \ruledhbox {\glyph yoffset 1ex xoffset -.5em 123}
  \ruledhbox {\glyph yoffset 1ex                      125}
\ruledhbox \bgroup
```

```

baseline
\glyphyoffset 1ex \glyphxscale 800 \glyphyscale \glyphxscale
raised%
\egroup
\egroup

```

Visualized:



## 8.2.4 Math scales and identifiers

More details about fonts in math mode can be found in the chapters about math and primitives so here we just mention a few of these primitives. The internal `\glyphtextscale`, `\glyphscriptscale` and `\glyphscriptscriptscale` registers can be set to enforce additional scaling of math, like this:

```

$ a = b^2 = c^{d^2}$
$\glyphtextscale 800 a = b^2 = c^{d^2}$
$\glyphscriptscale 800 a = b^2 = c^{d^2}$
$\glyphscriptscriptscale 800 a = b^2 = c^{d^2}$

```

You can of course set them all in any mix as long as the value is larger than zero and doesn't exceed 1000. In ConT<sub>E</sub>Xt we use this for special purposes so don't mess with it there, as there can be unexpected (but otherwise valid) side effects.

```

a = b^2 = c^{d^2}
a = b^2 = c^{d^2}
a = b^2 = c^{d^2}
a = b^2 = c^{d^2}

```

The next few reported values depend on the font setup. A math font can be loaded at a certain scale and further scaled on the fly. An open type math font comes with recommended script and script script scales and gets passed to the engine scaled. The values reported by `\mathscale` are *additional* scales.

```

$\the\mathscale\textfont \zerocount$
$\the\mathscale\scriptfont \zerocount$
$\the\mathscale\scriptscriptfont\zerocount$

```

gives: 1000 1000 1000

In math mode the font id depends on the style because there we have a family of three related fonts or the same font with different scales. In this document we get the following identifiers:

```

$\the\mathstylefontid\scriptscriptstyle \fam$
$\the\mathstylefontid\scriptstyle \fam$
$\the\mathstylefontid\textstyle \fam$

```

Gives: 2 2 2, which is no surprise because we use the same font for all sizes combined with the smaller field options discussed later. In ConT<sub>E</sub>Xt math uses compact font mode with in-place scaling by default.

## 8.2.5 Scaled fontdimensions

When you use `\glyphyscale`, `\glyphxscale` and/or `\glyphyscale` the font dimensions also scale. The values that are currently used can be queried:

| dimension                            | scale | xscale | yscale |
|--------------------------------------|-------|--------|--------|
| <code>\scaledewidth</code>           | *     | *      |        |
| <code>\scaledexheight</code>         | *     |        | *      |
| <code>\scaledextraspacer</code>      | *     | *      |        |
| <code>\scaledinterwordshrink</code>  | *     | *      |        |
| <code>\scaledinterwordspace</code>   | *     | *      |        |
| <code>\scaledinterwordstretch</code> | *     | *      |        |
| <code>\scaledslantperpoint</code>    | *     | *      |        |

The next table shows the effective sized when we scale by 2000. The last two columns scale twice: the shared scale and the x or y scale.

|                                      |          |         |          |          |          |
|--------------------------------------|----------|---------|----------|----------|----------|
| <code>\scaledewidth</code>           | 20.0     | 20.0    | 10.0     | 40.0     | 20.0     |
| <code>\scaledexheight</code>         | 10.38086 | 5.19043 | 10.38086 | 10.38086 | 20.76172 |
| <code>\scaledextraspacer</code>      | 2.11914  | 2.11914 | 1.05957  | 4.23828  | 2.11914  |
| <code>\scaledinterwordshrink</code>  | 2.11914  | 2.11914 | 1.05957  | 4.23828  | 2.11914  |
| <code>\scaledinterwordspace</code>   | 6.35742  | 6.35742 | 3.17871  | 12.71484 | 6.35742  |
| <code>\scaledinterwordstretch</code> | 3.17871  | 3.17871 | 1.58936  | 6.35742  | 3.17871  |
| <code>\scaledslantperpoint</code>    | 0.0      | 0.0     | 0.0      | 0.0      | 0.0      |

## 8.2.6 Character properties

The `\fontcharwd`, `\fontcharht`, `\fontchardp` and `\fontcharic` give access to character properties. To this repertoire LuaMetaTeX adds the top and bottom accent accessors `\fontcharta` and `\fontcharba` that came in handy for tracing. You pass a font reference and character code. Normally only OpenType math fonts have this property.

## 8.2.7 Glyph options

In LuaTeX the `\noligs` and `\nokerns` primitives suppress these features but in LuaMetaTeX these primitives are gone. They are replaced by a more generic control primitive `\glyphoptions`. This numerical parameter is a bitset with the following fields:

|            |                        |            |                     |
|------------|------------------------|------------|---------------------|
| 0x00000000 | normal                 | 0x00000800 | mathsitalicstoo     |
| 0x00000001 | noleftligature         | 0x00001000 | mathartifact        |
| 0x00000002 | norightligature        | 0x00002000 | weightless          |
| 0x00000004 | noleftkern             | 0x00004000 | spacefactoroverload |
| 0x00000008 | norightkern            | 0x00008000 | checktoddler        |
| 0x00000010 | noexpansion            | 0x00010000 | checktwin           |
| 0x00000020 | noprotrusion           | 0x00020000 | istoddler           |
| 0x00000040 | noitaliccorrection     | 0x00040000 | iscontinuation      |
| 0x00000080 | nozeroitaliccorrection | 0x00080000 | keepspace           |
| 0x00000100 | applyoffset            | 0x01000000 | userfirst           |
| 0x00000200 | applyoffset            | 0x40000000 | userlast            |
| 0x00000400 | mathdiscretionary      |            |                     |

The effects speak for themselves. They provide detailed control over individual glyph, this because the current value of this option is stored with glyphs. In ConTeXt we have commands that set flags

like that and also make sure that there is no interference in setting them. it's good to know that some of these options are there so that we can properly demonstrate, discuss and document LuaMetaT<sub>E</sub>X behavior. The current value of this parameter is 0x18080 but that can of course change because we experiment with options and bit positions might change over time, which is why we can query the engine.

## 8.3 Nodes

This chapter is not about nodes so we keep this section short. A glyph node is an important one and a page easily has a few thousand of them. When a list that has glyphs nodes is processed, depending on the font quite some passes over that list are made in order to sort out substitutions, alternatives and ligatures as well as font kerning and anchoring. When the paragraph is constructed these glyphs are consulted and dimensions and expansion properties are accessed and scaling can happen. These glyph nodes are among the largest and have many fields. To what extend you can use these fields depends on the macro package and the reason is that some of these fields also affect the backend and the backend is provided by the macro package. When the script/language combination that you use supports hyphenation, there can be discretionary nodes that have a pre, post and/or replace component set that are node lists that can contain glyph nodes and whenever we mess around with glyphs we also need to check these.

The most important fields are font and character, as these uniquely point to what shape is used. That also means that at the Lua end we can have more information than T<sub>E</sub>X needs and can do things that T<sub>E</sub>X in its role as constructor is unaware of. The par builder doesn't really care what it deals with, it only needs dimensions and maybe some properties.

The data, state, script and protected fields are used for instance by ConT<sub>E</sub>Xt and in particular the font handler. There are primitives that can query and set these fields, like `\glyphdatafield`, `\glyphscriptfield` and `\glyphstatefield`.

These primitives can be used to set an additional glyph properties. Of course it's very macro package dependent what is done with that. It started with just the first one as experiment, simply because we had some room left in the glyph data structure. It's basically an single attribute. Then, when we got rid of the ligature pointer we could either drop it or use that extra field for some more, and because ConT<sub>E</sub>Xt already used the data field, that is what happened. The script and state fields are shorts, that is, they run from zero to 0xFFFF where we assume that zero means 'unset'. Although they can be used for whatever purpose their use in ConT<sub>E</sub>Xt is fixed. So far for a historical note.

The language field is used by the hyphenator but can also be used by the macro package. The lhmin and rhmin are only useful for the hyphenator and these values are set by the language mechanisms and primitives. The discpart bitset registers what the engine did which can be handy for tracing.

We already mentioned scales, slant and weight and these go to fields scale, xscale, yscale, slant and weight. The expansion, raise, left, right, xoffset and yoffset can be set by T<sub>E</sub>X but also by the font handler. Messing with any of these fields at the T<sub>E</sub>X end is easy but one really should take into account what the macro packages needs them for and does with them at the Lua end and in the backend. In that respect LuaMetaT<sub>E</sub>X lets the user free but it also means that you cannot expect macro packages (assuming that ConT<sub>E</sub>Xt is not the only user) to behave the same.

The various math subsystems use properties, group and index and again this also macro package specific. The options bitset controls all kind of processes in the engine when it comes to using glyphs (user level `\glyphoptions`) as do control and hyphenate.

It would take many pages to explain all this so again we just refer to how ConT<sub>E</sub>Xt uses these fields, the way they can be set from T<sub>E</sub>X and accessed in Lua. In the end, all the users see of this is shapes anyway, while macro packages integrate and present these as features.

## 8.4 Loading

A font is normally defined by `\font` which in LuaMetaT<sub>E</sub>X is just a trigger for a callback. You can even do without that primitive because you can load a font and then use `\setfontid` or the previously mentioned specification to switch to a font. The callback, discussed in the callbacks chapter, gets a name and size, and is supposed to return a font identifier. You can use the name to locate and load a font, register the font using the following function, which gives you an identifier that satisfies the callback.

```
function font.define ( <t:table> font, <t:integer> id )
    return <t:integer> id
end
```

with respect to `\font` it's good to know that the engine accept a braced argument as a font name:

```
\font\myfont = {My Fancy Font}
```

This allows for embedded spaces, without the need for double quotes. Macro expansion takes place inside the argument. Although in ConT<sub>E</sub>Xt LMTX we don't use the `\font` for defining fonts, it still can be uses.

The font table is mandate but the identifier is optional. The table has the following fields, most of which concern math. The name field is mandate because it is needed in various feedback scenarios.

| key               | type    | description  |
|-------------------|---------|--|
| name              | string  | metric (file) name                                       |
| original          | string  | the name used in logging and feedback                    |
| designsize        | number  | expected size (default: 655360 == 10pt)                  |
| size              | number  | the required scaling (by default the same as designsize) |
| compactmath       | boolean | use the smaller fields in lookups                        |
| mathcontrol       | bitset  | this controls various options in the math engine         |
| textcontrol       | bitset  | this controls various options in the text engine         |
| nomath            | boolean | don't check for math parameters and properties           |
| characters        | table   | the defined glyphs of this font                          |
| fonts             | table   | locally used fonts                                       |
| parameters        | table   | parameters by index and/or key                           |
| MathConstants     | table   | OpenType math parameter                                  |
| hyphenchar        | number  | default: T <sub>E</sub> X's <code>\hyphenchar</code>     |
| skewchar          | number  | default: T <sub>E</sub> X's <code>\skewchar</code>       |
| textscale         | number  | scale applied to math text                               |
| scriptscale       | number  | scale applied to math script                             |
| scriptscriptscale | number  | scale applied to math script script                      |
| textxscale        | number  | horizontal scale applied to math text                    |
| scriptxscale      | number  | horizontal scale applied to math script                  |

|                                 |        |  |
|---------------------------------|--------|--|
| <code>scriptxscriptscale</code> | number | horizontal scale applied to math script script |
| <code>textyscale</code>         | number | vertical scale applied to math text            |
| <code>scriptyscale</code>       | number | vertical scale applied to math script          |
| <code>scriptscriptscale</code>  | number | vertical scale applied to math script script   |
| <code>textweight</code>         | number | weight applied to math text                    |
| <code>scriptweight</code>       | number | weight applied to math script                  |
| <code>scriptscriptweight</code> | number | weight applied to math script script           |

There are three tables that need their own explanation. The `parameters` table is a hash with mixed key types. There are seven possible string keys, as well as a number of integer indices. The seven strings are actually used instead of the bottom seven indices, because that gives a nicer user interface. There are additional indexed entries possible for math fonts but nowadays one will use OpenType math fonts so these no longer make sense.

| name                      | index |
|---------------------------|-------|
| <code>slant</code>        | 1     |
| <code>space</code>        | 2     |
| <code>spacestretch</code> | 3     |
| <code>spaceshrink</code>  | 4     |
| <code>xheight</code>      | 5     |
| <code>quad</code>         | 6     |
| <code>extraspace</code>   | 7     |

The `characters` table can be pretty large when we have OpenType fonts. In ConT<sub>E</sub>Xt we use Unicode as encoding which means that glyphs are organized as such. This also means that we have a hash and not an indexed array due to gaps. There can be more data in the glyph sub tables than the engine needs because the engine only picks up those that it needs. You can also later decide to pass additional properties and even glyphs to the engine, but changes can of course have consequences because at some point the backend will pick up data and use that. Additions are fine but changes have to be consistent. Of course it all depends on how you implement a backend.

When a character in the input is turned into a glyph node, it gets a character code that normally refers to an entry in that table. For proper paragraph building and math rendering the fields in the tables below can best be present in an entry in the `characters` table. As said, you can of course add all kind of extra fields. The engine only uses those that it needs for typesetting a paragraph or formula. The sub tables that define ligatures and kerns are also hashes with integer keys, and these indices should point to entries in the main `characters` table. The fields common to text and math characters are: `callback`, `compression`, `depth`, `expansion`, `height`, `italic`, `kerns`, `leftprotrusion`, `ligatures`, `rightprotrusion`, `tag`, `width`.

Providing ligatures and kerns via this table permits T<sub>E</sub>X to construct ligatures and add inter-character kerning. However, normally you will use an OpenType font in combination with Lua code that does this. In ConT<sub>E</sub>Xt we have base mode that uses the engine, and node mode that uses Lua. A mono spaced font normally has no ligatures and inter character kerns and is normally not processed at all.

We can group the parameters. All characters have the following base set. It must be noted here that OpenType doesn't have a `italic` property and that the `height` and `depth` are also not part of the design: one can choose to derive them from the bounding box.

| key | type | description |
|-----|------|-------------|
|-----|------|-------------|

|        |        |                                     |
|--------|--------|-------------------------------------|
| width  | number | width in sp (default 0)             |
| height | number | height in sp (default 0)            |
| depth  | number | depth in sp (default 0)             |
| italic | number | italic correction in sp (default 0) |

There are four parameters that are more optional and relate to advanced optical paragraph optimization:

| key             | type   | description                                |
|-----------------|--------|--|
| leftprotruding  | number | left protruding factor ( <b>\lpcode</b> )  |
| rightprotruding | number | right protruding factor ( <b>\rpcode</b> ) |
| expansion       | number | expansion factor ( <b>\efcode</b> )        |
| compression     | number | compression factor ( <b>\cfcode</b> )      |

The left and right protrusion factors as well as the expansion factor are comparable to the ones introduced by pdf $\TeX$ , but compression is new and complements expansion. In LuaMeta $\TeX$  the expansion mechanism is also available in math. You might have noticed that we don't have expansion related parameters in the main font table. This is because we have a more dynamic model. These values are anyway only used when **\protrudechars** and/or **\adjustspacing** are set. The later can also be controlled by so called par passes and thereby applied more selectively. Because setting these fields using specific glyph properties can take time, it is also possible to delay these settings till a dedicated callback is triggered when they are needed.

From  $\TeX$  we inherit the following tables. Ligatures are only used in so call base mode, when the engine does the font magic. Kerns are used in base mode text and optionally in math.

| key       | type  | description            |
|-----------|-------|------------------------|
| ligatures | table | ligaturing information |
| kerns     | table | kerning information    |

The next fields control the engine and are a variant on  $\TeX$ 's tfm tag property. In a future we might provide a bit more (local) control although currently we see no need. Originally the tag and next field were combined into a packed integer but in current LuaMeta $\TeX$  we have a 32 bit tag and the next field moved to the math blob as it only is used as variant selector.

| key | type   | description                            |
|-----|--------|--|
| tag | number | a bitset, currently not really exposed |

In a math font characters have many more fields: bottomanchor, bottomleft, bottommargin, bottomovershoot, bottomright, extensible, flataccent, innerlocation, innerxoffset, inneryoffset, keepbase, leftmargin, mathkerns, mirror, parts, rightmargin, smaller, topanchor, topleft, topmargin, topovershoot, topright.

| key        | type   | description                                       |
|------------|--------|---|
| smaller    | number | the next smaller math size character              |
| mirror     | number | a right to left alternative                       |
| flataccent | number | an accent alternative with less height (OpenType) |
| next       | number | 'next larger' character index                     |

|                  |        |   |
|------------------|--------|---|
| toleft           | number | alternative script kern                           |
| topright         | number | alternative script kern                           |
| bottomleft       | number | alternative script kern                           |
| bottomright      | number | alternative script kern                           |
| topmargin        | number | alternative accent calculation margin             |
| bottommargin     | number | alternative accent calculation margin             |
| leftmargin       | number | alternative accent calculation margin             |
| rightmargin      | number | alternative accent calculation margin             |
| topovershoot     | number | accent width tolerance                            |
| bottomovershoot  | number | accent width tolerance                            |
| topanchor        | number | horizontal top accent alignment position          |
| bottomanchor     | number | horizontal bottom accent alignment position       |
| innerlocation    | string | left or right                                     |
| innerxoffset     | number | radical degree horizontal position                |
| inneryoffset     | number | radical degree vertical position                  |
| parts            | table  | constituent parts of an extensible                |
| partsitalic      | number | the italic correction applied with the extensible |
| partsorientation | number | horizontal or vertical                            |
| mathkerns        | table  | math cut-in specifications                        |
| extensible       | table  | stretch a fixed width accent to fit               |

In LuaMetaTeX combined with ConTeXt MkXL we go beyond OpenType math and have more fields here than in LuaTeX. In ConTeXt those values are set with so called tweaks and defined in so called font goody files. This relates to the extended math rendering engine in LuaMetaTeX.

Bidirectional math is also supported and driven by (in ConTeXt speak) tweaks which means that it has to be set up explicitly as it uses a combination of fonts. The `mirror` field points to an alternative glyph. The `smaller` field points to a script glyph alternative and that glyph can then point to a script script one (in OpenType speak `ssty` alternates respectively one 1 and 2). In ConTeXt is also uses specific features of the font subsystems that hook into the backend where we have a more advanced virtual font subsystem than in LuaTeX. Because this is macro package dependent it will not be discussed here.

Here is the character ‘f’ (decimal 102) in the font `cmr10` at 10pt. The numbers that represent dimensions are in scaled points. Of course you will use Latin Modern OpenType instead but the principles are the same:

```
[102] = {
  ["width"]  = 200250,
  ["height"] = 455111,
  ["depth"]  = 0,
  ["italic"] = 50973,
  ["kerns"]  = {
    [63] = 50973,
    [93] = 50973,
    [39] = 50973,
    [33] = 50973,
    [41] = 50973
  }
}
```

```

},
["ligatures"] = {
  [102] = { ["char"] = 11, ["type"] = 0 },
  [108] = { ["char"] = 13, ["type"] = 0 },
  [105] = { ["char"] = 12, ["type"] = 0 }
}
}

```

In ConT<sub>E</sub>Xt, when they are really needed, we normally turn these traditional eight bit fonts into emulated OpenType (Unicode) fonts so there you will only encounter tables like this when we process a font in base mode.

Two very special string indexes can be used also: `leftboundary` is a virtual character whose ligatures and kerns are used to handle word boundary processing. `rightboundary` is similar but not actually used for anything (yet).

The values of `topanchor`, `bottomanchor` and `mathkern` are used only for math accent and superscript placement, see page ?? in this manual for details. The italic corrections are a story in themselves and discussed in detail in other manuals. The additional parameters that deal with kerns, margins, overshoots, inner anchoring, etc. are engine specific and not part of OpenType. More information can be found in the ConT<sub>E</sub>Xt distribution; they relate the upgraded math engine project by Mikael and Hans.

A math character can have a `next` field that points to a next larger shape. However, the presence of `extensible` will overrule `next`, if that is also present. The `extensible` field in turn can be overruled by `parts`, the OpenType version. The `extensible` table is very simple:

| key | type   | description                |
|-----|--------|----------------------------|
| top | number | top character index        |
| mid | number | middle character index     |
| bot | number | bottom character index     |
| rep | number | repeatable character index |

The `parts` entry is an array of components. Each of those components is itself a hash of up to five keys:

| key      | type   | description  |
|----------|--------|--|
| glyph    | number | character index                                      |
| extender | number | (1) if this part is repeatable, (0) otherwise        |
| start    | number | maximum overlap at the starting side (scaled points) |
| end      | number | maximum overlap at the ending side (scaled points)   |
| advance  | number | advance width of this item (width is default)        |

The traditional (text and math) kerns table is a hash indexed by character index (and ‘character index’ is defined as either a non-negative integer or the string value `rightboundary`), with the values of the kerning to be applied, in scaled points.

The traditional (text) ligatures table is a hash indexed by character index (and ‘character index’ is defined as either a non-negative integer or the string value `rightboundary`), with the values being yet another small hash, with two fields:

| key  | type   | description                                   |
|------|--------|---|
| type | number | the type of this ligature command (default 0) |
| char | number | the character index of the resultant ligature |

The char field in a ligature is required. The type field inside a ligature is the numerical or string value of one of the eight possible ligature types supported by T<sub>E</sub>X. When T<sub>E</sub>X inserts a new ligature, it puts the new glyph in the middle of the left and right glyphs. The original left and right glyphs can optionally be retained, and when at least one of them is kept, it is also possible to move the new ‘insertion point’ forward one or two places. The glyph that ends up to the right of the insertion point will become the next ‘left’.

| textual (Knuth)                    | number | string                     | result            |
|------------------------------------|--------|----------------------------|-------------------|
| <code>l + r =: n</code>            | 0      | <code>=:</code>            | <code> n</code>   |
| <code>l + r =:   n</code>          | 1      | <code>=:  </code>          | <code> nr</code>  |
| <code>l + r  =: n</code>           | 2      | <code> =:</code>           | <code> ln</code>  |
| <code>l + r  =:   n</code>         | 3      | <code> =:  </code>         | <code> lnr</code> |
| <code>l + r =:  &gt; n</code>      | 5      | <code>=:  &gt;</code>      | <code>n r</code>  |
| <code>l + r  =:&gt; n</code>       | 6      | <code> =:&gt;</code>       | <code>l n</code>  |
| <code>l + r  =:  &gt; n</code>     | 7      | <code> =:  &gt;</code>     | <code>l nr</code> |
| <code>l + r  =:  &gt;&gt; n</code> | 11     | <code> =:  &gt;&gt;</code> | <code>ln r</code> |

The default value is 0, and can be left out. That signifies a ‘normal’ ligature where the ligature replaces both original glyphs. In this table the `|` indicates the final insertion point.

The third table has the MathConstants as the camel case name suggests. These are not discussed here. The fonts table relates to virtual fonts that are discussed later.

## 8.5 Helpers

Without argument this function returns the current font identifier and when an identifier is passed that one is made current.

```
function font.current ( <t:nil> | <t:integer> )
  -- no return value
end
```

This returns the maximum font identifier in use:

```
function font.max ( )
  return <t:integer> -- identifier
end
```

This one defines a font but needs an identifier, for instance reserved by `font.nextid`. The table is the same as with `font.define`.

```
function font.setfont ( <t:integer> identifier, <t:table> data )
  -- no return value
end
```

The next function can be used to add characters to a font. The table is the same as the table used when defining the characters in a font. The identifier must be known.

```
function font.addcharacters ( <t:integer> identifier, <t:table> characters )
    -- no return value
end
```

When protrusion or expansion data is needed for a character in a font and the relevant values are not yet known, a callback can be triggered and the next function can then be used to assign these.

```
function font.addquality (
    <t:integer> identifier,
    <t:table> characters
)
    -- no return value
end
```

The table looks like this:

```
{
    [index] = {
        leftprotrusion = <t:integer>,
        rightprotrusion = <t:integer>,
        expansion      = <t:integer>,
        compression    = <t:integer>,
    },
    ...
}
```

Sometimes it can be handy to check what the next identifier will be. The optional boolean, when true, makes that the font is allocated.

```
function font.nextid ( <t:nil> | <t:boolean> )
    return <t:integer> -- identifier
end
```

This function does a lookup by name and returns the font identifier when it's known:

```
function font.id ( <t:string> name )
    return <t:integer> -- identifier
end
```

The value that gets returned or is assigned is always an integer because that is what these parameters are: scaled dimensions, percentages, factors.

```
function font.getfontdimen (
    <t:integer> identifier,
    <t:integer> parameter
)
    return <t:integer> -- value
end
```

```
function font.setfontdimen (
    <t:integer> identifier,
    <t:integer> parameter,
```

```

    <t:integer> value
)
-- no return value
end

```

This one returns the properties that relate to a `\fontspecdef`:

```

function font.getfontspec ( <t:string> name )
    return
        <t:integer>, -- identifier
        <t:integer>, -- scale
        <t:integer>, -- xscale
        <t:integer>, -- yscale
        <t:integer>, -- slant
        <t:integer>  -- weight
end

```

Math characters are not really defined along with a font but their family can bind them to one. However, in ConT<sub>E</sub>Xt we have them decoupled and families are assigned fonts when the need is there.

```

function font.getmathspec ( )
    return
        <t:integer>, -- class
        <t:integer>, -- family
        <t:integer>  -- character
end

```

Internally a math font parameter has a number. This function returns that number plus a boolean indicating if we have an variable that is not officially in OpenType math but an addition to the Lua-MetaT<sub>E</sub>X engine.

```

function font.getmathindex ( <t:string> | <t:number> )
    return
        <t:number>  -- index
        <t:boolean> -- engine
end

```

These two don't operate on a font but multiply the given value by the `\glyphscale` and `\glyphxscale` respectively `\glyphyscale`.

```

function font.xscaled ( <t:number> value)
    return <t:number> -- scaled value
end

function font.yscaled ( <t:number> value)
    return <t:number> -- scaled value
end

```

Like in other places the engine can report what fields we have, which is handy when we want to check manuals like this one.

```

function font.getparameterfields ( ) return <t:table> end

```

```
function font.getfontfields      ( ) return <t:table> end
function font.gettextcharacterfields ( ) return <t:table> end
function font.getmathcharacterfields ( ) return <t:table> end
```

## 8.6 Virtual fonts

Virtual fonts have been introduced in  $\text{T}_{\text{E}}\text{X}$  because they permit combining fonts and constructing for instance accented characters from several glyphs and they are what one nowadays tags as a ‘cool’ feature, especially because in  $\text{LuaT}_{\text{E}}\text{X}$  we can use this mechanism runtime. The nice thing is that because all that  $\text{T}_{\text{E}}\text{X}$  needs is dimensions, the hard work is delegated to the backend which means that the front end can be agnostic when it comes to virtual fonts.

So, in the beginning they were mostly used for providing a direct mapping from for instance accented characters onto a glyph but we use it for a lot of other situations, like math. But keep in mind that because we basically define the backend ourselves and because we also control everything fonts, we can go way further in  $\text{ConT}_{\text{E}}\text{Xt}$  than in other engines and macro packages.

A character is virtual when it has a commands array as part of the data. A virtual character can itself point to virtual characters but be careful with nesting as you can create loops and overflow the stack (which often indicates an error anyway).

At the font level there can be an (indexed) fonts table. The values are one- or two-key hashes themselves, each entry indicating one of the base fonts in a virtual font. In case your font is referring to itself in for instance a virtual font, you can use the slot command with a zero font reference, which indicates that the font itself is used. So, a table looks like this:

```
fonts = {
  { name = "ptmr8a", size = 655360 }, -- referenced as font 1
  { name = "psyr", size = 600000 }, -- referenced as font 2
  { id = 38 } -- referenced as font 3
}
```

The first referenced font (at index 1) in this virtual font is ptmr8a loaded at 10pt, and the second is psyr loaded at a little over 9pt. The third one is a previously defined font that is known to  $\text{LuaMetaT}_{\text{E}}\text{X}$  as font id 38. The array index numbers are used by the character command definitions that are part of each character.

However, the only place in  $\text{ConT}_{\text{E}}\text{Xt}$  where we really need this fonts table is in some math fonts where we, also as illustration and as recognition of past work, assemble a Unicode math font from sort of obsolete Type1 fonts. In most cases the virtual glyphs use glyphs that are also in the font. In that case we can use id zero which is resolved to the font identifiers of the font itself.

The commands array is a hash where each item is another small array, with the first entry representing a command and the extra items being the parameters to that command. The frontend is only interested in the dimensions, ligatures and kerns of a font, which is the reason why the  $\text{T}_{\text{E}}\text{X}$  engine didn’t have to be extended when virtual fonts showed up: dealing with it is up to the driver that comes after the backend. The first block in the next table is what the standard mentions. These two engines also support the special and  $\text{LuaT}_{\text{E}}\text{X}$  brings the pdf and pdfmode commands but in  $\text{LuaMetaT}_{\text{E}}\text{X}$  we dropped all three and also  $\text{LuaT}_{\text{E}}\text{X}$ ’s image.

But ... in  $\text{LuaMetaT}_{\text{E}}\text{X}$  there is no backend built in but we might assume that the one provided deals with the standard entries. However, a provided backend can provide more and that is indeed what

happens in ConT<sub>E</sub>Xt. Because we no longer have compacting (of passed tables) and unpacking (when embedding) of these tables going on we stay in the Lua domain. None of the virtual specification is ever seen in the engine.

| command | arguments | type             | description  |
|---------|-----------|------------------|--|
| font    | 1         | number           | select a new font from the local fonts table   |
| char    | 1         | number           | typeset this character number from the current font, and move right by the character's width                         |
| slot    | 2         | 2 numbers        | a shortcut for the combination of a font and char command  |
| push    | 0         |                  | save current position  |
| pop     | 0         |                  | pop position   |
| rule    | 2         | 2 numbers        | output a rule $ht * wd$ , and move right.  |
| down    | 1         | number           | move down on the page  |
| right   | 1         | number           | move right on the page   |
| nop     | 0         |                  | do nothing   |
| node    | 1         | node             | output this node (list), and move right by the width of this list  |
| lua     | 1         | string, function | execute a Lua script when the glyph is embedded; in case of a function it gets the font id and character code passed |
| comment | any       | any              | the arguments of this command are ignored  |

The default value for font is always 1 at the start of the commands array. Therefore, if the virtual font is essentially only a re-encoding, then you do usually not have created an explicit 'font' command in the array. Rules inside of commands arrays are built up using only two dimensions: they do not have depth. For correct vertical placement, an extra down command may be needed. Regardless of the amount of movement you create within the commands, the output pointer will always move by exactly the width that was given in the width key of the character hash. Any movements that take place inside the commands array are ignored on the upper level.

In addition to the above in ConT<sub>E</sub>Xt we have use, left, up, offset, stay, compose, frame, line, inspect, trace and a plugin feature so that we can add more commands (which we do). These not only provide more advanced trickery but also make for smaller command tables. For some features we don't even need virtual magic but have additional parameters in the glyph tables. But all that is not part of the engine and its specification so it will be discussed elsewhere.

## 8.7 Callbacks

The traditional T<sub>E</sub>X ligature and kerning routines are build into the engine but anything more (like OpenType rendering) has to be implemented in Lua. The same is true for math: the engine has some expectations, for instance with respect to script and script script sizes, larger sizes and extensibles and needs to know at least dimensions and slots in fonts in order to assemble the math. Actually there are additional scaling factors in play here because math has its own scaling demands.

## 8.8 Protrusion

This is more an implementation note. Compared to pdfT<sub>E</sub>X and LuaT<sub>E</sub>X the protrusion detection mechanism is enhanced a bit to enable a bit more complex situations. When protrusion characters are identified some nodes are skipped:

- zero glue
- penalties
- empty discretionaries
- normal zero kerns
- rules with zero dimensions
- math nodes with a surround of zero
- dir nodes
- empty horizontal lists
- local par nodes
- inserts, marks and adjusts
- boundaries
- whatsits

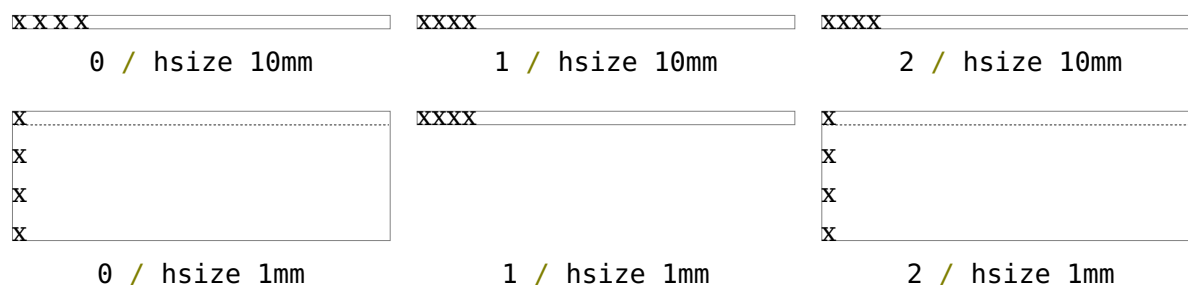
Because this can not be enough, you can also use a protrusion boundary node to make the next node being ignored. When the value is 1 or 3, the next node will be ignored in the test when locating a left boundary condition. When the value is 2 or 3, the previous node will be ignored when locating a right boundary condition (the search goes from right to left). This permits protrusion combined with for instance content moved into the margin:

```
\protrusionboundary1\llap{!\quad}«Who needs protrusion?»
```

## 8.9 Spaces

There are officially no spaces in  $\text{\TeX}$ , there is only glue. This is not problem, on the contrary, it is what makes the rendering so good. In  $\text{\ConTeXt}$  the backend can convert glue to spaces in a font but that's not an engine feature.

The `\nospaces` primitive can be used to overrule the usual `\spaceskip` related heuristics when a space character is seen in a text flow. The value 1 triggers no injection while 2 results in injection of a zero skip. In figure 8.1 we see the results for four characters separated by a space.



**Figure 8.1** The `nospaces` options.

You can, in  $\text{\ConTeXt}$ , see where spaces are added by enabling a visualizer: `\showmakeup[space]` does the trick, as in this paragraph. We see regular spaces as well as spaces that have a space factor applied (after punctuation).



languages



## 9 Languages

### 9.1 Introduction

Although languages play an important role in a macro package that doesn't mean that  $\text{T}_{\text{E}}\text{X}$  is busy with it. The engine only needs to know how to hyphenate and for that a number that identifies what patterns to use is sufficient. All the action happens in the hyphenator: what characters make words, how many characters are kept at the left and right, which symbols end up at the end or beginning of a line, what input combine into (normally) dashes, how do we penalize a hyphenation point, etc.

Where in regular  $\text{T}_{\text{E}}\text{X}$  we have special nodes that signal a language switch, and some shared variables that determine mentioned details, in  $\text{LuaT}_{\text{E}}\text{X}$  every glyph carries the language information, including those minima. In  $\text{LuaMetaT}_{\text{E}}\text{X}$  we put even more in a glyph by using a bitset of options. We also have some more character code bound properties. The  $\text{LuaT}_{\text{E}}\text{X}$  engines store the current state in the glyph and discretionary nodes.

You can find more practical information about languages in  $\text{ConT}_{\text{E}}\text{Xt}$  manuals than in this document because users seldom go low level. Before we discuss these low level aspect anyway, we discuss how we came thus far; for that we borrow from the  $\text{LuaT}_{\text{E}}\text{X}$  and  $\text{LuaMetaT}_{\text{E}}\text{X}$  manuals.

### 9.2 Evolution

$\text{LuaT}_{\text{E}}\text{X}$ 's internal handling of the characters and glyphs that eventually become typeset is quite different from the way  $\text{T}_{\text{E}}\text{X}82$  handles those same objects. The easiest way to explain the difference is to focus on unrestricted horizontal mode (i.e. paragraphs) and hyphenation first. Later on, it will be easy to deal with the differences that occur in horizontal and math modes.

In  $\text{T}_{\text{E}}\text{X}82$ , the characters you type are converted into char node records when they are encountered by the main control loop.  $\text{T}_{\text{E}}\text{X}$  attaches and processes the font information while creating those records, so that the resulting 'horizontal list' contains the final forms of ligatures and implicit kerning. This packaging is needed because we may want to get the effective width of for instance a horizontal box. No hyphenation is needed in that case.

When it becomes necessary to hyphenate words in a paragraph,  $\text{T}_{\text{E}}\text{X}$  converts (one word at time) the char node records into a string by replacing ligatures with their components and ignoring the kerning. Then it runs the hyphenation algorithm on this string, and converts the hyphenated result back into a 'horizontal list' that is consecutively spliced back into the paragraph stream. Keep in mind that the paragraph may contain unboxed horizontal material, which then already contains ligatures and kerns and the words therein are part of the hyphenation process.

Lets stress this: before  $\text{LuaT}_{\text{E}}\text{X}$  ligaturing and kerning took place during input, and hyphenation, combined with temporarily juggling ligatures and kerns, took place while building the paragraph. It's a selective process where hyphenation only takes place where it is expected to influence the line breaks.

Those char node records are somewhat misnamed, as they are glyph positions in specific fonts, and therefore not really 'characters' in the linguistic sense. In  $\text{T}_{\text{E}}\text{X}82$  there is no language information inside the char node records at all. Instead, language information is passed along using language `whatsit` nodes inside the horizontal list.

In LuaTeX and thereby LuaMetaTeX the situation is quite different. The characters you type are always converted into glyph node records with a special subtype to identify them as being intended as linguistic characters. LuaTeX stores the needed language information in those records, but does not do any font-related processing at the time of node creation. It only stores the index of the current font and a reference to a character in that font.

When it becomes necessary to typeset a paragraph, LuaTeX first inserts all hyphenation points right into the whole node list. Next, it processes all the font information in the whole list, creating ligatures and adjusting kerning, and finally it adjusts all the subtype identifiers so that the records are ‘glyph nodes’ from now on. Actually in LuaMetaTeX the subtype is no longer used to store the state but that is not relevant here.

In LuaMetaTeX we also have this separation but there is more control over when hyphenation is applied, what becomes en- and em-dashes, how penalties kick in, etc. There are some additional callbacks that can manipulate words as they are encountered and exceptions can be handled differently.

## 9.3 Characters, glyphs and discretionaries

TeX82 (including pdfTeX) differentiates between char nodes and lig nodes. The former are simple items that contained nothing but a ‘character’ and a ‘font’ field, and they lived in the same memory as tokens did. The latter also contained a list of components, and a subtype indicating whether this ligature was the result of a word boundary, and it was stored in the same place as other nodes like boxes and kerns and glues.

In LuaMetaTeX we no longer keep the list of components with the glyph node because we have to deal with more advanced scenarios in ‘node mode’, for instance in attaching vowels to stepwise constructed ligatures. Also, in OpenType ligatures are just a many to one mapping and the kind of ligatures that we see TeX fonts in OpenType often are achieved by kerning substituted single glyphs.

In LuaTeX, these two types are merged into one, somewhat larger structure called a glyph node. Besides having the old character, font, and component fields there are a few more, like ‘attr’, these nodes also contain a subtype, that codes four main types and two additional ghost types. For ligatures, multiple bits can be set at the same time (in case of a single-glyph word).

- `character`, for characters to be hyphenated: the lowest bit (bit 0) is set to 1.
- `glyph`, for specific font glyphs: the lowest bit (bit 0) is not set.
- `ligature`, for constructed ligatures bit 1 is set.

But while TeX86 has this construct, deconstruct and reconstruct model in LuaTeX we don’t do that so in the end this made little sense so we dropped it. We still have a (small) protection field that fulfills the job of signaling that we’re done with processing glyphs.

We now arrive at languages. The glyph nodes also contain language data, split into four items that were current when the node was created: the `\setlanguage` (15 bits), `\lefthyphenmin` (8 bits), `\righthyphenmin` (8 bits), and `\uchyph` (1 bit). In LuaMetaTeX we just use small dedicated fields instead.

Incidentally, LuaTeX allows 16383 separate languages, and words can be 256 characters long. The language is stored with each character. You can set `\firstvalidlanguage` to for instance 1 and make thereby language 0 an ignored hyphenation language. In LuaMetaTeX we have a more reasonable

allowance because we don't expect that many languages in one document, but we do permits longer words.

The new primitive `\hyphenationmin` can be used to signal the minimal length of a word. This value is stored with the (current) language.

Because the `\uchyph` value is saved in the actual nodes, its handling is subtly different from T<sub>E</sub>X82: changes to `\uchyph` become effective immediately, not at the end of the current partial paragraph. But this is true for more properties: for instance we store a penalty in a discretionary node and freeze glue in spaces, of course all at the price of using more memory.

Typeset boxes now always have their language information embedded in the nodes themselves, so there is no longer a possible dependency on the surrounding language settings. In T<sub>E</sub>X82, a mid-paragraph statement like `\unhbox0` would process the box using the current paragraph language unless there was a `\setlanguage` issued inside the box. In LuaT<sub>E</sub>X, all language variables are already frozen. Also, every list is hyphenated so that the font handler can do it's job taking that into account.

In traditional T<sub>E</sub>X the process of hyphenation is driven by `\lccodes`. In LuaT<sub>E</sub>X we made this dependency less strong. There are several strategies possible. When you do nothing, the currently used `\lccodes` are used, when loading patterns, setting exceptions or hyphenating a list.

When you set `\savingshyphcodes` to a value greater than zero the current set of `\lccodes` will be saved with the language. In that case changing a `\lccode` afterwards has no effect. However, you can adapt the set with:

```
\hjcode`a=`a
```

This change is global which makes sense if you keep in mind that the moment that hyphenation happens is (normally) when the paragraph or a horizontal box is constructed. When `\savingshyphcodes` was zero when the language got initialized you start out with nothing, otherwise you already have a set.

When a `\hjcode` is greater than 0 but less than 32 the value indicates the to be used length. In the following example we map a character (x) onto another one in the patterns and tell the engine that æ counts as two characters. Because traditionally zero itself is reserved for inhibiting hyphenation, a value of 32 counts as zero.

Here are some examples (we assume that French patterns are used):

|  |        |         |
|--|--------|---------|
|  | foobar | foo-bar |
| <code>\hjcode`x=`o</code>              | fxxbar | fxx-bar |
| <code>\lefthyphenmin 3</code>          | ædipus | ædi-pus |
| <code>\lefthyphenmin 4</code>          | ædipus | ædipus  |
| <code>\hjcode`æ=2</code>               | ædipus | ædi-pus |
| <code>\hjcode`i=32 \hjcode`d=32</code> | ædipus | ædipus  |

Carrying all this information with each glyph would give too much overhead and also make the process of setting up these codes more complex. A solution with `\hjcode` sets was considered but rejected because in practice the current approach is sufficient and it would not be compatible anyway.

Beware: the values are always saved in the format, independent of the setting of `\savingshyphcodes` at the moment the format is dumped.

We also have `\hccode` or hyphen code. A character can be set to non zero to indicate that it should be regarded as value visible hyphenation point. These examples show how that works (it is the second bit in `\hyphenationmode` that does the magic but we set them all here):

```
{\hsize 1mm \hccode"2014 \zerocount \hyphenationmode "0000000 xxx\emdash xxx \par}
{\hsize 1mm \hccode"2014 "2014\relax \hyphenationmode "0000000 xxx\emdash xxx \par}

{\hsize 1mm \hccode"2014 \zerocount \hyphenationmode "FFFFFFF xxx\emdash xxx \par}
{\hsize 1mm \hccode"2014 "2014\relax \hyphenationmode "FFFFFFF xxx\emdash xxx \par}

{\hyphenationmode "0000000 xxx--xxx---xxx \par}
{\hyphenationmode "FFFFFFF xxx--xxx---xxx \par}
```

Here we assign the code point because who knows what future extensions will bring. As with the other codes you can also set them from Lua. The feature is experimental and might evolve when ConT<sub>E</sub>Xt users come up with reasonable demands.

```
xxx—xxx
xxx—
xxx
xxx—xxx
xxx—
xxx
xxx--xxx---xxx
xxx-xxx—xxx
```

A boundary node normally would mark the end of a word which interferes with for instance discretionary injection. For this you can use the `\wordboundary` as a trigger. Here are a few examples of usage:

```
discrete---discrete
```

```
dis-
crete—
dis-
crete
```

```
discrete\discretionary{}{}{---}discrete
```

```
discrete
discrete
```

```
discrete\wordboundary\discretionary{}{}{---}discrete
```

```
dis-
crete
discrete
```

```
discrete\wordboundary\discretionary{}{}{---}\wordboundary discrete
```

```
dis-
crete
dis-
crete
```

discrete\wordboundary\discretionary{--}{ }\wordboundary discrete

dis-  
crete—  
dis-  
crete

We only accept an explicit hyphen when there is a preceding glyph and we skip a sequence of explicit hyphens since that normally indicates a -- or --- ligature in which case we can in a worse case usage get bad node lists later on due to messed up ligature building as these dashes are ligatures in base fonts. This is a side effect of separating the hyphenation, ligaturing and kerning steps.

The start and end of a sequence of characters is signalled by a glue, penalty, kern or boundary node. But by default also a hlist, vlist, rule, dir, whatsit, insert, and adjust node indicate a start or end. You can omit the last set from the test by setting flags in **\hyphenationmode**:

|          |                  |          |                   |
|----------|------------------|----------|-------------------|
| 0x000001 | normal           | 0x000400 | permitglue        |
| 0x000002 | automatic        | 0x000800 | permitall         |
| 0x000004 | explicit         | 0x001000 | permitmathreplace |
| 0x000008 | syllable         | 0x002000 | forcecheck        |
| 0x000010 | uppercase        | 0x004000 | lazyligatures     |
| 0x000020 | compound         | 0x008000 | forcehandler      |
| 0x000040 | strictstart      | 0x010000 | feedbackcompound  |
| 0x000080 | strictend        | 0x020000 | ignorebounds      |
| 0x000100 | automaticpenalty | 0x040000 | collapse          |
| 0x000200 | explicitpenalty  | 0x080000 | replaceapostrophe |

The word start is determined as follows:

| node      | behaviour                                 |
|-----------|---|
| boundary  | yes when wordboundary                     |
| hlist     | when the start bit is set                 |
| vlist     | when the start bit is set                 |
| rule      | when the start bit is set                 |
| dir       | when the start bit is set                 |
| whatsit   | when the start bit is set                 |
| glue      | yes                                       |
| math      | skipped                                   |
| glyph     | exhyphenchar (one only) : yes (so no - —) |
| otherwise | yes                                       |

The word end is determined as follows:

| node     | behaviour                                      |
|----------|--|
| boundary | yes  |
| glyph    | yes when different language                    |
| glue     | yes  |
| penalty  | yes  |
| kern     | yes when not italic (for some historic reason) |
| hlist    | when the end bit is set                        |
| vlist    | when the end bit is set                        |

|         |                         |
|---------|-------------------------|
| rule    | when the end bit is set |
| dir     | when the end bit is set |
| whatsit | when the end bit is set |
| ins     | when the end bit is set |
| adjust  | when the end bit is set |

---

Figures 9.1 upto 9.5 show some examples. In all cases we set the min values to 1 and make sure that the words hyphenate at each character.

|    |    |     |     |
|----|----|-----|-----|
| o- | o- | o-  | o-  |
| n- | n- | n-  | n-  |
| e  | e  | e   | e   |
| 0  | 64 | 128 | 192 |

**Figure 9.1** one

|     |     |       |       |
|-----|-----|-------|-------|
| o-  | o-  | onet- | onet- |
| n-  | n-  | w-    | w-    |
| et- | et- | o     | o     |
| w-  | w-  |       |       |
| o   | o   |       |       |
| 0   | 64  | 128   | 192   |

**Figure 9.2** one\null two

|     |     |       |       |
|-----|-----|-------|-------|
| o-  | o-  | onet- | onet- |
| n-  | n-  | w-    | w-    |
| et- | et- | o     | o     |
| w-  | w-  |       |       |
| o   | o   |       |       |
| 0   | 64  | 128   | 192   |

**Figure 9.3** \null one\null two

|     |     |        |        |
|-----|-----|--------|--------|
| o-  | o-  | onetwo | onetwo |
| n-  | n-  |        |        |
| et- | et- |        |        |
| w-  | w-  |        |        |
| o   | o   |        |        |
| 0   | 64  | 128    | 192    |

**Figure 9.4** one\null two\null

|     |     |        |        |
|-----|-----|--------|--------|
| o-  | o-  | onetwo | onetwo |
| n-  | n-  |        |        |
| et- | et- |        |        |
| w-  | w-  |        |        |
| o   | o   |        |        |
| 0   | 64  | 128    | 192    |

**Figure 9.5** \null one\null two\null

In traditional T<sub>E</sub>X ligature building and hyphenation are interwoven with the line break mechanism. In LuaT<sub>E</sub>X these phases are isolated. As a consequence we deal differently with (a sequence of) explicit

hyphens. We already have added some control over aspects of the hyphenation and yet another one concerns automatic hyphens (e.g. - characters in the input).

Hyphenation and discretionary injection is driven by a mode parameter which is a bitset made from the following values, some of which we saw in the previous examples.

```

1  honour (normal) \discretionary's
2  turn - into (automatic) discretionaries
4  turn \- into (explicit) discretionaries
8  hyphenate (syllable) according to language
10 hyphenate uppercase characters too (replaces \uchyph
20 permit break at an explicit hyphen (border cases)
40 traditional TEX compatibility wrt the start of a word
80 traditional TEX compatibility wrt the end of a word
100 use \automatichyphenpenalty
200 use \explicitlyhyphenpenalty
400 turn glue in discretionaries into kerns
800 okay, let's be even more tolerant in discretionaries
1000 and again we're more permissive
4000 controls how successive explicit discretionaries are handled in base mode
2000 treat all discretionaries equal when breaking lines (in all three passes)
8000 kick in the handler (experiment)
10000 feedback compound snippets

```

Some of these options are still experimental, simply because not all aspects and side effects have been explored. You can find some experimental use cases in ConT<sub>E</sub>Xt.

There are also `\discretionaryoptions`. Some are set by the engine:

|            |               |            |                        |
|------------|---------------|------------|------------------------|
| 0x00000000 | normalword    | 0x00000040 | noitaliccorrection     |
| 0x00000001 | preword       | 0x00000080 | nozeroitaliccorrection |
| 0x00000002 | postword      | 0x00000100 | standalone             |
| 0x00000010 | preferbreak   | 0x00010000 | userfirst              |
| 0x00000020 | prefernobreak | 0x40000000 | userlast               |

## 9.4 Controlling hyphenation

The `\hyphenationmin` parameter can be used to set the minimal word length, so setting it to a value of 5 means that only words of 6 characters and more will be hyphenated, of course within the constraints of the `\lefthyphenmin` and `\righthyphenmin` values (as stored in the glyph node). This primitive accepts a number and stores the value with the language.

The `\noboundary` command is used to inject a whatsit node but now injects a normal node with type boundary and subtype 0. In addition you can say:

```
x\boundary 123\relax y
```

This has the same effect but the subtype is now 1 and the value 123 is stored. The traditional ligature builder still sees this as a cancel boundary directive but at the Lua end you can implement different behaviour. The added benefit of passing this value is a side effect of the generalization. The subtypes 2 and 3 are used to control protrusion and word boundaries in hyphenation and have related primitives.

## 9.5 The main control loop

In LuaT<sub>E</sub>X's main loop, almost all input characters that are to be typeset are converted into glyph node records with subtype 'character', but there are a few exceptions.

1. The `\accent` primitive creates nodes with subtype 'glyph' instead of 'character': one for the actual accent and one for the accentee. The primary reason for this is that `\accent` in T<sub>E</sub>X82 is explicitly dependent on the current font encoding, so it would not make much sense to attach a new meaning to the primitive's name, as that would invalidate many old documents and macro packages. A secondary reason is that in T<sub>E</sub>X82, `\accent` prohibits hyphenation of the current word. Since in LuaT<sub>E</sub>X hyphenation only takes place on 'character' nodes, it is possible to achieve the same effect. Of course, modern Unicode aware macro packages will not use the `\accent` primitive at all but try to map directly on composed characters.

This change of meaning did happen with `\char`, that now generates 'glyph' nodes with a character subtype. In traditional T<sub>E</sub>X there was a strong relationship between the 8-bit input encoding, hyphenation and glyphs taken from a font. In LuaT<sub>E</sub>X we have utf input, and in most cases this maps directly to a character in a font, apart from glyph replacement in the font engine. If you want to access arbitrary glyphs in a font directly you can always use Lua to do so, because fonts are available as Lua table.

2. All the results of processing in math mode eventually become nodes with 'glyph' subtypes. In fact, the result of processing math is just a regular list of glyphs, kerns, glue, penalties, boxes etc.
3. Automatic discretionaries are handled differently. T<sub>E</sub>X82 inserts an empty discretionary after sensing an input character that matches the `\hyphenchar` in the current font. This test is wrong in our opinion: whether or not hyphenation takes place should not depend on the current font, it is a language property.<sup>14</sup>

The `\defaultthyphenchar` parameter is used as fallback when defining a font where that one is not explicitly set.

In LuaT<sub>E</sub>X, it works like this: if it senses a string of input characters that matches the value of the new integer parameter `\exhyphenchar`, it will insert an explicit discretionary after that series of nodes. Initially T<sub>E</sub>X sets the `\exhyphenchar=-1`. Incidentally, this is a global parameter instead of a language-specific one because it may be useful to change the value depending on the document structure instead of the text language.

The insertion of discretionaries after a sequence of explicit hyphens happens at the same time as the other hyphenation processing, *not* inside the main control loop.

The only use LuaT<sub>E</sub>X has for `\hyphenchar` is at the check whether a word should be considered for hyphenation at all. If the `\hyphenchar` of the font attached to the first character node in a word is negative, then hyphenation of that word is abandoned immediately. This behaviour is added for backward compatibility only, and the use of `\hyphenchar=-1` as a means of preventing hyphenation should not be used in new LuaT<sub>E</sub>X documents.

4. The `\setlanguage` command no longer creates whatsits. The meaning of `\setlanguage` is changed so that it is now an integer parameter like all others. That integer parameter is used in glyph node

<sup>14</sup> When T<sub>E</sub>X showed up we didn't have Unicode yet and being limited to eight bits meant that one sometimes had to compromise between supporting character input, glyph rendering, hyphenation.

creation to add language information to the glyph nodes. In conjunction, the `\language` primitive is extended so that it always also updates the value of `\setlanguage`.

5. The `\noboundary` command (that prohibits word boundary processing where that would normally take place) now does create nodes. These nodes are needed because the exact place of the `\noboundary` command in the input stream has to be retained until after the ligature and font processing stages.
6. There is no longer a `main_loop` label in the code. Remember that  $\text{\TeX82}$  did quite a lot of processing while adding `char_nodes` to the horizontal list? For speed reasons, it handled that processing code outside of the ‘main control’ loop, and only the first character of any ‘word’ was handled by that ‘main control’ loop. In  $\text{\LuaTeX}$ , there is no longer a need for that (all hard work is done later), and the (now very small) bits of character-handling code have been moved back inline. When `\tracingcommands` is on, this is visible because the full word is reported, instead of just the initial character.

Because we tend to make hard coded behavior configurable a few new primitives have been added:

`\automatichyphenpenalty`  
`\explicithyphenpenalty`

These relate to:

`\automaticdiscretionary` % -  
`\explicitdiscretionary` % \-

The usage of these penalties is controlled by the `\hyphenationmode` flags 0x100 and 0x200 and when these are not set `\exhyphenpenalty` is used.

You can use the `\tracinghyphenation` variable to get a bit more information about what happens.

| value | effect   |
|-------|--|
| 1     | report redundant pattern (happens by default in $\text{\LuaTeX}$ ) |
| 2     | report words that reach the hyphenator and got treated             |
| 3     | show the result of a hyphenated word (a node list)                 |

## 9.6 Loading patterns and exceptions

Although we keep the traditional approach towards hyphenation (which is still superior) the implementation of the hyphenation algorithm in  $\text{\LuaTeX}$  is quite different from the one in  $\text{\TeX82}$ .

After expansion, the argument for `\patterns` has to be proper utf8 with individual patterns separated by spaces, no `\char` or `\chardef` commands are allowed. The current implementation is quite strict and will reject all non-Unicode characters. Likewise, the expanded argument for `\hyphenation` also has to be proper utf8, but here a bit of extra syntax is provided:

1. Three sets of arguments in curly braces (`{ } { } { }`) indicate a desired complex discretionary, with arguments as in `\discretionary`’s command in normal document input.
2. A - indicates a desired simple discretionary, cf. `\-` and `\discretionary{-}{ } { }` in normal document input.

3. Internal command names are ignored. This rule is provided especially for `\discretionary`, but it also helps to deal with `\relax` commands that may sneak in.
4. An `=` indicates a (non-discretionary) hyphen in the document input.

The expanded argument is first converted back to a space-separated string while dropping the internal command names. This string is then converted into a dictionary by a routine that creates key-value pairs by converting the other listed items. It is important to note that the keys in an exception dictionary can always be generated from the values. Here are a few examples:

| value          | implied key (input) | effect                                 |
|----------------|---------------------|--|
| ta-ble         | table               | ta\-ble (= ta\discretionary{-}{}{}ble) |
| ba{k-}{}{c}ken | backen              | ba\discretionary{k-}{}{c}ken           |

The resultant patterns and exception dictionary will be stored under the language code that is the present value of `\language`.

In the last line of the table, you see there is no `\discretionary` command in the value: the command is optional in the T<sub>E</sub>X-based input syntax. The underlying reason for that is that it is conceivable that a whole dictionary of words is stored as a plain text file and loaded into LuaT<sub>E</sub>X using one of the functions in the Lua language library. This loading method is quite a bit faster than going through the T<sub>E</sub>X language primitives, but some (most?) of that speed gain would be lost if it had to interpret command sequences while doing so.

It is possible to specify extra hyphenation points in compound words by using `{-}{}{-}` for the explicit hyphen character (replace `-` by the actual explicit hyphen character if needed). For example, this matches the word ‘multi-word-boundaries’ and allows an extra break inbetween ‘boun’ and ‘daries’:

```
\hyphenation{multi{-}{}{-}word{-}{}{-}boun-daries}
```

The motivation behind the e-T<sub>E</sub>X extension `\savingsphcodes` was that hyphenation heavily depended on font encodings. This is no longer true in LuaT<sub>E</sub>X, and the corresponding primitive is basically ignored. Because we now have `\hjcode`, the case related codes can be used exclusively for `\uppercase` and `\lowercase`.

The three curly brace pair pattern in an exception can be somewhat unexpected so we will try to explain it by example. The pattern `foo{}{}{x}bar` pattern creates a lookup `fooxbar` and the pattern `foo{}{}{}bar` creates `foobar`. Then, when a hit happens there is a replacement text (x) or none. Because we introduced penalties in discretionary nodes, the exception syntax now also can take a penalty specification. The value between square brackets is a multiplier for `\exceptionpenalty`. Here we have set it to 10000 so effectively we get 30000 in the example.

| x{a-}{-b}{}x{a-}{-b}{}x{a-}{-b}{}x{a-}{-b}{}xx |  |  |  |
|--|--|--|--|
| 10em   | 3em  | 0em  | 6em  |
| 123 xxxxxx 123                                 | 123<br>xxa-<br>-bxa-<br>-bxa-<br>-bxx<br>123 | 123<br>xa-<br>-bxa-<br>-bxa-<br>-bxa-<br>-bxx<br>123 | 123 xxxxxx<br>xxxxxx xxa-<br>-bxxxx xxa-<br>-bxxxx 123 |

| x{a-}{-b}{-}{x}{a-}{-b}{-}{[3]}x{a-}{-b}{-}{[1]}x{a-}{-b}{-}{xx} |                                      |                                      |  |
|--|--------------------------------------|--------------------------------------|--|
| 10em   | 3em                                  | 0em                                  | 6em  |
| 123 xxxxxx 123   | 123<br>xa-<br>-bxxxa-<br>-bxx<br>123 | 123<br>xa-<br>-bxxxa-<br>-bxx<br>123 | 123 xxxxa-<br>-bxx xxxxxx<br>xxxxxx xa-<br>-bxxxxx 123 |

| z{a-}{-b}{-}{z}{a-}{-b}{-}{z}{a-}{-b}{-}{z}{a-}{-b}{-}{z}z |                                    |  |  |
|--|------------------------------------|--|--|
| 10em   | 3em                                | 0em  | 6em  |
| 123 zzzzzz 123   | 123<br>zza-<br>-ba-<br>-bzz<br>123 | 123<br>za-<br>-ba-<br>-ba-<br>-ba-<br>-bz<br>123 | 123 zzzzzz<br>zzzzzz zzza-<br>-bzz zzzzzz<br>123 |

| z{a-}{-b}{-}{z}{a-}{-b}{-}{z}[3]{a-}{-b}{-}{z}[1]{a-}{-b}{-}{z}z |                                    |                                    |  |
|--|------------------------------------|------------------------------------|--|
| 10em   | 3em                                | 0em                                | 6em  |
| 123 zzzzzz 123   | 123<br>za-<br>-bzza-<br>-bz<br>123 | 123<br>za-<br>-bzza-<br>-bz<br>123 | 123 zzzza-<br>-bz zzzzzz<br>zzzzzz za-<br>-bzzzz 123 |

## 9.7 Applying hyphenation

The internal structures Lua<sub>T</sub><sub>E</sub>X uses for the insertion of discretionaries in words is very different from the ones in T<sub>E</sub>X82, and that means there are some noticeable differences in handling as well.

First and foremost, there is no ‘compressed trie’ involved in hyphenation. The algorithm still reads pattern files generated by Patgen, but Lua<sub>T</sub><sub>E</sub>X uses a finite state hash to match the patterns against the word to be hyphenated. This algorithm is based on the ‘libhnj’ library used by OpenOffice, which in turn is inspired by T<sub>E</sub>X.

There are a few differences between Lua<sub>T</sub><sub>E</sub>X and T<sub>E</sub>X82 that are a direct result of the implementation:

- Lua<sub>T</sub><sub>E</sub>X happily hyphenates the full Unicode character range.
- Pattern and exception dictionary size is limited by the available memory only, all allocations are done dynamically. The trie-related settings in `texmf.cnf` are ignored.
- Because there is no ‘trie preparation’ stage, language patterns never become frozen. This means that the primitive `\patterns` (and its Lua counterpart `language.patterns`) can be used at any time, not only in `iniTEX`.
- Only the string representation of `\patterns` and `\hyphenation` is stored in the format file. At format load time, they are simply re-evaluated. It follows that there is no real reason to preload

languages in the format file. In fact, it is usually not a good idea to do so. It is much smarter to load patterns no sooner than the first time they are actually needed.

- LuaTeX uses the language-specific variables `\prehyphenchar` and `\posthyphenchar` in the creation of implicit discretionary nodes, instead of TeX82's `\hyphenchar`, and the values of the language-specific variables `\preexhyphenchar` and `\postexhyphenchar` for explicit discretionary nodes (instead of TeX82's empty discretionary).
- The value of the two counters related to hyphenation, `\hyphenpenalty` and `\exhyphenpenalty`, are now stored in the discretionary nodes. This permits a local overload for explicit `\discretionary` commands. The value current when the hyphenation pass is applied is used. When no callbacks are used this is compatible with traditional TeX. When you apply the Lua `language.hyphenate` function the current values are used.
- The hyphenation exception dictionary is maintained as key-value hash, and that is also dynamic, so the `hyph_size` setting is not used either.

Because we store penalties in the disc node the `\discretionary` command has been extended to accept an optional penalty specification, so you can do the following:

```
\hsizelmm
1:foo{\hyphenpenalty 10000\discretionary{}{}{}}bar\par
2:foo\discretionary penalty 10000 {}{}{}}bar\par
3:foo\discretionary{}{}{}}bar\par
```

This results in:

```
1:foobar
2:foobar
3:foo
bar
```

Inserted characters and ligatures inherit their attributes from the nearest glyph node item (usually the preceding one, but the following one for the items inserted at the left-hand side of a word).

Word boundaries are no longer implied by font switches, but by language switches. One word can have two separate fonts and still be hyphenated correctly (but it can not have two different languages, the `\setlanguage` command forces a word boundary).

All languages start out with `\prehyphenchar=-`, `\posthyphenchar=0`, `\preexhyphenchar=0` and `\postexhyphenchar=0`. When you assign the values of one of these four parameters, you are actually changing the settings for the current `\language`, this behaviour is compatible with `\patterns` and `\hyphenation`.

LuaTeX also hyphenates the first word in a paragraph. Words can be up to 256 characters long (up from 64 in TeX82). Longer words are ignored right now, but eventually either the limitation will be removed or perhaps it will become possible to silently ignore the excess characters (this is what happens in TeX82, but there the behaviour cannot be controlled).

If you are using the Lua function `language.hyphenate`, you should be aware that this function expects to receive a list of 'character' nodes. It will not operate properly in the presence of 'glyph', 'ligature', or 'ghost' nodes, nor does it know how to deal with kerning.

## 9.8 Applying ligatures and kerning

We discuss this base mode aspect here because in traditional  $\text{T}_{\text{E}}\text{X}$  the process is interwoven with hyphenation. After all possible hyphenation points have been inserted in the list,  $\text{LuaT}_{\text{E}}\text{X}$  will process the list to convert the ‘character’ nodes into ‘glyph’ and ‘ligature’ nodes. This is actually done in two stages: first all ligatures are processed, then all kerning information is applied to the result list. But those two stages are somewhat dependent on each other: If the used font makes it possible to do so, the ligaturing stage adds virtual ‘character’ nodes to the word boundaries in the list. While doing so, it removes and interprets `\noboundary` nodes. The kerning stage deletes those word boundary items after it is done with them, and it does the same for ‘ghost’ nodes. Finally, at the end of the kerning stage, all remaining ‘character’ nodes are converted to ‘glyph’ nodes.

This separation is worth mentioning because, if you overrule from Lua only one of the two callbacks related to font handling, then you have to make sure you perform the tasks normally done by  $\text{LuaT}_{\text{E}}\text{X}$  itself in order to make sure that the other, non-overruled, routine continues to function properly.

Although we could improve the situation the reality is that in modern OpenType fonts ligatures can be constructed in many ways: by replacing a sequence of characters by one glyph, or by selectively replacing individual glyphs, or by kerning, or any combination of this. Add to that contextual analysis and it will be clear that we have to let Lua do that job instead. The generic font handler that we provide (which is part of  $\text{ConT}_{\text{E}}\text{Xt}$ ) distinguishes between base mode (which essentially is what we describe here and which delegates the task to  $\text{T}_{\text{E}}\text{X}$ ) and node mode (which deals with more complex fonts).

In so called base mode, where  $\text{T}_{\text{E}}\text{X}$  does the work, the ligature construction (normally) goes in small steps. An `f` followed by an `f` becomes an `ff` ligatures and that one followed by an `i` can become a `ffi` ligature. The situation can be complicated by hyphenation points between these characters. When there are several in a ligature collapsing happens. Flag `0x4000` in the `\hyphenationmode` variable determines if this happens lazy or greedy, i.e. the first hyphen wins or the last one does. In practice a  $\text{ConT}_{\text{E}}\text{Xt}$  user won’t have to deal with this because most fonts are processed in node mode.

## 9.9 Breaking paragraphs into lines

This code is almost unchanged, but because of the above-mentioned changes with respect to discretionaries and ligatures, line breaking will potentially be different from traditional  $\text{T}_{\text{E}}\text{X}$ . The actual line breaking code is still based on the  $\text{T}_{\text{E}}\text{X}82$  algorithms, and there can be no discretionaries inside of discretionaries. But, as patterns evolve and font handling can influence discretionaries, you need to be aware of the fact that long term consistency is not an engine matter only.

But that situation is now fairly common in  $\text{LuaT}_{\text{E}}\text{X}$ , due to the changes to the ligaturing mechanism. And also, the  $\text{LuaT}_{\text{E}}\text{X}$  discretionary nodes are implemented slightly different from the  $\text{T}_{\text{E}}\text{X}82$  nodes: the `no_break` text is now embedded inside the `disc` node, where previously these nodes kept their place in the horizontal list. In traditional  $\text{T}_{\text{E}}\text{X}$  the discretionary node contains a counter indicating how many nodes to skip, but in  $\text{LuaT}_{\text{E}}\text{X}$  we store the pre, post and replace text in the discretionary node.

The combined effect of these two differences is that  $\text{LuaT}_{\text{E}}\text{X}$  does not always use all of the potential breakpoints in a paragraph, especially when fonts with many ligatures are used. Of course kerning also complicates matters here. In practice that doesn’t matter much because the `par` builder has enough solution space due to spaces; it’s not like out of a sudden we wonder why paragraphs look worse.

The `\doublehyphendemerits` and `\finalhyphendemerits` parameters play a role in the par builder: they discourage a page break when there are two or more hyphens in a row and if there's one in the pre-last line. These are not bound to a language.

## 9.10 The language library

This library provides the interface to the internal structure representing a language, and the associated functions.

```
function language.new ( <t:nil> | <t:integer> identifier )
  return <t:userdata> -- language
end
```

This function creates a new userdata object. An object of type `<language>` is the first argument to most of the other functions in the language library. These functions can also be used as if they were object methods, using the colon syntax. Without an argument, the next available internal id number will be assigned to this object. With argument, an object will be created that links to the internal language with that id number. The number returned is the internal `\language` id number this object refers to.

```
function language.id ( <t:userdata> language )
  return <t:integer> -- identifier
end
```

You can load exceptions with:

```
function language.hyphenation( <t:userdata> language, <t:string> list)
  -- no return value
end
```

When no string is given (the first example) a string with all exceptions is returned.

```
function language.hyphenation ( <t:userdata> language )
  return <t:string> list
end
```

This either returns the current hyphenation exceptions for this language, or adds new ones. The syntax of the string is explained in section 9.6.

This call clears the exception dictionary (string) for this language:

```
function language.clearhyphenation( <t:userdata> language )
  --- no return value
end
```

This function creates a hyphenation key from the supplied hyphenation value. The syntax of the argument string is explained in section 9.6. The function is useful if you want to do something else based on the words in a dictionary file, like spell-checking.

```
function language.clean(<t:userdata> language, <t:string> str)
  return <t:string> cln
end
```

```
function language.clean(<t:string> str)
  return <t:string> cln
end
```

This adds additional patterns for this language object, or returns the current set. The syntax of this string is explained in section 9.6.

```
function language.patterns( <t:userdata> language, <string> list )
  -- no return value
end
```

The registered list can be fetched with:

```
function language.patterns( <t:userdata> language )
  return <t:string> -- list
end
```

This can be used to clear the pattern dictionary for a language.

```
function language.clearpatterns ( <t:userdata> language )
  -- no return value
end
```

This function sets (or gets) the value of the T<sub>E</sub>X parameter `\hyphenationmin`.

```
function language.hyphenationmin ( <t:userdata> language, <t:number> n )
  -- no return value
end

function language.hyphenationmin ( <t:userdata> language )
  return <t:integer> n
end
```

These two are used to get or set the ‘pre-break’ and ‘post-break’ hyphen characters for implicit hyphenation in this language. The initial values are decimal 45 (hyphen) and decimal 0 (indicating emptiness).

```
function language.prehyphenchar ( <t:userdata> language, <t:integer> n) end
function language.posthyphenchar ( <t:userdata> language, <t:integer> n) end

function language.prehyphenchar ( <t:userdata> language) return <t:integer> n end
function language.posthyphenchar ( <t:userdata> language) return <t:integer> n end
```

These gets or set the ‘pre-break’ and ‘post-break’ hyphen characters for explicit hyphenation in this language. Both are initially decimal 0 (indicating emptiness).

```
function language.preexhyphenchar ( <t:userdata> language, <t:integer> n) end
function language.postexhyphenchar ( <t:userdata> language, <t:integer> n) end

function language.preexhyphenchar ( <t:userdata> language) return <t:integer> n end
function language.postexhyphenchar ( <t:userdata> language) return <t:integer> n end
```

The next call inserts hyphenation points (discretionary nodes) in a node list. If tail is given as argument, processing stops on that node. Currently, success is always true if head (and optionally tail) are proper nodes, regardless of possible other errors.

```
function language.hyphenate( <t:node> head, <t:node> tail)
  return <t:boolean> success
end
```

Hyphenation works only on ‘characters’, a special subtype of all the glyph nodes with the node subtype having the value 1. Glyph modes with different subtypes are not processed. See section 9.3 for more details.

The following two commands can be used to set or query a `\hjcode`:

```
function language.sethjcode (
  <t:userdata> language,
  <t:number>    character,
  <t:number>    usedchar
)
  -- no return value
end

function language.gethjcode (
  <t:userdata> language,
  <t:number>    character
)
  return <t:number> -- usedchar
end
```

There are similar function for `\hccode`:

```
function language.sethccode (
  <t:userdata> language,
  <t:number>    character,
  <t:number>    usedchar
)
  -- no return value
end

function language.gethccode (
  <t:userdata> language,
  <t:number>    character
)
  return <t:number> -- usedchar
end
```

## 9.11 Math

For the record we mention that in math you can also have discretionaries:

```
$ 2x \mathdiscretionary{+}{+}{+} 1 = 3y $
```

these actually do relate to languages but are not stored in the language data but have to be handled by the macro package. It will be clear that there is a bit involved because we have spacing and penalties driven by math classes.

## 9.12 Tracing

There are several trackers in ConT<sub>E</sub>Xt that can show where hyphenation was considered and where it got applied, but this is really macro package dependent. There is also a built in tracing command: `\tracinghyphenation`. When you say:

```
\tracinghyphenation2
\tracingonline      2
```

You get something like this:

```
1:3: [language: not hyphenated There]
1:3: [language: hyphenated several at 1 positions]
1:3: [language: hyphenated trackers at 1 positions]
1:3: [language: not hyphenated where]
1:3: [language: hyphenated hyphenation at 2 positions]
1:3: [language: hyphenated considered at 2 positions]
1:3: [language: not hyphenated where]
1:3: [language: hyphenated applied at 1 positions]
1:3: [language: hyphenated really at 1 positions]
1:3: [language: not hyphenated macro]
1:3: [language: hyphenated package at 1 positions]
1:3: [language: hyphenated dependent at 2 positions]
1:3: [language: not hyphenated There]
1:3: [language: not hyphenated built]
1:3: [language: hyphenated tracing at 1 positions]
1:3: [language: hyphenated command at 1 positions]
1:3: [language: hyphenated tracinghyphenation at 3 positions]
```

Higher values give more details, like the pre, post and replace lists so that output is rather noisy. Contrary to `\type {\tracinghyphenation}` is verbatim we do permit it `\type {\tracinghyphenation}` to be hyphenated.

renders as:

Higher values give more details, like the pre, post and replace lists so that output is rather noisy. Contrary to `\tracinghyphenation` is verbatim we do permit it `\tracinghyphenation` to be hyphenated.

and traces as:

```
1:3: [language: hyphenated renders at 1 positions]
1:4: [language: not hyphenated Higher]
1:4: [language: hyphenated values at 1 positions]
1:4: [language: hyphenated details at 1 positions]
1:4: [language: hyphenated replace at 1 positions]
1:4: [language: not hyphenated lists]
1:4: [language: hyphenated output at 1 positions]
1:4: [language: not hyphenated rather]
1:4: [language: not hyphenated noisy]
1:4: [language: hyphenated Contrary at 1 positions]
1:4: [language: hyphenated verbatim at 2 positions]
1:4: [language: hyphenated permit at 1 positions]
```

1:4: [language: hyphenated hyphenated at 2 positions]

1:3: [language: not hyphenated traces]

lua



# 10 Lua

## 10.1 Introduction

In this chapter aspects of the Lua interfaces will be discussed. The lua module described here is rather low level and probably not of much interest to the average user as its functions are meant to be used in higher level interfaces.

## 10.2 Initialization

### 10.2.1 A bare bone engine

When the LuaMetaTeX program launches it will not do much useful. You can compare it to computer hardware without (high level) operating system with a TeX kernel being the bios. It can interpret TeX code but for typesetting you need a reasonable setup. You also need to load fonts, and for output you need a backend, and both can be implemented in Lua. If you don't like that and want to get up and running immediately, you will be more happy with LuaTeX, pdfTeX or XeTeX, combined with your favorite macro package.

If you just want to play around you can install the ConTeXt distribution which (including manuals and some fonts) is tiny compared to a full TeXLive installation and can be run alongside it without problems. If there are issues you can go to the usual ConTeXt support platforms and seek help where you can find the people who made LuaTeX and LuaMetaTeX.

If you use the engine as TeX interpreter you need to set up a few characters. Of course one can wonder why this is the case, but let's consider this to be educational of nature as it right from the start forces one to wonder what category codes are.

```
\catcode`\{=1 \catcode`\}=2 \catcode`\#=6
```

After that you can start defining macros. Contrary to LuaTeX the LuaMetaTeX engine initializes all the primitives but it will quit when the minimal set of callback is not initialized, like a logger. The lack of font loader and backend makes that it is not usable for loading an arbitrary macro package that doesn't set up these components. There is simply no argument for starting in original TeX mode without e-TeX extensions and such.

### 10.2.2 LuaMetaTeX as a Lua interpreter

Although LuaMetaTeX is primarily meant as a TeX engine, it can also serve as a stand alone Lua interpreter and there are two ways to make LuaMetaTeX behave like one. The first method uses the command line option `--luaonly` followed by a filename. The second is more automatic: if the only non-option argument (file) on the command line has the extension `lmt` or `lua`. The `luc` extension has been dropped because bytecode compiled files are not portable and one can always load them indirectly. The `lmt` suffix is more ConTeXt specific and makes it possible to have files for LuaTeX and LuaMetaTeX alongside.

In interpreter mode, the program will set Lua's `arg[0]` to the found script name, pushing preceding options in negative values and the rest of the command line in the positive values, just like the Lua

interpreter does. The program will exit immediately after executing the specified Lua script and is thereby effectively just a somewhat bulky stand alone Lua interpreter with a bunch of extra preloaded libraries. But we still wanted and managed to keep the binary small, somewhere around 3MB, which is okay for a script engine.

When no argument is given, LuaMetaT<sub>E</sub>X will look for a Lua file with the same name as the binary and run that one when present. This makes it possible to use the engine as a stub. For instance, in ConT<sub>E</sub>Xt a symlink from `mtxrun` to type `luametatex` will run the `mtxrun.lmt` or `mtxrun.lua` script when present in the same path as the binary itself. As mentioned before first checking for (ConT<sub>E</sub>Xt) `lmt` files permits different files for different engines in the same path.

### 10.2.3 Other commandline processing

When the LuaMetaT<sub>E</sub>X executable starts, it looks for the `--lua` command line option. If there is no such option, the command line is interpreted in a similar fashion as the other T<sub>E</sub>X engines. All options are accepted but only some are understood by LuaMetaT<sub>E</sub>X itself:

| commandline argument          | explanation                                     |
|-------------------------------|---|
| <code>--credits</code>        | display credits and exit                        |
| <code>--fmt=FORMAT</code>     | load the format file <code>FORMAT</code>        |
| <code>--help</code>           | display help and exit                           |
| <code>--ini</code>            | be <code>iniluatex</code> , for dumping formats |
| <code>--jobname=STRING</code> | set the job name to <code>STRING</code>         |
| <code>--lua=FILE</code>       | load and execute a Lua initialization script    |
| <code>--version</code>        | display version and exit                        |
| <code>--permitloadlib</code>  | permits loading of external libraries           |

There are less options than with LuaT<sub>E</sub>X, because one has to deal with them in Lua anyway. So for instance there are no options to enter a safer mode or control executing programs because this can easily be achieved with a startup Lua script, which can interpret whatever options got passed.

Next the initialization script is loaded and executed. From within the script, the entire command line is available in the Lua table `arg`, beginning with `arg[0]`, containing the name of the executable. As consequence warnings about unrecognized options are suppressed. Command line processing happens very early on. So early, in fact, that none of T<sub>E</sub>X's initializations have taken place yet. The Lua libraries that don't deal with T<sub>E</sub>X are initialized rather soon so you have these available.

LuaMetaT<sub>E</sub>X allows some of the command line options to be overridden by reading values from the `texconfig` table at the end of script execution (see the description of the `texconfig` table later on in this document for more details on which ones exactly). The value to use for `\jobname` is decided as follows:

- If `--jobname` is given on the command line, its argument will be the value for `\jobname`, without any changes. The argument will not be used for actual input so it need not exist. The `--jobname` switch only controls the `\jobname` setting.
- Otherwise, `\jobname` will be the name of the first file that is read from the file system, with any path components and the last extension (the part following the last `.`) stripped off.
- There is an exception to the previous point: if the command line goes into interactive mode (by starting with a command) and there are no files input via `\everyjob` either, then the `\jobname` is set to `texput` as a last resort.

So let's summarize this. The handling of what is called job name is a bit complex. There can be explicit names set on the command line but when not set they can be taken from the `texconfig` table.

```
startup filename      --lua      a Lua file
startup jobname       --jobname  a TEX tex      texconfig.jobname
startup dumpname      --fmt      a format file texconfig.formatname
```

These names are initialized according to `--luaonly` or the first filename seen in the list of options. Special treatment of `&` and `*` as well as interactive startup is gone but we still enter T<sub>E</sub>X via an forced `\input` into the input buffer.<sup>15</sup>

When we are in T<sub>E</sub>X mode at some point the engine needs a filename, for instance for opening a log file. At that moment the set jobname becomes the internal one and when it has not been set which internalized to jobname but when not set becomes `texput`. When you see a `texput.log` file someplace on your system it normally indicates a bad run.

The command line option `--permitloadlib` has to be given when you load external libraries via Lua. Although you could manage this via Lua itself in a startup script, the reason for having this as option is the wish for security (at some point that became a demand for LuaT<sub>E</sub>X), so this might give an extra feeling of protection.

## 10.3 Lua behaviour

### 10.3.1 The Lua version

We currently use Lua version 5.5 and will follow developments of the language but normally with some delay. Therefore the user needs to keep an eye on (subtle) differences in successive versions of the language. Here are a few examples.

Luas `tostring` function (and `string.format`) may return values in scientific notation, thereby confusing the T<sub>E</sub>X end of things when it is used as the right-hand side of an assignment to a `\dimen` or `\count`. The output of these serializers also depend on the Lua version, so in Lua 5.3 you can get different output than from 5.2. It is best not to depend the automatic cast from string to number and vice versa as this can change in future versions.

When Lua introduced bitwise operators, instead of providing functions in the `bit32` library, we wanted to use these. The solution in ConT<sub>E</sub>Xt was to implement a macro subsystem (kind of like what C does) and replace the function calls by native bitwise operations. However, because LuajitT<sub>E</sub>X didn't evolve we dropped that and when we split the code base between MkIV and MkXL we went native bitwise. The `bit32` library is still there but implemented in Lua instead.

### 10.3.2 Locales

In stock Lua, many things depend on the current locale. In LuaMetaT<sub>E</sub>X, we can't do that, because it makes documents non-portable. While LuaMetaT<sub>E</sub>X is running it forces the following locale settings:

```
LC_CTYPE=C
LC_COLLATE=C
```

<sup>15</sup> This might change at some point into an explicit loading triggered via Lua.

LC\_NUMERIC=C

There is no way to change that as it would interfere badly with the often language specific conversions needed at the T<sub>E</sub>X end.

## 10.4 Lua modules

Of course the regular Lua modules are present. In addition we provide the `lpeg` library by Roberto Ierusalimschy. This library is not Unicode-aware, but interprets strings on a byte-per-byte basis. This mainly means that `lpeg.S` cannot be used with utf8 characters that need more than one byte, and thus `lpeg.S` will look for one of those two bytes when matching, not the combination of the two. The same is true for `lpeg.R`, although the latter will display an error message if used with multi-byte characters. Therefore `lpeg.R('ä')` results in the message `bad argument #1 to 'R' (range must have two characters)`, since to `lpeg`, ä is two 'characters' (bytes), so ä totals three. In practice this is no real issue and with some care you can deal with Unicode just fine.

There are some more libraries present. For instance we embed `luasocket` but contrary to LuaT<sub>E</sub>X don't embed the related Lua code but some patched and extended variant. The `luafilesystem` module has been replaced by a more efficient one that also deals with the MS Windows file and environment properties better (Unicode support in MS Windows dates from before utf8 became dominant so we need to deal with wide Unicode16). We don't have a Unicode library because we always did conversions in Lua, but there are some helpers in the `string` library, which makes sense because Lua itself is now also becoming Unicode aware.

There are more extensive math libraries and there are libraries that deal with encryption and compression. There are also some optional libraries that we do interface but that are loaded on demand. The interfaces are as minimal as can be because we so much in Lua, which also means that one can tune behavior to usage better.

## 10.5 Files

### 10.5.1 File syntax

LuaMetaT<sub>E</sub>X will accept a braced argument as a file name:

```
\input {plain}
\openin 0 {plain}
```

This allows for embedded spaces, without the need for double quotes. Macro expansion takes place inside the argument. Keep in mind that as side effect of delegating io to Lua the `\openin` primitive is not provided by the engine and has to be implemented by the macro package. This also means that the limit on the number of open files is not enforced by the engine.

### 10.5.2 Writing to file

Writing to a file in T<sub>E</sub>X has two forms: delayed and immediate. Delayed writing means that the to be written text is anchored in the node list and flushed by the backend. As all io is delegated to Lua, this also means that it has to deal with distinction. In LuaT<sub>E</sub>X the number of open files was already

bumped to 127, but in LuaMetaTeX it depends on the macro package. The special meaning of channel 18 was already dropped in LuaTeX because we have `os.execute`.

## 10.6 Testing

For development reasons you can influence the used startup date and time. By setting the `start_time` variable in the `texconfig` table; as with other variables we use the internal name there. When Universal Time is needed, set the entry `use_utc_time` in the `texconfig` table.

In ConTeXt we provide the command line argument `--nodates` that does a bit more than disabling dates; it avoids time dependent information in the output file for instance.

## 10.7 Helpers

### 10.7.1 Basics

The lua library is relatively small and only provides a few functions. There are many more helpers but these are organized in specific modules for file i/o, handling strings, and manipulating table.

The Lua interpreter is stack bases and when you put a lot of values on the stack it can overflow. However, if that is the case you're probably doing something wrong. The next function returns the current top and is mainly there for development reasons.

```
function lua.getstacktop ( )
    return <t:integer>
end
```

The next example:

```
\startluacode
context(lua.getstacktop())
context(lua.getstacktop(1,2,3))
context(lua.getstacktop(1,2,3,4,5,6))
\stopluacode
```

typesets: 036, so we're fine.

```
\startluacode
context(lua.getstacktop(unpack(token.getprimitives())))
\stopluacode
```

But even this one is okay: 1217, because some thousand plus entries is not bothering the engine. Of course it makes little sense because now one has to loop over the arguments.

The engines exit code can be set with:

```
function lua.setexitcode ( <t:integer> )
    -- no return values
end
```

and queried with:

```
function lua.getexitcode ( )
    return <t:integer>
end
```

The name of the startup file, in our case 'cont-en.lui' with the path part stripped, can be fetched with:

```
function lua.getstartupfile ( )
    return <t:string>
end
```

The current Lua version, as reported by the next helper, is Lua 5.5.

```
function lua.getversion ( )
    -- return todo
end
```

We provide high resolution timers so that we can more reliably do performance tests when needed and for that we have time related helpers. The `getruntime` function returns the time passed since startup. The `getcurrenttime` does what its name says. Just play with them to see how it pays off. The `getpreciseticks` returns a number that can be used later, after a similar call, to get a difference. The `getpreciseseconds` function gets such a tick (delta) as argument and returns the number of seconds. Ticks can differ per operating system, but one always creates a reference first and then use deltas to this reference.

## 10.7.2 Timers

```
function lua.getruntime ( )
    return <t:number> -- actually an integer
end

function lua.getcurrenttime ( )
    return <t:number> -- actually an integer
end

function lua.getpreciseticks ( )
    return <t:number> -- actually an integer
end

function lua.getpreciseseconds ( <t:number> ticks )
    return <t:number>
end
```

There is a little bit of duplication in the timers; here is what they report at this stage of the current run:

| library | function          | result             |
|---------|-------------------|--------------------|
| lua     | getruntime        | 11.034107208251953 |
|         | getcurrenttime    | 1763408193.5434093 |
|         | getpreciseticks   | 267624772432.0     |
|         | getpreciseseconds | 26762.4773238      |

---

|    |              |                  |
|----|--------------|------------------|
| os | clock        | 11.049           |
|    | time         | 1763408193       |
|    | gettimeofday | 1763408193.54341 |

---

### 10.7.3 Bytecode registers

Lua registers can be used to store Lua code chunks. The accepted values for assignments are functions and nil. Likewise, the retrieved value is either a function or nil.

```
function lua.setbytecode (
    <t:integer>  register,
    <t:function> loader,
    <t:boolean>  strip
)
    -- no return values
end
```

An example of a valid call is `lua.setbytecode(5,loadfile("foo.lua"))`. The complement of this helper is:

```
function lua.getbytecode ( <t:integer> register )
    return <t:bytecode>
end
```

The codes are stored in the virtual table `lua.bytecode`. The contents of this array is stored inside the format file as actual Lua bytecode, so it can also be used to preload Lua code. The function must not contain any upvalues. The associated function calls are:

```
function lua.callbytecode ( <t:integer> register )
    -- <t:boolean> -- success
end
```

Note that the path of the file is stored in the Lua bytecode to be used in stack backtraces and therefore dumped into the format file if the above code is used in `iniTEX`. If it contains private information, i.e. the user name, this information is then contained in the format file as well. This should be kept in mind when preloading files into a bytecode register in `iniTEX`.

### 10.7.4 Tables

You can preallocate tables with these two helpers. The first one preallocates the given amount of hash entries and index entries. The `newindex` function create an indexed table with default values:

```
function lua.newtable ( <t:integer> hashsize, <t:integer> indexsize )
    return <t:table>
end

function lua.newindex ( <t:integer> size, <t:whatever> default )
    return <t:table>
end
```

### 10.7.5 Nibbles

Nibbles are half bytes so they run from 0x0 upto 0xF. When we needed this for math state fields, the helpers made it here.

```
function lua.setnibble ( <t:integer> original, <t:integer> position, <t:integer>
    value )
    return <t:integer>
end

function lua.getnibble ( <t:integer> original, <t:integer> position )
    return <t:integer>
end

function lua.addnibble ( <t:integer> original, <t:integer> position, <t:integer>
    value )
    return <t:integer>
end

function lua.subnibble ( <t:integer> original, <t:integer> position, <t:integer>
    value )
    return <t:integer>
end
```

Here a a few examples (positions go from right to left and start at one):

```
lua.setnibble(0x0000,2,0x1)  0x0010
lua.setnibble(0x0000,4,0x7)  0x7000
lua.getnibble(0x1234,2)      0x3
lua.getnibble(0x1234,4)      0x1
lua.addnibble(0x0000,2)      0x0010
lua.addnibble(0x0030,2)      0x0040
lua.subnibble(0x00F0,2)      0x00E0
lua.subnibble(0x0080,2)      0x0070
```

### 10.7.6 Functions

The functions table stores functions by index. The index can be used with the primitives that call functions by index. In order to prevent interferences a macro package should provide some interface to the function call mechanisms, just like it does with registers.

```
function lua.getfunctionstable ( )
    return <t:table>
end
```

### 10.7.7 Tracing

The engine also includes the serializer from the luac program, just because it can be interesting to see what Lua does with your code.

```
function luac.print ( <t:string> bytecode, <t:boolean> detailed )
    -- nothing to return
end
```

metapost



# 11 Metapost

## 11.1 Introduction

Four letters in the name LuaMetaT<sub>E</sub>X refer to the graphical subsystem MetaPost, originally written by John Hobby as follow up on MetaFont. This library was introduced in LuaT<sub>E</sub>X in order to generate graphics runtime instead of via a separate system call. The library in LuaT<sub>E</sub>X is also used for the stand-alone program so it has a PostScript backend as well as font related frontend. The version used in LuaMetaT<sub>E</sub>X has neither. The lack of a backend can be explained from the fact that we have to provide one anyway: the pdf output is generated by Lua, which at that time was derived from the converter that I wrote for pdfT<sub>E</sub>X, although there the starting point is the PostScript output. Removing the font related code also makes sense, because in MkIV we never used it: we need to support OpenType and also want to use properly typeset text so we used a different approach (**texttext** and friends).

Another difference with the LuaT<sub>E</sub>X library is that we don't support the binary number model, which removes a dependency. We kept decimal number support and also opened that up to the T<sub>E</sub>X end via Lua. In addition we support the posit number model, mostly because we also have that at the T<sub>E</sub>X end to suit the 32 bit model. The repertoire of scanners and injectors has been enlarged which makes it easier and more efficient to interface between the LuaMetaT<sub>E</sub>X subsystems. We also added functionality to MetaPost, the language and processor. From the users perspective the library is downward compatible but at the same time it offers more.

Just as LuaT<sub>E</sub>X is frozen, the MetaPost library that it uses can be considered frozen. In LuaMetaT<sub>E</sub>X we have plans for some more extensions. We don't discuss the already present new functionality here in detail, for that we have separate manuals, organized under the LuaMetaFun umbrella. After all, most of what we did was done in the perspective of using ConT<sub>E</sub>Xt. Users don't use the functions discussed below because they only make sense in a more integrated approach as with LuaMetaFun.

## 11.2 Instances

Before you can process MetaPost code an instance needs to be created. There can be multiple instances active at the same time. They are isolated from each other so they can use different number models and macro sets. Although you can do without files, normally you will load (for instance) macros from a file. This means that we need to interface the library to the file system. If we want to run Lua, we need to be able to load Lua code. All this is achieved via callbacks that have to be set up when an instance is created.

```
function mplib.new (
  {
    random_seed    = <t:integer>,
    interaction    = <t:string>,
    job_name       = <t:string>,
    find_file      = <t:function>,
    open_file      = <t:function>,
    run_script     = <t:function>,
    run_internal   = <t:function>,
    make_text      = <t:function>,
    math_mode      = <t:string>,
    utf8_mode      = <t:boolean>,
```

```

    text_mode      = <t:boolean>,
    show_mode      = <t:boolean>,
    halt_on_error  = <t:boolean>,
    run_logger     = <t:function>,
    run_overload   = <t:function>,
    run_error      = <t:function>,
    run_warning    = <t:function>,
    bend_tolerance = <t:number>,
    move_tolerance = <t:number>,
}
)
return <t:mp>
end

```

The library is fed with MetaPost snippets via an execute function. We will discuss this in a while.

```

function mplib.execute ( <t:mp> instance )
    return <t:table> -- results
end

```

An instance can be released with:

```

function mplib.finish ( <t:mp> instance )
    return <t:table> -- results
end

```

Keeping an instance open is more efficient than creating one per graphic especially when a format has to be loaded. When you execute code, there can be results that for instance can be converted into pdf and included in the currently made document. If one closes an instance it can be that there are pending results to take care of, although in practice that is unlikely to happen.

When the `utf8_mode` parameter is set to true characters with codes 128 upto 255 can be part of identifiers. There is no checking if we have valid utf but it permits to use that encoding. In ConT<sub>E</sub>Xt, of course, we enable this. When `text_mode` is true you can use the characters with ascii STX (2) and ETC (3) to fence string literals so that we can use double quotes in strings without the need to escape them. The `math_mode` parameter controls the number model that this instance will use. Valid values are scaled (default), double (default in ConT<sub>E</sub>Xt), binary (not supported), decimal (less performing but maybe useful) and posit (so that we can complements the T<sub>E</sub>X end).

Valid interaction values are batch, nonstop, scroll, errorstop (default) and silent but in ConT<sub>E</sub>Xt only the last one makes sense. Setting the `random_seed` parameter makes it possible to reproduce graphics and prevent documents to be different each run when the size of graphics are different due to randomization. The `job_name` parameter is used in reporting and therefore it is mandate.

Both tolerance parameters default to  $131/65536 = 0.001998901$  and help to make the output smaller: 'bend' relate to straight lines and 'move' to effectively similar points. You can adapt the tolerance any time with:

```

function mplib.settolerance (
    <t:mp>      instance,
    <t:number>  bendtolerance,
    <t:number>  movetolerance
)

```

```

)
  -- no return values
end

function mplib.gettolerance ( <t:mp> instance )
  return
    <t:number>, -- bendtolerance
    <t:number>  -- movetolerance
end

```

Next we detail the functions that are hooked into the instance because without them being passed to the engine not that much will happen. We start with the finder. Here mode is w or r. Normally a lookup of a file that is to be read from is done by a dedicated lookup mechanism that knows about the ecosystem the library operates in (like the T<sub>E</sub>X Directory Structure).

```

function find_file (
  <t:string> filename,
  <t:string> mode,
  <t:string> filetype | <t:integer> index
)
  return <t:string> -- foundname
end

```

A (located) file is opened with the `open_file` callback that has to return a table with a `close` method and a reader or a writer dependent of the mode.

```

function open_file (
  <t:string> filename,
  <t:string> mode,
  <t:string> filetype | <t:integer> index
)
  return {
    close = function()
      -- return nothing
    end,
    reader = function()
      return <t:string>
    end,
    writer = function(<t:string>)
      -- return nothing
    end
  }
end

```

This approach is not that different from the way we do this at the T<sub>E</sub>X so like there a reader normally returns lines. The way MetaPost writes to and read from files using primitives is somewhat curious which is why the file type can be a number indicating what handle is used. However, apart from reading files that have code using `input` one hardly needs the more low level read and write related primitives.

The runner is what makes it possible to communicate between MetaPost and Lua and thereby T<sub>E</sub>X. There are two possible calls:

```
function run_script ( <t:string> code | <t:integer> reference )
    return <t:string> metapost
end
```

The second approach makes it possible to implement efficient interfaces where code is turned into functions that are kept around. At the MetaPost end we therefore have, as in LuaT<sub>E</sub>X:

```
runscript "some code that will be loaded and run"
% more code
runscript "some code that will be loaded and run"
```

which can of course be optimized by caching, but more interesting is:

```
newinternal my_function ; my_function := 123 ;
runscript my_function ;
% more code
runscript my_function ;
```

which of course has to be dealt with in Lua. The return value can be a string but also a direct object:

```
function run_script (
    <t:string> code | <t:integer> reference,
    <t:boolean> direct
)
    return
        <t:boolean> | <t:number> | <t:string> | <t:table>, -- result
        <t:boolean>                                     -- success
end
```

When the second argument is true, the results are injected directly and tables become pairs, colors, paths, transforms, depending on how many elements there are.

In MetaPost internal variables are quantities that are stored a bit differently and are accessed without using the expression scanner. The `run_internal` function triggers when internal MetaPost variables flagged with `runscript` are initialized, saved or restored. The first argument is an action, the second the value of internal. When we initialize an internal a third and fourth argument are passed.

```
function run_internal (
    <t:integer> action,
    <t:integer> internal,
    <t:integer> category,
    <t:string> name
)
    -- no return values
end
```

The category is one of the types that MetaPost also uses elsewhere: integer, boolean, numeric or known. From this you can deduce that internals in LuaMetaT<sub>E</sub>X can not only be numbers but also strings or booleans. The possible actions are:

- 0 initialize
- 1 save
- 2 restore

There is of course bit extra overhead involved than normal but that can be neglected especially because we can have more efficient calls to Lua using references stored in internals. It also has the benefit that one can implement additional tracing.

MetaPost is a graphic language and system and typesetting text is not what it is meant for so that gets delegated to (for instance)  $\text{T}_{\text{E}}\text{X}$  using **btex** which grabs text upto **etex** and passes it to this callback:

```
function make_text ( <t:string> str, <t:integer> mode )
    return <t:string> -- metapost
end
```

Here mode is only relevant if you want to intercept verbatimtex which is something that we don't recommend doing in Con $\text{T}_{\text{E}}\text{X}$ t, just like we don't recommend using **btex**. But, if you use these, keep in mind that spaces matter. The parameter **texscriptmode** controls how spaces and newlines get honored. The default value is 1. Possible values are:

---

| value | meaning |
|-------|---------|
|-------|---------|

---

|   |   |
|---|---|
| 0 | no newlines   |
| 1 | newlines in <b>verbatimtex</b>                                      |
| 2 | newlines in <b>verbatimtex</b> and <b>etex</b>                      |
| 3 | no leading and trailing strip in <b>verbatimtex</b>                 |
| 4 | no leading and trailing strip in <b>verbatimtex</b> and <b>btex</b> |

---

That way the Lua handler (assigned to make\_text) can do what it likes. An **etex** has to be followed by a space or ; or be at the end of a line and preceded by a space or at the beginning of a line. But let's repeat: these commands are kind of old school and not to be used in LuaMetaFun.

Logging, which includes the output of message and show, is also handled by a callback:

```
function run_logger ( <t:integer> target, <t:string> str )
    -- no return values
end
```

The possible log targets are:

|   |          |
|---|----------|
| 0 | void     |
| 1 | terminal |
| 2 | file     |
| 3 | both     |
| 4 | error    |

An overload handler will take care of potentially dangerous overloading of for instance primitives, macro package definitions and special variables.

```
function run_overload ( <t:integer> property, <t:string> name, <t:integer> mode )
    return <t:boolean> -- resetproperty
end
```

The mode value is the currently set **overloadmode** internal. The MetaPost command **setproperty** can be used to relate an integer value to a quantity and when that value is positive a callback is triggered when that quantity gets redefined. Primitives get a property value 1 by the engine.

```

-3 mutable
 1 primitive
 2 permanent
 3 immutable
 4 frozen

```

Overload protect is something very ConT<sub>E</sub>Xt and also present at the T<sub>E</sub>X end. All T<sub>E</sub>X and MetaPost quantities have such properties assigned.

When an error is issued it is often best to just quit the run and fix the issue, just because the instance can now be in a confused state,

```

function run_error (
  <t:string> message,
  <t:string> helpinfo,
  <t:integer> interactionmode
)
  -- no return values
end

```

You can get some statistics concerning an instance but in practice that is not so relevant for users. In ConT<sub>E</sub>Xt these go to the log file.

```

function mpplib.getstatistics ( <t:mp> instance )
  return <t:table>
end

```

The next set of numbers reflect for the current state of the metafun:1 instance that is active for this specific run. Numeric entries are:

|            |       |            |    |         |      |
|------------|-------|------------|----|---------|------|
| buffer     | 20071 | input      | 17 | strings | 1208 |
| bytes      | 0     | maxopen    | 3  |         |      |
| characters | 19585 | parameters | 42 |         |      |

Memory usage is more detailed and comes in sub-tables:

|             | state      | kept | max   | pool | size | used  |
|-------------|------------|------|-------|------|------|-------|
| avlsymbols  | persistent |      | 6399  |      | 88   | 6399  |
| bytemaps    | persistent |      | 25    |      | 32   | 0     |
| colors      | pooled     | 1000 | 23    | 4    | 48   | 19    |
| dashes      | pooled     | 250  | 1     | 0    | 72   | 1     |
| dashobjects | pooled     | 250  | 0     | 0    | 24   | 0     |
| edgeheaders | pooled     | 250  | 25    | 1    | 168  | 24    |
| edgeobjects | pooled     | 250  | 13    | 13   | 96   | 0     |
| identifiers | counted    |      |       |      |      | 3199  |
| ifstack     | pooled     | 250  | 3     | 3    | 24   | 0     |
| internals   | counted    |      |       |      |      | 531   |
| knotobjects | pooled     | 1000 | 25690 | 1000 | 72   | 0     |
| knots       | pooled     | 1000 | 61898 | 0    | 120  | 61898 |
| loopstate   | pooled     | 250  | 2     | 2    | 120  | 0     |
| pairs       | pooled     | 1000 | 79    | 23   | 32   | 56    |
| save        | pooled     | 250  | 34    | 34   | 96   | 0     |

|              |        |      |       |      |     |       |
|--------------|--------|------|-------|------|-----|-------|
| shapeobjects | pooled | 1000 | 9295  | 1000 | 152 | 0     |
| shapes       | pooled | 1000 | 22077 | 0    | 176 | 22077 |
| start        | pooled | 1000 | 17    | 0    | 48  | 17    |
| startobjects | pooled | 250  | 18    | 18   | 56  | 0     |
| stop         | pooled | 1000 | 17    | 0    | 24  | 17    |
| stopobjects  | pooled | 250  | 18    | 18   | 56  | 0     |
| subst        | pooled | 250  | 12    | 12   | 32  | 0     |
| symbols      | pooled | 1000 | 50184 | 1000 | 72  | 48907 |
| tokens       | pooled | 1000 | 3259  | 1000 | 72  | 1985  |
| transforms   | pooled | 250  | 2     | 1    | 64  | 1     |
| values       | pooled | 1000 | 2917  | 33   | 120 | 2884  |

In this version of mplib this is informational only. The objects are all allocated dynamically, so there is no chance of running out of space unless the available system memory is exhausted. There is no need to configure memory.

The scanner in an instance can be in a specific state:

```
function mplib.getstatus ( <t:mp> instance )
    return <t:integer>
end
```

where possible states are:

|            |             |                |                 |
|------------|-------------|----------------|-----------------|
| 0 normal   | 2 flushing  | 4 var_defining | 6 loop_defining |
| 1 skipping | 3 absorbing | 5 op_defining  |                 |

Macro names and variable names are stored in a hash table. You can get a list with entries with `gethashentries`, which takes an instance as first argument. When the second argument is `true` more details will be provided. With `gethashentry` you get info about the given macro or variable.

```
function mplib.gethashentries ( <t:mp> instance, <t:boolean> details )
    <t:table> hashentries
end
```

```
function mplib.gethashentry ( <t:mp> instance, <t:string> name )
    return
        <t:integer> -- command
        <t:integer> -- property
        <t:integer> -- subcommand
end
```

Say that we have defined:

```
numeric a ; numeric b ; numeric c ; a = b ; c := b ;
```

We get values like:

|     |    |   |    |
|-----|----|---|----|
| a   | 45 | 0 | 22 |
| b   | 45 | 0 | 20 |
| c   | 45 | 0 | 20 |
| d   | 45 | 0 |    |
| def | 20 | 1 | 1  |

```
vardef      20 1 2
fullcircle 45 3 10
```

These numbers represent commands, properties and subcommands, and thereby also assume some knowledge about how MetaPost works internally. As this kind of information is only useful when doing low level development we leave it at that.

## 11.3 Processing

It is up to the user to decide what to pass to the execute function as long as it is valid code. Think of each chunk being a syntactically correct file. Statements cannot be split over chunks.

```
function mplib.execute ( <t:mp> instance, <t:string> code )
  return {
    status = <t:integer>,
    fig    = <t:table>,
  }
end
```

In contrast with the normal stand alone mpost command, there is no implied ‘input’ at the start of the first chunk. When no string is passed to the execute function, there will still be one triggered because it then expects input from the terminal and you can emulate that channel with the callback you provide. In practice this is not something you need to be worry about.

When code is fed into the library at some point it will shipout a picture. The result always has a status field and an indexed fig table that has the graphics produced, although that is not mandate, for instance macro definitions can happen or variables can be set in which case graphics will be constructed later.

```
<t:userdata> o = <t:mpobj>:objects      ( )
<t:table>    b = <t:mpobj>:boundingbox ( )
<t:number>   w = <t:mpobj>:width       ( )
<t:number>   h = <t:mpobj>:height      ( )
<t:number>   d = <t:mpobj>:depth       ( )
<t:number>   i = <t:mpobj>:italic      ( )
<t:integer>  c = <t:mpobj>:charcode    ( )
<t:number>   t = <t:mpobj>:tolerance   ( )
<t:boolean>  s = <t:mpobj>:stacking    ( )
```

When you access a object that object gets processed before its properties are returned and in the process we loose the original. This means that some information concerning the whole graphic is also no longer reliably available. For instance, you can check if a figure uses stacking with the stacking function but because objects gets freed after being accessed, no information about stacking is available then.

The charcode, width, height, depth and italic are a left-over from MetaFont. They are values of the MetaPost variables **charcode**, fontcharwd, fontcharht, fontchardp and fontcharit at the time the graphic is shipped out.

You can call fig:objects() only once for any one fig object! In the end the graphic is a list of such userdata objects with accessors that depends on what specific data we have at hand. You can check out what fields with the following helper:

```
function mplib.getfields ( <t:integer> object | <t:mpobj> object | <t:nil> )
    return <t:table>
end
```

You get a simple table with one list of fields, or a table with all possible fields, organized per object type. In practice this helper is only used for documentation.

|   |              |   |
|---|--------------|---|
| 1 | fill         | type path htap pen color linejoin miterlimit prescript postscript stacking curvature mesh bytemap         |
| 2 | outline      | type path pen color linejoin miterlimit linecap dash prescript postscript stacking curvature mesh bytemap |
| 3 | start_clip   | type path prescript postscript stacking   |
| 4 | start_group  | type path prescript postscript stacking   |
| 5 | start_bounds | type path prescript postscript stacking   |
| 6 | stop_clip    | type stacking   |
| 7 | stop_group   | type stacking   |
| 8 | stop_bounds  | type stacking   |

All graphical objects have a field type (the second column in the table above) that gives the object type as a string value. When you have a non circular pen an envelope is uses defined by path as well as htap and the backend has to make sure that this gets translated into the proper pdf operators. Discussing this is beyond this manual. A color table has one, three or four values depending on the color space used. The prescript and postscript strings are the accumulated values of these operators, separated by newline characters. The stacking number is just that: a number, which can be used to put shapes in front or other shapes, some order, but it depends on the macro package as well as the backend to deal with that; it's basically just a numeric tag.

Each dash is a hash with two items. We use the same model as PostScript for the representation of the dash list; dashes is an array of 'on' and 'off', values, and offset is the phase of the pattern.

There is helper function peninfo that returns a table containing a bunch of vital characteristics of the used pen:

```
function mplib.peninfo ( <t:mpobj> object )
    return {
        width = <t:number>,
        rx    = <t:number>,
        ry    = <t:number>,
        sx    = <t:number>,
        sy    = <t:number>,
        tx    = <t:number>,
        ty    = <t:number>,
    }
end
```

## 11.4 Internals

There are a couple of helpers that can be used to query the meaning of specific codes and states.

```
function mplib.gettype ( <mopobj> object )
    return <t:integer> -- typenumber
```

**end**

```
function mplib.gettypes ( )
  return <t:table> -- types
end
```

|   |                |    |                |    |           |    |                 |
|---|----------------|----|----------------|----|-----------|----|-----------------|
| 0 | undefined      | 7  | unknownpen     | 14 | transform | 21 | protodependent  |
| 1 | vacuous        | 8  | nep            | 15 | color     | 22 | independent     |
| 2 | boolean        | 9  | unknownnep     | 16 | cmykcolor | 23 | tokenlist       |
| 3 | unknownboolean | 10 | path           | 17 | pair      | 24 | structured      |
| 4 | string         | 11 | unknownpath    | 18 | numeric   | 25 | unsuffixedmacro |
| 5 | unknownstring  | 12 | picture        | 19 | known     | 26 | suffixedmacro   |
| 6 | pen            | 13 | unknownpicture | 20 | dependent |    |                 |

```
function mplib.getcolormodels ( )
  return <t:table> -- colormodels
end
```

|   |    |   |      |   |     |   |      |
|---|----|---|------|---|-----|---|------|
| 0 | no | 1 | grey | 2 | rgb | 3 | cmyk |
|---|----|---|------|---|-----|---|------|

```
function mplib.getcodes ( )
  return <t:table> -- codes
end
```

|    |              |    |               |    |                 |    |                |
|----|--------------|----|---------------|----|-----------------|----|----------------|
| 0  | undefined    | 22 | addto         | 44 | internal        | 66 | macrospecial   |
| 1  | btex         | 23 | setbounds     | 45 | tag             | 67 | rightdelimiter |
| 2  | etex         | 24 | protection    | 46 | numeric         | 68 | leftbracket    |
| 3  | if           | 25 | property      | 47 | plusorminus     | 69 | rightbracket   |
| 4  | fiorelse     | 26 | show          | 48 | secondarydef    | 70 | rightbrace     |
| 5  | input        | 27 | mode          | 49 | tertiarybinary  | 71 | with           |
| 6  | iteration    | 28 | onlyset       | 50 | leftbrace       | 72 | thingstoadd    |
| 7  | repeatloop   | 29 | message       | 51 | pathjoin        | 73 | of             |
| 8  | exittest     | 30 | everyjob      | 52 | pathconnect     | 74 | to             |
| 9  | relax        | 31 | delimiters    | 53 | ampersand       | 75 | step           |
| 10 | scantokens   | 32 | write         | 54 | tertiarydef     | 76 | until          |
| 11 | runscript    | 33 | typename      | 55 | primarybinary   | 77 | within         |
| 12 | maketext     | 34 | leftdelimiter | 56 | equals          | 78 | assignment     |
| 13 | expandafter  | 35 | begingroup    | 57 | and             | 79 | colon          |
| 14 | definedmacro | 36 | nullary       | 58 | primarydef      | 80 | comma          |
| 15 | save         | 37 | unary         | 59 | slash           | 81 | semicolon      |
| 16 | interim      | 38 | str           | 60 | secondarybinary | 82 | endgroup       |
| 17 | let          | 39 | void          | 61 | parametertype   | 83 | stop           |
| 18 | newinternal  | 40 | cycle         | 62 | controls        | 84 | undefinedcs    |
| 19 | newbytemap   | 41 | ofbinary      | 63 | tension         |    |                |
| 20 | macrodef     | 42 | capsule       | 64 | atleast         |    |                |
| 21 | shipout      | 43 | string        | 65 | curl            |    |                |

```
function mplib.getstates ( )
  return <t:table> -- states
end
```

|   |        |   |          |   |          |   |           |
|---|--------|---|----------|---|----------|---|-----------|
| 0 | normal | 1 | skipping | 2 | flushing | 3 | absorbing |
|---|--------|---|----------|---|----------|---|-----------|

4 var\_defining            5 op\_defining            6 loop\_defining

Knots is how the ‘points’ in a curve are called internally and in paths we can find these:

```
function mplib.getknotstates ( )
  return <t:table> -- knotstates
end
```

0 regular            1 begin            2 end            3 single

```
function mplib.getscantypes ( )
  return <t:table> -- scantypes
end
```

0 expression            1 primary            2 secondary            3 tertiary

As with  $\text{\TeX}$  we can log to the console, a log file or both. But one will normally intercept log message anyway.

```
function mplib.getlogtargets ( )
  return <t:table> -- logtargets
end
```

0 void            2 file            4 error  
1 terminal            3 both

```
function mplib.getinternalactions ( )
  return <t:table> -- internalactions
end
```

0 initialize            1 save            2 restore

```
function mplib.getobjecttypes ( )
  return <t:table> -- objecttypes
end
```


0            3 start\_clip            6 stop\_clip  
1 fill            4 start\_group            7 stop\_group  
2 outline            5 start\_bounds            8 stop\_bounds

The next one is of course dependent on what one runs. These statistics are for all instances:

```
function mplib.getcallbackstate ( )
  return <t:table> -- callbackstate
end
```

|            |       |         |       |
|------------|-------|---------|-------|
| count      | 51177 | script  | 35880 |
| error      | 0     | status  | 0     |
| file       | 15156 | text    | 0     |
| log        | 141   | warning | 0     |
| overloaded | 0     |         |       |

The text counter is only counting what gets intercepted by MetaPost and as you can see below, the recommended texttext is handled differently and not counted at all.



So we get this now. The file count goes up because from the perspective of MetaPost code that gets executed and passed as string is just like reading from file. The relative high number that we see here reflects that we load quite some MetaFun macros when an instance is initialized.

|       |       |            |       |         |   |
|-------|-------|------------|-------|---------|---|
| count | 51212 | log        | 153   | status  | 0 |
| error | 0     | overloaded | 0     | text    | 1 |
| file  | 15170 | script     | 35888 | warning | 0 |

## 11.5 Information

The MetaPost library in LuaTeX starts with version 2 so in LuaMetaTeX we start with version 3, assuming that there will be no major update to the older library.

```
function mplib.version ( )
    return <t:string>
end
```

When there is an error you can ask for some more context:

```
function mplib.showcontext ( <t:mp> instance )
    return <t:string>
end
```

## 11.6 Methods

For historical reasons we provide a few functions as methods to an instance: `execute`, `finish`, `get-statistics`, `getstatus` and `solvepath`, just in case someone goes low level.

## 11.7 Scanners

There are quite some scanners available and they all take an instance as first argument. Some have optional arguments that give some control. A very basic one is the following. Scanning for a next token in MetaPost is different from TeX because while TeX just gets the token, MetaPost can delay in cases where an expression is seen. This means that you can inspect what is coming but do some further scanning based on that. Examples of usage can be found in ConTeXt as it permits to come up with extensions that behave like new primitives or implement interfaces that are otherwise hard to do in pure MetaPost.

```
function mplib.scannext ( <t:mp> instance, <t:boolean> keep )
    return <t:integer> token, <t:integer> mode, <t:integer> kind
end
```

here the optional keep boolean argument default to false but when true we basically have a look ahead scan. Contrary to  $\text{\TeX}$  a next token is not expanded. If we want to pick up the result from an expression we use the next one where again we can push back the result:

0 expression                    1 primary                    2 secondary                    3 tertiary

```
function mplib.scanexpression ( <t:mp> instance, <t:boolean> keep )
  return <t:integer> -- kind
end
```

The difference between scantoken and scannext is that the first one scans for a token and the later for a value and yes, one has to play a bit with this to see when one gets what.

```
function mplib.scantoken ( <t:mp> instance, <t:boolean> keep )
  return
    <t:integer>, -- token
    <t:integer>, -- mode
    <t:integer>  -- kind
end
```

```
function mplib.scansymbol ( <t:mp> instance, <t:boolean> expand, <t:boolean> keep )
  return <t:string>
end
```

```
function mplib.scanproperty ( <t:mp> instance )
  return <t:integer>
end
```

These are scanners for the simple data types:

```
function mplib.scannumeric ( <t:mp> instance ) return <t:number> end -- scannumber
function mplib.scaninteger ( <t:mp> instance ) return <t:integer> end
function mplib.scanboolean ( <t:mp> instance ) return <t:boolean> end
function mplib.scanstring  ( <t:mp> instance ) return <t:string>  end
```

The scanners that return data types with more than one value can will return a table when the second argument is true:

```
function mplib.scanpair ( <t:mp> instance, <t:boolean> astable )
  return
    <t:number>, -- x
    t:number>  -- y
end

function mplib.scancolor (
  <t:mp>      instance,
  <t:boolean> astable
)
  return
    <t:number>, -- r
    <t:number>, -- g
    <t:number>  -- b
```

end

```
function mplib.scanmykcolor ( <t:mp> instance, <t:boolean astable )
  return
    <t:number>, -- c
    <t:number>, -- m
    <t:number>, -- y
    <t:number>  -- k
```

end

```
function mplib.scantransform ( <t:mp> instance, <t:boolean astable )
  return
    <t:number>, -- x
    <t:number>, -- y
    <t:number>, -- xx
    <t:number>, -- yx
    <t:number>, -- xy
    <t:number>  -- yy
```

end

The path scanned is more complex. First an expression is scanned and when okay it is converted to a table. The compact option gives:

```
{
  cycle = <t:boolean>, -- close
  pen   = <t:boolean>,
  {
    <t:number>, -- x_coordinate
    <t:number>, -- y_coordinate
  },
  ...
}
```

otherwise we get the more detailed:

```
{
  curved = <t:boolean>,
  pen    = <t:boolean>,
  {
    [1]      = <t:number>, -- x_coordinate
    [2]      = <t:number>, -- y_coordinate
    [3]      = <t:number>, -- x_left
    [4]      = <t:number>, -- y_left
    [5]      = <t:number>, -- x_right
    [6]      = <t:number>, -- y_right
    left_type = <t:integer>,
    right_type = <t:integer>,
    curved    = <t:boolean>,
    state     = <t:integer>,
  },
  ...
}
```

```
}
```

Possible (knot, the internal name for a point) states are:

```
0 regular          1 begin          2 end          3 single
```

The path scanner function that produces such tables is:

```
function mplib.scanpath (
  <t:mp>      instance,
  <t:boolean> compact,
  <t:integer> kind,
  <t:boolean> check
)
  return <t:table>
end
```

This pen scanner returns similar tables:

```
function mplib.scanpen (
  <t:mp>      instance,
  <t:boolean> compact,
  <t:integer> kind,
  <t:boolean> check
)
  return <t:table>
end
```

The next is not really a scanner. It skips a token that matches the given command and returns a boolean telling if that succeeded.

```
function mplib.skiptoken ( <t:mp> instance, <t:integer> command )
  return <t:boolean>
end
```

## 11.8 Injectors

The scanners are complemented by injectors. Instead of strings that have to be parsed by MetaPost they inject the right data structures directly.

```
function mplib.injectnumeric ( <t:mp> instance, <t:number> value ) end
function mplib.injectinteger ( <t:mp> instance, <t:integer> value ) end
function mplib.injectboolean ( <t:mp> instance, <t:boolean> value ) end
function mplib.injectstring  ( <t:mp> instance, <t:string> value ) end
```

In following injectors accept a table as well as just the values. which can more efficient:

```
function mplib.injectpair      ( <t:mp> instance, <t:table> value ) end
function mplib.injectcolor    ( <t:mp> instance, <t:table> value ) end
function mplib.injectcmymcolor ( <t:mp> instance, <t:table> value ) end
function mplib.injectttransform ( <t:mp> instance, <t:table> value ) end
```

Injecting a path is not always trivial because we have to connect the points emulating `...`, `....`, `---` and even `&&` and `cycle`. A path is passed as table. The table can be nested and has entries like these:

```
{
  {
    x_coord      = <t:number>,
    y_coord      = <t:number>,
    x_left       = <t:number>,
    y_left       = <t:number>,
    x_right      = <t:number>,
    y_right      = <t:number>,
    left_curl    = <t:number>,
    right_curl   = <t:number>,
    left_tension = <t:number>,
    right_tension = <t:number>,
    direction_x  = <t:number>,
    direction_y  = <t:number>,
  },
  {
    [1] = <t:number>, -- x_coordinate
    [2] = <t:number>, -- x_coordinate
    [3] = <t:number>, -- x_left
    [4] = <t:number>, -- y_left
    [5] = <t:number>, -- x_right
    [6] = <t:number>, -- y_right
  },
  "append",
  "cycle",
}
```

Here `append` is like `&&` which picks up the pen, and `cycle`, not surprisingly, behaves like the `cycle` operator.

```
function mplib.injectpath ( <t:mp> instance, <t:table> value )
  -- return nothing
end

function mplib.injectwhatever ( <t:mp> instance, <t:hybrid> value )
  -- return nothing
end
```

When a path is entered and has to be injected some preparation takes place out of the users sight. A special variant of the path processor is the following, where the path is adapted and the boolean indicates success.

```
function mplib.solvepath ( <t:mp> instance, <t:table> value )
  return <t:boolean>
end
```

A still somewhat experimental injectors is the following one, that can be used to fetch information from the T<sub>E</sub>X end. Valid values for expected are 1 (integer), 2 (cardinal), 3 (dimension), 5 (boolean) and 7 (string).

```
function mplib.expandtex (  
  <t:mp>      instance,  
  <t:integer> expected,  
  <t:string>  macro,  
  <t:whatever> arguments  
)  
  return <t:whatever>  
end
```



tex



## 12 T<sub>E</sub>X

### 12.1 Introduction

Here we don't explain T<sub>E</sub>X itself but the interface between T<sub>E</sub>X and Lua. We don't need to talk nodes and tokens because they have their own chapters.

### 12.2 Status information

The status library provides information not only about the current run and system setup but also about all kind of variables and constants used in the engine. A difference between LuaT<sub>E</sub>X and Lua-MetaT<sub>E</sub>X is that every quantity that is hard coded is available as a constant to be used. The same is true for various bit sets for instance those use in setting options, as we will see in the tex library.

A number of run-time configuration items that you may find useful in message reporting, as well as an iterator function that gets all of the names and values as a table.

```
function status.list ( )
    return <t:table>
end
```

The keys in the returned table are the known items, the value is the current value. There are top level items and items that are tables with sub entries. The current list gives:

---

#### toplevel statistics

---

|                     |  |
|---------------------|--|
| banner              | This is LuaMetaTeX, Version 2.11.08                              |
| copyright           | Taco Hoekwater, Hans Hagen, Wolfgang Schuster & Mikael Sundqvist |
| development_id      | 20251107   |
| filename            | luametatex-tex.tex   |
| format_id           | 725  |
| logfile             | luametatex.log   |
| lua_format          | 3  |
| lua_version         | 5.5  |
| lua_version_major   | 5  |
| lua_version_minor   | 5  |
| lua_version_release | 0  |
| luatex_engine       | luametatex   |
| luatex_release      | 8  |
| luatex_revision     | 0  |
| luatex_verbos       | 2.11.08  |
| luatex_version      | 211  |
| majorversion        | 2  |
| minorversion        | 11   |
| permit_loadlib      | false  |
| release             | 8  |
| run_state           | 2  |
| used_compiler       | gcc  |
| version             | 211.8  |

---

---

**balancestate.\***

---

|                |     |
|----------------|-----|
| callbacks      | 0   |
| calls          | 254 |
| checkedinserts | 0   |
| final          | 254 |
| first          | 0   |
| foundinserts   | 0   |
| second         | 0   |
| specification  | 0   |
| sub            | 0   |

---



---

**bufferstate.\***

---

|     |           |
|-----|-----------|
| all | 1000000   |
| ext | 0         |
| ini | -1        |
| itm | 1         |
| max | 100000000 |
| mem | 1000000   |
| min | 1000000   |
| ptr | 0         |
| set | 10000000  |
| stp | 1000000   |
| top | 3182      |

---



---

**callbackstate.\***

---

|          |        |
|----------|--------|
| bytecode | 638    |
| count    | 360574 |
| direct   | 315    |
| file     | 34488  |
| function | 158173 |
| local    | 0      |
| message  | 0      |
| saved    | 147588 |
| value    | 19372  |

---



---

**enginestate.\***

---

|                 |  |
|-----------------|--|
| banner          | This is LuaMetaTeX, Version 2.11.08                              |
| copyright       | Taco Hoekwater, Hans Hagen, Wolfgang Schuster & Mikael Sundqvist |
| development_id  | 20251107   |
| format_id       | 725  |
| logfilename     | luametateX.log   |
| luatex_engine   | luametateX   |
| luatex_release  | 8  |
| luatex_revision | 0  |
| luatex_verbose  | 2.11.08  |
| luatex_version  | 211  |
| permit_loadlib  | false  |

|               |        |
|---------------|--------|
| run_state     | 2      |
| tex_hash_size | 262144 |
| used_compiler | gcc    |
| version       | 211.8  |

---

#### errorlinestate.\*

---

|     |     |
|-----|-----|
| max | 255 |
| min | 132 |
| set | 250 |
| top | 0   |

---

#### errorstate.\*

---

|              |       |
|--------------|-------|
| error        | unset |
| errorcontext | unset |
| luaerror     | unset |

---

#### expandstate.\*

---

|     |          |
|-----|----------|
| max | 10000000 |
| min | 10000    |
| set | 10000    |
| top | 10       |

---

#### filestate.\*

---

|     |       |
|-----|-------|
| all | 16000 |
| ext | 0     |
| ini | -1    |
| itm | 32    |
| max | 2000  |
| mem | 500   |
| min | 500   |
| ptr | 6     |
| set | 2000  |
| stp | 250   |
| top | 11    |

---

#### fontstate.\*

---

|     |          |
|-----|----------|
| all | 17014832 |
| ext | 17012832 |
| ini | -1       |
| itm | 8        |
| max | 100000   |
| mem | 250      |
| min | 250      |
| ptr | 66       |
| set | 100000   |
| stp | 250      |
| top | 250      |

---

---

**halferrorlinestate.\***

---

|     |     |
|-----|-----|
| max | 255 |
| min | 80  |
| set | 234 |
| top | 0   |

---



---

**hashstate.\***

---

|     |         |
|-----|---------|
| all | 2400000 |
| ext | 0       |
| ini | 0       |
| itm | 16      |
| max | 2097152 |
| mem | 150000  |
| min | 150000  |
| ptr | 8981    |
| set | 250000  |
| stp | 100000  |
| top | 938218  |

---



---

**hyphenationstate.\***

---

|            |       |
|------------|-------|
| checked    | 33248 |
| exceptions | 309   |
| hyphenated | 33646 |
| lists      | 33248 |
| nothing    | 21557 |
| words      | 45699 |

---



---

**inputstate.\***

---

|     |        |
|-----|--------|
| all | 320000 |
| ext | 0      |
| ini | -1     |
| itm | 32     |
| max | 100000 |
| mem | 10000  |
| min | 10000  |
| ptr | 7      |
| set | 100000 |
| stp | 10000  |
| top | 46     |

---



---

**insertstate.\***

---

|     |      |
|-----|------|
| all | 1400 |
| ext | 0    |
| ini | -1   |
| itm | 56   |
| max | 500  |

|     |     |
|-----|-----|
| mem | 25  |
| min | 25  |
| ptr | 11  |
| set | 250 |
| stp | 25  |
| top | 25  |

---



---

#### languagestate.\*

---

|     |       |
|-----|-------|
| all | 2096  |
| ext | 96    |
| ini | 0     |
| itm | 8     |
| max | 10000 |
| mem | 250   |
| min | 250   |
| ptr | 0     |
| set | 250   |
| stp | 250   |
| top | 250   |

---



---

#### linebreakstate.\*

---

|             |                         |
|-------------|-------------------------|
| align       | table: 0000052542d8d590 |
| dbbox       | table: 0000052542d8d470 |
| doubletwins | 0                       |
| insert      | table: 0000052542d8d530 |
| lefttwins   | 0                       |
| lua         | table: 0000052542d8d650 |
| math        | table: 0000052542d8d620 |
| noalign     | table: 0000052542d8d5c0 |
| normal      | table: 0000052542d8d380 |
| output      | table: 0000052542d8d560 |
| reset       | table: 0000052542d8d680 |
| righttwins  | 0                       |
| span        | table: 0000052542d8d5f0 |
| vadjust     | table: 0000052542d8d500 |
| vbox        | table: 0000052542d8d3e0 |
| vcenter     | table: 0000052542d8d4d0 |
| vmode       | table: 0000052542d8d410 |
| vtop        | table: 0000052542d8d440 |

---



---

#### lookupstate.\*

---

|     |         |
|-----|---------|
| all | 1       |
| ext | 0       |
| ini | 52568   |
| itm | -1      |
| max | 2097152 |
| mem | -1      |
| min | 150000  |

|     |        |
|-----|--------|
| ptr | 57771  |
| set | 250000 |
| stp | 100000 |
| top | 262146 |

---



---

#### luastate.\*

---

|                 |           |
|-----------------|-----------|
| bytecodebytes   | 16528     |
| bytecodes       | 1032      |
| functionsizes   | 32768     |
| propertyessizes | 10000     |
| statebytes      | 130569041 |
| statebytesmax   | 337816954 |

---



---

#### markstate.\*

---

|     |       |
|-----|-------|
| all | 1400  |
| ext | 0     |
| ini | -1    |
| itm | 28    |
| max | 10000 |
| mem | 50    |
| min | 50    |
| ptr | 28    |
| set | 250   |
| stp | 50    |
| top | 50    |

---



---

#### mvlstate.\*

---

|     |     |
|-----|-----|
| all | 800 |
| ext | 0   |
| ini | -1  |
| itm | 80  |
| max | 500 |
| mem | 10  |
| min | 10  |
| ptr | 0   |
| set | 10  |
| stp | 10  |
| top | 10  |

---



---

#### neststate.\*

---

|     |       |
|-----|-------|
| all | 80000 |
| ext | 0     |
| ini | -1    |
| itm | 80    |
| max | 10000 |
| mem | 1000  |
| min | 1000  |
| ptr | 0     |

|     |       |
|-----|-------|
| set | 10000 |
| stp | 1000  |
| top | 19    |

#### nodestate.\*

|     |           |
|-----|-----------|
| all | 90001432  |
| ext | 1432      |
| ini | 0         |
| itm | 9         |
| max | 100000000 |
| mem | 10000000  |
| min | 10000000  |
| ptr | -466543   |
| set | 100000000 |
| stp | 5000000   |
| top | 493472    |

#### parameterstate.\*

|     |        |
|-----|--------|
| all | 80000  |
| ext | 0      |
| ini | -1     |
| itm | 4      |
| max | 100000 |
| mem | 20000  |
| min | 20000  |
| ptr | 1      |
| set | 100000 |
| stp | 10000  |
| top | 55     |

#### poolstate.\*

|     |           |
|-----|-----------|
| all | 1126642   |
| ext | 0         |
| ini | 1009880   |
| itm | 1         |
| max | 100000000 |
| mem | 1126642   |
| min | 10000000  |
| ptr | -1        |
| set | 10000000  |
| stp | 1000000   |
| top | -1        |

#### readstate.\*

|          |                    |
|----------|--------------------|
| filename | luametatex-tex.tex |
| iocode   | 5                  |

|                |    |
|----------------|----|
| linenumber     | 71 |
| skiplinenumber | 33 |

---

#### savestate.\*

---

|     |        |
|-----|--------|
| all | 160000 |
| ext | 0      |
| ini | -1     |
| itm | 16     |
| max | 500000 |
| mem | 10000  |
| min | 100000 |
| ptr | 375    |
| set | 500000 |
| stp | 10000  |
| top | 1443   |

---



---

#### sparsestate.\*

---

|     |         |
|-----|---------|
| all | 3857776 |
| ext | 0       |
| ini | -1      |
| itm | 1       |
| max | -1      |
| mem | 3857776 |
| min | -1      |
| ptr | -1      |
| set | -1      |
| stp | -1      |
| top | -1      |

---



---

#### stringstate.\*

---

|     |         |
|-----|---------|
| all | 2400000 |
| ext | 0       |
| ini | 2149737 |
| itm | 16      |
| max | 2097152 |
| mem | 150000  |
| min | 150000  |
| ptr | 57788   |
| set | 500000  |
| stp | 100000  |
| top | 57788   |

---



---

#### texstate.\*

---

|             |           |
|-------------|-----------|
| approximate | 135462378 |
|-------------|-----------|

---



---

#### tokenstate.\*

---

|     |          |
|-----|----------|
| all | 16000000 |
|-----|----------|

|     |          |
|-----|----------|
| ext | 0        |
| ini | 580597   |
| itm | 8        |
| max | 10000000 |
| mem | 2000000  |
| min | 2000000  |
| ptr | -2172651 |
| set | 10000000 |
| stp | 1000000  |
| top | 691030   |

---

#### warningstate.\*

---

|            |       |
|------------|-------|
| warning    | unset |
| warningtag | unset |

---

The `getconstants` query gives back a table with all kind of internal quantities and again these are only relevant for diagnostic and development purposes. Many are good old  $\text{\TeX}$  constants that are describes in the original documentation of the source but some are definitely  $\text{\LuaMetaTeX}$  specific.

```
function status.getconstants ( )
    return <t:table>
end
```

The returned table contains:

---

#### constants.\*

---

|                            |            |
|----------------------------|------------|
| active_character_namespace |            |
| all_fitness_values         | 255        |
| assumed_math_control       | 4125694    |
| awful_bad                  | 1073741823 |
| decent_criterion           | 12         |
| default_catcode_table      | -1         |
| default_character_control  | 0          |
| default_deadcycles         | 25         |
| default_eqno_gap_step      | 1000       |
| default_hangafter          | 1          |
| default_output_box         | 255        |
| default_pre_display_gap    | 2000       |
| default_rule               | 26214      |
| default_space_factor       | 1000       |
| default_tolerance          | 10000      |
| deplorable                 | 100000     |
| eject_penalty              | -10000     |
| ignore_depth               | -65536000  |
| infinite_bad               | 10000      |
| infinite_penalty           | 10000      |
| infinity                   | 2147483647 |
| large_width_excess         | 7230584    |
| loose_criterion            | 99         |
| math_all_class             | 61         |

|                                |            |
|--------------------------------|------------|
| math_begin_class               | 62         |
| math_default_penalty           | 10001      |
| math_end_class                 | 63         |
| math_first_user_class          | 20         |
| math_last_user_class           | 60         |
| max_attribute_register_index   | 65535      |
| max_box_register_index         | 65535      |
| max_bytecode_index             | 65535      |
| max_calculated_badness         | 8189       |
| max_cardinal                   | 4294967295 |
| max_character_code             | 1114111    |
| max_data_value                 | 2097151    |
| max_dimen                      | 1073741823 |
| max_dimen_register_index       | 65535      |
| max_dimension                  | 1073741823 |
| max_dimension_register_index   | 65535      |
| max_endline_character          | 127        |
| max_float_register_index       | 65535      |
| max_font_adjust_shrink_factor  | 500        |
| max_font_adjust_step           | 100        |
| max_font_adjust_stretch_factor | 1000       |
| max_function_reference         | 2097151    |
| max_glue_register_index        | 65535      |
| max_half_value                 | 32767      |
| max_halfword                   | 1073741823 |
| max_int_register_index         | 65535      |
| max_integer                    | 2147483647 |
| max_integer_register_index     | 65535      |
| max_limited_scale              | 1000       |
| max_mark_index                 | 9999       |
| max_math_class_code            | 63         |
| max_math_family_index          | 63         |
| max_math_scaling_factor        | 5000       |
| max_math_style_scale           | 2000       |
| max_muglue_register_index      | 65535      |
| max_mvl_index                  | 500        |
| max_n_of_bytecodes             | 65536      |
| max_n_of_catcode_tables        | 256        |
| max_n_of_fitness_values        | 15         |
| max_n_of_fonts                 | 100000     |
| max_n_of_languages             | 10000      |
| max_n_of_marks                 | 10000      |
| max_n_of_math_families         | 64         |
| max_newline_character          | 127        |
| max_quarterword                | 65535      |
| max_scale_factor               | 100000     |
| max_size_of_word               | 1000       |
| max_space_factor               | 32767      |
| max_toks_register_index        | 65535      |

|                          |             |
|--------------------------|-------------|
| max_twin_length          | 16          |
| min_cardinal             | 0           |
| min_data_value           | 0           |
| min_dimen                | -1073741823 |
| min_dimension            | -1073741823 |
| min_halfword             | -1073741823 |
| min_infinity             | -2147483647 |
| min_integer              | -2147483647 |
| min_mvl_index            | 1           |
| min_n_of_fitness_values  | 5           |
| min_quarterword          | 0           |
| min_scale_factor         | 0           |
| min_space_factor         | 0           |
| no_catcode_table         | -2          |
| null                     | 0           |
| null_flag                | -1073741824 |
| null_font                | 0           |
| one_bp                   | 65781       |
| preset_rule_thickness    | 1073741824  |
| running_rule             | -1073741824 |
| small_stretchability     | 1663497     |
| special_space_factor     | 999         |
| tex_eqtb_size            | 788218      |
| tex_hash_prime           | 262103      |
| tex_hash_size            | 262144      |
| two                      | 131072      |
| undefined_math_parameter | 1073741823  |
| unity                    | 65536       |
| unused_attribute_value   | -2147483647 |
| unused_math_family       | 255         |
| unused_math_style        | 255         |
| unused_script_value      | 0           |
| unused_state_value       | 0           |
| zero_glue                | 0           |

---

Most variables speak for themselves, some are more obscure. For instance the runstate variable indicates what the engine is doing:

```
0x00  initializing
0x01  updating
0x02  production
```

These overviews can get asked for, for instance with `getrunstatevalues` in the `tex` library. Most of these constants are stable but especially for those that relate to evolving engine functionality there can be changes, so keep an eye on these mappings!

The individual states can be fetched with the following helpers:

```
function status.getbufferstate      ( ) return <t:table> end
function status.getcallbackstate   ( ) return <t:table> end
function status.geterrorlinestate  ( ) return <t:table> end
```

```

function status.geterrorstate      ( ) return <t:table> end
function status.getexpandstate    ( ) return <t:table> end
function status.getextrastate     ( ) return <t:table> end
function status.getfilestate      ( ) return <t:table> end
function status.getfontstate      ( ) return <t:table> end
function status.gethalferrorlinestate ( ) return <t:table> end
function status.gethashstate      ( ) return <t:table> end
function status.gethyphenationstate ( ) return <t:table> end
function status.getinputstate     ( ) return <t:table> end
function status.getinsertstate    ( ) return <t:table> end
function status.getlanguagestate  ( ) return <t:table> end
function status.getlinebreakstate ( ) return <t:table> end
function status.getlookupstate    ( ) return <t:table> end
function status.getluastate      ( ) return <t:table> end
function status.getmarkstate      ( ) return <t:table> end
function status.getneststate     ( ) return <t:table> end
function status.getnodestate      ( ) return <t:table> end
function status.getparameterstate ( ) return <t:table> end
function status.getpoolstate     ( ) return <t:table> end
function status.getreadstate     ( ) return <t:table> end
function status.getsavestate     ( ) return <t:table> end
function status.getsparsestate   ( ) return <t:table> end
function status.getstringstate   ( ) return <t:table> end
function status.gettexstate      ( ) return <t:table> end
function status.gettokenstate    ( ) return <t:table> end
function status.getwarningstate  ( ) return <t:table> end

```

The error and warning messages can be wiped with:

```

function status.resetmessages ( )
  -- no return values
end

```

## 12.3 Everything T<sub>E</sub>X

### 12.3.1 Introduction

The tex library contains a large list of (possibly virtual) internal T<sub>E</sub>X parameters that are partially writable. The designation ‘virtual’ means that these items are not properly defined in Lua, but are only front-ends that are handled by a metatable that operates on the actual T<sub>E</sub>X values. As a result, most of the Lua table operators (like `pairs` and `#`) do not work on such items. In addition to this kind of access we have getters and setters, which are the preferred way, but we keep the field like accessors around for compatibility reasons.

At the moment, it is possible to access almost every parameter that you can use after `\the`, is a single token or is sort of special in T<sub>E</sub>X. This excludes parameters that need extra arguments, like `\the\scriptfont`. The subset comprising simple integer and dimension registers are writable as well as readable (like `\tracingcommands` and `\parindent`).

### 12.3.2 Registers

Among of the oldest accessors to internals are `tex.dimen` and `tex.count`. This permits calls like this:

```
\setbox0\hbox{test}
\directlua{tex.sprint(tex.box[0].width)}
```

to give us (in this case typeset): 1250880 scaled points. Here we access a box register, get back a userdata node, and access one of its fields. The skip registers also are stored on userdata. The register are accessed in the following way; watch the different value types that you get:

```
<t:integer> value = tex.attribute [index]
<t:node>     value = tex.skip      [index]
<t:integer> value = tex.glue       [index]
<t:node>     value = tex.muskip    [index]
<t:integer> value = tex.mu glue   [index]
<t:integer> value = tex.dimen     [index]
<t:integer> value = tex.count     [index]
<t:number>  value = tex.posit     [index]
<t:string>  value = tex.toks      [index]
<t:node>    value = tex.box       [index]
```

You can also assign values:

```
tex.attribute [index] = value -- <t:integer>
tex.skip      [index] = value -- <t:node>
tex.glue      [index] = value -- <t:integer>
tex.muskip    [index] = value -- <t:node>
tex.mu glue   [index] = value -- <t:integer>
tex.dimen     [index] = value -- <t:integer>
tex.count     [index] = value -- <t:integer>
tex.posit     [index] = value -- <t:number>
tex.toks      [index] = value -- <t:string>
tex.box       [index] = value -- <t:node>
```

Be warned that an assignment like

```
tex.box[0] = tex.box[2]
```

does not copy the node list, it just duplicates a node pointer. If `\box2` will be cleared by  $\TeX$  commands later on, the contents of `\box0` becomes invalid as well. To prevent this from happening, always use `node.copylist` unless you are assigning to a temporary variable:

```
tex.box[0] = node.copylist(tex.box[2])
```

When you access a  $\TeX$  parameter a look up takes place. For read-only variables that means that you will get something back, but when you set them you create a new entry in the table thereby making the original invisible.

Although these are actually not stored in arrays but in hashes, the various ‘codes’ can also be accessed this way:

```
<t:integer> value = tex.sfname = [index]
```

```

<t:integer> value = tex.lccode    = [index]
<t:integer> value = tex.uccode    = [index]
<t:integer> value = tex.hccode    = [index]
<t:integer> value = tex.hmcode    = [index]
<t:integer> value = tex.amcode    = [index]
<t:integer> value = tex.cccode    = [index]
<t:integer> value = tex.catcode   = [index]
<t:integer> value = tex.mathcode  = [index]
<t:integer> value = tex.delcode   = [index]

```

and

```

tex.sfcodes = [index] = value -- <t:integer>
tex.lccodes = [index] = value -- <t:integer>
tex.uccodes = [index] = value -- <t:integer>
tex.hccodes = [index] = value -- <t:integer>
tex.hmcodes = [index] = value -- <t:integer>
tex.amcodes = [index] = value -- <t:integer>
tex.cccodes = [index] = value -- <t:integer>
tex.catcodes = [index] = value -- <t:integer>
tex.mathcodes = [index] = value -- <t:integer>
tex.delcodes = [index] = value -- <t:integer>

```

The getters are

```

function tex.getamcode ( <t:integer> character ) return <t:integer> end
function tex.getcatcode ( <t:integer> character ) return <t:integer> end
function tex.getccode ( <t:integer> character ) return <t:integer> end
function tex.gethccode ( <t:integer> character ) return <t:integer> end
function tex.gethmcode ( <t:integer> character ) return <t:integer> end
function tex.getlccode ( <t:integer> character ) return <t:integer> end
function tex.getsfcode ( <t:integer> character ) return <t:integer> end
function tex.getuccode ( <t:integer> character ) return <t:integer> end

```

and the setters:

```

function tex.setamcode ( <t:integer> character, <t:integer> value ) end
function tex.setcatcode ( <t:integer> character, <t:integer> value ) end
function tex.setccode ( <t:integer> character, <t:integer> value ) end
function tex.sethccode ( <t:integer> character, <t:integer> value ) end
function tex.sethmcode ( <t:integer> character, <t:integer> value ) end
function tex.setlccode ( <t:integer> character, <t:integer> value ) end
function tex.setsfcode ( <t:integer> character, <t:integer> value ) end
function tex.setuccode ( <t:integer> character, <t:integer> value ) end

```

The `setlccode` and `setuccode` additionally allow you to set the associated sibling at the same time by passing an extra argument.

```

function tex.setlccode ( <t:integer> character, <t:integer> lcvalue, <t:integer>
    ucvalue ) end
function tex.setuccode ( <t:integer> character, <t:integer> ucvalue, <t:integer>
    lcvalue ) end

```

The function call interface for `setcatcode` also allows you to specify a category table to use on assignment or on query (default in both cases is the current one):

```
function tex.setcatcode (
  <t:integer> catcodetable,
  <t:integer> character,
  <t:integer> value
)
  -- no return values
end
```

All these setters accept an initial global string.

### 12.3.3 Setters and getters

Most of  $\text{T}_{\text{E}}\text{X}$ 's parameters can be accessed directly by using their names as index in the `tex` table, or by using one of the functions `tex.get` and `tex.set`. The exact parameters and return values differ depending on the actual parameter. In most cases we have integers but especially glue have more properties than just the amount. For the parameters that *can* be set, it is possible to use `global` as the first argument to `tex.set`. Them being more complete is an argument for using setters instead of assignments.

The `set` function is meant for what we call internal parameter. These can be registers but without a known number (one can actually figure out the internal number via the token library).

```
function tex.set ( <t:string> name, <t:whatever> value )
  -- no return values
end

function tex.set ( "global", <t:string> name, <t:whatever> value )
  -- no return values
end
```

You can get back a value with:

```
function tex.get ( <t:string> name )
  return <t:whatever>
end
```

Glue is kind of special because there are five values involved. The return value is a `glue_spec` node but when you pass `false` as last argument to `tex.get` you get the width of the glue and when you pass `true` you get all five values. Otherwise you get a node which is a copy of the internal value so you are responsible for its freeing at the Lua end. When you set a glue quantity you can either pass a `glue_spec` or upto five numbers.

Traditional  $\text{T}_{\text{E}}\text{X}$  has 256 registers per type,  $\text{e-}\text{T}_{\text{E}}\text{X}$  bumps that to 32K and `LuaMetaTEX` doubles that. But how many are enough? Do we really need that many different attributes and glue specifiers?

In `LuaMetaTEX` on the one hand can go lower on registers and at the same time go beyond with alternatives when using named quantities.

It is possible to define named registers with `t\attributedef`, `\countdef`, `\dimendef`, `\skipdef`, `\floatdef` or `\toksdef` control sequences as indices to these tables and these can be accessed by name at the Lua end. Here are some examples:

```

tex.count.scratchcounter = 123
tex.dimen.scratchdimen   = "20pt"

tex.setcount(             "scratchcounter", 123)
tex.setdimen(             "scratchdimen",    10 *65536)
tex.setdimen("global", "scratchdimen",    "10pt")

enormous = tex.dimen.maxdimen
enormous = tex.getdimen("maxdimen")

unknown = tex.dimen[3]
unknown = tex.getdimen(3)

```

Of course this assumes that these registers are defined. What you can do depends on the type:

- The count registers accept and return Lua numbers (integers in this case).
- The dimension registers accept Lua numbers (in scaled points) or strings with a dimension.
- The token registers accept and return Lua strings. Lua strings are converted to and from token lists using `\the\toks` style expansion: all category codes are either space (10) or other (12).
- The skip registers accept and return `glue_spec` userdata node objects (see the description of the node interface elsewhere in this manual).
- The glue registers are just skip registers but instead of userdata accept verbose (integers).
- Like the counts, the attribute registers accept and return integers.
- Float (aka posit) registers accept and return floating point numbers.

The `setglue` function accepts upto five arguments:

```

function tex.setskip (
    <t:string> register, -- can also be an index
    <t:node>   value     -- glue_spec
)
    -- no return values
end

function tex.setglue (
    <t:string> register, -- can also be an index
    <t:integer> amount,
    <t:integer> stretch,
    <t:integer> shrink,
    <t:integer> stretchorder,
    <t:integer> shrinkorder
)
    -- no return values
end

```

Actually there can be one more argument here because as first argument we can pass `"global"`. The whole repertoire is:

```

function tex.getattribute ( <t:string> name ) return <t:integer> end
function tex.getcount      ( <t:string> name ) return <t:integer> end
function tex.getdimen     ( <t:string> name ) return <t:integer> end
function tex.getfloat     ( <t:string> name ) return <t:number>  end
function tex.getskip      ( <t:string> name ) return <t:node>    end
function tex.getmuskip    ( <t:string> name ) return <t:node>    end
function tex.gettoks      ( <t:string> name ) return <t:string>  end

function tex.getglue      ( <t:string> name          ) return <t:integer>, ... end
function tex.getmuglue   ( <t:string> name          ) return <t:integer>, ... end
function tex.getglue     ( <t:string> name, false ) return <t:integer> end
function tex.getmuglue   ( <t:string> name, false ) return <t:integer> end

```

and

```

function tex.setattribute (<t:string> name, <t:integer> value) end
function tex.setcount    (<t:string> name, <t:integer> value) end
function tex.setdimen    (<t:string> name, <t:integer> value) end
function tex.setfloat    (<t:string> name, <t:number>  value) end
function tex.setmuskip   (<t:string> name, <t:node>   value) end
function tex.setskip     (<t:string> name, <t:node>   value) end
function tex.settoks     (<t:string> name, <t:string>  value) end

function tex.setglue      (<t:string> name, <t:integer> value, ...) end
function tex.setmuglue   (<t:string> name, <t:integer> value, ...) end

```

Just to be clear, getting a glue has two variants, the third one is just a reduced variant:

```

function tex.getskip (
    <t:string> register -- can also be an index
)
    return <t:node> -- a glue_spec
end

function tex.getglue (
    <t:string> register -- can also be an index
)
    return
        <t:integer> -- amount,
        <t:integer> -- stretch,
        <t:integer> -- shrink,
        <t:integer> -- stretchorder,
        <t:integer> -- shrinkorder
end

function tex.getglue (
    <t:string> register, -- can also be an index
    false
)
    return <t:integer> amount,
end

```

When `tex.gettoks` gets an extra argument `true` it will return a table with userdata tokens. For tokens registers we have an alternative where a catcode table is specified:

```
function tex.scantoks (
  <t:integer> catcodetable,
  <t:integer> registerindex, -- or just a name
  <t:string> data
)
  -- no return values
end
```

Again there is the option to pass "global" as first argument. Here is an example that used the default Con<sub>T</sub><sub>E</sub><sub>X</sub> catcode table index `tex.ctxcatcodes`.

```
local t = tex.scantoks("global",tex.ctxcatcodes,3,"$e=mc^2$")
```

This is a bit different getter that was introduced to accommodate interfacing between T<sub>E</sub>X and Meta-Post. We specify what kind of parsing takes place:

```
function tex.expandasvalue (
  <t:integer> kind, -- how interpreted
  <t:string> name -- macro name
)
  return <t:integer> | <t:boolean> | <t:string>
end
```

|      |          |      |           |      |        |      |             |
|------|----------|------|-----------|------|--------|------|-------------|
| 0x00 | none     | 0x03 | dimension | 0x06 | float  | 0x09 | direct      |
| 0x01 | integer  | 0x04 | skip      | 0x07 | string | 0x0A | conditional |
| 0x02 | cardinal | 0x05 | boolean   | 0x08 | node   |      |             |

### 12.3.4 Fonts

There are a few functions that deal with fonts. The next function relates a control sequence to a font identifier. This is not to be confused with registering font data in the engine which happens with the functions in the font library. This is basically a setter that as one some in the token library also accepts prefixes (like `global`):

```
function tex.definefont (
  <t:string> name,
  <t:integer> fontid,
  <t:string> prefix
  -- there can be more prefixes
)
  -- no return values
end
```

In Lua<sub>T</sub><sub>E</sub><sub>X</sub> and other engines the file names are stored in the table of equivalents but not so in Lua-Meta<sub>T</sub><sub>E</sub><sub>X</sub>. But for old times sake we keep some getters in the `tex` library, as they are basically ‘convert’ commands. The next two are like `\fontid` and `\fontname`:

```
function tex.fontidentifier ( <t:integer> id ) return <t:integer> end
function tex.fontname      ( <t:integer> id ) return <t:string> end
```

When no id is given the current font is assumed, as if `\font` was the argument to the mentioned equivalent macros, so here we have: `<5: DejaVuSansMono @ 10.0pt>` and `DejaVuSansMono at 10.0pt`.

We can query the font id bound to a family (and optionally style):

```
function tex.getfontoffamily (
  <t:integer> family,
  <t:integer> style  -- 0, 1, 2
)
  return <t:integer> -- id
end
```

This is a good place to mention a pitfall when it comes to accessing some internals. Many variables are just that, variables, but there are also some that need an argument. This means that we get the following:

| Lua call                                  | result (if any)           |
|---|---------------------------|
| <code>tex.fontname</code>                 |                           |
| <code>tex.fontidentifier</code>           |                           |
| <code>tex.fontname()</code>               | DejaVuSerif at 10.0pt     |
| <code>tex.fontidentifier()</code>         | <1: DejaVuSerif @ 10.0pt> |
| <code>tex.get("fontname",-1)</code>       | DejaVuSerif at 10.0pt     |
| <code>tex.get("fontidentifier",-1)</code> | <1: DejaVuSerif @ 10.0pt> |

When called as ‘field’ we get nothing. When called as a function we get the font info of the id passes as argument. When no argument is given the current font is used. When we use a getter the id is mandate but a negative value will again make that the current font is used. Making the first two use the current font and the last two accept no second argument is technically possible but complicating the code for these few cases makes no sense. We already handle more than in LuaTeX anyway.

### 12.3.5 Box registers

It is possible to set and query actual boxes, coming for instance from `\hbox`, `\vbox` or `\vtop`, using the node interface as defined in the node library. In the setters you can pass as first argument global if needed. Alternatively you can use the `tex.box` array interface.

```
function tex.setbox (
  <t:integer> index,
  <t:node>    packedlist
)
  -- no return values
end

function tex.setbox (
  <t:string> name,
  <t:node>    packedlist
)
  -- no return values
end
```

The getters return a packed list or `nil` when the register is void.

```
function tex.getbox (
  <t:integer> index
)
  return <t:node>
end
```

```
function tex.getbox (
  <t:string> name
)
  return <t:node>
end
```

You can split a box:

```
local vlist =
function tex.splitbox (
  <t:integer> index,
  <t:integer> height,
  <t:integer> mode
)

```

The remainder is kept in the original box and a packaged vlist is returned. This operation is comparable to the `\vsplit` operation. The mode can be `additional` or `exactly` and concerns the split off box.

### 12.3.6 Marks

There is a dedicated getter for marks:

```
function tex.getmark (
  <t:string> name,
  <t:integer> markindex
)
  -- no return values
end

function tex.getmark ( )
  return <t:integer> -- max mark class
end
```

The first argument can also be an integer, actually the subtype of a mark node:

|      |         |      |             |
|------|---------|------|-------------|
| 0x00 | current | 0x03 | bottom      |
| 0x01 | top     | 0x04 | splitfirst  |
| 0x02 | first   | 0x05 | splitbottom |

The largest used mark class is returned by:

```
function tex.getlargestusedmark ( )
  return <t:integer> -- max mark class
end
```

### 12.3.7 Inserts

Access to inserts is kind of special and often only makes sense when we are constructing the final page. Where in traditional  $\text{\TeX}$  inserts use a `\dimen`, `\count`, `\skip` and `\box`, registers, in LuaMeta $\text{\TeX}$  we can use dedicated storage instead. This is why we need setters and getters.

```
function tex.getinsertdistance ( <t:integer> class ) return <t:integer> end
function tex.getinsertmultiplier ( <t:integer> class ) return <t:integer> end
function tex.getinsertlimit ( <t:integer> class ) return <t:integer> end
function tex.getinsertcontent ( <t:integer> class ) return <t:node> end
function tex.getinsertheight ( <t:integer> class ) return <t:integer> end
function tex.getinsertdepth ( <t:integer> class ) return <t:integer> end
function tex.getinsertwidth ( <t:integer> class ) return <t:integer> end
```

Only some properties can be set:

```
function tex.setinsertdistance ( <t:integer> class, <t:integer> distance ) end
function tex.setinsertmultiplier ( <t:integer> class, <t:integer> multiplier ) end
function tex.setinsertlimit ( <t:integer> class, <t:integer> limit ) end
function tex.setinsertcontent ( <t:integer> class, <t:node> list ) end
```

### 12.3.8 Local boxes

Local boxes, `\localleftbox`, `\localrightbox` and specific for LuaMeta $\text{\TeX}$ , `\localmiddlebox`, are not regular box registers so they have dedicated accessors:

```
function tex.getlocalbox ( <t:integer> location )
  return <t:node>
end

function tex.setlocalbox ( <t:integer> location, <t:node> list )
  -- no return values
end
```

Instead of integers you can also use the name. Valid local box locations are:

```
0x00 left
0x01 right
0x02 middle
```

### 12.3.9 Constants

The name of this section is a bit misleading but reflects history. At some point LuaMeta $\text{\TeX}$  got a way to store values differently than in registers because it felt a bit weird to use registers for what actually are constant values. However, it was not that hard to make them behave like registers which opens up the possibility to reduce the number of registers at some point.

At the  $\text{\TeX}$  end we have `\integerdef`, `\dimensiondef`, `\floatdef`, `\gluespecdef` and `\mugluespecdef` but at the Lua end we (currently) only handle the first three.

```
function tex.dimensiondef ( <t:string> name ) end
```

```
function tex.integerdef ( <t:string> name ) end
function tex.positdef   ( <t:string> name ) end
```

These are the setters:

```
function tex.setdimensionvalue ( <t:string> name, <t:integer> value ) end
function tex.setintegervalue   ( <t:string> name, <t:integer> value ) end
function tex.setcardinalvalue  ( <t:string> name, <t:integer> value ) end
function tex.setpositvalue     ( <t:string> name, <t:number>  value ) end
```

and these the getters:

```
function tex.getdimensionvalue ( <t:string> name ) return <t:integer> end
function tex.getintegervalue   ( <t:string> name ) return <t:integer> end
function tex.getcardinalvalue  ( <t:string> name ) return <t:integer> end
function tex.getpositvalue     ( <t:string> name ) return <t:number>  end
```

Now, in order to make access more convenient, the getters and setters that deal with these quantities that we discussed in a previous section also handle these ‘constants’.

The following helper is a bit tricky:

```
function tex.getregisterindex ( <t:string> name )
  return <t:integer>
end
```

The integer that is returned can be used instead of a name when accessing a register,

```
\newcount \MyCount \newinteger \MyInteger
\newdimen \MyDimen \newdimension \MyDimension
```

```
\startluacode
  context("[%s] [%s] [%s] [%s]",
    tex.getregisterindex("MyCount"),
    tex.getregisterindex("MyInteger"),
    tex.getregisterindex("MyDimen"),
    tex.getregisterindex("MyDimension")
  )
\stopluacode
```

This will only show something for the registers:

```
[273] [] [269] []
```

This is why we have a more complete completed solution:

```
tex.isattribute ( <t:string> name ) return <t:integer> end
tex.iscount     ( <t:string> name ) return <t:integer> end
tex.isdimen     ( <t:string> name ) return <t:integer> end
tex.isfloat     ( <t:string> name ) return <t:integer> end
tex.isglue      ( <t:string> name ) return <t:integer> end
tex.ismuglue    ( <t:string> name ) return <t:integer> end
tex.ismuskip    ( <t:string> name ) return <t:integer> end
```

```

tex.isskip      ( <t:string> name ) return <t:integer> end
tex.istoks      ( <t:string> name ) return <t:integer> end
tex.isbox       ( <t:string> name ) return <t:integer> end

```

We now use this:

```

\startluacode
  context("[%s] [%s] [%s] [%s]",
    tex.iscount("MyCount"),
    tex.iscount("MyInteger"),
    tex.isdimen("MyDimen"),
    tex.isdimen("MyDimension")
  )
\stopluacode

```

This time all four names are resolved:

```
[273] [112321] [269] [250825]
```

The larger numbers are references to these ‘constants’. Using these instead of names in the getters (like `getcount` and `getdimen`) can be more efficient when the number times we need access is very large because we bypass a hash lookup. Of course these numbers are to be seen as abstract references, so these larger numbers are unpredictable.

### 12.3.10 Nesting

The virtual table `nest` contains the currently active semantic nesting state (think building boxes). It has two main parts: a zero-based array of userdata for the semantic nest itself, and the numerical value `ptr`, which gives the highest available index. Neither the array items in `nest[]` nor `ptr` can be assigned to, because this would confuse the typesetting engine beyond repair, but you can assign to the individual values inside the array items.

The zero entry `nest[0]` is the outermost (main vertical list) level while `tex.nest [tex.nest.ptr]` is the current nest state. The next example shows all of this:

```

\setbox\scratchbox\vbox\bgroup
  \vbox\bgroup
    \startluacode
      for i=0,tex.nest.ptr do
        context(tostring(tex.nest[i]))
        context.space()
        context(tostring(tex.nest[i].prevdepth))
        context.par()
      end
    \stopluacode
  \egroup
\egroup

```

```

tex.nest.instance: 0000052540b24530 266685
tex.nest.instance: 0000052540b23960 -65536000
tex.nest.instance: 0000052540b24d10 -65536000

```

The current nest level (`tex.nest.ptr` is also available with:

```
function tex.getnestlevel ( )
  return <t:integer>
end
```

The getter function is `tex.getnest`. You can pass a number (which gives you a list), nothing or `top`, which returns the topmost list, or the string `ptr` which gives you the index of the topmost list. The complete list of fields is: `delimiter`, `direction`, `head`, `mathbegin`, `mathdir`, `mathend`, `mathflatten`, `mathmainstyle`, `mathmode`, `mathparentstyle`, `mathscale`, `mathstyle`, `modeline`, `noad`, `prevdepth`, `prevgraf`, `spacefactor`, `tail`.

Possible modes are:

|      |          |      |            |
|------|----------|------|------------|
| 0x00 | unset    | 0x02 | horizontal |
| 0x01 | vertical | 0x03 | math       |

Valid directions are:

|      |             |      |             |
|------|-------------|------|-------------|
| 0x00 | lefttoright | 0x01 | righttoleft |
|------|-------------|------|-------------|

Math styles conforms to:

|      |                |      |                     |
|------|----------------|------|---------------------|
| 0x00 | display        | 0x04 | script              |
| 0x01 | crampeddisplay | 0x05 | crampedscript       |
| 0x02 | text           | 0x06 | scriptscript        |
| 0x03 | crampedtext    | 0x07 | crampedscriptscript |

The math begin and end classes can be built-in or ConT<sub>E</sub>Xt specific:

|      |             |      |              |      |             |      |                 |
|------|-------------|------|--------------|------|-------------|------|-----------------|
| 0x00 | ordinary    | 0x0B | over         | 0x17 | exponential | 0x22 | textpunctuation |
| 0x01 | operator    | 0x0C | fraction     | 0x18 | integral    | 0x23 | unspaced        |
| 0x02 | binary      | 0x0D | radical      | 0x19 | ellipsis    | 0x24 | experimental    |
| 0x03 | relation    | 0x0E | middle       | 0x1A | function    | 0x25 | fake            |
| 0x04 | open        | 0x10 | accent       | 0x1B | digit       | 0x26 | numbergroup     |
| 0x05 | close       | 0x11 | fenced       | 0x1C | division    | 0x27 | maybeordinary   |
| 0x06 | punctuation | 0x12 | ghost        | 0x1D | factorial   | 0x28 | maybe relation  |
| 0x07 | variable    | 0x13 | vcenter      | 0x1E | wrapped     | 0x29 | maybe binary    |
| 0x08 | active      | 0x14 | explicit     | 0x1F | construct   | 0x2A | chemicalbond    |
| 0x09 | inner       | 0x15 | imaginary    | 0x20 | dimension   | 0x2B | implication     |
| 0x0A | under       | 0x16 | differential | 0x21 | unary       | 0x2C | continuation    |

The helpers are:

```
function tex.getnest ( <t:integer> level )
  return <t:userdata> -- nest
end
```

```
function tex.getnest ( <t:integer> level, <t:string> name )
  return <t:whatever> -- value
end
```

```
function tex.setnest ( <t:integer> level, <t:string> name ), <t:whatever> value )
```

```
-- no return values
end
```

Instead of an integer level you can use the keywords `ptr` and `top` instead of the current level or zero.

There are a few special cases that we make an exception for: `prevdepth`, `prevgraf` and `spacefactor`. These normally are accessed via the `tex.nest` table:

```
tex.nest[tex.nest.ptr].prevdepth  = <t:integer> value
tex.nest[tex.nest.ptr].spacefactor = <t:integer> value
```

However, the following also works for the current level:

```
tex.prevdepth  = <t:integer> value
tex.spacefactor = <t:integer> value
```

Keep in mind that when you mess with node lists directly at the Lua end you might need to update the top of the nesting stack's `\prevdepth` explicitly as there is no way LuaTeX can guess your intentions. By using the accessor in the `tex` tables, you get and set the values at the top of the nesting stack.

### 12.3.11 Directions

In LuaMetaTeX we only have left-to-right (`l2r`) and right-to-left (`r2l`) directions, contrary to LuaTeX that has few more. In the end those made no sense because the typesetter is not geared for that and demands can be met by a combination of TeX macros and Lua code.

There are two sets of helpers:

```
function tex.gettextdir ( ) return <t:integer> end
function tex.getlinedir ( ) return <t:integer> end
function tex.getmathdir ( ) return <t:integer> end
function tex.getpardir  ( ) return <t:integer> end
function tex.getboxdir  ( ) return <t:integer> end
```

and:

```
function tex.settextdir ( <t:integer> direction ) end -- no return values
function tex.setlinedir ( <t:integer> direction ) end -- no return values
function tex.setmathdir ( <t:integer> direction ) end -- no return values
function tex.setpardir  ( <t:integer> direction ) end -- no return values
function tex.setboxdir  ( <t:integer> direction ) end -- no return values
```

For old times sake you can also set them using the virtual interfaces, like

```
tex.textdirection = 1
```

but in ConTeXt we consider this obsolete. In LuaMetaTeX we dropped the direction related keywords and only use numbers:

```
0x00 lefttoright
0x01 righttoleft
```

### 12.3.12 Special lists

The virtual table `tex.lists` contains the set of internal registers that keep track of building page lists. We have the following lists plus some extras: `alignhead`, `bestpagebreak`, `bestsize`, `contributehead`, `holdhead`, `insertheights`, `insertpenalties`, `leastpagecost`, `pagediscardshead`, `pagehead`, `pageinserthead`, `postadjusthead`, `postmigratehead`, `preadjusthead`, `pre migratehead`, `splitdiscardshead`, `temphead`. Using these assumes that you know what  $\text{\TeX}$  is doing.

The getter and setter functions are `getlist` and `setlist`. You have to be careful with what you set as  $\text{\TeX}$  can have expectations with regards to how a list is constructed or in what state it is.

```
function tex.getlist ( <t:string> name )
    return <t:whatever> -- value
end

function tex.setlist ( <t:string> name ), <t:whatever> value )
    -- no return values
end
```

You can mess up I ways that make the engine fail, for instance due to wrongly linked lists, for instance maybe circular, or invalid nodes.

### 12.3.13 Printing

The engine reads tokens from file, token lists and Lua. When we print from Lua it ends up in a special data structure that efficiently handle strings, tokens and nodes because we can push all three back to  $\text{\TeX}$ . It is important to notice that when we have a call to Lua, that new input is collected and only pushed onto the input stack when we are done. The total amount of returnable text from a `\directlua` command or primitive driven function call is only limited by available system ram. However, each separate printed string has to fit completely in  $\text{\TeX}$ 's input buffer. The result of using these functions from inside callbacks is undefined at the moment. First we look at `tex.print` and `tex.sprint`.

```
function tex.print ( -- also tex.sprint
    <t:string> data,
    -- more strings
)
    -- nothing to return
end

function tex.print ( -- also tex.sprint
    <t:integer> catcodetable,
    <t:string> data,
    -- more strings
)
    -- nothing to return
end

function tex.print ( -- also tex.sprint
    <t:table> data
)
    -- nothing to return
```

```

end

function tex.print ( -- also tex.sprint
    <t:integer> catcodetable,
    <t:table>    data
)
    -- nothing to return
end

```

With `tex.print` each string argument is treated by  $\text{T}_{\text{E}}\text{X}$  as a separate input line. If there is a table argument instead of a list of strings, this has to be a consecutive array of strings to print (the first non-string value will stop the printing process). The optional first integer parameter can be used to print the strings using the catcode regime defined by `\catcodetable`. A value of  $-1$  means that the currently active catcode regime is used while  $-2$  gives a result similar to `\the\toks`: all category codes are 12 (other) except for the space character, that has category code 10 (space). An invalid catcode table index is silently ignored, and the currently active catcode regime is used instead. The very last string of the very last `tex.print` command in a `\directlua` call will not have the `\endlinechar` appended, all others do.

In the case if `tex.sprint` each string argument is treated by  $\text{T}_{\text{E}}\text{X}$  as a special kind of input line that makes it suitable for use as a partial line input mechanism:

- $\text{T}_{\text{E}}\text{X}$  does not switch to the ‘new line’ state, so that leading spaces are not ignored.
- No `\endlinechar` is inserted.
- Trailing spaces are not removed. Note that this does not prevent  $\text{T}_{\text{E}}\text{X}$  itself from eating spaces as result of interpreting the line. For example, in

```
before\directlua{tex.sprint("\relax")}tex.sprint(" in between")}after
```

the space before `in between` will be gobbled as a result of the ‘normal’ scanning of `\relax`.

Although this needs to be used with care, in both function you can also pass token or node userdata objects. These get injected into the stream. Tokens had best be valid tokens, while nodes need to be around when they get injected. Therefore it is important to realize the following:

- When you inject a token, you need to pass a valid token userdata object. This object will be collected by Lua when it no longer is referenced. When it gets printed to  $\text{T}_{\text{E}}\text{X}$  the token itself gets copied so there is no interference with the Lua garbage collection. You manage the object yourself. Because tokens are actually just numbers, there is no real extra overhead at the  $\text{T}_{\text{E}}\text{X}$  end.
- When you inject a node, you need to pass a valid node userdata object. The node related to the object will not be collected by Lua when it no longer is referenced. It lives on at the  $\text{T}_{\text{E}}\text{X}$  end in its own memory space. When it gets printed to  $\text{T}_{\text{E}}\text{X}$  the node reference is used assuming that node stays around. There is no Lua garbage collection involved. Again, you manage the object yourself. The node itself is freed when  $\text{T}_{\text{E}}\text{X}$  is done with it.

If you consider the last remark you might realize that we have a problem when a printed mix of strings, tokens and nodes is reused. Inside  $\text{T}_{\text{E}}\text{X}$  the sequence becomes a linked list of input buffers. So, `"123"` or `"\foo{123}"` gets read and parsed on the fly, while `<t:token>` already is tokenized and effectively is a token list now. A `<t:node>` is also tokenized into a token list but it has a reference to a real node. Normally this goes fine. But now assume that you store the whole lot in a macro: in that case the tokenized node can be flushed many times. But, after the first such flush the node

is used and its memory freed. You can prevent this by using copies which is controlled by setting `\luacopyinputnodes` to a non-zero value. This is one of these fuzzy areas you have to live with if you really mess with these low level issues.

The `tex.cprint` function is similar to `tex.sprint` but instead of an optional first catcodetable it takes a catcode value, like:

```
function tex.cprint (
    <t:integer> catcode,
    <string>    data
    -- more strings
)
    -- no return values
end
```

Of course the other three ways to call it are also supported. This might explain better:

```
\startluacode
tex.cprint( 1," 1: ${\foo}") tex.print("\par") -- a lot of \bgroup s
tex.cprint( 2," 2: ${\foo}") tex.print("\par") -- matching \egroup s
tex.cprint( 9," 9: ${\foo}") tex.print("\par") -- all get ignored
tex.cprint(10,"10: ${\foo}") tex.print("\par") -- all become spaces
tex.cprint(11,"11: ${\foo}") tex.print("\par") -- letters
tex.cprint(12,"12: ${\foo}") tex.print("\par") -- other characters
tex.cprint(14,"14: ${\foo}") tex.print("\par") -- comment triggers
\stopluacode
```

We get two lines separate by one with only spaces:

```
11: ${\foo}
```

```
12: ${\foo}
```

A variant on `tex.sprint` is the next one:

```
function tex.tprint (
    { <t:integer> catcodetable, <string> data },
    -- more tables
)
    -- no return values
end
```

The `tex.write` function is a quick way to dump information. Each string argument is treated as a special kind of input line that only has spaces and letters.

```
function tex.write ( <t:string> data, ... )
    -- no return values
end

function tex.write ( <t:table> data )
    -- no return values
end
```

Often you can mix strings, nodes and tokens in a print but you might want to check beforehand what you pass:

```
function tex.isprintable ( <t:whatever> object )
    return <t:boolean>
end
```

### 12.3.14 Numbers and dimensions

We can rounds a Lua number to an integer that is in the range of a valid T<sub>E</sub>X register value. If the number starts out of range, it generates a ‘number too big’ error as well.

```
function tex.round ( <t:number> n )
    return <t:integer>
end
```

In many places the engine multiplies and divides integers and ensures proper rounding. In LuaMeta-T<sub>E</sub>X some (new) mechanisms use doubles and round, especially when multiple scale value accumulate beyond the available integer range. The next function multiplies two Lua numbers and returns a rounded number that is in the range of a valid T<sub>E</sub>X register value. In the table version, it creates a copy of the table with all numeric top-level values scaled in that manner. If the multiplied number(s) are of range, it generates ‘number too big’ error(s) as well.

```
function tex.scale ( <t:number> original, <t:number> factor )
    return <t:integer> -- result
end
```

```
function tex.scale ( <t:table> originals, <t:number> factor )
    return <t:table> -- results
end
```

Here are companions to the primitives `\number` and `\romannumeral`. Both take the long route: the string goes to T<sub>E</sub>X, gets tokenized, then converted to what is wanted and finally ends up in Lua. They can be used like:

```
function tex.number      ( <t:integer> original ) return <t:string> end
function tex.romannumeral ( <t:integer> original ) return <t:string> end
```

The dimension converter takes a string and returns an integer that represents an dimension in scaled points. When a number is passed it gets rounded.

```
function tex.toscaled ( <t:string> original ) return <t:integer> end
function tex.toscaled ( <t:number> original ) return <t:integer> end
```

For completeness the engine also provides `tex.tonumber`:

```
function tex.tonumber ( <t:string> original ) return <t:integer> end
function tex.tonumber ( <t:number> original ) return <t:integer> end
```

For parsing the string, the same scanning and conversion rules are used that LuaT<sub>E</sub>X would use if it was scanning a dimension specifier in its T<sub>E</sub>X-like input language (this includes generating errors for bad values), expect for the following:

1. only explicit values are allowed, control sequences are not handled
2. infinite dimension units (fil...) are forbidden
3. mu units do not generate an error (but may not be useful either)

### 12.3.15 Primitives

Where in LuaTeX we explicitly need to enable the core set of primitives, LuaMetaTeX does that for you. The only reason that we still have a way to enable them is that it's a convenient way to create prefixed copies.

```
function tex.enableprimitives (
    <t:string> prefix,
    <t:table> names
)
    -- no return values
end
```

Only valid primitive names are processed. Because it is no fun to enter the names, there is this one. It has two variants, where the boolean variant returns a table with all primitives.

```
function tex.extraprimtives ( <t:string> subset, ... )
    return <t:table> -- names
end

function tex.extraprimtives ( <t:true> )
    return <t:table> -- names
end
```

Possible values for subset are:

```
0x01 tex
0x02 etex
0x04 luatex
0x08 luametatex
```

You can feed the result of the last one in tex.enableprimitives. If there is already a macro with that name it will not be overloaded.

```
tex.enableprimitives('normal',tex.extraprimtives(true))
```

A complete list of primitives can be requested by:

```
function tex.primitives ( )
    return <t:table> -- names
end
```

of course the fact that the name is there doesn't mean that it has the same meaning.

A complete list of all hash entries can be asked for by the following function, but in ConTeXt it will be a big one, a bit more than 50.000 names, many of which are kind of weird because they use some namespace.

```
function tex.hashtokens ( )
```

```

    return <t:table> -- names
end

```

### 12.3.16 Values (constants)

The engine uses lots of very specific values (constants) for control. These can be status values (where are we currently), options (in nodes), control parameters (typesetting), etc. and all are available in lists that relate numbers to strings. Here is the complete list. We show the results in various places in the documentation. The advantage is that the engine is partly self documenting.

```

function tex.getadjustoptionvalues      ( ) return <t:table> end
function tex.getalignmentcontextvalues  ( ) return <t:table> end
function tex.getappendlinecontextvalues ( ) return <t:table> end
function tex.getautomigrationvalues     ( ) return <t:table> end
function tex.getautoparagraphvalues     ( ) return <t:table> end
function tex.getbalancestepoptionvalues ( ) return <t:table> end
function tex.getbalancecallbackvalues   ( ) return <t:table> end
function tex.getboxoptionvalues         ( ) return <t:table> end
function tex.getbreakcontextvalues      ( ) return <t:table> end
function tex.getbuildcontextvalues      ( ) return <t:table> end
function tex.getcharactercontrolvalues   ( ) return <t:table> end
function tex.getcharactertagvalues       ( ) return <t:table> end
function tex.getdirectionvalues         ( ) return <t:table> end
function tex.getdiscoptionvalues        ( ) return <t:table> end
function tex.getdiscpartvalues          ( ) return <t:table> end
function tex.getdoublescriptoptionvalues ( ) return <t:table> end
function tex.geterrorvalues             ( ) return <t:table> end
function tex.getfillvalues              ( ) return <t:table> end
function tex.getflagvalues              ( ) return <t:table> end
function tex.getfrozenparvalues         ( ) return <t:table> end
function tex.getglueoptionvalues        ( ) return <t:table> end
function tex.getglyphdiscvalues         ( ) return <t:table> end
function tex.getglyphoptionvalues       ( ) return <t:table> end
function tex.getglyphprotectionvalues   ( ) return <t:table> end
function tex.getgroupvalues             ( ) return <t:table> end
function tex.getthyphenationvalues      ( ) return <t:table> end
function tex.getiftypes                 ( ) return <t:table> end
function tex.getinteractionmodes        ( ) return <t:table> end
function tex.getiovalues                ( ) return <t:table> end
function tex.getkernoptionvalues        ( ) return <t:table> end
function tex.getkerneloptionvalues      ( ) return <t:table> end
function tex.getlinebreakparameterfields ( ) return <t:table> end
function tex.getlinebreakresultfields   ( ) return <t:table> end
function tex.getlinebreakstatevalues    ( ) return <t:table> end
function tex.getlistanchorvalues        ( ) return <t:table> end
function tex.getlistfields              ( ) return <t:table> end
function tex.getlistgeometryvalues      ( ) return <t:table> end
function tex.getlistsignvalues          ( ) return <t:table> end
function tex.getlocalboxlocations       ( ) return <t:table> end

```

```

function tex.getmathclassoptionvalues      ( ) return <t:table> end
function tex.getmathcontrolvalues          ( ) return <t:table> end
function tex.getmathgluevalues             ( ) return <t:table> end
function tex.getmathoptionvalues           ( ) return <t:table> end
function tex.getmathparametervalues        ( ) return <t:table> end
function tex.getmathscriptordervalues      ( ) return <t:table> end
function tex.getmathscriptsmodevalues      ( ) return <t:table> end
function tex.getmathstylenamevalues        ( ) return <t:table> end
function tex.getmathstylevalues            ( ) return <t:table> end
function tex.getmathsurroundvalues         ( ) return <t:table> end
function tex.getmathvariantpresets         ( ) return <t:table> end
function tex.getmathvariantvalues         ( ) return <t:table> end
function tex.getmarknames                  ( ) return <t:table> end
function tex.getmvloptionvalues            ( ) return <t:table> end
function tex.getmodevalues                 ( ) return <t:table> end
function tex.getnestfields                 ( ) return <t:table> end
function tex.getnoadooptionvalues          ( ) return <t:table> end
function tex.getnormalizelinevalues        ( ) return <t:table> end
function tex.getnormalizeparvalues        ( ) return <t:table> end
function tex.getpacktypevalues            ( ) return <t:table> end
function tex.getpagecontextvalues         ( ) return <t:table> end
function tex.getpagestatevalues            ( ) return <t:table> end
function tex.getparametermodevalues       ( ) return <t:table> end
function tex.getparcontextvalues          ( ) return <t:table> end
function tex.getparmodevalues             ( ) return <t:table> end
function tex.getpartriggervalues          ( ) return <t:table> end
function tex.getpenaltyoptionvalues        ( ) return <t:table> end
function tex.getprepoststatevalues        ( ) return <t:table> end
function tex.getprimitiveorigins          ( ) return <t:table> end
function tex.getprotrusionboundaryvalues  ( ) return <t:table> end
function tex.getruleoptionvalues          ( ) return <t:table> end
function tex.getrunstatevalues            ( ) return <t:table> end
function tex.getshapingpenaltiesvalues    ( ) return <t:table> end
function tex.getspecialmathclassvalues    ( ) return <t:table> end
function tex.getspecificationoptionvalues ( ) return <t:table> end
function tex.gettextcontrolvalues         ( ) return <t:table> end
function tex.getuleaderlocationvalues     ( ) return <t:table> end
function tex.getunitclassvalues           ( ) return <t:table> end

```

### 12.3.17 Glyphs

There are a few (internal) integer parameters that relate to glyphs, `\glyphdatafield`, `\glyphstatefield`, `\glyphscriptfield` as well as the three scales `\glyphscale`, `\glyphxscale` and `\glyphyscale`, and for these we have fast accessors:

```

function tex.setglyphdata   ( <t:integer> ) end
function tex.setglyphstate  ( <t:integer> ) end
function tex.setglyphscript ( <t:integer> ) end

```

and

```

function tex.getglyphdata ( ) return <t:integer> end
function tex.getglyphstate ( ) return <t:integer> end
function tex.getglyphscript ( ) return <t:integer> end

```

The scale getter returns more:

```

function tex.getglyphscales ( )
  return
    <t:integer>, -- scale
    <t:integer>, -- xscale
    <t:integer>, -- yscale
    <t:integer> -- data
end

```

### 12.3.18 Whatever

We have no backend so all that the next does is wiping the box:

```

function tex.shipout ( <t:integer> index )
  -- no return values
end

```

This helper function is useful during line break calculations. The arguments *t* and *s* are scaled values; the function returns the badness for when total *t* is supposed to be made from amounts that sum to *s*. The returned number is a reasonable approximation of  $100(t/s)^3$ .

```

function tex.badness (
  <t:integer> t,
  <t:integer> s
)
  return <t:integer>
end

```

The page builder can be in different states, so here is how you get the current state:

```

function tex.getpagestate ( )
  return <t:integer>
end

```

possible states are:

|      |        |      |      |
|------|--------|------|------|
| 0x00 | none   | 0x02 | box  |
| 0x01 | insert | 0x03 | rule |

You can also check if we're in the output routine:

```

function tex.getoutputactive ( )
  return <t:boolean>
end

```

An example of a (possible error triggering) complication is that  $\text{\TeX}$  expects to be in some state, say horizontal mode, and you have to make sure it is when you start feeding back something from Lua

into  $\TeX$ . Normally a user will not run into issues but when you start writing tokens or nodes or have a nested run there can be situations that you need to enforce horizontal mode. There is no recipe for this and intercepting possible cases would weaken Lua $\TeX$ 's flexibility. Therefore we provide `forcehmode` which is similar to `\quitvmode` at the  $\TeX$  end, although in Con $\TeX$ t, that had it already, we always use `\dontleavehmode` as name.

```
function tex.forcehmode ( )
    -- no return values
end
```

The last node in the current list is queried with the following helper. If there is no node you get `nil`'s back.

```
function tex.lastnodetype ( )
    return
        <t:integer>, -- type
        <t:integer> -- subtype
end
```

The current mode is available with:

```
function tex.getmode ( )
    return <t:integer>
end
```

Currently we're in mode `0x2`, a number that you can give meaning with `tex.getmodevalues()`:

```
0x00  unset
0x01  vertical
0x02  horizontal
0x03  math
```

The run state can be fetched with:

```
function tex.getrunstate ( )
    return <t:integer>
end
```

which returns one of:

```
0x00  initializing
0x01  updating
0x02  production
```

When we load create the format file we're initializing and when we then do a regular run we are in production. The updating state is just there so that we can deal with overload protection. In that case we need to honor the `\enforced` prefix, that can only be used when not in production mode. When a runtime module nevertheless wants to use that prefix it can (from Lua) set the mode to updating. This is all kind of Con $\TeX$ t specific because there we use the overload protection mechanism.

### 12.3.19 Files and lines

You can register a file id and line number in a `glyph`, `hlist` and `vlist` nodes, for instance for implementing a Sync $\TeX$  emulator. There are some helpers that relate to this. When the mode is zero, no

registering will be done, when set to one, lists will be tagged and larger values make that glyphs will be tagged too.

```
function tex.setinputstatemode ( <t:integer> mode )
    -- no return values
end
```

The file is registered as a number and the engine is agnostic about what it refers to. The same is true for lines. In fact, you can use these fields for whatever purpose you like.

```
function tex.setinputstatefile ( <t:integer> fileid )
    -- no return values
end

function tex.setinputstateline ( <t:integer> linenumber )
    -- no return values
end
```

The getters just return the currently set values:

```
function tex.getinputstatemode ( ) return <t:integer> end
function tex.getinputstatefile ( ) return <t:integer> end
function tex.getinputstateline ( ) return <t:integer> end
```

The file and line number are bound to the current input which can be nested. So, nesting is handled by the engine. However, you can overload that with the following two helpers. The values set will win over the ones bound to the current input file.

```
function tex.forceinputstatefile ( <t:integer> fileid )
    -- no return values
end

function tex.forceinputstateline ( <t:integer> linenumber )
    -- no return values
end
```

### 12.3.20 Interacting

In LuaMetaTeX valid interaction modes are:

|      |         |      |           |
|------|---------|------|-----------|
| 0x00 | batch   | 0x02 | scroll    |
| 0x01 | nonstop | 0x03 | errorstop |

You can get and set the mode with:

```
function tex.getinteraction ( )
    return <t:integer> -- mode
end

function tex.setinteraction ( <t:integer> mode )
    -- no return values
end
```

When an error occurs it can be intercepted by a callback in which case you have to handle the feedback yourself. For this we have two helpers:

```
function tex.showcontext ( ) end
function tex.gethelptext ( ) end
```

An error can be triggered with:

```
function tex.error (
    <t:string> error,
    <t:string> help
)
    -- no return values
end
```

Of course these are also intercepted by the callback, when set, in which case the help text can be fetched. There can arise a situation where the engine is in a state where properly dealing with errors has become a problem. In that case you can use:

```
function tex.fatalerror ( <t:string> error) end
```

In this case the run will be aborted. For the record: in ConT<sub>E</sub>Xt any error will quit the run, just because it makes no sense to try to recover from unpredictable situations and a fix is needed anyway.

### 12.3.21 Save levels

When you start a group or any construct that behaves like one, for instance boxing, the save stack is ‘pushed’ which means that a boundary is set. When the group ends the values that were saved in the current region (bounded) are restored. You can also do this in Lua:

```
function tex.pushsavelevel ( ) end
function tex.popsavelevel ( ) end
```

This is a way to create grouping when in Lua so that when you set some register the engine will handle the restore.

### 12.3.22 Local control

When we talk about local control we mean expanding T<sub>E</sub>X code in a nested main loop. We start with explaining `tex.runlocal`. The first argument can be a number (of a token register), a macro name, the name of a token list or some (userdata) token made at the Lua end. The second argument is optional and when true forces expansion inside a definition. The optional third argument can be used to force grouping. The return value indicates an error: 0 means no error, 1 means that a bad register number has been passed, a value of 2 indicated an unknown register or macro name, while 3 reports that the macro is not suitable for local control because it takes arguments.

```
\scratchtoks{This is {\bf an example} indeed.}%
\startluacode
    tex.runlocal("scratchtoks")
\stopluacode
```

This typesets: This is **an example** indeed.

However, the neat thing about local control is that it happens immediately, so not after the Lua blob ended as with `tex.print` (`"\\the\\scratchtoks"`).

```
\scratchtoks{\setbox\scratchbox\hbox{This is {\bf an example} indeed.}}%
\startluacode
  tex.runlocal("scratchtoks")
  context("The width is: %p",tex.box.scratchbox.width)
\stopluacode
```

This typesets: The width is: 140.53223pt

```
function tex.runlocal (
  <t:string> name,
  <t:boolean> expand,
  <t:boolean> group
)
  return <t:integer> -- state
end
```

You can quit a local controlled expansion with the following, but if it works depends on the situation.

```
function tex.quitlocal ( )
  -- no return values
end
```

There might be situations that you push something from Lua to T<sub>E</sub>X in a local call and don't want interference. In that case wrapping might help but it is not that well tested yet:

```
function tex.pushlocal ( )
  -- no return values
end
```

```
function tex.poplocal ( )
  -- no return values
end
```

The current level of local calls is available with:

```
function tex.getlocallevel ( )
  return <t:integer>
end
```

You can also run a string through T<sub>E</sub>X; the last three booleans are optional.

```
function tex.runlocal (
  <t:string> str,
  <t:boolean> expand_in_definitions,
  <t:boolean> group,
  <t:boolean> ignore_undefind_cs
)
  -- no return values
end
```

```

function tex.runlocal (
    <t:integer> catcodetable,
    <t:string>   str,
    <t:boolean>  expand_in_definitions,
    <t:boolean>  group,
    <t:boolean>  ignore_undefind_cs
)
    -- no return values
end

```

### 12.3.23 Math

There are some setters and getters that relate to the math sub engine. The setter has two variants:

```

function tex.setmathcode (
    <t:integer> target,
    <t:integer> class,
    <t:integer> family,
    <t:integer> character
)
    -- no return values
end

function tex.setmathcode (
    <t:integer> target,
    <t:table>   {
        <t:integer>, -- class
        <t:integer>, -- family
        <t:integer>  -- character
    }
)
    -- no return values
end

```

But there are two getters:

```

function tex.getmathcode (
    <t:integer> target
)
    return <t:table> {
        <t:integer>, -- class
        <t:integer>, -- family
        <t:integer>  -- character
    }
end

function tex.getmathcodes (
    <t:integer> target
)
    return

```

```

        <t:integer>, -- class
        <t:integer>, -- family
        <t:integer>  -- character
end

```

Delcodes have different properties:

```

function tex.setdelcode (
    <t:integer> target,
    <t:integer> smallfamily,
    <t:integer> smallcharacter,
    <t:integer> largefamily,
    <t:integer> largecharacter
)
    -- no return values
end

```

```

function tex.setdelcode (
    <t:integer> target,
    <t:table> {
        <t:integer>, -- smallfamily,
        <t:integer>, -- smallcharacter,
        <t:integer>, -- largefamily,
        <t:integer>  -- largecharacter
    }
)
    -- no return values
end

```

Again there two getters:

```

function tex.getdelcode (
    <t:integer> target
)
    return <t:table> {
        <t:integer>, -- smallfamily,
        <t:integer>, -- smallcharacter,
        <t:integer>, -- largefamily,
        <t:integer>  -- largecharacter
    }
end

```

```

function tex.getdelcodes (
    <t:integer> target
)
    return
        <t:integer>, -- smallfamily,
        <t:integer>, -- smallcharacter,
        <t:integer>, -- largefamily,
        <t:integer>  -- largecharacter
end

```

In LuaMetaTeX the engine can do without these delimiter specifications so they might eventually go away. The reason is that when a delimiter is needed we also accent a math character. When we use an OpenType model it's likely that the large character comes from the same font as the small character. And because the font is loaded under Lua control one can always use a virtual character to refer to an other font, something that we do in ConTeXt when we load a Type1 based math font.

A named math character is defined with `mathchardef` but contrary to its TeX counterpart `\mathchardef` it accepts three four extra parameters. The `properties`, `group` and `index` are data fields that the (for instance) the backend can use. We make no assumptions about their use because it is macro package dependent. There can be flags before the three optional parameters.

```
function tex.mathchardef (
  <t:string> name
  <t:integer> class,
  <t:integer> family,
  <t:integer> character,
  <t:integer> flags, -- zero or more
  <t:integer> properties,
  <t:integer> group,
  <t:integer> index
)
-- no return values
end
```

The `\chardef` equivalent is:

```
function tex.chardef (
  <t:string> name
  <t:integer> character,
  <t:integer> flags, -- zero or more
)
-- no return values
end
```

Math parameters have their own setter and getter. The first string is the parameter name minus the leading `Umath`, and the second string is the style name minus the trailing `style`. A value is either an integer (representing a dimension or number) or a list of glue components.

```
function tex.setmath (
  <t:string> prefix, -- zero or more
  <t:integer> parameter,
  <t:integer> style,
  <t:integer> value, -- one or more
)
-- no return values
end

function tex.getmath (
  <t:integer> parameter,
  <t:integer> style
)
end
```

```

    return <t:integer> -- one or more value
end

```

For the next one you need to know what style variants which we will not discuss here:

```

function tex.getmathstylevariant (
    <t:integer> style,
    <t:integer> parameter
)
    <t:integer>, -- value
    <t:integer>  -- variant
end

```

### 12.3.24 Processing

You should not expect too much from the `triggerbuildpage` helpers because often  $\text{\TeX}$  doesn't do much if it thinks nothing has to be done, but it might be useful for some applications. It just does as it says: it calls the internal function that builds a page, given that there is something to build.

```

function tex.triggerbuildpage ( )
    -- no return values
end

```

This function resets the parameters that  $\text{\TeX}$  normally resets when a new paragraph is seen.

```

function tex.resetparagraph ( )
    -- no return values
end

```

The linebreak algorithm can also be applied explicitly to a node list that better be right. There is some checking done with respect to the beginning and paragraph and interfering glue.

```

function tex.linebreak (
    <t:direct> listhead,
    <t:table>  parameters
)
    return
        <t:direct>, -- nodelist
        <t:table>   -- info
end

```

There are a lot of parameters that drive the process and many can be set. The interface might be extended in the future. Valid parameter fields are: `adjacentdemerits`, `adjdemerits`, `adjustspacing`, `adjustspacingshrink`, `adjustspacingstep`, `adjustspacingstretch`, `baselineskip`, `brokenpenalties`, `brokenpenalty`, `clubpenalties`, `clubpenalty`, `direction`, `displaywidowpenalties`, `displaywidowpenalty`, `doublehyphendemerits`, `emergencyextrastretch`, `emergencyleftskip`, `emergencyrightskip`, `emergencystretch`, `exhyphenpenalty`, `finalhyphendemerits`, `fitnessclasses`, `hangafter`, `hangindent`, `hsize`, `hyphenationmode`, `hyphenpenalty`, `interlinepenalties`, `interlinepenalty`, `lastlinefit`, `leftskip`, `lefttwindemerits`, `linebreakchecks`, `linebreakoptional`, `linepenalty`, `lineskip`, `lineskiplimit`, `looseness`, `orphanlinefactors`, `orphanpenalties`, `parfillleftskip`, `parfillrightskip`, `parinitleftskip`, `parinitrightskip`, `parpasses`, `parshape`,

pretolerance, protrudechars, rightskip, righttwindemerits, shapingpenaltiesmode, shapingpenalty, singlelinepenalty, toddlerpenalties, tolerance, tracingfitness, tracingparagraphs, tracingpasses, widowpenalties, widowpenalty. There is no need to set them (at all) because the usual  $\text{\TeX}$  parameters apply when they are absent.

The result is a node list, it still needs to be vpacked if you want to assign it to a `\vbox`. The returned info table contains the following fields: demerits, looseness, prevdepth, prevgraf.

A list can be ‘prepared’ for a linebreak call with the next function. Normally the linebreak routine will do this. The return values are pointers to some relevant nodes.

```
function tex.preparelinebreak (
  <t:direct> listhead
)
  return
    <t:node>, -- nodelist
    <t:table> -- info
    <t:direct>, -- par (head)
    <t:direct>, -- tail
    <t:direct>, -- parinitleftskip
    <t:direct>, -- parinitrightskip
    <t:direct>, -- parfillleftskip
    <t:direct> -- parfillrightskip
end

function tex.snapshotpar ( <t:integer> bitset )
  return <t:integer> -- state (bitset)
end
```

The bitset is made from:

|            |           |            |                |            |                   |
|------------|-----------|------------|----------------|------------|-------------------|
| 0x00000001 | hsize     | 0x00000800 | linepenalty    | 0x00400000 | toddlerpenalty    |
| 0x00000002 | skip      | 0x00001000 | clubpenalty    | 0x00800000 | emergency         |
| 0x00000004 | hang      | 0x00002000 | widowpenalty   | 0x01000000 | parpasses         |
| 0x00000008 | indent    | 0x00004000 | displaypenalty | 0x02000000 | singlelinepenalty |
| 0x00000010 | parfill   | 0x00008000 | brokenpenalty  | 0x04000000 | hyphenpenalty     |
| 0x00000020 | adjust    | 0x00010000 | demerits       | 0x08000000 | exhyphenpenalty   |
| 0x00000040 | protrude  | 0x00020000 | shape          | 0x10000000 | linebreakchecks   |
| 0x00000080 | tolerance | 0x00040000 | line           | 0x20000000 | twindemerits      |
| 0x00000100 | stretch   | 0x00080000 | hyphenation    | 0x40000000 | fitnessclasses    |
| 0x00000200 | looseness | 0x00100000 | shapingpenalty |            |                   |
| 0x00000400 | lastline  | 0x00200000 | orphanpenalty  |            |                   |

This one is handy when you mess with lists and want to take some parameters into account that matter when building a paragraph. The returned fields are: hangafter, hangindent, hsize, leftskip, parindent, parshape, rightskip.

```
function tex.getparstate ( )
  return <t:table>
end
```

A par shape normally is discarded when the paragraph ends but we can continue using it if needed. In that case we can shift the current array and either or not rotate.

```

function tex.shiftparshape (
    <t:integer> shift,
    <t:boolean> rotate
)
    -- no return values
end

```

A specification, like `\parshape` or `\widowpenalties` can be fetched with:

```

function tex.getspecification ( <t:string> name )
    return <t:table>
end

```

### 12.3.25 MVL

This returns the currently active main vertical list:

```

function tex.getcurrentmvl ( )
    return <t:integer>
end

```

### 12.3.26 Balancing

At the moment we only have a few balance related helpers. One of them can set the current `\balanceshape`.

```

function tex.setbalanceshape (
    <t:table> steps
)
    return <t:integer>
end

```

The indexed table has subtables with fields:

```

index      <t:integer>
options    <t:integer>
vsize      <t:number>
topskip    <t:number> <t:node>
bottomskip <t:number> <t:node>
extra      <t:number>

```

## 12.4 The configuration

The global `texconfig` table is created empty. A startup Lua script could fill this table with a number of settings that are read out by the executable after loading and executing the startup file. Watch out: some keys are different from LuaTeX, which is a side effect of a more granular and dynamic memory management.

| key         | type         | default | comment            |
|-------------|--------------|---------|--------------------|
| buffer size | number/table | 1000000 | input buffer bytes |

|                  |              |          |                                       |
|------------------|--------------|----------|---------------------------------------|
| filesize         | number/table | 1000     | max number of open files              |
| fontsize         | number/table | 250      | number of permitted fonts             |
| hashsize         | number/table | 150000   | number of hash entries                |
| inputsize        | number/table | 10000    | maximum input stack                   |
| languagesize     | number/table | 250      | number of permitted languages         |
| marksize         | number/table | 50       | number of mark classes                |
| nestsize         | number/table | 1000     | max depth of nesting                  |
| nodesize         | number/table | 1000000  | max node memory (various size)        |
| parametersize    | number/table | 20000    | max size of parameter stack           |
| poolsize         | number/table | 10000000 | max number of string bytes            |
| savesize         | number/table | 100000   | max size of save stack                |
| stringsize       | number/table | 150000   | max number of strings                 |
| tokensize        | number/table | 1000000  | max token memory                      |
| mvlsiz           | number/table | 10       | max mvl memory                        |
| expandsiz        | number/table | 10000    | max expansion nesting                 |
| proptiessiz      | number       | 0        | initial size of node properties table |
| functionsiz      | number       | 0        | initial size of Lua functions table   |
| errorlinesiz     | number       | 79       | how much or an error is shown         |
| halferrorlinesiz | number       | 50       | idem                                  |
| formatname       | string       |          |                                       |
| jobname          | string       |          |                                       |
| starttime        | number       |          | for testing only                      |
| useutctime       | number       |          | for testing only                      |
| permitloadlib    | number       |          | for testing only                      |

If no format name or jobname is given on the command line, the related keys will be tested first instead of simply quitting. The statistics library has methods for tracking down how much memory is available and has been configured. The size parameters take a number (for the maximum allocated size) or a table with three possible keys: size, plus (for extra size) and step for the increment when more memory is needed. They all start out with a hard coded minimum and also have an hard coded maximum, the the configured size sits somewhere between these.

## 12.5 Input and output

This library takes care of the low-level I/O interface: writing to the log file and/or the console. The log file is registered with the following function:

```
function texio.setlogfile ( <t:file> handle )
    -- no return values
end
```

When  $\text{\TeX}$  serializes something it uses a selector to determine where it goes. The public selectors are:

```
0x01 logfile
0x02 terminal
0x03 terminal_and_logfile
```

Internal we have a string selector, Lua buffer selector, and a so called pseudo selector that is used when we want to show the context of an error and that keeps track of the position. These are not opened up.

We start with `texio.write`. Without the `target` argument, it writes all given strings to the same location(s) that `TEX` writes messages to at that moment. If `\batchmode` is in effect, it writes only to the log, otherwise it writes to the log and the terminal. A target can be a number or string.

```
function texio.write ( <t:string> target, <t:string> s, ...)
    -- no return values
end
```

```
function texio.write ( <t:string> s, ... )
    -- no return values
end
```

If several strings are given, and if the first of these strings is or might be one of the targets above, the target must be specified explicitly to prevent Lua from interpreting the first string as the target.

The next function behaves like the above, but makes sure that the given strings will appear at the beginning of a new line. You can pass a single empty string if you only want to move to the next line. One reason why log output can slow down a run is that the engine works piecewise instead of printing lines. Deep down many writes go character by character because messages can occur everywhere during the expansion process.

```
function texio.writenl ( <t:string> s, ... )
    -- no return values
end
```

The selector variants below always expect a selector, so there is no misunderstanding if `logfile` is a string or selector.

```
function texio.writeselector ( <t:string> s, ... )
    -- no return values
end
```

```
function texio.writeselectornl ( <t:string> s, ... )
    -- no return values
end
```

```
function texio.writeselectorlf ( <t:string> s, ... )
    -- no return values
end
```

The next function should be used with care. It acts as `\endinput` but at the Lua end. You can use it to (sort of) force a jump back to `TEX`. Normally a Lua call will just collect prints and at the end bump an input level and flush these prints. This function can help you stay at the current level but you need to know what you're doing (or more precise: what `TEX` is doing with input).

```
function texio.closeinput ( )
    -- no return values
end
```



math



## 13 Math

### 13.1 Introduction

There is a lot to tell about math typesetting in LuaMetaTeX but plenty is covered in articles, progress reports and manuals. Here we limit ourselves to some basics. This chapter mostly contains information that is not presented elsewhere. Because math in regular TeX is basically frozen and other macro packages depend on that, the extensions we have in LuaMetaTeX are mainly useful for ConTeXt. Even there we don't use all features, because completely opening up and providing ways to control every aspect also served the purpose of testing: it just comes with the package.

This chapter is a variant on the one in the old LuaMetaTeX manual and it might evolve a bit. We will not discuss the many options that the engine provides, at least not now. There is an extensive “Math in ConTeXt” that shows the state of the art and serves as reference. In due time we might write some more about what happens deep down in the engine, although already plenty has been published during the upgrade, about dealing with math fonts as well as experimenting with new features. Because all gets wrapped in high level interfaces there is not that much need (nor audience) for endless explanations anyway. There are also examples given in the chapter that discusses all primitives. Most ConTeXt users will never see these low level math commands!

### 13.2 Traditional alongside OpenType

Because we started in 2019 from LuaTeX, by the end of 2021 this chapter started with this, even if we already reworked the engine:

“At this point there is no difference between LuaMetaTeX and LuaTeX with respect to math. Well, this might no longer be true because we have more control options that define default behavior and also have a more extensive scaling model. Anyway, it should not look worse, and maybe even a bit better. The handling of mathematics in LuaTeX differs quite a bit from how TeX82 (and therefore pdfTeX) handles math. First, LuaTeX adds primitives and extends some others so that Unicode input can be used easily. Second, all of TeX82's internal special values (for example for operator spacing) have been made accessible and changeable via control sequences. Third, there are extensions that make it easier to use OpenType math fonts. And finally, there are some extensions that have been proposed or considered in the past that are now added to the engine.

You might be surprised that we don't use all these new control features in ConTeXt LMTX, but who knows what might happen because users drive it. The main reason for adding so much is that I decided it made more sense to be complete now than gradually add more and more. At some point we should be able to say ‘This is it’. Also, when looking at these features, you need to keep in mind that when it comes to math, L<sup>A</sup>TeX is the dominant macro package and it never needed these engine features, so most are probably just here for exploration purposes.”

Although we still process math as TeX does, there have been some fundamental changes to the machinery. Most of that is discussed in documents that come with ConTeXt and in Mikael Sundqvist math manual. Together we explored some new ways to deal with math spacing, penalties, fencing, operators, fractions, atoms and other features of the TeX engine. We started from the way ConTeXt used the already present functionality combine with sometimes somewhat dirty (but on the average working well) tricks.

Much in LuaMetaT<sub>E</sub>X math handling is about micro-typography and for us the results are quite visible. But, as far as we know, there have never been complaints or demands in the direction of the features discussed here. Also, T<sub>E</sub>X math usage outside ConT<sub>E</sub>Xt is rather chiseled in stone (already for nearly three decades) so we don't expect other macro packages to use the new features anyway. Anyway, after spending a real lot of time on this we both decided that we're mostly feature complete.

### 13.3 Intermezzo

It is important to understand a bit how T<sub>E</sub>X handles math. The math engine is a large subsystem and basically can be divided in two parts: convert sequential input into a list of nodes where math related ones actually are sort of intermediate and therefore called noads.

In text mode entering `abc` results in three glyph nodes and `a b c` in three glyph nodes separated by (spacing) glue. Successive glyphs can be transformed in the font engine later on, just as hyphenation directive can be added. Eventually one (normally) gets a mix of glyphs, font kerns from a sequence of glyphs

In math mode `abc` results in three simple ordinary noads and `a b c` is equivalent to that: three noads. But `a bc` results in two ordinary noads where the second one has a sublist of two ordinary noads. Because characters have class properties, `( a + b = c )` results in a simple open noad, a simple ordinary, a simple binary, a simple ordinary, a simple relation, a simple ordinary and simple close noad. The next samples show a bit of this; in order to see the effects of spacing between ordinary atoms set it to 9mu.

`$a b c$ \quad $a bc$ \quad $abc$`

$a \mid b \mid c$       $a \mid b \mid c$       $a \mid b \mid c$

With `\tracingmath 1` we get this logged:

```
> \inlinemath=
\noad[ord][...]
.\nucleus
..\mathchar[ord][...], family "0, character "61
\noad[ord][...]
.\nucleus
..\mathchar[ord][...], family "0, character "62
\noad[ord][...]
.\nucleus
..\mathchar[ord][...], family "0, character "63

> \inlinemath=
\noad[ord][...]
.\nucleus
..\mathchar[ord][...], family "0, character "61
\noad[ord][...]
.\nucleus
..\mathchar[ord][...], family "0, character "62
\noad[ord][...]
.\nucleus
```

```
..\mathchar[ord][...], family "0, character "63
```

```
> \inlinemath=
```

```
\noad[ord][...]
```

```
.\nucleus
```

```
..\mathchar[ord][...], family "0, character "61
```

```
\noad[ord][...]
```

```
.\nucleus
```

```
..\mathchar[ord][...], family "0, character "62
```

```
\noad[ord][...]
```

```
.\nucleus
```

```
..\mathchar[ord][...], family "0, character "63
```

```
 $\{a\} \{b\} \{c\}$   $\quad \{a\} \{bc\}$   $\quad \{abc\}$ 
```

If the previous log surprises you, that might be because in ConT<sub>E</sub>Xt we set up the engine differently: curly braces don't create ordinary atoms. However, when we set `\mathgroupingmode 0` we return to what the engine normally does.

```
> \inlinemath=
```

```
\noad[ord][...]
```

```
.\nucleus
```

```
..\mathchar[ord][...], family "0, character "61
```

```
\noad[ord][...]
```

```
.\nucleus
```

```
..\mathchar[ord][...], family "0, character "62
```

```
\noad[ord][...]
```

```
.\nucleus
```

```
..\mathchar[ord][...], family "0, character "63
```

```
> \inlinemath=
```

```
\noad[ord][...]
```

```
.\nucleus
```

```
..\mathchar[ord][...], family "0, character "61
```

```
\noad[ord][...]
```

```
.\nucleus
```

```
..\submlist[0][...][tracing depth 5 reached]
```

```
> \inlinemath=
```

```
\noad[ord][...]
```

```
.\nucleus
```

```
..\submlist[0][...][tracing depth 5 reached]
```

A warning is in place: tracing in LuaMetaT<sub>E</sub>X gets extended when we feel the need to gat more feed-back from the engine. But it will only be more.

From the first example you can imagine what these sub lists look like: a list of ordinary atoms. The final list that is mix of nodes and yet unprocessed noads get fed into the math-to-hlist function and

eventually the noads become glyphs, boxes, kerns, glue and whatever makes sense. A lot goes on there: think scripts, fractions, fences, accents, radicals, spacing, break control.

An example of more tricky scanning is shown here:

```
a + 1 \over 2 + b
a + {1}\over{2} + b
a + {{1}\over{2}} + b
```

In this case the `\over` makes  $\text{\TeX}$  reconsider the last noad, remove it from the current list and save it for later, then scan for a following atom a single character turned atom or a braced sequence that then is an ordinary noad. In the end a fraction noad is made. When that gets processed later specific numerator and denominator styles get applied (explicitly entered style nodes of course overload this for the content). The fact that this construct is all about (implicit) ordinary noads, themselves captured in noads, combined with the wish for enforced consistent positioning of numerator and denominator, plus style overload, color support and whatever comes to mind means that in practice one will use a `\frac` macro that provides all that control.<sup>16</sup>

A similar tricky case is this:

```
( a + ( b - c ) + d )
\left ( a + \left ( b - c \right ) + d \right )
```

Here the first line creates a list of noads but the second line create a fenced structure that is handled as a whole in order to make the fences match.<sup>17</sup> A fence noad will not break across lines as it is boxed and that is the reason why macro packages have these `\bigg` macros: they explicitly force a size using some trickery. In  $\text{LuaMetaTeX}$  a fence object can actually be unpacked when the class is configured as such. It is one of the many extensions we have.

There are some peculiar cases that one can run into but that actually are mentioned in the  $\text{\TeX}$  book. Often these reasons for intentional side effects become clear when one thinks of the average usage but unless one is willing to spend time on the ‘fine points of math’ they can also interfere with intentions. The next bits of code are just for the reader to look at. Try to predict the outcome. Watch out: in  $\text{LMTX}$  the outcome is not what one gets by default in  $\text{LuaTeX}$ ,  $\text{pdfTeX}$  or regular  $\text{\TeX}$ .<sup>18</sup>

```
$ 1 {\red +} 2$\par
$ 1 \color{red}{+} 2$\par
$ 1 \mathbin{\red +} 2$\par
$ a + - b + {- b} $
$ a \pm - b - {+ b} $
$ - b $
$ {- b} $
```

The message here is that when a user is coding the mindset with respect to grouping using curly braces has to be switched to math mode too. And how many users really read the relevant chapters of the  $\text{\TeX}$  book a couple of times (as much makes only sense after playing with math in  $\text{\TeX}$ )? Even if one doesn’t grasp everything it’s a worthwhile read. Also consider this: did you really ask for an ordinary

<sup>16</sup> There are now a `\Uover` primitives that look ahead and then of course still treat curly braces as math lists to be picked up.

<sup>17</sup> Actually instead of such a structure there could have been delimiters with backlinks but one never knows what happens with these links when processing passes are made so that fragility is avoided.

<sup>18</sup> One can set `\mathgroupingmode = 0` to get close.

atom when you use curly braces where no lists were expected? And what would have happened when ordinary related spacing had been set to non-zero?

All the above (and plenty more) is why in ConT<sub>E</sub>Xt LMTX we make extensive use of some LuaMetaT<sub>E</sub>X features, like: additional atom classes, configurable inter atom spacing and penalties, pairwise atom rules that can change classes, class based rendering options, more font parameters, configurable style instead of hard coded ones in constructs, more granular spacing, etc. That way we get quite predictable results but also drop some older (un)expected behavior and side effects. It is also why we cannot show many examples in the LuaMetaT<sub>E</sub>X manual: it uses ConT<sub>E</sub>Xt and we see no reason to complicate our lives (and spend energy on) turning off all the nicely cooperating features (and then for sure forgetting one) just for the sake of demos. It also gave us the opportunity to improve existing mechanisms and/or at least simplify their sometimes complex code.

One last word here about sequences of ordinary atoms: the traditional code path feeds ordinary atoms into a ligature and kerning routine and does that when it encounters one. However, in OpenType we don't have ligatures not (single) kerns so there that doesn't apply. As we're not aware of traditional math fonts with ligatures and no one is likely to use these fonts with LuaMetaT<sub>E</sub>X the ligature code has been disabled.<sup>19</sup> The kerning has been redone a bit so that it permits us to fine tune spacing (which in ConT<sub>E</sub>Xt we control with goodie files). The mentioned routine can also add italic correction, but that happens selectively because it is driven by specifications and circumstances. It is one of the places where the approach differs from the original, if only for practical reasons.

In addition to what we explained above, we mention the `\beginmathgroup` and `\endmathgroup` primitives behave like `\begingroup` and `\endgroup` but restore a style change inside the group. Style changes are actually injecting a special style node which makes them sort of persistent till the next explicit change which can be confusing. This additional grouping model compensates for that.

## 13.4 Unicode math characters

For various reasons we need to encode a math character in a 32 bit number and because we often also need to keep track of families and classes the range of characters is limited to 20 bits. There are up to 64 classes (which is a lot more than in LuaT<sub>E</sub>X) and 64 families (less than in LuaT<sub>E</sub>X). The upper limit of characters is less than what Unicode offers but for math we're okay. If needed we can provide less families.

The math primitives from T<sub>E</sub>X are kept as they are, except for the ones that convert from input to math commands: `mathcode`, and `delcode`. These two now allow for the larger character codes argument on the left hand side of the equals sign. The number variants of some primitives might be dropped in favor of the primitives that read more than one separate value (class, family and code). All relevant primitives are explained in the primitives chapter.

A delimiter in traditional T<sub>E</sub>X combines two definitions: the regular character and the way it can become a larger (extensible) one. The small character is just like a math character but the larger one can come from a different font (family). However, in OpenType math fonts the larger sizes (variants) and extensibles (parts) come from the same font. For that reason LuaMetaT<sub>E</sub>X also accepts a math character when a delimited specifier is expected. It basically means that we could remove delimiters as such from the engine. After all, when we let Lua load a traditional font we can as well use virtual fonts to handle the variants and extensibles, which is indeed the case when we support the jmh fonts.

<sup>19</sup> It might show up in a different way if we feel the need in which case it's more related to runtime patches to fonts and class bases ligature building.

## 13.5 Math classes

Most characters belong to a so called math class which can be set for each character if needed. There are upto 64 classes of which at this moment about 20 are predefined so, taking some future usage by the engine into account, you can assume 32 upto 60 to be available for any purpose. The number of families has been reduced from 256 to 64 which is plenty for daily use in an OpenType setup. If we ever need to expand the Unicode range there will be less families or we just go for a larger internal record. The values of begin and end classes and the number of classes can be fetched from the Lua status table. There are callbacks that makes it possible to report user classes when there is the need.

## 13.6 Setting up the engine

Rendering math has long been dominated by  $\TeX$  but that changed when Microsoft came with OpenType math: an implementation as well as a font. Some of that was modeled after  $\TeX$  and some was dictated (we think) by the way word processors deal with math. For instance, traditional  $\TeX$  math has a limited set of glyph properties and therefore has a somewhat complex interplay between width and italic correction. There are no kerns, contrary to OpenType math fonts that provides staircase kerns. Interestingly  $\TeX$  does have some ligature building going on in the engine.

In traditional  $\TeX$  italic correction gets added to the width and selectively removed later (or compensated by some shift and/or cheating with the box width). When we started with Lua $\TeX$  we had to gamble quite a bit about how to apply parameters and glyph properties which resulted in different code paths, heuristics, etc. That worked on the average but fonts are often not perfect and when served as an example for another one the bad bits can be inherited. That said, over time the descriptions improved and this is what the OpenType specification has to say about italic correction now<sup>20</sup>:

1. When a run of slanted characters is followed by a straight character (such as an operator or a delimiter), the italics correction of the last glyph is added to its advance width.
2. When positioning limits on an N-ary operator (e.g., integral sign), the horizontal position of the upper limit is moved to the right by half the italics correction, while the position of the lower limit is moved to the left by the same distance.
3. When positioning superscripts and subscripts, their default horizontal positions are also different by the amount of the italics correction of the preceding glyph.

The first rule is complicated by the fact that ‘followed’ is vague: in  $\TeX$  the sequence  $\$ a b c \text{ def } \$$  results in six separate atoms, separated by inter atom spacing. The characters in these atoms are the nucleus and there can be a super- and/or subscript attached and in LuaMeta $\TeX$  also a prime, super-prescript and/or sub-prescript.

The second rule comes from  $\TeX$  and one can wonder why the available top accent anchor is not used. Maybe because bottom accent anchors are missing? Anyway, we’re stuck with this now.

The third rule also seems to come from  $\TeX$ . Take the ‘ $\mathcal{f}$ ’ character: in  $\TeX$  fonts that one has a narrow width and part sticks out (in some even at the left edge). That means that when the subscript gets attached it will move inwards relative to the real dimensions. Before the superscript an italic correction is added so what that correction is non-zero the scripts are horizontally shifted relative to each other.

<sup>20</sup> <https://docs.microsoft.com/en-us/typography/opentype/spec/math>

Now look at this specification of staircase kerns<sup>21</sup>:

The `MathKernInfo` table provides mathematical kerning values used for kerning of subscript and superscript glyphs relative to a base glyph. Its purpose is to improve spacing in situations such as omega with superscript f or capital V with subscript capital A.

Mathematical kerning is height dependent; that is, different kerning amounts can be specified for different heights within a glyph's vertical extent. For any given glyph, different values can be specified for four corner positions, top-right, to-left, etc., allowing for different kerning adjustments according to whether the glyph occurs as a subscript, a superscript, a base being kerned with a subscript, or a base being kerned with a superscript.

Again we're talking super- and subscripts and should we now look at the italic correction or assume that the kerns do the job? This is a mixed bag because scripts are not always (single) characters. We have to guess a bit here. After years of experimenting we came to the conclusion that it will never be okay so that's why we settled on controls and runtime fixes to fonts.

This means that processing math is controlled by `\mathfontcontrol`, a numeric bitset parameter. The recommended bits are marked with a star but it really depends on the macro package to set up the machinery well. Of course one can just enable all and see what happens.<sup>22</sup> A list of possible control bits can be found in the primitives chapter where we discuss this parameter.

So, to summarize: the reason for this approach is that traditional and OpenType fonts have different approaches (especially when it comes to dealing with the width and italic corrections) and is even more complicated by the fact that the fonts are often inconsistent (within and between). In ConT<sub>E</sub>Xt we deal with this by runtime fixes to fonts. In any case the Cambria font is taken as reference.

*It is important to notice that in ConT<sub>E</sub>Xt we no longer use italic correction at all. After many experiments Mikael Sundvist and I settled on a different approach where we use true widths, proper anchors, a new set of corner kerns, additional parameters and more. We tweak the fonts to match this model which in our opinion gives better results and less interference. We could actually simplify the engine and kick italics out of math but for the moment we keep it around so that we can show improvements in manuals and articles.*

## 13.7 Math styles

It is possible to discover the math style that will be used for a formula in an expandable fashion (while the math list is still being read). To make this possible, LuaT<sub>E</sub>X adds the new primitive: `\mathstyle`. This is a 'convert command' like e.g. `\romannumeral`: its value can only be read, not set. Beware that contrary to LuaT<sub>E</sub>X this is now a proper number so you need to use `\number` or `\the` in order to serialize it.

The returned value is between 0 and 7 (in math mode), or -1 (all other modes). For easy testing, the eight math style commands have been altered so that they can be used as numeric values, so you can write code like this:

```
\ifnum\mathstyle=\textstyle
  \message{normal text style}
```

<sup>21</sup> Idem.

<sup>22</sup> This model was more granular and could even be font (and character) specific but that was dropped because fonts are too inconsistent and an occasional fit is more robust than a generally applied rule.

```

\else \ifnum\mathstyle=\crampedtextstyle
  \message{cramped text style}
\fi \fi

```

Sometimes you won't get what you expect so a bit of explanation might help to understand what happens. When math is parsed and expanded it gets turned into a linked list. In a second pass the formula will be build. This has to do with the fact that in order to determine the automatically chosen sizes (in for instance fractions) following content can influence preceding sizes. A side effect of this is for instance that one cannot change the definition of a font family (and thereby reusing numbers) because the number that got used is stored and used in the second pass (so changing `\fam 12` mid-formula spoils over to preceding use of that family).

The style switching primitives like `\textstyle` are turned into nodes so the styles set there are frozen. The `\mathchoice` primitive results in four lists being constructed of which one is used in the second pass. The fact that some automatic styles are not yet known also means that the `\mathstyle` primitive expands to the current style which can of course be different from the one really used. It's a snapshot of the first pass state. As a consequence in the following example you get a style number (first pass) typeset that can actually differ from the used style (second pass). In the case of a math choice used ungrouped, the chosen style is used after the choice too, unless you group.

```

[a:\number\mathstyle]\quad
\bggroup
\mathchoice
  {\bf \scriptstyle      (x:d :\number\mathstyle)}
  {\bf \scriptscriptstyle (x:t :\number\mathstyle)}
  {\bf \scriptscriptstyle (x:s :\number\mathstyle)}
  {\bf \scriptscriptstyle (x:ss:\number\mathstyle)}
\egroup
\quad[b:\number\mathstyle]\quad
\mathchoice
  {\bf \scriptstyle      (y:d :\number\mathstyle)}
  {\bf \scriptscriptstyle (y:t :\number\mathstyle)}
  {\bf \scriptscriptstyle (y:s :\number\mathstyle)}
  {\bf \scriptscriptstyle (y:ss:\number\mathstyle)}
\quad[c:\number\mathstyle]\quad
\bggroup
\mathchoice
  {\bf \scriptstyle      (z:d :\number\mathstyle)}
  {\bf \scriptscriptstyle (z:t :\number\mathstyle)}
  {\bf \scriptscriptstyle (z:s :\number\mathstyle)}
  {\bf \scriptscriptstyle (z:ss:\number\mathstyle)}
\egroup
\quad[d:\number\mathstyle]

```

This gives:

```
[a:0] (x:d:4) [b:0] (y:s:6) [c:0] (z:ss:6) [d:0]
```

```
[a:2] (x:t:6) [b:2] (y:ss:6) [c:2] (z:ss:6) [d:2]
```

Using `\begingroup ... \endgroup` instead gives:

$$[a:0] \quad (x:d:4) \quad [b:0] \quad (y:s:6) \quad [c:0] \quad (z:ss:6) \quad [d:0]$$

$$[a:2] \quad (x:t:6) \quad [b:2] \quad (y:ss:6) \quad [c:2] \quad (z:ss:6) \quad [d:2]$$

This might look wrong but it's just a side effect of `\mathstyle` expanding to the current (first pass) style and the number being injected in the list that gets converted in the second pass. It all makes sense and it illustrates the importance of grouping. In fact, the math choice style being effective afterwards has advantages. It would be hard to get it otherwise.

So far for the more LuaTeXish approach. One problem with `\mathstyle` is that when you got it, and want to act upon it, you need to remap it onto say `\scriptstyle` which can be done with an eight branched `\ifcase`. This is why we also have a more efficient alternative that you can use in macros:

```
\normalexpand{ ... \givenmathstyle\the\mathstyle ... }
\normalexpand{ ... \givenmathstyle\the\mathstackstyle ... }
```

This new primitive `\givenmathstyle` accepts a numeric value. The `\mathstackstyle` primitive is just a bonus (it complements `\mathstack`).

The styles that the different math components and their sub components start out with are no longer hard coded but can be set at runtime:

| primitive name                           | default           |
|--|-------------------|
| <code>\Umathoverlinevariant</code>       | cramped           |
| <code>\Umathunderlinevariant</code>      | normal            |
| <code>\Umathoverdelimitervariant</code>  | small             |
| <code>\Umathunderdelimitervariant</code> | small             |
| <code>\Umathdelimiterovervariant</code>  | normal            |
| <code>\Umathdelimiterundervariant</code> | normal            |
| <code>\Umathhextensiblevariant</code>    | normal            |
| <code>\Umathvextensiblevariant</code>    | normal            |
| <code>\Umathfractionvariant</code>       | cramped           |
| <code>\Umathradicalvariant</code>        | cramped           |
| <code>\Umathdegreevariant</code>         | doublesuperscript |
| <code>\Umathaccentvariant</code>         | cramped           |
| <code>\Umathtopaccentvariant</code>      | cramped           |
| <code>\Umathbottomaccentvariant</code>   | cramped           |
| <code>\Umathoverlayaccentvariant</code>  | cramped           |
| <code>\Umathnumeratorvariant</code>      | numerator         |
| <code>\Umathdenominatorvariant</code>    | denominator       |
| <code>\Umathsuperscriptvariant</code>    | superscript       |
| <code>\Umathsubscriptvariant</code>      | subscript         |
| <code>\Umathprimevariant</code>          | superscript       |
| <code>\Umathstackvariant</code>          | numerator         |

These defaults remap styles are as follows:

| default   | result              | mapping                     |
|-----------|---------------------|-----------------------------|
| cramped   | cramp the style     | D' D' T' T' S' S' SS' SS'   |
| subscript | smaller and cramped | S' S' S' S' SS' SS' SS' SS' |
| small     | smaller             | S S S S SS SS SS SS         |

|                   |                           |                             |
|-------------------|---------------------------|-----------------------------|
| superscript       | smaller                   | S S S S SS SS SS SS         |
| smaller           | smaller unless already SS | S S' S S' SS SS' SS SS'     |
| numerator         | smaller unless already SS | S S' S S' SS SS' SS SS'     |
| denominator       | smaller, all cramped      | S' S' S' S' SS' SS' SS' SS' |
| doublesuperscript | smaller, keep cramped     | S S' S S' SS SS' SS SS'     |

---

The main reason for opening this up was that it permits experiments and removed hard coded internal values. But as these defaults served well for decades there are no real reasons to change them.

There are a few math commands in  $\text{T}_{\text{E}}\text{X}$  where the style that will be used is not known straight from the start. These commands (`\over`, `\atop`, `\overwithdelims`, `\atopwithdelims`) would therefore normally return wrong values for `\mathstyle`. To fix this,  $\text{LuaT}_{\text{E}}\text{X}$  introduces a special prefix command: `\mathstack`:

```
$\mathstack {a \over b}$
```

The `\mathstack` command will scan the next brace and start a new math group with the correct (numerator) math style. The `\mathstackstyle` primitive relates to this feature.

$\text{LuaT}_{\text{E}}\text{X}$  has four new primitives to set the cramped math styles directly:

```
\crampeddisplaystyle
\crampedtextstyle
\crampedscriptstyle
\crampedscriptscriptstyle
```

These additional commands are not all that valuable on their own, but they come in handy as arguments to the math parameter settings that will be added shortly.

Because internally the eight styles are represented as numbers some of the new primitives that relate to them also work with numbers and often you can use them mixed. The `\tomathstyle` prefix converts a symbolic style into a number so `\number\tomathstyle\crampedscriptstyle` gives 5.

In Eijkhouts “ $\text{T}_{\text{E}}\text{X}$  by Topic” the rules for handling styles in scripts are described as follows:

- In any style superscripts and subscripts are taken from the next smaller style. Exception: in display style they are in script style.
- Subscripts are always in the cramped variant of the style; superscripts are only cramped if the original style was cramped.
- In an `.. \over ..` formula in any style the numerator and denominator are taken from the next smaller style.
- The denominator is always in cramped style; the numerator is only in cramped style if the original style was cramped.
- Formulas under a `\sqrt` or `\overline` are in cramped style.

In  $\text{LuaT}_{\text{E}}\text{X}$  one can set the styles in more detail which means that you sometimes have to set both normal and cramped styles to get the effect you want. (Even) if we force styles in the script using `\scriptstyle` and `\crampedscriptstyle` we get this:

| style         | example         |
|---------------|-----------------|
| default       | $b_{x=x}^{x=x}$ |
| script        | $b_{x=x}^x$     |
| crampedscript | $b_{x=x}^{x=x}$ |

Now we set the following parameters using `\setmathspacing` that accepts two class identifier, a style and a value.

```
\setmathspacing 0 3 \scriptstyle = 30mu
\setmathspacing 0 3 \scriptstyle = 30mu
```

This gives a different result:

| style         | example         |
|---------------|-----------------|
| default       | $b_{x=x}^{x=x}$ |
| script        | $b_{x=x}^x$     |
| crampedscript | $b_{x=x}^{x=x}$ |

But, as this is not what is expected (visually) we should say:

```
\setmathspacing 0 3 \scriptstyle      = 30mu
\setmathspacing 0 3 \scriptstyle      = 30mu
\setmathspacing 0 3 \crampedscriptstyle = 30mu
\setmathspacing 0 3 \crampedscriptstyle = 30mu
```

Now we get:

| style         | example         |
|---------------|-----------------|
| default       | $b_{x=x}^{x=x}$ |
| script        | $b_{x=x}^x$     |
| crampedscript | $b_{x=x}^{x=x}$ |

## 13.8 Math parameters

In Lua $\text{\TeX}$ , the font dimension parameters that  $\text{\TeX}$  used in math typesetting are now accessible via primitive commands. In fact, refactoring of the math engine has resulted in turning some hard codes properties into parameters.

*The next needs checking ...*

| primitive name                 | description   |
|--------------------------------|---|
| <code>\Umathquad</code>        | the width of 18 mu's  |
| <code>\Umathaxis</code>        | height of the vertical center axis of the math formula above the baseline |
| <code>\Umathoperatorsiz</code> | minimum size of large operators in display mode                           |
| <code>\Umathoverbarkern</code> | vertical clearance above the rule   |
| <code>\Umathoverbarrule</code> | the width of the rule   |
| <code>\Umathoverbarvgap</code> | vertical clearance below the rule   |

|  |   |
|--|---|
| <code>\Umathunderbarkern</code>        | vertical clearance below the rule   |
| <code>\Umathunderbarrule</code>        | the width of the rule   |
| <code>\Umathunderbarvgap</code>        | vertical clearance above the rule   |
| <code>\Umathradicalkern</code>         | vertical clearance above the rule   |
| <code>\Umathradicalrule</code>         | the width of the rule   |
| <code>\Umathradicalvgap</code>         | vertical clearance below the rule   |
| <code>\Umathradicaldegreebefore</code> | the forward kern that takes place before placement of the radical degree  |
| <code>\Umathradicaldegreeafter</code>  | the backward kern that takes place after placement of the radical degree  |
| <code>\Umathradicaldegreeraise</code>  | this is the percentage of the total height and depth of the radical sign that the degree is raised by; it is expressed in percents, so 60% is expressed as the integer 60 |
| <code>\Umathstackvgap</code>           | vertical clearance between the two elements in an <code>\atop</code> stack  |
| <code>\Umathstacknumup</code>          | numerator shift upward in <code>\atop</code> stack  |
| <code>\Umathstackdenomdown</code>      | denominator shift downward in <code>\atop</code> stack  |
| <code>\Umathfractionrule</code>        | the width of the rule in a <code>\over</code>   |
| <code>\Umathfractionnumvgap</code>     | vertical clearance between the numerator and the rule   |
| <code>\Umathfractionnumup</code>       | numerator shift upward in <code>\over</code>  |
| <code>\Umathfractiondenomvgap</code>   | vertical clearance between the denominator and the rule   |
| <code>\Umathfractiondenomdown</code>   | denominator shift downward in <code>\over</code>  |
| <code>\Umathfractiondelsize</code>     | minimum delimiter size for <code>\dotswithdelims</code>   |
| <code>\Umathlimitabovevgap</code>      | vertical clearance for limits above operators   |
| <code>\Umathlimitabovebgap</code>      | vertical baseline clearance for limits above operators  |
| <code>\Umathlimitabovekern</code>      | space reserved at the top of the limit  |
| <code>\Umathlimitbelowvgap</code>      | vertical clearance for limits below operators   |
| <code>\Umathlimitbelowbgap</code>      | vertical baseline clearance for limits below operators  |
| <code>\Umathlimitbelowkern</code>      | space reserved at the bottom of the limit   |
| <code>\Umathoverdelimitervgap</code>   | vertical clearance for limits above delimiters  |
| <code>\Umathoverdelimiterbgap</code>   | vertical baseline clearance for limits above delimiters   |
| <code>\Umathunderdelimitervgap</code>  | vertical clearance for limits below delimiters  |
| <code>\Umathunderdelimiterbgap</code>  | vertical baseline clearance for limits below delimiters   |
| <code>\Umathsubshiftdrop</code>        | subscript drop for boxes and subformulas  |
| <code>\Umathsubshiftdown</code>        | subscript drop for characters   |
| <code>\Umathsupshiftdrop</code>        | superscript drop (raise, actually) for boxes and subformulas  |
| <code>\Umathsupshiftup</code>          | superscript raise for characters  |
| <code>\Umathsubsupshiftdown</code>     | subscript drop in the presence of a superscript   |
| <code>\Umathsubtopmax</code>           | the top of standalone subscripts cannot be higher than this above the baseline  |
| <code>\Umathsupbottommin</code>        | the bottom of standalone superscripts cannot be less than this above the baseline   |
| <code>\Umathsupsubbottommax</code>     | the bottom of the superscript of a combined super- and subscript be at least as high as this above the baseline   |
| <code>\Umathsubsupvgap</code>          | vertical clearance between super- and subscript   |
| <code>\Umathspaceafterscript</code>    | additional space added after a super- or subscript  |
| <code>\Umathconnectoroverlapmin</code> | minimum overlap between parts in an extensible recipe   |

In addition to the above official OpenType font parameters we have these (the undefined will get presets, quite likely zero):

| primitive name                                    | description  |
|---|--|
| <code>\Umathconnectoroverlapmin</code>            |  |
| <code>\Umathsubsupshiftdown</code>                |  |
| <code>\Umathfractiondelsize</code>                |  |
| <code>\Umathnolimitsupfactor</code>               | a multiplier for the way limits are shifted up and down        |
| <code>\Umathnolimitsubfactor</code>               | a multiplier for the way limits are shifted up and down        |
| <code>\Umathaccentbasedepth</code>                | the complement of <code>\Umathaccentbaseheight</code>          |
| <code>\Umathflattenedaccentbasedepth</code>       | the complement of <code>\Umathflattenedaccentbaseheight</code> |
| <code>\Umathspacebeforescript</code>              |  |
| <code>\Umathprimeraise</code>                     |  |
| <code>\Umathprimeraisecomposed</code>             |  |
| <code>\Umathprimeshiftup</code>                   | the prime variant of <code>\Umathsupshiftup</code>             |
| <code>\Umathprimespaceafter</code>                | the prescript variant of <code>\Umathspaceafterscript</code>   |
| <code>\Umathprimeshiftedrop</code>                | the prime variant of <code>\Umathsupshiftdrop</code>           |
| <code>\Umathskeweddelimitertolerance</code>       |  |
| <code>\Umathaccenttopshiftup</code>               | the amount that a top accent is shifted up                     |
| <code>\Umathaccentbottomshiftdown</code>          | the amount that a bottom accent is shifted down                |
| <code>\Umathaccenttopovershoot</code>             |  |
| <code>\Umathaccentbottomovershoot</code>          |  |
| <code>\Umathaccentsuperscriptdrop</code>          |  |
| <code>\Umathaccentsuperscriptpercent</code>       |  |
| <code>\Umathaccentextendmargin</code>             | margins added to automatically extended accents                |
| <code>\Umathflattenedaccenttopshiftup</code>      | the amount that a wide top accent is shifted up                |
| <code>\Umathflattenedaccentbottomshiftdown</code> | the amount that a wide bottom accent is shifted down           |
| <code>\Umathdelimiterpercent</code>               |  |
| <code>\Umathdelimitershortfall</code>             |  |
| <code>\Umathradicalextensiblebefore</code>        |  |
| <code>\Umathradicalextensibleafter</code>         |  |

These relate to the font parameters and in ConT<sub>E</sub>Xt we assign some different defaults and tweak them in the goodie files:

| font parameter                    | primitive name                              | default   |
|-----------------------------------|---|-----------|
| MinConnectorOverlap               | <code>\Umathconnectoroverlapmin</code>      | 0         |
| SubscriptShiftDownWithSuperscript | <code>\Umathsubsupshiftdown</code>          | inherited |
| FractionDelimiterSize             | <code>\Umathfractiondelsize</code>          | undefined |
| FractionDelimiterDisplayStyleSize | <code>\Umathfractiondelsize</code>          | undefined |
| NoLimitSubFactor                  | <code>\Umathnolimitsubfactor</code>         | 0         |
| NoLimitSupFactor                  | <code>\Umathnolimitsupfactor</code>         | 0         |
| AccentBaseDepth                   | <code>\Umathaccentbasedepth</code>          | reserved  |
| FlattenedAccentBaseDepth          | <code>\Umathflattenedaccentbasedepth</code> | reserved  |
| SpaceBeforeScript                 | <code>\Umathspacebeforescript</code>        | 0         |
| PrimeRaisePercent                 | <code>\Umathprimeraise</code>               | 0         |
| PrimeRaiseComposedPercent         | <code>\Umathprimeraisecomposed</code>       | 0         |
| PrimeShiftUp                      | <code>\Umathprimeshiftup</code>             | 0         |
| PrimeShiftUpCramped               | <code>\Umathprimeshiftup</code>             | 0         |
| PrimeSpaceAfter                   | <code>\Umathprimespaceafter</code>          | 0         |
| PrimeBaselineDropMax              | <code>\Umathprimeshiftedrop</code>          | 0         |

|                                |   |           |
|--------------------------------|---|-----------|
| SkewedDelimiterTolerance       | <code>\Umathskewddelimitertolerance</code>        | 0         |
| AccentTopShiftUp               | <code>\Umathaccenttopshiftup</code>               | undefined |
| AccentBottomShiftDown          | <code>\Umathaccentbottomshiftdown</code>          | undefined |
| AccentTopOvershoot             | <code>\Umathaccenttopovershoot</code>             | 0         |
| AccentBottomOvershoot          | <code>\Umathaccentbottomovershoot</code>          | 0         |
| AccentSuperscriptDrop          | <code>\Umathaccentsuperscriptdrop</code>          | 0         |
| AccentSuperscriptPercent       | <code>\Umathaccentsuperscriptpercent</code>       | 0         |
| AccentExtendMargin             | <code>\Umathaccentextendmargin</code>             | 0         |
| FlattenedAccentTopShiftUp      | <code>\Umathflattenedaccenttopshiftup</code>      | undefined |
| FlattenedAccentBottomShiftDown | <code>\Umathflattenedaccentbottomshiftdown</code> | undefined |
| DelimiterPercent               | <code>\Umathdelimiterpercent</code>               | 0         |
| DelimiterShortfall             | <code>\Umathdelimitershortfall</code>             | 0         |

These parameters not only provide a bit more control over rendering, they also can be used in compensating issues in font, because no font is perfect. Some are the side effects of experiments and they have CamelCase companions in the MathConstants table. For historical reasons the names are a bit inconsistent as some originate in T<sub>E</sub>X so we prefer to keep those names. Not many users will mess around with these font parameters anyway.<sup>23</sup>

Each of the parameters in this section can be set by a command like this:

`\Umathquad\displaystyle=1em`

they obey grouping, and you can use `\the\Umathquad\displaystyle` if needed.

There are quite some parameters that can be set and there are eight styles, which means a lot of keying in. For that reason it is possible to set parameters groupwise:

| primitive name                      | D | D' | T | T' | S | S' | SS | SS' |
|-------------------------------------|---|----|---|----|---|----|----|-----|
| <code>\alldisplaystyles</code>      | + | +  |   |    |   |    |    |     |
| <code>\alltextstyles</code>         |   |    | + | +  |   |    |    |     |
| <code>\allscriptstyles</code>       |   |    |   |    | + | +  |    |     |
| <code>\allscriptscriptstyles</code> |   |    |   |    |   |    | +  | +   |
| <code>\allmathstyles</code>         | + | +  | + | +  | + | +  | +  | +   |
| <code>\allmainstyles</code>         |   |    |   |    |   |    |    |     |
| <code>\allsplitstyles</code>        | + | +  | + | +  | - | -  | -  | -   |
| <code>\allunsplitstyles</code>      |   |    |   |    | + | +  | +  | +   |
| <code>\alluncrampedstyles</code>    | + |    | + |    | + |    | +  |     |
| <code>\allcrampedstyles</code>      |   | +  |   | +  |   | +  |    | +   |

These groups are especially handy when you set up inter atom spacing, pre- and post atom penalties and atom rules.

We already introduced the font specific math parameters but we tell a bit more about them and how they relate to the original T<sub>E</sub>X font dimensions.

While it is nice to have these math parameters available for tweaking, it would be tedious to have to set each of them by hand. For this reason, LuaT<sub>E</sub>X initializes a bunch of these parameters whenever you assign a font identifier to a math family based on either the traditional math font dimensions in

<sup>23</sup> I wonder if some names should change, so that decision is pending.

the font (for assignments to math family 2 and 3 using tfm-based fonts like cmsy and cmex), or based on the named values in a potential MathConstants table when the font is loaded via Lua. If there is a MathConstants table, this takes precedence over font dimensions, and in that case no attention is paid to which family is being assigned to: the MathConstants tables in the last assigned family sets all parameters.

In the table below, the one-letter style abbreviations and symbolic tfm font dimension names match those used in the T<sub>E</sub>Xbook. Assignments to `\textfont` set the values for the cramped and uncramped display and text styles, `\scriptfont` sets the script styles, and `\scriptscriptfont` sets the scriptscript styles, so we have eight parameters for three font sizes. In the tfm case, assignments only happen in family 2 and family 3 (and of course only for the parameters for which there are font dimensions).

Besides the parameters below, LuaT<sub>E</sub>X also looks at the ‘space’ font dimension parameter. For math fonts, this should be set to zero.

| variable / style   | tfm / opentype  |
|--|---|
| <code>\Umathaxis</code>  | axis_height<br>AxisHeight   |
| <code>\Umathaccentbaseheight</code>                                      | xheight<br>AccentBaseHeight                                       |
| <code>\Umathflattenedaccentbaseheight</code>                             | xheight<br>FlattenedAccentBaseHeight                              |
| <sup>6</sup> <code>\Umathoperatorsiz</code><br>D, D'                     | —<br>DisplayOperatorMinHeight                                     |
| <sup>9</sup> <code>\Umathfractiondelsize</code><br>D, D'                 | delim1<br>FractionDelimiterDisplayStyleSize                       |
| <sup>9</sup> <code>\Umathfractiondelsize</code><br>T, T', S, S', SS, SS' | delim2<br>FractionDelimiterSize                                   |
| <code>\Umathfractiondenomdown</code><br>D, D'                            | denom1<br>FractionDenominatorDisplayStyleShiftDown                |
| <code>\Umathfractiondenomdown</code><br>T, T', S, S', SS, SS'            | denom2<br>FractionDenominatorShiftDown                            |
| <code>\Umathfractiondenomvgap</code><br>D, D'                            | 3*default_rule_thickness<br>FractionDenominatorDisplayStyleGapMin |
| <code>\Umathfractiondenomvgap</code><br>T, T', S, S', SS, SS'            | default_rule_thickness<br>FractionDenominatorGapMin               |
| <code>\Umathfractionnumup</code><br>D, D'                                | num1<br>FractionNumeratorDisplayStyleShiftUp                      |
| <code>\Umathfractionnumup</code><br>T, T', S, S', SS, SS'                | num2<br>FractionNumeratorShiftUp                                  |

|   |   |
|---|---|
| <b>\Umathfractionnumvgap</b><br>D, D'                 | 3*default_rule_thickness<br>FractionNumeratorDisplayStyleGapMin |
| <b>\Umathfractionnumvgap</b><br>T, T', S, S', SS, SS' | default_rule_thickness<br>FractionNumeratorGapMin               |
| <b>\Umathfractionrule</b>                             | default_rule_thickness<br>FractionRuleThickness                 |
| <b>\Umathskewedfractionhgap</b>                       | math_quad/2<br>SkewedFractionHorizontalGap                      |
| <b>\Umathskewedfractionvgap</b>                       | math_x_height<br>SkewedFractionVerticalGap                      |
| <b>\Umathlimitabovebgap</b>                           | big_op_spacing3<br>UpperLimitBaselineRiseMin                    |
| <sup>1</sup> <b>\Umathlimitabovekern</b>              | big_op_spacing5<br>0  |
| <b>\Umathlimitabovevgap</b>                           | big_op_spacing1<br>UpperLimitGapMin                             |
| <b>\Umathlimitbelowbgap</b>                           | big_op_spacing4<br>LowerLimitBaselineDropMin                    |
| <sup>1</sup> <b>\Umathlimitbelowkern</b>              | big_op_spacing5<br>0  |
| <b>\Umathlimitbelowvgap</b>                           | big_op_spacing2<br>LowerLimitGapMin                             |
| <b>\Umathoverdelimitervgap</b>                        | big_op_spacing1<br>StretchStackGapBelowMin                      |
| <b>\Umathoverdelimiterbgap</b>                        | big_op_spacing3<br>StretchStackTopShiftUp                       |
| <b>\Umathunderdelimitervgap</b>                       | big_op_spacing2<br>StretchStackGapAboveMin                      |
| <b>\Umathunderdelimiterbgap</b>                       | big_op_spacing4<br>StretchStackBottomShiftDown                  |
| <b>\Umathoverbarkern</b>                              | default_rule_thickness<br>OverbarExtraAscender                  |
| <b>\Umathoverbarrule</b>                              | default_rule_thickness<br>OverbarRuleThickness                  |
| <b>\Umathoverbarvgap</b>                              | 3*default_rule_thickness<br>OverbarVerticalGap                  |
| <sup>1</sup> <b>\Umathquad</b>                        | math_quad   |

|  |   |
|--|---|
|  | <code>&lt;font_size(f)&gt;</code>   |
| <code>\Umathradicalkern</code>                                       | default_rule_thickness<br>RadicalExtraAscender                                |
| <sup>2</sup> <code>\Umathradicalrule</code>                          | <not set><br>RadicalRuleThickness   |
| <sup>3</sup> <code>\Umathradicalvgap</code><br>D, D'                 | default_rule_thickness+abs(math_x_height)/4<br>RadicalDisplayStyleVerticalGap |
| <sup>3</sup> <code>\Umathradicalvgap</code><br>T, T', S, S', SS, SS' | default_rule_thickness+abs(default_rule_thickness)/4<br>RadicalVerticalGap    |
| <sup>2</sup> <code>\Umathradicaldegreebefore</code>                  | <not set><br>RadicalKernBeforeDegree  |
| <sup>2</sup> <code>\Umathradicaldegreeafter</code>                   | <not set><br>RadicalKernAfterDegree   |
| <sup>2,7</sup> <code>\Umathradicaldegreeraise</code>                 | <not set><br>RadicalDegreeBottomRaisePercent                                  |
| <sup>4</sup> <code>\Umathspaceafterscript</code>                     | script_space<br>SpaceAfterScript  |
| <code>\Umathstackdenomdown</code><br>D, D'                           | denom1<br>StackBottomDisplayStyleShiftDown                                    |
| <code>\Umathstackdenomdown</code><br>T, T', S, S', SS, SS'           | denom2<br>StackBottomShiftDown  |
| <code>\Umathstacknumup</code><br>D, D'                               | num1<br>StackTopDisplayStyleShiftUp   |
| <code>\Umathstacknumup</code><br>T, T', S, S', SS, SS'               | num3<br>StackTopShiftUp   |
| <code>\Umathstackvgap</code><br>D, D'                                | 7*default_rule_thickness<br>StackDisplayStyleGapMin                           |
| <code>\Umathstackvgap</code><br>T, T', S, S', SS, SS'                | 3*default_rule_thickness<br>StackGapMin                                       |
| <code>\Umathsubshiftdown</code>                                      | sub1<br>SubscriptShiftDown  |
| <code>\Umathsubshiftdrop</code>                                      | sub_drop<br>SubscriptBaselineDropMin  |
| <sup>8</sup> <code>\Umathsubsupshiftdown</code>                      | —<br>SubscriptShiftDownWithSuperscript  |
| <code>\Umathsubtopmax</code>   | abs(math_x_height*4)/5  |

|   |   |
|---|---|
|   | SubscriptTopMax   |
| <b>\Umathsubsupvgap</b>                       | 4*default_rule_thickness<br>SubSuperscriptGapMin            |
| <b>\Umathsupbottommin</b>                     | abs(math_x_height/4)<br>SuperscriptBottomMin                |
| <b>\Umathsupshiftdrop</b>                     | sup_drop<br>SuperscriptBaselineDropMax                      |
| <b>\Umathsupshiftup</b><br>D                  | sup1<br>SuperscriptShiftUp                                  |
| <b>\Umathsupshiftup</b><br>T, S, SS,          | sup2<br>SuperscriptShiftUp                                  |
| <b>\Umathsupshiftup</b><br>D', T', S', SS'    | sup3<br>SuperscriptShiftUpCramped                           |
| <b>\Umathsupsubbottommax</b>                  | abs(math_x_height*4)/5<br>SuperscriptBottomMaxWithSubscript |
| <b>\Umathunderbarkern</b>                     | default_rule_thickness<br>UnderbarExtraDescender            |
| <b>\Umathunderbarrule</b>                     | default_rule_thickness<br>UnderbarRuleThickness             |
| <b>\Umathunderbarvgap</b>                     | 3*default_rule_thickness<br>UnderbarVerticalGap             |
| <sup>5</sup> <b>\Umathconnectoroverlapmin</b> | 0<br>MinConnectorOverlap                                    |

A few notes:

1. OpenType fonts set **\Umathlimitabovekern** and **\Umathlimitbelowkern** to zero and set **\Umathquad** to the font size of the used font, because these are not supported in the MATH table.
2. Traditional tfm fonts do not set **\Umathradicalrule** because T<sub>E</sub>X82 uses the height of the radical instead. When this parameter is indeed not set when LuaT<sub>E</sub>X has to typeset a radical, a backward compatibility mode will kick in that assumes that an oldstyle T<sub>E</sub>X font is used. Also, they do not set **\Umathradicaldegreebefore**, **\Umathradicaldegreeafter**, and **\Umathradicaldegreeraise**. These are then automatically initialized to 5/18quad, -10/18quad, and 60.
3. If tfm fonts are used, then the **\Umathradicalvgap** is not set until the first time LuaT<sub>E</sub>X has to typeset a formula because this needs parameters from both family 2 and family 3. This provides a partial backward compatibility with T<sub>E</sub>X82, but that compatibility is only partial: once the **\Umathradicalvgap** is set, it will not be recalculated any more.
4. When tfm fonts are used a similar situation arises with respect to **\Umathspaceafterscript**: it is not set until the first time LuaT<sub>E</sub>X has to typeset a formula. This provides some backward compatibility with T<sub>E</sub>X82. But once the **\Umathspaceafterscript** is set, **\scriptspace** will never be looked at again.

5. Traditional tfm fonts set `\Umathconnectoroverlapmin` to zero because T<sub>E</sub>X82 always stacks extensibles without any overlap.
6. The `\Umathoperatorsize` is only used in `\displaystyle`, and is only set in OpenType fonts. In tfm font mode, it is artificially set to one scaled point more than the initial attempt's size, so that always the 'first next' will be tried, just like in T<sub>E</sub>X82.
7. The `\Umathradicaldegreeraise` is a special case because it is the only parameter that is expressed in a percentage instead of a number of scaled points.
8. `SubscriptShiftDownWithSuperscript` does not actually exist in the 'standard' OpenType math font Cambria, but it is useful enough to be added.
9. `FractionDelimiterDisplayStyleSize` and `FractionDelimiterSize` do not actually exist in the 'standard' OpenType math font Cambria, but were useful enough to be added.

As this mostly refers to LuaT<sub>E</sub>X there is more to tell about how LuaMetaT<sub>E</sub>X deals with it. However, it is enough to know that much more behavior is configurable.

You can let the engine ignore a parameter with `\setmathignore`, like:

```
\setmathignore \Umathspacebeforescript 1
\setmathignore \Umathspaceafterscript 1
```

Be aware of the fact that a global setting can get unnoticed by users because there is no warning that some parameter is ignored.

There are a couple of parameters that don't relate to the font but are more generally influencing the appearances. Some were added for experimenting.

*This is not complete*

| primitive                           | meaning |
|-------------------------------------|---------|
| <code>\Umathextrasubpreshift</code> |         |
| <code>\Umathextrasubprespace</code> |         |
| <code>\Umathextrasubshift</code>    |         |
| <code>\Umathextrasubspace</code>    |         |
| <code>\Umathextrasuppreshift</code> |         |
| <code>\Umathextrasupprespace</code> |         |
| <code>\Umathextrasupshift</code>    |         |
| <code>\Umathextrasupspace</code>    |         |
| <code>\Umathprimeshift</code>       |         |
| <code>\Umathprimeshift</code>       |         |

## 13.9 Math spacing

Besides the parameters mentioned in the previous sections, there are also primitives to control the math spacing table (as explained in Chapter 18 of the T<sub>E</sub>Xbook). This happens per class pair. Because we have many possible classes, we no longer have the many primitives that LuaT<sub>E</sub>X has but you can define then using the generic `\setmathspacing` primitive:

```
\def\Umathordordspacing {\setmathspacing 0 0 }
```

```
\def\Umathordordopenspacing {\setmathspacing 0 4 }
```

These parameters are (normally) of type `\muskip`, so setting a parameter can be done like this:

```
\setmathspacing 1 0 \displaystyle=4mu plus 2mu % op ord Umathopordspacing
```

The atom pairs known by the engine are all initialized by `initex` to the values mentioned in the table in Chapter 18 of the `TEXbook`.

For ease of use as well as for backward compatibility, `\thinmuskip`, `\medmuskip` and `\thickmuskip` are treated specially. In their case a pointer to the corresponding internal parameter is saved, not the actual `\muskip` value. This means that any later changes to one of these three parameters will be taken into account. As a bonus we also introduced the `\tinymuskip` and `\pettymuskip` primitives, just because we consider these fundamental, but they are not assigned internally to atom spacing combinations.

In `LuaMetaTEX` we go a bit further. Any named dimension, glue and mu glue register as well as the constants with these properties can be bound to a pair by prefixing `\setmathspacing` by `\inherited`.

Careful readers will realize that there are also primitives for the items marked \* in the `TEXbook`. These will actually be used because we pose no restrictions. However, you can enforce the remapping rules to conform to the rules of `TEX` (or yourself).

Every class has a set of spacing parameters and the more classes you define the more pairwise spacing you need to define. However, you can default to an existing class. By default all spacing is zero and you can get rid of the defaults inherited from good old `TEX` with `\resetmathspacing`. You can alias class spacing to an exiting class with `\letmathspacing`:

```
\letmathspacing class displayclass textclass scriptclass scriptscriptclass
```

Instead you can copy spacing with `\copymathspacing`:

```
\copymathspacing class parentclass
```

Specific paring happens with `\setmathspacing`:

```
\setmathspacing leftclass rightclass style value
```

Unless we have a frozen parameter, the prefix `\inherited` makes it possible to have a more dynamic relationship: the used value resolves to the current value of the given register. Possible values are the usual mu skip register, a regular skip or dimension register, or just some mu skip value.

A similar set of primitives deals with rules. These remap pairs onto other pairs, so `\setmathatomrule` looks like:

```
\setmathatomrule oldleftclass oldrightclass newleftclass newrightclass
```

The `\letmathatomrule` and `\copymathatomrule` primitives take two classes where the second is the parent.

The `\setmathprepenalty` and `\setmathpostpenalty` primitives take a class and penalty (integer) value. These are injected before and after atoms with the given class where a penalty of 10000 is a signal to ignore it.

The engine control options for a class can be set with `\setmathoptions`. The possible options are discussed elsewhere. This primitive takes a class number and an integer (bitset). For all these setters the ConTeXt math setup gives examples.

Math is processed in two passes. The first pass is needed to intercept for instance `\over`, one of the few TeX commands that actually has a preceding argument. There are often lots of curly braces used in math and these can result in a nested run of the math sub engine. However, you need to be aware of the fact that some properties are kind of global to a formula and the last setting (for instance a family switch) wins. This also means that a change (or again, the last one) in math parameters affects the whole formula. In LuaMetaTeX we have changed this model a bit. One can argue that this introduces an incompatibility but it's hard to imagine a reason for setting the parameters at the end of a formula run and assume that they also influence what goes in front.

```
$
                                x \subscript {-}
\frozen\Umathsubshiftdown\textstyle 0pt x \subscript {0}
{\frozen\Umathsubshiftdown\textstyle 5pt x \subscript {5}}
                                x \subscript {0}
{\frozen\Umathsubshiftdown\textstyle 15pt x \subscript {15}}
                                x \subscript {0}
{\frozen\Umathsubshiftdown\textstyle 20pt x \subscript {20}}
                                x \subscript {0}
\frozen\Umathsubshiftdown\textstyle 10pt x \subscript {10}
                                x \subscript {0}
$
```

The `\frozen` prefix does the magic: it injects information in the math list about the set parameter.

In LuaTeX 1.10+ the last setting, the 10pt drop wins, but in LuaMetaTeX you will see each local setting taking effect. The implementation uses a new node type, parameters nodes, so you might encounter these in an unprocessed math list. The result looks as follows:

```
x x0x5x0x x x x x x
-      15 0 20 0      10 0
```

The `\mathatom` primitive is the generic one and it accepts a couple of keywords:

*to be checked*

| keyword    | argument | meaning  |
|------------|----------|--|
| attr       | int int  | attributes to be applied to this atom            |
| leftclass  | class    | the left edge class that determines spacing etc  |
| rightclass | class    | the right edge class that determines spacing etc |
| class      | class    | the general class                                |
| unpack     |          | unpack this atom in inline math                  |
| source     | int      | a symbolic index of the resulting box            |
| textfont   |          | use the current text font                        |
| mathfont   |          | use the current math font                        |
| limits     |          | put scripts on top and below                     |
| nolimits   |          | force scripts to be postscripts                  |
| nooverflow |          | keep (extensible) within target dimensions       |

|         |     |                                       |
|---------|-----|---------------------------------------|
| options | int | bitset with options                   |
| void    |     | discard content and ignore dimensions |
| phantom |     | discard content but retain dimensions |

---

To what extent the options kick in depends on the class as well where and how the atom is used.

The original  $\text{T}_{\text{E}}\text{X}$  engines has three atom modifiers: `\displaylimits`, `\limits`, and `\nolimits`. These look back to the last atom and set a limit related signal. Just to be consistent we have some more of that: `\Umathadapttoleft`, `\Umathadapttoright`, `\Umathuseaxis`, `\Umathnoaxis`, `\Umathphantom`, `\Umathvoid`, `\Umathsource`, `\Umathopenupheight`, `\Umathopenupdepth`, `\Umathlimits`, `\Umathnolimits`. The last two are equivalent to the lowercase ones with the similar names. All these modifiers are cheap primitives and one can wonder if they are needed but that also now also applies to the original three. We could stick to one modifier that takes an integer but let's not diverge too much from the original concept.

The `\nonscript` primitive injects a glue node that signals that the next glue is to be ignored when we are in script or scriptscript mode. The `\noatomruling` does the same but this time the signal is that no inter-atom rules need to be applied.

## 13.10 Fonts

When we started with  $\text{LuaT}_{\text{E}}\text{X}$  there was only Cambria as OpenType math font. However, as soon as we could load a wide font, and basic math handling was adapted to handle a fonts passed via Lua, in  $\text{ConT}_{\text{E}}\text{Xt}$  we switched to OpenType math exclusively. This was possible because at the same time virtual fonts were integrated in the engine. Because the way  $\text{T}_{\text{E}}\text{X}$  approaches math differs from OpenType we had code paths that could handle both and were somewhat complex. Later these code paths were split more visible and detailed control over specific features was introduced. The reason for this came from the fact that the Latin Modern Math as well as additional fonts were a mix of OpenType and traditional (metric wise). Inconsistencies were handled by  $\text{ConT}_{\text{E}}\text{Xt}$  when loading and passing fonts and runtime patching was our way out. There is also some juggling of math lists in Lua involved.

In  $\text{LuaMetaT}_{\text{E}}\text{X}$  much more control was added alongside many new features in rendering math. Although by making decisions with respect to fonts in the end we could potentially use a much simpler code base. However we keep what we have because we need to write articles, manuals, presentations etc. that show the differences. We settled on the fact that fonts are what they are and won't change. Font specific tweaks are dealt with in a math font goodie file: most tweaks are generic and applied to all fonts, some are optional, and many can be tuned by parameters. In the end one can argue that we render math a bit different due to different font and character properties; for instance we got rid of italic correction and often deal with kerning, variants and extensibles a bit different.

A consequence of this is that we will not describe in detail what happens in the math engine, first of all because we don't expect other macro packages to follow  $\text{ConT}_{\text{E}}\text{Xt}$  in the way it deals with rendering math and the  $\text{LuaT}_{\text{E}}\text{X}$  kind of hybrid approach is likely good enough because after all there was never demand for more advanced math rendering nor attempts to extend the engines in that area. This is why  $\text{LuaMetaT}_{\text{E}}\text{X}$  tries to be  $\text{LuaT}_{\text{E}}\text{X}$  compatible when it comes to the basics required by potential other usage than  $\text{ConT}_{\text{E}}\text{Xt}$ . However, we might eventually drop some eight bit font related features, simply because one can pass them wrapped in a Unicode and OpenType math disguise. This is to be decided.

The process of upgrading math is described in manuals, articles and presentations by the authors. There one can find a discussion about decisions made.

## 13.11 Scripts

The LuaMetaTeX engine has native support for prescripts and primes. Here we dive a bit into the former. We start with a regular sub and superscript example:

```
\im { F _ {a} ^ {b} }
```

$$F_a^b$$

Depending on how the font is set up, a subscript might get a (negative) kern. Kerning at the top left of the nucleus is ignored, because one never sees it in for instance chemistry:

```
\im { F _ {a} ^ {b} ___ {c} ^^^ {d} }
```

$$\begin{matrix} d \\ c \end{matrix} F_a^b$$

There can be multiple pre- and postscripts. In traditional T<sub>E</sub>X one sometimes has to inject fake nuclei but in LuaMetaT<sub>E</sub>X this is done automatically. These are called continuation atoms.

```
\im { F
  _ {a} ^ {b}
  _ {a} ^ {b}
} \quad
\im { F
  _ {a} ^ {b} ___ {c} ^^^ {d}
  _ {a} ^ {b} ___ {c} ^^^ {d}
}
```

$$F_a^{bb} \quad \begin{matrix} d \\ c \end{matrix} \begin{matrix} d \\ c \end{matrix} F_a^{bb}$$

You will notice that the subscript no longer aligns, a feature that deals with rendering tensors. these features are controlled by the (four byte) `\mathtwoscriptmode` parameter. In ConT<sub>E</sub>Xt this one is set up as follows:

```
\mathtwoscriptmode
"\tohexadecimal\numexpr
  \inheritclassdoublescriptmodecode
+ \discardshapekerndoublescriptmodecode
+ \realignscriptsdoublescriptmodecode
+ \reorderprescriptsdoublescriptmodecode
\relax
\tohexadecimal\mathcontinuationcode % 2 bytes
\tohexadecimal\mathcontinuationcode % 2 bytes
\tohexadecimal\mathcontinuationcode % 2 bytes
```

The first byte set the options, the second the subtype of the continuation node and the last two set the left and right class values. In ConT<sub>E</sub>Xt we have a dedicated continuation class (0x2C). So, current value of this parameter is 0xF2C2C2C, but we can do this:

`\advance\mathtwobscriptmode`

`-\tohexadecimal\discardshapekerndoublescriptmodecode 000000`

and get:

$$F^{bb}_{aa} \quad ddF^{bb}_{ccaa}$$

```
\im { F
  _ {a} ^ {b}
  _ _ {c}
  _ _ {c}
}
```

$$ccF^b_a$$

The next set of examples demonstrates that the `\noscript` injects a bogus atom that breaks the alignment chain.

```
\im { F ^ {a}
  _ _ {a} _ _ {a} _ _ {a}
} \quad
\im { F ^ {a}
  \noscript _ _ {a} _ _ {a} _ _ {a}
} \quad
\im { F ^ {a}
  _ _ {a} \noscript _ _ {a} _ _ {a}
} \quad
\im { F ^ {a}
  _ _ {a} _ _ {a} \noscript _ _ {a} _ _ {a}
}
```

$$aaaF^a \quad aaaaF^a \quad aaaaF^a \quad aaaaaF^a$$

```
\im { F ^ {a} _ {a}
  _ _ {a} _ _ {a} _ _ {a}
} \quad
\im { F ^ {a} _ {a}
  \noscript _ _ {a} _ _ {a} _ _ {a}
} \quad
\im { F ^ {a} _ {a}
  _ _ {a} \noscript _ _ {a} _ _ {a}
} \quad
\im { F ^ {a} _ {a}
  _ _ {a} _ _ {a} \noscript _ _ {a} _ _ {a}
}
```

$$aaaF^a_a \quad aaaaF^a_a \quad aaaaF^a_a \quad aaaaaF^a_a$$

A more useful application of this is the following:

```
\im {F
  \_ {a} \noscript
  \^ {b} \noscript
  \^ {c} \noscript
  \_ {d}
}
```

$$F_a^{bc}d$$







# 14 PDF

## 14.1 Introduction

There is no backend, not even a dvi one. In ConT<sub>E</sub>Xt the main backend is a pdf backend and it is written in Lua. The pdf format makes it possible to embed jpeg and png encoded images as well as pdf images. All these have to be dealt with in Lua. Although we can parse pdf files with Lua, the engine has a dedicated pdf library on board written by Paweł Jackowski.

A pdf file is basically a tree of objects and one descends into the tree via dictionaries (key/value) and arrays (index/value). There are a few topmost dictionaries that start at the document root and those are accessed more directly.

Although everything in pdf is basically an object we have to wrap a few in so called userdata Lua objects.

| PDF        | Lua          |
|------------|--------------|
| null       | <t:nil>      |
| boolean    | <t:boolean>  |
| integer    | <t:integer>  |
| float      | <t:number>   |
| name       | <t:string>   |
| string     | <t:string>   |
| array      | <t:userdata> |
| dictionary | <t:userdata> |
| stream     | <t:userdata> |
| reference  | <t:userdata> |

The interface is rather limited to creating an instance and getting objects and values. Aspects like compression and encryption are mostly dealt with automatically. In ConT<sub>E</sub>Xt users use an interface layer around these, if they use this kind of low level code at all as it assumes familiarity with how pdf is constructed.

## 14.2 Lua interfaces

### 14.2.1 Opening and closing

There are two ways to open a pdf file:

```
function pdf.open ( <t:string> filename )
    return <t:pdf> -- pdf file
end

function pdf.openfile( <t:file> filehandle )
    return <t:pdf> -- pdf file
end
```

Instead of from file, we can read from a string:

```
function pdfc.new ( <t:string> somestring, <t:integer> somelength )
    return <t:pdf> -- pdfcfile
end
```

Closing the instance is done with:

```
function pdfc.close ( <t:pdf> pdfcfile )
    -- no return values
end
```

When we used pdfc.open the library manages the file and closes it when done. You can check if a document opened as expected by calling:

```
function pdfc.getstatus ( <t:pdf> pdfcfile )
    return <t:integer> -- status
end
```

A table of possible return codes can be queried with:

```
function pdfc.getstatusvalues ( )
    return <t:table> -- values
end
```

Currently we have these:

```
-2  is protected
-1  failed to open
0   not encrypted
1   is decrypted
```

An encrypted document can be decrypted by the next command where instead of either password you can give nil and hope for the best:

```
function pdfc.unencrypt (
    <t:pdf>    pdfcfile,
    <t:string> userpassword,
    <t:string> ownerpassword
)
    return <t:integer> -- status
end
```

### 14.2.2 Getting basic information

A successfully opened document can provide some information:

```
function pdfc.getsize( <t:pdf> pdfcfile )
    return <t:integer> -- nofbytes
end

function pdfc.getversion( <t:pdf> pdfcfile )
    return
        <t:integer>, -- major
```

```

        <t:integer> -- minor
end

function pdf.getnofobjects ( <t:pdf> pdffile )
    return <t:integer> -- nofobjects
end

function pdf.getnofpages ( <t:pdf> pdffile )
    return <t:integer> -- nofpages
end

function pdf.memoryusage ( <t:pdf> pdffile )
    return
        <t:integer>, -- bytes
        <t:integer> -- waste
end

```

### 14.2.3 The main structure

For accessing the document structure you start with the so called catalog, a dictionary:

```

function pdf.getcatalog( <t:pdf> pdffile )
    return <t:userdata> -- dictionary
end

```

The other two root dictionaries are accessed with:

```

function pdf.gettrailer ( <t:pdf> pdffile )
    return <t:userdata> -- dictionary
end

```

```

function pdf.getinfo ( <t:pdf> pdffile )
    return <t:userdata> -- dictionary
end

```

### 14.2.4 Getting content

A specific page can conveniently be reached with the next command, which returns a dictionary.

```

function pdf.getpage ( <t:pdf> pdffile, <t:integer> pagenumber )
    return <t:userdata> -- dictionary
end

```

Another convenience command gives you the (bounding) box of a (normally page) which can be inherited from the document itself. An example of a valid box name is MediaBox.

```

function pdf.getbox ( <t:pdf> pdffile, <t:string> boxname )
    return <t:table> -- boundingbox
end

```

### 14.2.5 Getters

Common values in dictionaries and arrays are strings, integers, floats, booleans and names (which are also strings) and these are also normal Lua objects. In some cases a value is a userdata object and you can use this helper to get some more information:

```
function pdfc.type ( <t:whatever> value )
    return type -- string
end
```

Strings are special because internally they are delimited by parenthesis (often pdfdoc encoding) or angle brackets (hexadecimal or 16 bit Unicode).

```
function pdfc.getstring (
    <t:userdata> object,
    <t:string>    key | <t:integer> index
)
    return
        <t:string> -- decoded value
end
```

When you ask for more you get more:

```
function pdfc.getstring (
    <t:userdata> object,
    <t:string>    key | <t:integer> index,
    <t:boolean>  more
)
    return
        <t:string>, -- original
        <t:boolean> -- hexencoded
end
```

Basic types are fetched with:

```
function pdfc.getinteger ( <t:userdata>, <t:string> key | <t:integer> index )
    return <t:integer> -- value
end
```

```
function pdfc.getnumber ( <t:userdata>, <t:string> key | <t:integer> index )
    return <t:number> -- value
end
```

```
function pdfc.getboolean ( <t:userdata>, <t:string> key | <t:integer> index )
    return <t:boolean> -- value
end
```

A name is (in the pdf file) a string prefixed by a slash, like << /Type /Foo >>, for instance keys in a dictionary or keywords in an array or constant values.

```
function pdfc.getname ( <t:userdata>, <t:string> key | <t:integer> index )
    return <t:string> -- value
end
```

Normally you will use an index in an array and key in a dictionary but dictionaries also accept an index. The size of an array or dictionary is available with the usual `#` operator.

```
function pdfe.getdictionary ( <t:userdata>, <t:string> key | <t:integer> index )
    return <t:userdata> -- dictionary
end

function pdfe.getarray ( <t:userdata>, <t:string> key | <t:integer> index )
    return <t:userdata> -- array
end

function pdfe.getstream ( <t:userdata>, <t:string> key | <t:integer> index )
    return
        <t:userdata> -- stream
        <t:userdata> -- dictionary
end
```

These commands return dictionaries, arrays and streams, which are dictionaries with a blob of data attached.

Before we come to an alternative access mode, we mention that the objects provide access in a different way too, for instance this is valid:

```
print(pdf.open("foo.pdf").Catalog.Type)
```

At the topmost level there are Catalog, Info, Trailer and Pages, so this is also okay:

```
print(pdf.open("foo.pdf").Pages[1])
```

## 14.2.6 Streams

Streams are sort of special. When your index or key hits a stream you get back a stream object and dictionary object. The dictionary you can access in the usual way and for the stream there are the following methods:

```
function pdfe.openstream ( <t:userdata> stream, <t:boolean> decode)
    return <t:boolean> okay
end

function pdfe.closestream ( <t:userdata> stream )
    -- no return values
end

function pdfe.readfromstream ( <t:userdata> stream )
    return
        <t:string> str,
        <t:integer> size
end

function pdfe.readwholestream ( <t:userdata> stream, <t:boolean> decode)
    return
        <t:string> str,
```

```

    <t:integer> size
end

```

You either read in chunks, or you ask for the whole. When reading in chunks, you need to open and close the stream yourself. The decode parameter controls if the stream data gets uncompressed.

As with dictionaries, you can access fields in a stream dictionary in the usual Lua way too. You get the content when you ‘call’ the stream. You can pass a boolean that indicates if the stream has to be decompressed.

### 14.2.7 Low level getters

In addition to the getters described before, there is also a bit lower level interface available.

```

function pdf.getfromdictionary ( <t:userdata>, <t:integer> index )
    return
        <t:string>    key,
        <t:string>    type,
        <t:whatever> value,
        <t:whatever> detail
end

```

```

function pdf.getfromarray ( <t:userdata>, <t:integer> index )
    return
        <t:integer> type,
        <t:whatever> value,
        <t:integer> detail
end

```

The type is one of the following:

|   |         |   |         |   |            |    |           |
|---|---------|---|---------|---|------------|----|-----------|
| 0 | none    | 3 | integer | 6 | string     | 9  | stream    |
| 1 | null    | 4 | number  | 7 | array      | 10 | reference |
| 2 | boolean | 5 | name    | 8 | dictionary |    |           |

This list was acquired with:

```

function pdf.getfieldtypes ( )
    return <t:table> -- types
end

```

Here detail is a bitset with possible bits:

|   |         |   |         |    |         |    |         |
|---|---------|---|---------|----|---------|----|---------|
| 0 | plain   | 2 | decoded | 16 | base85  | 64 | utf16le |
| 1 | encoded | 8 | base16  | 32 | utf16be |    |         |

This time we used:

```

function pdf.getencodingvalues ( )
    return <t:table> -- values
end

```

### 14.2.8 Getting tables

All entries in a dictionary or table can be fetched with the following commands where the return values are a hashed or indexed table.

```
function pdf.dictorytotable ( <t:userdata> )
  return <t:table> -- hash
end
```

```
function pdf.arraytotable ( <t:userdata> )
  return <t:table> -- array
end
```

You can get a list of pages with:

```
function pdf.pagestotable(<t:pdf> pdffile)
  return {
    {
      <t:userdata>, -- dictionary
      <t:integer>,  -- size
      <t:integer>,  -- objectnumber
    },
    ...
  }
end
```

### 14.2.9 References

In order to access a pdf file efficiently there is lazy evaluation of references so when you run into a reference as value or array entry you have to resolve it explicitly. An unresolved references object can be resolved with:

```
function pdf.getfromreference( <t:integer> reference ) -- NEEDS CHECKING
  return
    <t:integer>, -- type
    <t:whatever>, -- value
    <t:whatever> -- detail
```

So, as second value you can get back a new pdf userdata object that you can query.



nodes



## 15 Nodes

### 15.1 Introduction

The (to be) typeset content is collected in a double linked list of so called nodes. A node is an array of values. When looked at from the Lua end you can either see them as `<t:userdata>` or as `<t:integer>`. In the case of userdata you access fields like this:

```
local width = foo.width -- foo is userdata
```

while the indexed variant uses:

```
local width = nodes.direct.getwidth(foo) -- foo is an integer
```

In ConT<sub>E</sub>Xt we mostly use the second variant but it's a matter of taste so users can you whatever they like most. When you print a userdata node you see something like this:

```
<node : nil <= 294064 => nil : glyph unset>
<node : nil <= 487692 => nil : hlist unknown>
<node : nil <= 146800 => nil : glue userskip>
```

The number in the middle is the one you would also see if you use the indexed approach and often these numbers are kind of large. A number 13295 doesn't mean that we have that many nodes. The engine has a large array of memory words (pairs of 32 bit integers) and a node is a slice of then with the index pointing to where we start. So, if we have a node that has 5 value pairs, the slice runs from 13295 upto 13299 that consume 40 bytes.

In this chapter we introduce the nodes that are exposed to the user. We will discuss the relevant fields as well as ways to access them. Because there are similar fields in different nodes, we can share accessors.

It is important to notice that not all fields that can be accessed (set and get) are under full user control. For instance, in math we have a noad type that is actually shared between several construct (like atoms, accents and fences) and not all parameters make sense for each of them. Some properties are set while the formula is assembled. It fits in the LuaMetaT<sub>E</sub>X concept to open up everything but abusing this can lead to side effects. It makes no sense to add all kind of safeguards against wrong or unintended usage because in the end only a few users will go that low level anyway.

Not all fields mentioned are accessible in the userdata variant. It is also good to notice that some fields are fabricated, for instance total is the sum of height and depth.

### 15.2 Lua node representation

As mentioned, nodes are represented in Lua as user data objects with a variable set of fields or by a numeric identifier when requested and we showed that when you print a node user data object you will see these numbers.

|   |       |   |        |   |          |    |      |
|---|-------|---|--------|---|----------|----|------|
| 0 | hlist | 3 | insert | 6 | boundary | 9  | par  |
| 1 | vlist | 4 | mark   | 7 | disc     | 10 | dir  |
| 2 | rule  | 5 | adjust | 8 | whatsit  | 11 | math |

|              |             |                 |                  |
|--------------|-------------|-----------------|------------------|
| 12 glue      | 18 noad     | 24 mathtextchar | 31 alignrecord   |
| 13 kern      | 19 radical  | 25 subbox       | 32 attributelist |
| 14 penalty   | 20 fraction | 26 submlist     | 33 attribute     |
| 15 style     | 21 accent   | 27 delimiter    | 34 gluespec      |
| 16 choice    | 22 fence    | 28 glyph        | 35 temp          |
| 17 parameter | 23 mathchar | 29 unset        | 36 split         |

You can ask for a list of fields with `node.fields` and for valid subtypes with `node.subtypes`. There are plenty specific field values and you can some idea about them by calling `tex.get*values()` which returns a table if numbers (exclusive numbers or bits). We use these to get the tables that are shown with each node type.

There are a lot of helpers and below we show them per node type. In later sections some will come back organized by type of usage. Trivial getters and setters will not be discussed. It's good to know that some getters take more arguments where the second one can for instance trigger more return values. The number of arguments to a setter can also be more than a few. As with everything LuaMetaTeX the ConTeXt sources can also be seen as a reference.

## 15.3 Main text nodes

These are the nodes that comprise actual typesetting commands. A few fields are present in all nodes regardless of their type, these are: `next`, `id` and `subtype`. The `subtype` is sometimes just a dummy entry because not all nodes actually use the `subtype`, but this way you can be sure that all nodes accept it as a valid field name, and that is often handy in node list traversal. In the following tables `next` and `id` are not explicitly mentioned. Besides these three fields, almost all nodes also have an `attr` field, and there is a also a field called `prev`.

### 15.3.1 hlist and vlist, aka boxes

These lists share fields and subtypes although some subtypes can only occur in horizontal lists while others are unique for vertical lists.

#### fields

|           |           |             |           |         |           |
|-----------|-----------|-------------|-----------|---------|-----------|
| anchor    | integer   | height      | dimension | shift   | dimension |
| attr      | attribute | hoffset     | dimension | source  | integer   |
| axis      | integer   | id          | integer   | state   | integer   |
| depth     | dimension | index       | integer   | subtype | integer   |
| direction | integer   | list        | nodelist  | target  | integer   |
| doffset   | dimension | next        | node      | total   | integer   |
| except    | nodelist  | orientation | integer   | width   | dimension |
| exdepth   | integer   | post        | nodelist  | woffset | dimension |
| geometry  | integer   | postadjust  | nodelist  | xoffset | dimension |
| glueorder | integer   | pre         | nodelist  | yoffset | dimension |
| glueset   | integer   | preadjust   | nodelist  |         |           |
| gluesign  | integer   | prev        | node      |         |           |

**subtypes**

|    |                |    |                |    |             |
|----|----------------|----|----------------|----|-------------|
| 0  | unknown        | 16 | overdelimiter  | 32 | accent      |
| 1  | line           | 17 | underdelimiter | 33 | radical     |
| 2  | box            | 18 | numerator      | 34 | fence       |
| 3  | indent         | 19 | denominator    | 35 | rule        |
| 4  | container      | 20 | modifier       | 36 | ghost       |
| 5  | alignment      | 21 | fraction       | 37 | mathtext    |
| 6  | cell           | 22 | nucleus        | 38 | insert      |
| 7  | equation       | 23 | sup            | 39 | local       |
| 8  | equationnumber | 24 | sub            | 40 | left        |
| 9  | math           | 25 | prime          | 41 | right       |
| 10 | mathchar       | 26 | prepostsup     | 42 | middle      |
| 11 | mathpack       | 27 | prepostsub     | 43 | balanceslot |
| 12 | hextensible    | 28 | degree         | 44 | balance     |
| 13 | vextensible    | 29 | scripts        | 45 | spacing     |
| 14 | hdelimiter     | 30 | over           |    |             |
| 15 | vd delimiter   | 31 | under          |    |             |

**directionvalues**

|      |             |      |             |
|------|-------------|------|-------------|
| 0x00 | lefttoright | 0x01 | righttoleft |
|------|-------------|------|-------------|

**listgeometryvalues**

|      |             |      |        |
|------|-------------|------|--------|
| 0x01 | offset      | 0x04 | anchor |
| 0x02 | orientation |      |        |

**listanchorvalues**

|      |              |      |               |
|------|--------------|------|---------------|
| 0x01 | leftorigin   | 0x08 | centerheight  |
| 0x02 | leftheight   | 0x09 | centerdepth   |
| 0x03 | leftdepth    | 0x0A | halfwaytotal  |
| 0x04 | rightorigin  | 0x0B | halfwayheight |
| 0x05 | rightheight  | 0x0C | halfwaydepth  |
| 0x06 | rightdepth   | 0x0D | halfwayleft   |
| 0x07 | centerorigin | 0x0E | halfwayright  |

**listsignvalues**

|        |         |        |         |
|--------|---------|--------|---------|
| 0x0100 | negatex | 0x0200 | negatey |
|--------|---------|--------|---------|

The shift is a displacement perpendicular to the character (horizontal) or line (vertical) progression direction.

The orientation, woffset, hoffset, doffset, xoffset and yoffset fields are special. They can be used to make the backend rotate and shift boxes which can be handy in for instance vertical typesetting. Because they relate to (and depend on the) the backend they are not discussed here (yet). The pre and post fields refer to migrated material in both list types, while the adjusted variants only make sense in horizontal lists.

## direct helpers

addxoffset addyoffset appendaftertail beginofmath checkdiscretionaries collapsing  
copyonly count dimensions endofmath exchange findattribute findattributerange  
findnode firstchar firstglyph firstglyphnode firstitalicglyph flattendiscretionaries  
flattenleaders freeze getanchors getattributelist getattributes getboth getbox  
getclass getdepth getdirection getexcept getfirstdirectioninlist getgeometry getglue  
getheight getid getidsubtype getidsubtypenext getindex getinputfields getlist  
getlistdimensions getmvllist getnext getnodes getnormalizedline getoffsets getoptions  
getorientation getpenalty getpost getpre getprev getshift getspeciallist getstate  
getsubtype gettotal getwhd getwidth getwordrange hasdimensions hasgeometry hasglyph  
hasidsubtype hpack hyphenating isboth ischar isdirect isglyph isloop isnext  
isnextchar isnextglyph isprev isprevchar isprevglyph issimilarglyph isspeciallist  
isvalid iszeroglue kerning lastnode length ligaturing migrate mlisttohlist  
naturalhsize naturalwidth newcontinuationatom newmathglyph newtextglyph  
patchattributes prependbeforehead protectglyphs protectglyphsnone protrusionskippable  
rangedimensions removefromlist repack reverse setanchors setattributelist  
setattributes setboth setbox setclass setdepth setdirection setexcept setgeometry  
setglue setheight setindex setinputfields setlink setlist setnext setoffsets  
setoptions setorientation setpenalty setpost setpre setprev setshift setspeciallist  
setsplit setstate setsubtype setwhd setwidth showlist size slide softenhyphens  
startofpar tonode tovaliddirect traversechar traversecontent traverseglyph  
traverseitalic traverseleader traverselist traversepossible unprotectglyphs  
unprotectglyphsnone unsetattributes usesfont vbalance verticalbreak vpack

## userdata helpers

instock inuse todirect

## userdata helpers

no get: preadjust postadjust axis exdepth  
no set: preadjust postadjust axis exdepth total

## 15.3.2 rule

Contrary to traditional  $\text{T}_{\text{E}}\text{X}$ ,  $\text{LuaT}_{\text{E}}\text{X}$  has more subtypes because we also use rules to store reuseable objects and images. However, in  $\text{LuaMetaT}_{\text{E}}\text{X}$  these are gone but we reserve these subtypes. Apart from the basic rules a lot is up to the backend.

## fields

|       |           |         |           |           |           |
|-------|-----------|---------|-----------|-----------|-----------|
| attr  | attribute | left    | dimension | subtype   | integer   |
| char  | integer   | next    | node      | thickness | integer   |
| data  | integer   | off     | integer   | total     | dimension |
| depth | dimension | on      | integer   | width     | dimension |
| fam   | integer   | options | integer   | xoffset   | dimension |
| font  | integer   | prev    | node      | yoffset   | dimension |
| id    | integer   | right   | dimension |           |           |

**subtypes**

|   |         |   |          |    |         |
|---|---------|---|----------|----|---------|
| 0 | normal  | 5 | user     | 10 | box     |
| 1 | empty   | 6 | over     | 11 | image   |
| 2 | strut   | 7 | under    | 12 | spacing |
| 3 | virtual | 8 | fraction |    |         |
| 4 | outline | 9 | radical  |    |         |

**ruleoptionvalues**

|      |            |      |             |
|------|------------|------|-------------|
| 0x01 | horizontal | 0x10 | discardable |
| 0x02 | vertical   | 0x20 | keepspace   |
| 0x04 | thickness  | 0x40 | snapping    |
| 0x08 | running    | 0x80 | nosnapping  |

The width, height and depth of regular rules defaults to the special value of  $-1073741824$  which indicates a running rule that adapts its dimensions to the box that it sits in.

The left and type right keys are somewhat special (and experimental). When rules are auto adapting to the surrounding box width you can enforce a shift to the right by setting left. The value is also subtracted from the width which can be a value set by the engine itself and is not entirely under user control. The right is also subtracted from the width. It all happens in the backend so these are not affecting the calculations in the frontend (actually the auto settings also happen in the backend). For a vertical rule left affects the height and right affects the depth. There is no matching interface at the  $\text{\TeX}$  end (although we can have more keywords for rules it would complicate matters and introduce a speed penalty.) However, you can just construct a rule node with Lua and write it to the  $\text{\TeX}$  input. The outline subtype is just a convenient variant and the transform field specifies the width of the outline. The xoffset and yoffset fields can be used to shift rules. Because they relate to (and depend on the) the backend they are not discussed here (yet). Of course all this assumes that the backend deals with it. Internally fields with different names can use the same variable, depending on the subtype; dedicated names just make more sense.

**direct helpers**

addmargins addxoffset addyoffset appendaftertail beginofmath checkdiscretionaries  
collapsing copyonly count dimensions endofmath exchange findattribute  
findattributerange findnode firstchar firstglyph firstglyphnode firstitalicglyph  
flattendiscretionaries flattenleaders freeze getattributelist getattributes getboth  
getbox getchar getcharspec getdata getdepth getdiscpart getfam  
getfirstdirectioninlist getheight getid getidsubtype getidsubtypenext getmvl  
getnext getnodes getoffsets getoptions getpenalty getprev getruledimensions  
getspeciallist getsubtype gettotal getwhd getwidth getwordrange hasdimensions  
hasglyph hasidsubtype hpack hyphenating isboth ischar isdirect isglyph isloop isnext  
isnextchar isnextglyph isprev isprevchar isprevglyph issimilarglyph isspeciallist  
isvalid kerning lastnode length ligaturing mlisttohlist naturalhsize naturalwidth  
newcontinuationatom newmathglyph newtextglyph patchattributes prependbeforehead  
protectglyphs protectglyphsnone protrusionskipppable rangedimensions removefromlist  
repack reverse setattributelist setattributes setboth setbox setchar setcharspec  
setdata setdepth setdiscpart setfam setfont setheight setlink setnext setoffsets  
setoptions setpenalty setprev setruledimensions setruledimensions setspeciallist  
setsplit setsubtype setwhd setwidth showlist size slide softenhyphens startofpar

tonode tovaliddirect traversechar traversecontent traverseglyph traverseitalic  
 traverseleader traverselist traversepossible unprotectglyphs unprotectglyphsnone  
 unsetattributes usesfont vbalance verticalbreak vpack

### userdata helpers

instock inuse todirect

### userdata helpers

no get: thickness  
 no set: total thickness

## 15.3.3 insert

This node relates to the `\insert` primitive and support the fields:

### fields

|        |           |       |         |         |         |
|--------|-----------|-------|---------|---------|---------|
| attr   | attribute | id    | integer | prev    | node    |
| cost   | integer   | index | integer | subtype | integer |
| depth  | dimension | list  | odelist |         |         |
| height | dimension | next  | node    |         |         |

Here the subtype indicates the class of the insert and that number is also used to access the box, dimen and skip registers that relate to the insert, if we use inserts in the traditional way.

### direct helpers

appendaftertail beginofmath checkdiscretionaries collapsing copyonly count dimensions  
 endofmath exchange findattribute findattributerange findnode firstchar firstglyph  
 firstglyphnode firstitalicglyph flattendiscretionaries flattenleaders freeze  
 getattributelist getattributes getboth getbox getdepth getdiscpart  
 getfirstdirectioninlist getheight getid getidsubtype getidsubtypenext getindex  
 getlist getmvlolist getnext getnodes getprev getspeciallist getsubtype gettotal  
 getwordrange hasglyph hasidsubtype hpack hyphenating isboth ischar isdirect isglyph  
 isloop isnext isnextchar isnextglyph isprev isprevchar isprevglyph issimilarglyph  
 isspeciallist isvalid kerning lastnode length ligaturing migrate mlisttohlist  
 naturalhsize naturalwidth newcontinuationatom newmathglyph newtextglyph  
 patchattributes prependbeforehead protectglyphs protectglyphsnone protrusionskipable  
 rangedimensions removefromlist repack reverse setattributelist setattributes setboth  
 setbox setdepth setdiscpart setheight setindex setlink setlist setnext setprev  
 setspeciallist setsplit setsubtype settotal showlist size slide softenhyphens  
 startofpar tonode tovaliddirect traversechar traversecontent traverseglyph  
 traverseitalic traverseleader traverselist traversepossible unprotectglyphs  
 unprotectglyphsnone unsetattributes usesfont vbalance verticalbreak vpack

**userdata helpers**

instock inuse todirect

**userdata helpers**

no get: -

no set: -

**15.3.4 mark**

This one relates to the `\marks` primitive and only has a few fields, one being a token list as field which is kind of rare.

**fields**

|       |           |      |           |         |         |
|-------|-----------|------|-----------|---------|---------|
| attr  | attribute | mark | tokenlist | subtype | integer |
| class | integer   | next | node      |         |         |
| id    | integer   | prev | node      |         |         |

**subtypes**

0 set                      1 reset

**direct helpers**

appendaftertail beginofmath checkdiscretionaries collapsing copyonly count dimensions  
endofmath exchange findattribute findattributerange findnode firstchar firstglyph  
firstglyphnode firstitalicglyph flattendiscretionaries flattenleaders freeze  
getattributelist getattributes getboth getbox getdata getfirstdirectioninlist getid  
getidsubtype getidsubtypenext getindex getmvllist getnext getnodes getprev  
getspeciallist getsubtype getwordrange hasglyph hasidsubtype hpack hyphenating isboth  
ischar isdirect isglyph isloop isnext isnextchar isnextglyph isprev isprevchar  
isprevglyph issimilarglyph isspeciallist isvalid kerning lastnode length ligaturing  
mlisttohlist naturalhsize naturalwidth newcontinuationatom newmathglyph newtextglyph  
patchattributes prependbeforehead protectglyphs protectglyphsnone protrusionskipable  
rangedimensions removefromlist repack reverse setattributelist setattributes setboth  
setbox setdata setindex setlink setnext setprev setspeciallist setsplit setsubtype  
showlist size slide softenhyphens startofpar tonode tovaliddirect traversechar  
traversecontent traverseglyph traverseitalic traverseleader traverselist  
traversepossible unprotectglyphs unprotectglyphsnone unsetattributes usesfont  
vbalance verticalbreak vpack

**userdata helpers**

instock inuse todirect

**userdata helpers**

no get: -

no set: -

### 15.3.5 adjust

This node results from `\adjust` usage:

#### fields

|             |           |       |          |         |         |
|-------------|-----------|-------|----------|---------|---------|
| attr        | attribute | id    | integer  | options | integer |
| depthafter  | dimension | index | integer  | prev    | node    |
| depthbefore | dimension | list  | nodelist | subtype | integer |
| except      | nodelist  | next  | node     |         |         |

#### subtypes

|       |        |         |
|-------|--------|---------|
| 0 pre | 1 post | 2 local |
|-------|--------|---------|

#### adjustoptionvalues

|                  |                 |
|------------------|-----------------|
| 0x00 none        | 0x08 depthafter |
| 0x01 before      | 0x10 depthcheck |
| 0x02 baseline    | 0x20 depthlast  |
| 0x04 depthbefore | 0x40 except     |

#### direct helpers

nothing (yet)

#### userdata helpers

nothing (yet)

#### userdata helpers

no get:

no set:

### 15.3.6 disc (discretionary)

The `\discretionary`, `\explicitdiscretionary` and `\automaticdiscretionary` primitives as well as the discretionary that comes from hyphenation all have the pre, post and replace lists. Because these lists have head and tail pointers the getters and setters handle this for you.

#### fields

|       |           |         |          |         |          |
|-------|-----------|---------|----------|---------|----------|
| attr  | attribute | options | integer  | prev    | node     |
| class | integer   | penalty | integer  | replace | nodelist |
| id    | integer   | post    | nodelist | subtype | integer  |
| next  | node      | pre     | nodelist |         |          |

#### subtypes

|                 |             |           |
|-----------------|-------------|-----------|
| 0 discretionary | 2 automatic | 4 regular |
| 1 explicit      | 3 math      |           |

**discoptionvalues**

|            |               |            |                        |
|------------|---------------|------------|------------------------|
| 0x00000000 | normalword    | 0x00000040 | noitaliccorrection     |
| 0x00000001 | preword       | 0x00000080 | nozeroitaliccorrection |
| 0x00000002 | postword      | 0x00000100 | standalone             |
| 0x00000010 | preferbreak   | 0x00010000 | userfirst              |
| 0x00000020 | prefernobreak | 0x40000000 | userlast               |

**direct helpers**

appendaftertail beginofmath checkdiscretionaries checkdiscretionary collapsing  
 copyonly count dimensions endofmath exchange findattribute findattributerange  
 findnode firstchar firstglyph firstglyphnode firstitalicglyph flattendiscretionaries  
 flattenleaders freeze getattributelist getattributes getboth getbox getclass getdisc  
 getfirstdirectioninlist getid getidsubtype getidsubtypenext getmvlolist getnext  
 getnodes getoptions getpenalty getpost getpre getprev getreplace getspeciallist  
 getsubtype getwordrange hasdiscoption hasglyph hasidsubtype hpack hyphenating isboth  
 ischar isdirect isglyph isloop isnext isnextchar isnextglyph isprev isprevchar  
 isprevglyph issimilarglyph isspeciallist isvalid kerning lastnode length ligaturing  
 mlisttohlist naturalhsize naturalwidth newcontinuationatom newmathglyph newtextglyph  
 patchattributes prependbeforehead protectglyph protectglyphs protectglyphsnone  
 protrusionskipable rangedimensions removefromlist repack reverse setattributelist  
 setattributes setboth setbox setclass setdisc setlink setnext setoptions setpenalty  
 setpost setpre setprev setreplace setspeciallist setsplit setsubtype showlist size  
 slide softenhyphens startofpar tonode tovaliddirect traversechar traversecontent  
 traversesglyph traverseitalic traverseleader traverselist traversepossible  
 unprotectglyph unprotectglyphs unprotectglyphsnone unsetattributes usesfont vbalance  
 verticalbreak vpack

**userdata helpers**

instock inuse todirect

**userdata helpers**

no get: -  
 no set: -

**15.3.7 math**

Math nodes represent the boundaries of a math formula, normally wrapped between  $\$$  and  $\$$ . The glue fields are only used when the surround field is zero.

**fields**

|         |           |              |           |              |           |
|---------|-----------|--------------|-----------|--------------|-----------|
| attr    | attribute | pretolerance | integer   | stretchorder | integer   |
| id      | integer   | prev         | node      | subtype      | integer   |
| next    | node      | shrink       | dimension | surround     | integer   |
| options | integer   | shrinkorder  | integer   | tolerance    | integer   |
| penalty | integer   | stretch      | dimension | width        | dimension |

## subtypes

|   |           |   |                 |
|---|-----------|---|-----------------|
| 0 | beginmath | 2 | beginbrokenmath |
| 1 | endmath   | 3 | endbrokenmath   |

## direct helpers

appendaftertail beginofmath checkdiscretionaries collapsing copyonly count dimensions  
 effectiveglue endofmath exchange findattribute findattributerange findnode firstchar  
 firstglyph firstglyphnode firstitalicglyph flattendiscretionaries flattenleaders  
 freeze getattributelist getattributes getboth getbox getfirstdirectioninlist getglue  
 getid getidsubtype getidsubtypenext getkern getmvllist getnext getnodes getoptions  
 getprev getspeciallist getsubtype getwidth getwordrange hasglyph hasidsubtype hpack  
 hyphenating ignoremathskip isboth ischar isdirect isglyph isloop isnext isnextchar  
 isnextglyph isprev isprevchar isprevglyph issimilarglyph isspeciallist isvalid  
 iszeroglue kerning lastnode length ligaturing mlisttohtml naturalhsize naturalwidth  
 newcontinuationatom newmathglyph newtextglyph patchattributes prependbeforehead  
 protectglyphs protectglyphsnone protrusionskipppable rangedimensions removefromlist  
 repack reverse setattributelist setattributes setboth setbox setglue setkern setlink  
 setnext setoptions setprev setspeciallist setsplit setsubtype setwidth showlist size  
 slide softenhyphens startofpar tonode tovaliddirect traversechar traversecontent  
 traverseglyph traverseitalic traverseleader traverselist traversepossible  
 unprotectglyphs unprotectglyphsnone unsetattributes usesfont vbalance verticalbreak  
 vpack

## userdata helpers

instock inuse todirect

## userdata helpers

no get: tolerance pretolerance  
 no set: tolerance pretolerance

## 15.3.8 glue

Skips are about the only type of data objects in traditional T<sub>E</sub>X that are not a simple value. They are inserted when T<sub>E</sub>X sees a space in the text flow but also by **\hskip** and skip. The structure that represents the glue components of a skip internally is called a gluespec. In LuaMetaT<sub>E</sub>X we don't use the spec itself but just its values.

## fields

|          |           |         |           |              |           |
|----------|-----------|---------|-----------|--------------|-----------|
| attr     | attribute | leader  | odelist   | shrinkorder  | integer   |
| callback | integer   | next    | node      | stretch      | dimension |
| data     | integer   | options | integer   | stretchorder | integer   |
| font     | integer   | prev    | node      | subtype      | integer   |
| id       | integer   | shrink  | dimension | width        | dimension |

## subtypes

|    |                       |    |                  |    |                     |
|----|-----------------------|----|------------------|----|---------------------|
| 0  | userskip              | 14 | spaceskip        | 28 | mathskip            |
| 1  | lineskip              | 15 | xspaceskip       | 29 | thinmuskip          |
| 2  | baselineskip          | 16 | zerospaceskip    | 30 | medmuskip           |
| 3  | parskip               | 17 | parfillskip      | 31 | thickmuskip         |
| 4  | abovedisplayskip      | 18 | parfillskip      | 32 | conditionalmathskip |
| 5  | belowdisplayskip      | 19 | parinitleftskip  | 33 | rulebasedmathskip   |
| 6  | abovedisplayshortskip | 20 | parinitrightskip | 34 | muglue              |
| 7  | belowdisplayshortskip | 21 | indentskip       | 35 | leaders             |
| 8  | leftskip              | 22 | lefthangskip     | 36 | cleaders            |
| 9  | rightskip             | 23 | righthangskip    | 37 | xleaders            |
| 10 | topskip               | 24 | correctionskip   | 38 | gleaders            |
| 11 | bottomskip            | 25 | intermathskip    | 39 | uleaders            |
| 12 | splittopskip          | 26 | ignored          |    |                     |
| 13 | tabskip               | 27 | page             |    |                     |

## glueoptionvalues

|        |             |        |                  |
|--------|-------------|--------|------------------|
| 0x0000 | normal      | 0x0010 | uleadersline     |
| 0x0001 | noautobreak | 0x0020 | setdiscardable   |
| 0x0002 | hasfactor   | 0x0040 | resetdiscardable |
| 0x0004 | islimited   | 0x0080 | nondiscardable   |
| 0x0008 | limit       | 0x0100 | ininsert         |

Note that we use the key `width` in both horizontal and vertical glue. This suited the  $\text{T}_{\text{E}}\text{X}$  internals well so we decided to stick to that naming.

The effective width of some glue subtypes depends on the stretch or shrink needed to make the encapsulating box fit its dimensions. For instance, in a paragraph lines normally have glue representing spaces and these stretch or shrink to make the content fit in the available space. The `effectiveglue` function that takes a glue node and a parent (hlist or vlist) returns the effective width of that glue item. When you pass `true` as third argument the value will be rounded.

## direct helpers

`appendaftertail` `beginofmath` `checkdiscretionaries` `collapsing` `copyonly` `count` `dimensions`  
`effectiveglue` `endofmath` `exchange` `findattribute` `findattributerange` `findnode` `firstchar`  
`firstglyph` `firstglyphnode` `firstitalicglyph` `flattendiscretionaries` `flattenleaders`  
`freeze` `getattributelist` `getattributes` `getboth` `getbox` `getdata` `getfirstdirectioninlist`  
`getfont` `getglue` `getid` `getidsubtype` `getidsubtypenext` `getleader` `getmvl` `getnext`  
`getnodes` `getoptions` `getprev` `getspeciallist` `getsubtype` `getwhd` `getwidth` `getwordrange`  
`getxscale` `getyscale` `hasdimensions` `hasglyph` `hasidsubtype` `hpack` `hyphenating` `isboth`  
`ischar` `isdirect` `isglyph` `isloop` `isnext` `isnextchar` `isnextglyph` `isprev` `isprevchar`  
`isprevglyph` `issimilarglyph` `isspeciallist` `isvalid` `iszeroglue` `kerning` `lastnode` `length`  
`ligaturing` `mlisttohlist` `naturalhsize` `naturalwidth` `newcontinuationatom` `newmathglyph`  
`newtextglyph` `patchattributes` `prependbeforehead` `protectglyphs` `protectglyphsnone`  
`protrusionskip` `range` `dimensions` `removefromlist` `repack` `reverse` `setattributelist`  
`setattributes` `setboth` `setbox` `setdata` `setfont` `setglue` `setleader` `setlink` `setnext`  
`setoptions` `setprev` `setspeciallist` `setsplit` `setsubtype` `setwhd` `setwidth` `showlist` `size`  
`slide` `softenhyphens` `startofpar` `tonode` `tovaliddirect` `traversechar` `traversecontent`

traverseglyph traverseitalic traverseleader traverselist traversepossible  
 unprotectglyphs unprotectglyphsnone unsetattributes usesfont vbalance verticalbreak  
 vpack

## userdata helpers

instock inuse todirect

## userdata helpers

no get: callback  
 no set: callback

## 15.3.9 gluespec

Internally LuaMetaTeX (like its ancestors) also uses nodes to store data that is not seen in node lists. For instance the state of expression scanning (`\dimexpr` etc.) and conditionals (`\ifcase` etc.) is also kept in lists of nodes. A glue, which has five components, is stored in a node as well, so, where most registers store just a number, a skip register (of internal quantity) uses a pointer to a glue spec node. It has similar fields as glue nodes, which is not surprising because in the past (and other engines than LuaTeX) a glue node also has its values stored in a glue spec. This has some advantages because often the values are the same, so for instance spacing related skips were not resolved immediately but pointed to the current value of a space related internal register (like `\spaceskip`). But, in LuaTeX and therefore LuaMetaTeX we do resolve these quantities immediately and we put the current values in the glue nodes.

## fields

|        |           |              |           |       |           |
|--------|-----------|--------------|-----------|-------|-----------|
| id     | integer   | shrinkorder  | integer   | width | dimension |
| next   | node      | stretch      | dimension |       |           |
| shrink | dimension | stretchorder | integer   |       |           |

You will only find these nodes in a few places, for instance when you query an internal quantity. In principle we could do without them as we have interfaces that use the five numbers instead. For compatibility reasons we keep glue spec nodes exposed but this might change in the future. Of course there are no subtypes here because it's just a data store.

## direct helpers

appendaftertail beginofmath checkdiscretionaries collapsing copyonly count dimensions  
 endofmath exchange findattribute findattributerange findnode firstchar firstglyph  
 firstglyphnode firstitalicglyph flattendiscretionaries flattenleaders freeze  
 getattributelist getattributes getboth getbox getfirstdirectioninlist getglue getid  
 getidsubtype getidsubtypenext getmvlolist getnext getnodes getprev getspeciallist  
 getsubtype getwidth getwordrange hasglyph hasidsubtype hpack hyphenating isboth  
 ischar isdirect isglyph isloop isnext isnextchar isnextglyph isprev isprevchar  
 isprevglyph issimilarglyph isspeciallist isvalid iszeroglue kerning lastnode length  
 ligaturing mlisttohlist naturalhsize naturalwidth newcontinuationatom newmathglyph  
 newtextglyph patchattributes prependbeforehead protectglyphs protectglyphsnone  
 protrusionskipable rangedimensions removefromlist repack reverse setattributelist  
 setattributes setboth setbox setglue setlink setnext setprev setspeciallist setsplit  
 setsubtype setwidth showlist size slide softenhyphens startofpar tonode tovaliddirect

traversechar traversecontent traverseglyph traverseitalic traverseleader traverselist  
 traversepossible unprotectglyphs unprotectglyphsnone unsetattributes usesfont  
 vbalance verticalbreak vpack

### userdata helpers

instock inuse todirect

### userdata helpers

no get: next  
 no set: next

## 15.3.10 kern

The `\kern` command creates such nodes but for instance the font and math machinery can also add them.

### fields

|           |           |      |           |         |         |
|-----------|-----------|------|-----------|---------|---------|
| attr      | attribute | kern | dimension | subtype | integer |
| expansion | integer   | next | node      |         |         |
| id        | integer   | prev | node      |         |         |

### subtypes

|   |                  |   |                     |    |                    |
|---|------------------|---|---------------------|----|--------------------|
| 0 | userkern         | 5 | rightmarginkern     | 10 | mathshapekern      |
| 1 | accentkern       | 6 | leftcorrectionkern  | 11 | leftmathslackkern  |
| 2 | fontkern         | 7 | rightcorrectionkern | 12 | rightmathslackkern |
| 3 | italiccorrection | 8 | spacefontkern       | 13 | horizontalmathkern |
| 4 | leftmarginkern   | 9 | mathkern            | 14 | verticalmathkern   |

### direct helpers

appendaftertail beginofmath checkdiscretionaries collapsing copyonly count dimensions  
 endofmath exchange findattribute findattributerange findnode firstchar firstglyph  
 firstglyphnode firstitalicglyph flattendiscretionaries flattenleaders freeze  
 getattributelist getattributes getboth getbox getexpansion getfirstdirectioninlist  
 getid getidsubtype getidsubtypenext getkern getkerndimension getmvllist getnext  
 getnodes getprev getspeciallist getsubtype getwidth getwordrange hasglyph  
 hasidsubtype hpack hyphenating isboth ischar isdirect isglyph isloop isnext  
 isnextchar isnextglyph isprev isprevchar isprevglyph issimilarglyph isspeciallist  
 isvalid kerning lastnode length ligaturing mlisttohlist naturalhsize naturalwidth  
 newcontinuationatom newmathglyph newtextglyph patchattributes prependbeforehead  
 protectglyphs protectglyphsnone protrusionskipable rangedimensions removefromlist  
 repack reverse setattributelist setattributes setboth setbox setexpansion setkern  
 setlink setnext setprev setspeciallist setsplit setsubtype setwidth showlist size  
 slide softenhyphens startofpar tonode tovaliddirect traversechar traversecontent  
 traverseglyph traverseitalic traverseleader traverselist traversepossible  
 unprotectglyphs unprotectglyphsnone unsetattributes usesfont vbalance verticalbreak  
 vpack

**userdata helpers**

instock inuse todirect

**userdata helpers**

no get: -

no set: -

**15.3.11 penalty**

The `\penalty` command is one that generates these nodes. There is not much to tell about them, apart from that in LuaMetaTeX they have options and a possible spread related nepalty field that is used internally.

**fields**

|         |           |         |         |         |         |
|---------|-----------|---------|---------|---------|---------|
| attr    | attribute | next    | node    | prev    | node    |
| id      | integer   | options | integer | subtype | integer |
| nepalty | integer   | penalty | integer |         |         |

**subtypes**

|   |                  |   |                   |    |                       |
|---|------------------|---|-------------------|----|-----------------------|
| 0 | userpenalty      | 5 | toddlerpenalty    | 10 | beforedisplaypenalty  |
| 1 | linebreakpenalty | 6 | singlelinepenalty | 11 | afterdisplaypenalty   |
| 2 | linepenalty      | 7 | finalpenalty      | 12 | equationnumberpenalty |
| 3 | wordpenalty      | 8 | mathprepenalty    |    |                       |
| 4 | orphanpenalty    | 9 | mathpostpenalty   |    |                       |

**penaltyoptionvalues**

|        |              |        |              |
|--------|--------------|--------|--------------|
| 0x0000 | normal       | 0x0100 | broken       |
| 0x0001 | mathforward  | 0x0200 | shaping      |
| 0x0002 | mathbackward | 0x0400 | double       |
| 0x0004 | orphaned     | 0x0800 | doubleused   |
| 0x0008 | widowed      | 0x1000 | factorused   |
| 0x0010 | clubbed      | 0x2000 | endofpar     |
| 0x0020 | toddlered    | 0x4000 | ininsert     |
| 0x0040 | widow        | 0x8000 | finalbalance |
| 0x0080 | club         |        |              |

**direct helpers**

appendaftertail beginofmath checkdiscretionaries collapsing copyonly count dimensions  
 endofmath exchange findattribute findattributerange findnode firstchar firstglyph  
 firstglyphnode firstitalicglyph flattendiscretionaries flattenleaders freeze  
 getattributelist getattributes getboth getbox getfirstdirectioninlist getid  
 getidsubtype getidsubtypenext getmvllist getnext getnodes getoptions getpenalty  
 getprev getspeciallist getsubtype getwordrange hasglyph hasidsubtype hpack  
 hyphenating isboth ischar isdirect isglyph isloop isnext isnextchar isnextglyph  
 isprev isprevchar isprevglyph issimilarglyph isspeciallist isvalid kerning lastnode  
 length ligaturing mlisttohlist naturalhsize naturalwidth newcontinuationatom

newmathglyph newtextglyph patchattributes prependbeforehead protectglyphs  
 protectglyphsnone protrusionskipable rangedimensions removefromlist repack reverse  
 setattributelist setattributes setboth setbox setlink setnext setoptions setpenalty  
 setprev setspeciallist setsplit setsubtype showlist size slide softenhyphens  
 startofpar tonode tovaliddirect traversechar traversecontent traverseglyph  
 traverseitalic traverseleader traverselist traversepossible unprotectglyphs  
 unprotectglyphsnone unsetattributes usesfont vbalance verticalbreak vpack

### userdata helpers

instock inuse todirect

### userdata helpers

no get: nepalty  
 no set: nepalty

## 15.3.12 glyph

These are probably the mostly used nodes and although you can push them in the current list with for instance `\char`  $\TeX$  will normally do it for you when it considers some input to be text. Glyph nodes are relatively large and have many fields.

### fields

|           |           |            |           |         |           |
|-----------|-----------|------------|-----------|---------|-----------|
| attr      | attribute | index      | integer   | scale   | dimension |
| char      | integer   | language   | integer   | script  | integer   |
| control   | integer   | left       | dimension | slant   | integer   |
| data      | integer   | lhmin      | integer   | state   | integer   |
| depth     | dimension | next       | node      | subtype | integer   |
| discpart  | integer   | options    | integer   | total   | dimension |
| expansion | integer   | prev       | node      | weight  | integer   |
| font      | integer   | properties | integer   | width   | dimension |
| group     | integer   | protected  | integer   | xoffset | dimension |
| height    | dimension | raise      | dimension | xscale  | dimension |
| hyphenate | integer   | rhmin      | integer   | yoffset | dimension |
| id        | integer   | right      | dimension | yscale  | dimension |

### subtypes

|   |            |    |             |    |          |
|---|------------|----|-------------|----|----------|
| 0 | unset      | 8  | relation    | 16 | over     |
| 1 | character  | 9  | open        | 17 | fraction |
| 2 | ligature   | 10 | close       | 18 | radical  |
| 3 | delimiter  | 11 | punctuation | 19 | middle   |
| 4 | extensible | 12 | variable    | 20 | prime    |
| 5 | ordinary   | 13 | active      | 21 | accent   |
| 6 | operator   | 14 | inner       |    |          |
| 7 | binary     | 15 | under       |    |          |

**glyphoptionvalues**

|            |                        |            |                     |
|------------|------------------------|------------|---------------------|
| 0x00000000 | normal                 | 0x00000800 | mathsitalicstoo     |
| 0x00000001 | noleftligature         | 0x00001000 | mathartifact        |
| 0x00000002 | norightligature        | 0x00002000 | weightless          |
| 0x00000004 | noleftkern             | 0x00004000 | spacefactoroverload |
| 0x00000008 | norightkern            | 0x00008000 | checktoddler        |
| 0x00000010 | noexpansion            | 0x00010000 | checktwin           |
| 0x00000020 | noprotrusion           | 0x00020000 | istoddler           |
| 0x00000040 | noitaliccorrection     | 0x00040000 | iscontinuation      |
| 0x00000080 | nozeroitaliccorrection | 0x00080000 | keepspace           |
| 0x00000100 | applyxoffset           | 0x01000000 | userfirst           |
| 0x00000200 | applyyoffset           | 0x40000000 | userlast            |
| 0x00000400 | mathdiscretionary      |            |                     |

**glyphdiscvalues**

|      |           |      |             |
|------|-----------|------|-------------|
| 0x01 | normal    | 0x04 | mathematics |
| 0x02 | explicit  | 0x05 | syllable    |
| 0x03 | automatic |      |             |

**discpartvalues**

|      |       |      |         |
|------|-------|------|---------|
| 0x00 | unset | 0x03 | replace |
| 0x01 | pre   | 0x04 | always  |
| 0x02 | post  |      |         |

**glyphprotectionvalues**

|      |       |      |      |
|------|-------|------|------|
| 0x00 | unset | 0x02 | math |
| 0x01 | text  |      |      |

The width, height and depth values are read-only. In LuaTeX expansion has been introduced as part of the separation between front- and backend. It is the result of extensive experiments with a more efficient implementation of expansion. Early versions of LuaTeX already replaced multiple instances of fonts in the backend by scaling but contrary to pdfTeX in LuaTeX we now also got rid of font copies in the frontend and replaced them by expansion factors that travel with glyph nodes. Apart from a cleaner approach this is also a step towards a better separation between front- and backend.

**direct helpers**

addmargins addxoffset addxymargins addyoffset appendaftertail beginofmath  
 checkdiscretionaries collapsing copyonly count dimensions endofmath exchange  
 findattribute findattributerange findnode firstchar firstglyph firstglyphnode  
 firstitalicglyph flattendiscretionaries flattenleaders freeze getattributelist  
 getattributes getboth getbox getchar getchardict getcharspec getclass getcontrol  
 getcornerkerns getdata getdepth getexpansion getfirstdirectioninlist getfont  
 getglyphdata getglyphdimensions getheight getid getidsubtype getidsubtypenext  
 getinputfields getlanguage getmvl list getnext getnodes getoffsets getoptions getprev  
 getscale getscales getsript getslant getspeciallist getstate getsubtype gettotal  
 getweight getwhd getwidth getwordrange getxscale getxyscales getyscale hasdimensions  
 hasglyph hasglyphoption hasidsubtype hpack hyphenating isboth ischar isdirect isglyph

isitalicglyph isloop isnext isnextchar isnextglyph isprev isprevchar isprevglyph  
 issimilarglyph isspeciallist isvalid kerning lastnode length ligaturing mlisttohlist  
 naturalhsize naturalwidth newcontinuationatom newmathglyph newtextglyph  
 patchattributes prependbeforehead protectglyph protectglyphs protectglyphsnone  
 protrusionskipable rangedimensions removefromlist repack reverse setattributelist  
 setattributes setboth setbox setchar setchardict setcharspec setclass setcontrol  
 setdata setexpansion setfont setglyphdata setinputfields setlanguage setlink setnext  
 setoffsets setoptions setprev setscale setscales setscript setslant setspeciallist  
 setsplit setstate setsubtype setweight setwhd setxyscales showlist size slide  
 softenhyphens startofpar tonode tovaliddirect traversechar traversecontent  
 traverseglyph traverseitalic traverseleader traverselist traversepossible  
 unprotectglyph unprotectglyphs unprotectglyphsnone unsetattributes usesfont vbalance  
 verticalbreak vpack xscaled yscaled

### userdata helpers

instock inuse todirect

### userdata helpers

no get: raise  
 no set: total raise

## 15.3.13 boundary

This node relates to the `\noboundary`, `\boundary`, `\protrusionboundary`, `\wordboundary` etc. These are relative small nodes that determine what happens before and after them.

### fields

|      |           |      |         |         |         |
|------|-----------|------|---------|---------|---------|
| attr | attribute | id   | integer | prev    | node    |
| data | integer   | next | node    | subtype | integer |

### subtypes

|   |            |   |          |    |         |
|---|------------|---|----------|----|---------|
| 0 | cancel     | 4 | word     | 8  | lua     |
| 1 | user       | 5 | page     | 9  | par     |
| 2 | attribute  | 6 | math     | 10 | balance |
| 3 | protrusion | 7 | optional | 11 | adjust  |

### protrusionboundaryvalues

|      |          |      |              |
|------|----------|------|--------------|
| 0x00 | skipnone | 0x02 | skipprevious |
| 0x01 | skipnext | 0x03 | skipboth     |

### direct helpers

appendaftertail beginofmath checkdiscretionaries collapsing copyonly count dimensions  
 endofmath exchange findattribute findattributerange findnode firstchar firstglyph  
 firstglyphnode firstitalicglyph flattendiscretionaries flattenleaders freeze  
 getattributelist getattributes getboth getbox getdata getfirstdirectioninlist getid  
 getidsubtype getidsubtypenext getmvllist getnext getnodes getprev getspeciallist

getsubtype getwordrange hasglyph hasidsubtype hpack hyphenating isboth ischar  
 isdirect isglyph isloop isnext isnextchar isnextglyph isprev isprevchar isprevglyph  
 issimilarglyph isspeciallist isvalid kerning lastnode length ligaturing mlisttohlist  
 naturalhsize naturalwidth newcontinuationatom newmathglyph newtextglyph  
 patchattributes prependbeforehead protectglyphs protectglyphsnone protrusionskipable  
 rangedimensions removefromlist repack reverse setattributelist setattributes setboth  
 setbox setdata setlink setnext setprev setspeciallist setsplit setsubtype showlist  
 size slide softenhyphens startofpar tonode tovaliddirect traversechar traversecontent  
 traverseglyph traverseitalic traverseleader traverselist traversepossible  
 unprotectglyphs unprotectglyphsnone unsetattributes usesfont vbalance verticalbreak  
 vpack

### userdata helpers

instock inuse todirect

### userdata helpers

no get: -

no set: -

## 15.3.14 par

This node is inserted at the start of a paragraph. You should not mess too much with this one. They are also inserted when `\local...` primitives are used that relate boxes to positions in the line and overload certain parameters that play a role in the line break routine. There are many fields!

### fields

|                       |           |                     |           |
|-----------------------|-----------|---------------------|-----------|
| adjacentdemerits      | node      | finalhyphendemerits | integer   |
| adjdemerits           | integer   | fitnessclasses      | node      |
| adjustspacing         | integer   | hangafter           | integer   |
| adjustspacingshrink   | integer   | hangindent          | dimension |
| adjustspacingstep     | integer   | hsize               | dimension |
| adjustspacingstretch  | integer   | hyphenationmode     | integer   |
| attr                  | attribute | hyphenpenalty       | integer   |
| baselineskip          | glue      | id                  | integer   |
| brokenpenalties       | node      | interlinepenalties  | node      |
| brokenpenalty         | integer   | interlinepenalty    | integer   |
| clubpenalties         | node      | lastlinefit         | integer   |
| clubpenalty           | integer   | leftbox             | node      |
| dir                   | integer   | leftboxwidth        | dimension |
| displaywidowpenalties | node      | leftskip            | integer   |
| displaywidowpenalty   | integer   | lefttwindemerits    | integer   |
| doublehyphendemerits  | integer   | linebreakchecks     | integer   |
| emergencyextrastretch | dimension | linepenalty         | integer   |
| emergencyleftskip     | glue      | lineskip            | glue      |
| emergencyrightskip    | glue      | lineskiplimit       | dimension |
| emergencystretch      | dimension | looseness           | integer   |
| endpartokens          | tokenlist | middlebox           | node      |
| exhyphenpenalty       | integer   | next                | node      |

|                  |           |                      |           |
|------------------|-----------|----------------------|-----------|
| orphanpenalties  | node      | rightboxwidth        | dimension |
| parfillleftskip  | glue      | rightskip            | integer   |
| parfillrightskip | glue      | righttwindemerits    | integer   |
| parindent        | dimension | shapingpenaltiesmode | integer   |
| parinitleftskip  | glue      | shapingpenalty       | integer   |
| parinitrightskip | glue      | singlelinepenalty    | integer   |
| parpasses        | node      | state                | integer   |
| parshape         | node      | subtype              | integer   |
| pretolerance     | integer   | toddlerpenalties     | node      |
| prev             | node      | tolerance            | integer   |
| prevgraf         | integer   | widowpenalties       | node      |
| protrudechars    | integer   | widowpenalty         | integer   |
| rightbox         | node      |                      |           |

### subtypes

|            |             |              |
|------------|-------------|--------------|
| 0 vmodepar | 2 hmodepar  | 4 localbreak |
| 1 localbox | 3 parameter | 5 math       |

### direct helpers

appendaftertail beginofmath checkdiscretionaries collapsing copyonly count dimensions  
endofmath exchange findattribute findattributerange findnode firstchar firstglyph  
firstglyphnode firstitalicglyph flattendiscretionaries flattenleaders freeze  
getattributelist getattributes getboth getbox getdirection getfirstdirectioninlist  
getid getidsubtype getidsubtypenext getmvllist getnext getnodes getparstate getprev  
getspeciallist getsubtype getwordrange hasglyph hasidsubtype hpack hyphenating isboth  
ischar isdirect isglyph isloop isnext isnextchar isnextglyph isprev isprevchar  
isprevglyph issimilarglyph isspeciallist isvalid kerning lastnode length ligaturing  
mlisttohlist naturalhsize naturalwidth newcontinuationatom newmathglyph newtextglyph  
patchattributes patchparshape prependbeforehead protectglyphs protectglyphsnone  
protrusionskipable rangedimensions removefromlist repack reverse setattributelist  
setattributes setboth setbox setdirection setlink setnext setprev setspeciallist  
setsplit setsubtype showlist size slide softenhyphens startofpar tonode tovaliddirect  
traversechar traversecontent traverseglyph traverseitalic traverseleader traverselist  
traversepossible unprotectglyphs unprotectglyphsnone unsetattributes usesfont  
validpar vbalance verticalbreak vpack

### userdata helpers

instock inuse todirect

### userdata helpers

no get: dir parpasses linebreakchecks state prevgraf hsize leftskip rightskip hangin-  
dent hangafter parfillleftskip parfillrightskip adjustspacing protrudechars pretol-  
erance tolerance emergencystretch looseness lastlinefit linepenalty interlinepenalty  
clubpenalty widowpenalty displaywidowpenalty toddlerpenalties brokenpenalty adjdemer-  
its doublehyphendemerits finalhyphendemerits parshape interlinepenalties clubpenal-  
ties widowpenalties displaywidowpenalties brokenpenalties orphanpenalties single-  
linepenalty lineskip lineskiplimit adjustspacingstep adjustspacingshrink adjustspac-  
ingstretch endpartokens hyphenationmode parinitleftskip parinitrightskip emergen-

cyleftskip emergencyrightskip emergencyextrastretch fitnessclasses adjacentdemerits  
 hyphenpenalty exhyphenpenalty lefttwindemerits righttwindemerits  
 no set: dir leftbox leftboxwidth rightbox rightboxwidth middlebox parpasses line-  
 breakchecks state prevgraf hsize leftskip rightskip hangindent hangafter parindent  
 parfillleftskip parfillrightskip adjustspacing protrudechars pretolerance tolerance  
 emergencystretch looseness lastlinefit linepenalty interlinepenalty clubpenalty wid-  
 owpenalty displaywidowpenalty toddlerpenalties brokenpenalty adjdemerits doublehy-  
 phendemerits finalhyphendemerits parshape interlinepenalties clubpenalties widow-  
 penalties displaywidowpenalties brokenpenalties orphanpenalties singlelinepenalty  
 baselineskip lineskip lineskiplimit adjustspacingstep adjustspacingshrink adjustspac-  
 ingstretch endpartokens hyphenationmode parinitleftskip parinitrightskip emergen-  
 cyleftskip emergencyrightskip emergencyextrastretch fitnessclasses adjacentdemerits  
 hyphenpenalty exhyphenpenalty lefttwindemerits righttwindemerits

### 15.3.15 dir

Direction nodes mark parts of the running text that need a change of direction and the `\textdirection` command generates them. Contrary to LuaTeX we only have two directions.

#### fields

|      |           |       |         |         |         |
|------|-----------|-------|---------|---------|---------|
| attr | attribute | level | integer | subtype | integer |
| dir  | integer   | next  | node    |         |         |
| id   | integer   | prev  | node    |         |         |

#### subtypes

|   |        |   |        |
|---|--------|---|--------|
| 0 | normal | 1 | cancel |
|---|--------|---|--------|

#### direct helpers

appendaftertail beginofmath checkdiscretionaries collapsing copyonly count dimensions  
 endofmath exchange findattribute findattributerange findnode firstchar firstglyph  
 firstglyphnode firstitalicglyph flattendiscretionaries flattenleaders freeze  
 getattributelist getattributes getboth getbox getdirection getfirstdirectioninlist  
 getid getidssubtype getidssubtypenext getmvlolist getnext getnodes getprev  
 getspeciallist getsubtype getwordrange hasglyph hasidssubtype hpack hyphenating isboth  
 ischar isdirect isglyph isloop isnext isnextchar isnextglyph isprev isprevchar  
 isprevglyph issimilarglyph isspeciallist isvalid kerning lastnode length ligaturing  
 mlisttoohlist naturalhsize naturalwidth newcontinuationatom newmathglyph newtextglyph  
 patchattributes prependbeforehead protectglyphs protectglyphsnone protrusionskipable  
 rangedimensions removefromlist repack reverse setattributelist setattributes setboth  
 setbox setdirection setlink setnext setprev setspeciallist setsplit setsubtype  
 showlist size slide softenhyphens startofpar tonode tovaliddirect traversechar  
 traversecontent traverseglyph traverseitalic traverseleader traverselist  
 traversepossible unprotectglyphs unprotectglyphsnone unsetattributes usesfont  
 vbalance verticalbreak vpack

**userdata helpers**

instock inuse todirect

**userdata helpers**

no get: dir  
no set: dir

**15.3.16 whatsit**

A whatsit node is a real simple one and it only has a subtype. It is even less than a user node (which it actually could be) and uses hardly any memory. What you do with it it entirely up to you: it's is real minimalistic. You can assign a subtype and it has attributes. It is all up to the user (and the backend) how they are handled.

**fields**

|      |           |      |      |         |         |
|------|-----------|------|------|---------|---------|
| attr | attribute | next | node | subtype | integer |
| id   | integer   | prev | node |         |         |

**direct helpers**

appendaftertail beginofmath checkdiscretionaries collapsing copyonly count dimensions  
endofmath exchange findattribute findattributerange findnode firstchar firstglyph  
firstglyphnode firsttitalicglyph flattendiscretionaries flattenleaders freeze  
getattributelist getattributes getboth getbox getfirstdirectioninlist getid  
getidsubtype getidsubtypenext getmvllist getnext getnodes getprev getspeciallist  
getsubtype getwordrange hasglyph hasidsubtype hpack hyphenating isboth ischar  
isdirect isglyph isloop isnext isnextchar isnextglyph isprev isprevchar isprevglyph  
issimilarglyph isspeciallist isvalid kerning lastnode length ligaturing mlisttohlist  
naturalhsize naturalwidth newcontinuationatom newmathglyph newtextglyph  
patchattributes prependbeforehead protectglyphs protectglyphsnone protrusionskipable  
rangedimensions removefromlist repack reverse setattributelist setattributes setboth  
setbox setlink setnext setprev setspeciallist setsplit setsubtype showlist size slide  
softenhyphens startofpar tonode tovaliddirect traversechar traversecontent  
traverseglyph traverseitalic traverseleader traverselist traversepossible  
unprotectglyphs unprotectglyphsnone unsetattributes usesfont vbalance verticalbreak  
vpack

**userdata helpers**

instock inuse todirect

**userdata helpers**

no get: -  
no set: -

**15.3.17 attributelist**

This is the initial node of an attribute list that gets assigned to the attribute field of nodes that qualify for it. It points to a list of attributes nodes that have an index and value. Before October 2025 this

was a special type of regular attribute node (we used subtypes to distinguish). Messing with these nodes can give side effects because they are reference counted.

### fields

|       |         |      |         |         |         |
|-------|---------|------|---------|---------|---------|
| count | integer | id   | integer | prev    | node    |
| data  | integer | next | node    | subtype | integer |

### direct helpers

appendaftertail beginofmath checkdiscretionaries collapsing copyonly count dimensions  
endofmath exchange findattribute findattributerange findnode firstchar firstglyph  
firstglyphnode firsttitalicglyph flattendiscretionaries flattenleaders freeze  
getattributelist getattributes getboth getbox getfirstdirectioninlist getid  
getidsubtype getidsubtypenext getmvllist getnext getnodes getprev getspeciallist  
getsubtype getwordrange hasglyph hasidsubtype hpack hyphenating isboth ischar  
isdirect isglyph isloop isnext isnextchar isnextglyph isprev isprevchar isprevglyph  
issimilarglyph isspeciallist isvalid kerning lastnode length ligaturing mlisttohlist  
naturalhsize naturalwidth newcontinuationatom newmathglyph newtextglyph  
patchattributes prependbeforehead protectglyphs protectglyphsnone protrusionskippable  
rangedimensions removefromlist repack reverse setattributelist setattributes setboth  
setbox setlink setnext setprev setspeciallist setsplit setsubtype showlist size slide  
softenhyphens startofpar tonode tovaliddirect traversechar traversecontent  
traverseglyph traverseitalic traverseleader traverselist traversepossible  
unprotectglyphs unprotectglyphsnone unsetattributes usesfont vbalance verticalbreak  
vpack

### userdata helpers

instock inuse todirect

### userdata helpers

no get: -  
no set: count data

## 15.3.18 attribute

This is a small node but used a lot. When an attribute is set and travels with a node, we actually have a forward (only) linked list with a head node (see previous section) that keeps a reference count. These lists are (to be) sorted by attribute index. Normally you will *not* mess directly with these list because you can get unwanted side effects.

### fields

|      |         |       |         |         |         |
|------|---------|-------|---------|---------|---------|
| data | integer | index | integer | subtype | integer |
| id   | integer | next  | node    | value   | integer |

**direct helpers**

appendaftertail beginofmath checkdiscretionaries collapsing copyonly count dimensions  
 endofmath exchange findattribute findattributerange findnode firstchar firstglyph  
 firstglyphnode firstitalicglyph flattendiscretionaries flattenleaders freeze  
 getattributelist getattributes getboth getbox getdata getfirstdirectioninlist getid  
 getidsubtype getidsubtypenext getmvlldlist getnext getnodes getprev getspeciallist  
 getsubtype getwordrange hasglyph hasidsubtype hpack hyphenating isboth ischar  
 isdirect isglyph isloop isnext isnextchar isnextglyph isprev isprevchar isprevglyph  
 issimilarglyph isspeciallist isvalid kerning lastnode length ligaturing mlisttohlist  
 naturalhsize naturalwidth newcontinuationatom newmathglyph newtextglyph  
 patchattributes prependbeforehead protectglyphs protectglyphsnone protrusionskipable  
 rangedimensions removefromlist repack reverse setattributelist setattributes setboth  
 setbox setdata setlink setnext setprev setspeciallist setsplit setsubtype showlist  
 size slide softenhyphens startofpar tonode tovaliddirect traversechar traversecontent  
 traverseglyph traverseitalic traverseleader traverselist traversepossible  
 unprotectglyphs unprotectglyphsnone unsetattributes usesfont vbalance verticalbreak  
 vpack

**userdata helpers**

instock inuse todirect

**userdata helpers**

no get: data  
 no set: data index value

**15.3.19 alignrecord**

This node can be encountered in alignments and will eventually become a hlist or vlist node. It therefore has the same size and fields as those nodes. However, the following fields are overloaded by other parameters: woffset, hoffset, doffset, xoffset, yoffset, orientation, pre and post. Be careful!

**fields**

|      |         |         |           |       |           |
|------|---------|---------|-----------|-------|-----------|
| id   | integer | prev    | node      | width | dimension |
| list | node    | size    | dimension |       |           |
| next | node    | subtype | integer   |       |           |

**direct helpers**

appendaftertail beginofmath checkdiscretionaries collapsing copyonly count dimensions  
 endofmath exchange findattribute findattributerange findnode firstchar firstglyph  
 firstglyphnode firstitalicglyph flattendiscretionaries flattenleaders freeze  
 getattributelist getattributes getboth getbox getfirstdirectioninlist getid  
 getidsubtype getidsubtypenext getmvlldlist getnext getnodes getprev getspeciallist  
 getsubtype getwidth getwordrange hasglyph hasidsubtype hpack hyphenating isboth  
 ischar isdirect isglyph isloop isnext isnextchar isnextglyph isprev isprevchar  
 isprevglyph issimilarglyph isspeciallist isvalid kerning lastnode length ligaturing  
 mlisttohlist naturalhsize naturalwidth newcontinuationatom newmathglyph newtextglyph

patchattributes prependbeforehead protectglyphs protectglyphsnone protrusionskipable  
 rangedimensions removefromlist repack reverse setattributelist setattributes setboth  
 setbox setlink setnext setprev setspeciallist setsplit setsubtype setwidth showlist  
 size slide softenhyphens startofpar tonode tovaliddirect traversechar traversecontent  
 traverseglyph traverseitalic traverseleader traverselist traversepossible  
 unprotectglyphs unprotectglyphsnone unsetattributes usesfont vbalance verticalbreak  
 vpack

### userdata helpers

instock inuse todirect

### userdata helpers

no get: list width size  
 no set: list width size

## 15.3.20 unset

This node can be encountered in alignments and will eventually become a hlist or vlist node. It therefore has the same size and fields as those nodes. However, the following fields are (at least temporarily) there and they use the slots of woffset, hoffset, doffset and orientation. Be careful!

### fields

|       |           |        |           |         |           |
|-------|-----------|--------|-----------|---------|-----------|
| attr  | attribute | next   | node      | span    | integer   |
| count | integer   | prev   | node      | stretch | dimension |
| id    | integer   | shrink | dimension | subtype | integer   |

### direct helpers

appendaftertail beginofmath checkdiscretionaries collapsing copyonly count dimensions  
 endofmath exchange findattribute findattributerange findnode firstchar firstglyph  
 firstglyphnode firstitalicglyph flattendiscretionaries flattenleaders freeze  
 getattributelist getattributes getboth getbox getdepth getexcept  
 getfirstdirectioninlist getglue getheight getid getidsubtype getidsubtypenext  
 getinputfields getlist getmvlolist getnext getnodes getprev getspeciallist getsubtype  
 gettotal getwhd getwidth getwordrange hasdimensions hasglyph hasidsubtype hpack  
 hyphenating isboth ischar isdirect isglyph isloop isnext isnextchar isnextglyph  
 isprev isprevchar isprevglyph issimilarglyph isspeciallist isvalid iszeroglue kerning  
 lastnode length ligaturing mlisttohlist naturalhsize naturalwidth newcontinuationatom  
 newmathglyph newtextglyph patchattributes prependbeforehead protectglyphs  
 protectglyphsnone protrusionskipable rangedimensions removefromlist repack reverse  
 setattributelist setattributes setboth setbox setdepth setexcept setglue setheight  
 setinputfields setlink setlist setnext setprev setspeciallist setsplit setsubtype  
 setwhd setwidth showlist size slide softenhyphens startofpar tonode tovaliddirect  
 traversechar traversecontent traverseglyph traverseitalic traverseleader traverselist  
 traversepossible unprotectglyphs unprotectglyphsnone unsetattributes usesfont  
 vbalance verticalbreak vpack

## userdata helpers

instock inuse todirect

## userdata helpers

no get: attr span

no set: attr span

## 15.4 Math nodes

### 15.4.1 The concept

Many object fields in math mode are either simple characters in a specific family or math lists or node lists: `mathchar`, `mathtextchar`, `subbox` and `submlist` and `delimiter`. These are endpoints and therefore the `next` and `prev` fields of these subnodes are unused.

There is a subset of nodes dedicated to math called `noads`. These are used for simple atoms, fractions, fences, accents and radicals. When you enter a formula,  $\text{\TeX}$  creates a node list with regular (math) nodes and `noads`. Then it hands over the list the math processing engine. The result of that is a `nodelist` without `noads`. Most of the `noads` contain subnodes so that the list of possible fields is actually quite small. Math formulas are both a linked list and a tree. For instance in  $e = mc^2$  there is a linked list `e = m c` but the `c` has a superscript branch that itself can be a list with branches.

Eventually I might give a more detailed description of the differences between the five `noad` variants but for now the following has to do. One will quite likely not set that many fields at the Lua end but running over the many sub lists can make sense. One has to know what the engine is doing anyway.

### 15.4.2 noad

First, there are the objects (the  $\text{\TeX}$ book calls them ‘atoms’) that are associated with the simple math objects: `ord`, `op`, `bin`, `rel`, `open`, `close`, `punct`, `inner`, `over`, `under`, `vcenter`. These all have the same fields, and they are combined into a single node type with separate subtypes for differentiation. However, before reading on you should realize that `LuaMeta\TeX` has an extended math engine. We have not only more classes, we also have many more keys in the nodes. We won’t cover these details here.

## fields

|                        |           |                          |          |                          |          |
|------------------------|-----------|--------------------------|----------|--------------------------|----------|
| <code>analyzed</code>  | integer   | <code>mainclass</code>   | integer  | <code>scriptstate</code> | integer  |
| <code>attr</code>      | attribute | <code>next</code>        | node     | <code>source</code>      | integer  |
| <code>depth</code>     | integer   | <code>nucleus</code>     | nodelist | <code>style</code>       | integer  |
| <code>extraattr</code> | attribute | <code>options</code>     | integer  | <code>sub</code>         | nodelist |
| <code>fam</code>       | integer   | <code>prev</code>        | node     | <code>subpre</code>      | nodelist |
| <code>height</code>    | integer   | <code>prime</code>       | nodelist | <code>subshift</code>    | integer  |
| <code>hlist</code>     | nodelist  | <code>primeshift</code>  | integer  | <code>subtype</code>     | integer  |
| <code>id</code>        | integer   | <code>rightclass</code>  | integer  | <code>sup</code>         | nodelist |
| <code>italic</code>    | integer   | <code>rightslack</code>  | integer  | <code>suppre</code>      | nodelist |
| <code>leftclass</code> | integer   | <code>scriptkern</code>  | integer  | <code>supshift</code>    | integer  |
| <code>leftslack</code> | integer   | <code>scriptorder</code> | integer  | <code>width</code>       | integer  |

**subtypes**

|   |             |    |          |    |         |
|---|-------------|----|----------|----|---------|
| 0 | ordinary    | 7  | variable | 14 | middle  |
| 1 | operator    | 8  | active   | 15 | prime   |
| 2 | binary      | 9  | inner    | 16 | accent  |
| 3 | relation    | 10 | under    | 17 | fenced  |
| 4 | open        | 11 | over     | 18 | ghost   |
| 5 | close       | 12 | fraction | 19 | vcenter |
| 6 | punctuation | 13 | radical  |    |         |

**noadoptiovalues**

|            |                       |                   |                        |
|------------|-----------------------|-------------------|------------------------|
| 0x00000001 | axis                  | 0x40000000        | followedbyspace        |
| 0x00000002 | noaxis                | 0x80000000        | proportional           |
| 0x00000004 | exact                 | 0x100000000       | sourceonnucleus        |
| 0x00000008 | left                  | 0x200000000       | fixedsuperorsubscript  |
| 0x00000010 | middle                | 0x400000000       | fixedsuperandsubscript |
| 0x00000020 | right                 | 0x800000000       | autobase               |
| 0x00000040 | adapttoleftsize       | 0x1000000000      | stretch                |
| 0x00000080 | adapttorightsize      | 0x2000000000      | shrink                 |
| 0x00000100 | nosubscript           | 0x4000000000      | center                 |
| 0x00000200 | nosuperscript         | 0x8000000000      | scale                  |
| 0x00000400 | nosubprescript        | 0x10000000000     | keepbase               |
| 0x00000800 | nosuperprescript      | 0x20000000000     | single                 |
| 0x00001000 | noscript              | 0x40000000000     | norule                 |
| 0x00002000 | nooverflow            | 0x80000000000     | automiddle             |
| 0x00004000 | void                  | 0x100000000000    | reflected              |
| 0x00008000 | phantom               | 0x200000000000    | continuation           |
| 0x00010000 | openupheight          | 0x400000000000    | inheritclass           |
| 0x00020000 | openupdepth           | 0x800000000000    | discardshapekern       |
| 0x00040000 | limits                | 0x1000000000000   | realignscripts         |
| 0x00080000 | nolimits              | 0x2000000000000   | ignoreemptysubscript   |
| 0x00100000 | preferfontthickness   | 0x4000000000000   | ignoreemptysuperscript |
| 0x00200000 | noruling              | 0x8000000000000   | ignoreemptyprimescript |
| 0x00400000 | indexedsubscript      | 0x10000000000000  | continuationhead       |
| 0x00800000 | indexedsuperscript    | 0x20000000000000  | continuationkernel     |
| 0x01000000 | indexedsubprescript   | 0x40000000000000  | reorderprescripts      |
| 0x02000000 | indexedsuperprescript | 0x80000000000000  | ignore                 |
| 0x04000000 | unpacklist            | 0x100000000000000 | nomorescripts          |
| 0x08000000 | nocheck               | 0x200000000000000 | carryoverclasses       |
| 0x10000000 | auto                  | 0x400000000000000 | usecallback            |
| 0x20000000 | unrolllist            |                   |                        |

In addition to the subtypes (related to classes) that the engines knows of, there can be user defined subtypes. Not all fields make sense for every derives noad: `accent`, `fence`, `fraction` or `radical` but there we (currently) only mention the additional ones. These additional fields are taken from a pool of extra fields. Not all fields are always accessible for these nodes.

## direct helpers

appendaftertail beginofmath checkdiscretionaries collapsing copyonly count dimensions  
 endofmath exchange findattribute findattributerange findnode firstchar firstglyph  
 firstglyphnode firstitalicglyph flattendiscretionaries flattenleaders freeze  
 getanchors getattributelist getattributes getboth getbox getcharspec getclass getfam  
 getfirstdirectioninlist getid getidsubtype getidsubtypenext getmvlolist getnext  
 getnodes getnucleus getoptions getprev getprime getscripts getspeciallist getsub  
 getsubpre getsubtype getsup getsuppre getwordrange hasglyph hasidsubtype hpack  
 hyphenating isboth ischar isdirect isglyph isloop isnext isnextchar isnextglyph  
 isprev isprevchar isprevglyph issimilarglyph isspeciallist isvalid kerning lastnode  
 length ligaturing mlisttohlist naturalhsize naturalwidth newcontinuationatom  
 newmathglyph newtextglyph patchattributes prependbeforehead protectglyphs  
 protectglyphsnone protrusionskipable rangedimensions removefromlist repack reverse  
 setanchors setattributelist setattributes setboth setbox setcharspec setclass setfam  
 setlink setnext setnucleus setoptions setprev setprime setscripts setspeciallist  
 setsplit setsub setsubpre setsubtype setup setsuppre showlist size slide  
 softenhyphens startofpar tonode tovaliddirect traversechar traversecontent  
 traverseglyph traverseitalic traverseleader traverselist traversepossible  
 unprotectglyphs unprotectglyphsnone unsetattributes usesfont vbalance verticalbreak  
 vpack

## userdata helpers

instock inuse todirect

## userdata helpers

no get: hlist italic width height depth style scriptstate analyzed mainclass leftclass  
 rightclass leftslack rightslack subshift supshift primeshift scriptkern extraattr  
 no set: -

## 15.4.3 mathchar

The mathchar is the simplest subnode field, it contains the character and family for a single glyph object. The family eventually resolves on a reference to a font. Internally this nodes is one of the math kernel nodes.

### fields

|       |           |         |         |            |         |
|-------|-----------|---------|---------|------------|---------|
| attr  | attribute | id      | integer | prev       | node    |
| char  | integer   | index   | integer | properties | integer |
| fam   | integer   | next    | node    | subtype    | integer |
| group | integer   | options | integer |            |         |

### kerneloptionvalues

|      |                    |      |                   |
|------|--------------------|------|-------------------|
| 0x01 | noitaliccorrection | 0x10 | fulldiscretionary |
| 0x02 | noleftpairkern     | 0x20 | ignoredcharacter  |
| 0x04 | norightpairkern    | 0x40 | islargeoperator   |
| 0x08 | autodiscretionary  | 0x80 | hasitalicshape    |

## direct helpers

appendaftertail beginofmath checkdiscretionaries collapsing copyonly count dimensions  
endofmath exchange findattribute findattributerange findnode firstchar firstglyph  
firstglyphnode firstitalicglyph flattendiscretionaries flattenleaders freeze  
getattributelist getattributes getboth getbox getchar getchardict getcharspec getfam  
getfirstdirectioninlist getfont getid getidsubtype getidsubtypenext getmvlolist  
getnext getnodes getoptions getprev getspeciallist getsubtype getwordrange hasglyph  
hasidsubtype hpack hyphenating isboth ischar isdirect isglyph isloop isnext  
isnextchar isnextglyph isprev isprevchar isprevglyph issimilarglyph isspeciallist  
isvalid kerning lastnode length ligaturing mlisttohtml naturalhsize naturalwidth  
newcontinuationatom newmathglyph newtextglyph patchattributes prependbeforehead  
protectglyphs protectglyphsnone protrusionskipable rangedimensions removefromlist  
repack reverse setattributelist setattributes setboth setbox setchar setchardict  
setcharspec setfam setlink setnext setoptions setprev setspeciallist setsplit  
setsubtype showlist size slide softenhyphens startofpar tonode tovaliddirect  
traversechar traversecontent traverseglyph traverseitalic traverseleader traverselist  
traversepossible unprotectglyphs unprotectglyphsnone unsetattributes usesfont  
vbalance verticalbreak vpack

## userdata helpers

instock inuse todirect

## userdata helpers

no get: -

no set: -

## 15.4.4 mathtextchar

The `mathtextchar` is a special case that you will not normally encounter, it arises temporarily during math list conversion (its sole function is to suppress a following italic correction). Internally this node is one of the math kernel nodes.

### fields

|       |           |         |         |            |         |
|-------|-----------|---------|---------|------------|---------|
| attr  | attribute | id      | integer | prev       | node    |
| char  | integer   | index   | integer | properties | integer |
| fam   | integer   | next    | node    | subtype    | integer |
| group | integer   | options | integer |            |         |

### kerneloptionvalues

|      |                    |      |                   |
|------|--------------------|------|-------------------|
| 0x01 | noitaliccorrection | 0x10 | fulldiscretionary |
| 0x02 | noleftpairkern     | 0x20 | ignoredcharacter  |
| 0x04 | norightpairkern    | 0x40 | islargeoperator   |
| 0x08 | autodiscretionary  | 0x80 | hasitalicshape    |

**direct helpers**

appendaftertail beginofmath checkdiscretionaries collapsing copyonly count dimensions  
 endofmath exchange findattribute findattributerange findnode firstchar firstglyph  
 firstglyphnode firstitalicglyph flattendiscretionaries flattenleaders freeze  
 getattributelist getattributes getboth getbox getchar getchardict getcharspec getfam  
 getfirstdirectioninlist getfont getid getidsubtype getidsubtypenext getmvlolist  
 getnext getnodes getoptions getprev getspeciallist getsubtype getwordrange hasglyph  
 hasidsubtype hpack hyphenating isboth ischar isdirect isglyph isloop isnext  
 isnextchar isnextglyph isprev isprevchar isprevglyph issimilarglyph isspeciallist  
 isvalid kerning lastnode length ligaturing mlisttohlist naturalhsize naturalwidth  
 newcontinuationatom newmathglyph newtextglyph patchattributes prependbeforehead  
 protectglyphs protectglyphsnone protrusionskippable rangedimensions removefromlist  
 repack reverse setattributelist setattributes setboth setbox setchar setchardict  
 setcharspec setfam setlink setnext setoptions setprev setspeciallist setsplit  
 setsubtype showlist size slide softenhyphens startofpar tonode tovaliddirect  
 traversechar traversecontent traverseglyph traverseitalic traverseleader traverselist  
 traversepossible unprotectglyphs unprotectglyphsnone unsetattributes usesfont  
 vbalance verticalbreak vpack

**userdata helpers**

instock inuse todirect

**userdata helpers**

no get: -

no set: -

**15.4.5 subbox**

These subbox subnode is used for subsidiary list items where the list points to a 'normal' vbox or hbox.

**fields**

|      |           |      |          |         |         |
|------|-----------|------|----------|---------|---------|
| attr | attribute | list | nodelist | prev    | node    |
| id   | integer   | next | node     | subtype | integer |

**direct helpers**

appendaftertail beginofmath checkdiscretionaries collapsing copyonly count dimensions  
 endofmath exchange findattribute findattributerange findnode firstchar firstglyph  
 firstglyphnode firstitalicglyph flattendiscretionaries flattenleaders freeze  
 getattributelist getattributes getboth getbox getfirstdirectioninlist getid  
 getidsubtype getidsubtypenext getlist getmvlolist getnext getnodes getprev  
 getspeciallist getsubtype getwordrange hasglyph hasidsubtype hpack hyphenating isboth  
 ischar isdirect isglyph isloop isnext isnextchar isnextglyph isprev isprevchar  
 isprevglyph issimilarglyph isspeciallist isvalid kerning lastnode length ligaturing  
 mlisttohlist naturalhsize naturalwidth newcontinuationatom newmathglyph newtextglyph  
 patchattributes prependbeforehead protectglyphs protectglyphsnone protrusionskippable  
 rangedimensions removefromlist repack reverse setattributelist setattributes setboth

setbox setlink setlist setnext setprev setspeciallist setsplit setsubtype showlist  
 size slide softenhyphens startofpar tonode tovaliddirect traversechar traversecontent  
 traversегlyph traverseitalic traverseleader traverselist traversepossible  
 unprotectglyphs unprotectglyphsnone unsetattributes usesfont vbalance verticalbreak  
 vpack

### userdata helpers

instock inuse todirect

### userdata helpers

no get: -

no set: -

## 15.4.6 submlist

In submlist subnode the list points to a math list that is yet to be converted. Their fields

### fields

|      |           |      |          |         |         |
|------|-----------|------|----------|---------|---------|
| attr | attribute | list | nodelist | prev    | node    |
| id   | integer   | next | node     | subtype | integer |

### direct helpers

appendaftertail beginofmath checkdiscretionaries collapsing copyonly count dimensions  
 endofmath exchange findattribute findattributerange findnode firstchar firstglyph  
 firstglyphnode firstitalicglyph flattendiscretionaries flattenleaders freeze  
 getattributelist getattributes getboth getbox getfirstdirectioninlist getid  
 getidsubtype getidsubtypenext getlist getmvllist getnext getnodes getprev  
 getspeciallist getsubtype getwordrange hasglyph hasidsubtype hpack hyphenating isboth  
 ischar isdirect isglyph isloop isnext isnextchar isnextglyph isprev isprevchar  
 isprevglyph issimilarglyph isspeciallist isvalid kerning lastnode length ligaturing  
 mlisttohtml naturalhsize naturalwidth newcontinuationatom newmathglyph newtextglyph  
 patchattributes prependbeforehead protectglyphs protectglyphsnone protrusionskipable  
 rangedimensions removefromlist repack reverse setattributelist setattributes setboth  
 setbox setlink setlist setnext setprev setspeciallist setsplit setsubtype showlist  
 size slide softenhyphens startofpar tonode tovaliddirect traversechar traversecontent  
 traversегlyph traverseitalic traverseleader traverselist traversepossible  
 unprotectglyphs unprotectglyphsnone unsetattributes usesfont vbalance verticalbreak  
 vpack

### userdata helpers

instock inuse todirect

### userdata helpers

no get: -

no set: -

### 15.4.7 delimiter

There is a fifth subnode type that is used exclusively for delimiter fields. As before, the next and prev fields are unused, but we do have:

#### fields

|       |           |             |         |             |         |
|-------|-----------|-------------|---------|-------------|---------|
| attr  | attribute | largefamily | integer | smallchar   | integer |
| id    | integer   | next        | node    | smallfamily | integer |
| index | integer   | prev        | node    | subtype     | integer |

The fields largechar and largefamily can be zero, in that case the font that is set for the smallfamily is expected to provide the large version as an extension to the smallchar.

#### direct helpers

appendaftertail beginofmath checkdiscretionaries collapsing copyonly count dimensions  
endofmath exchange findattribute findattributerange findnode firstchar firstglyph  
firstglyphnode firstitalicglyph flattendiscretionaries flattenleaders freeze  
getattributelist getattributes getboth getbox getchar getchardict getcharspec  
getclass getfirstdirectioninlist getfont getid getidsubtype getidsubtypenext  
getmvllist getnext getnodes getprev getspeciallist getsubtype getwordrange hasglyph  
hasidsubtype hpack hyphenating isboth ischar isdirect isglyph isloop isnext  
isnextchar isnextglyph isprev isprevchar isprevglyph issimilarglyph isspeciallist  
isvalid kerning lastnode length ligaturing mlisttohlist naturalhsize naturalwidth  
newcontinuationatom newmathglyph newtextglyph patchattributes prependbeforehead  
protectglyphs protectglyphsnone protrusionskipable rangedimensions removefromlist  
repack reverse setattributelist setattributes setboth setbox setchar setchardict  
setcharspec setclass setlink setnext setprev setspeciallist setsplit setsubtype  
showlist size slide softenhyphens startofpar tonode tovaliddirect traversechar  
traversecontent traverseglyph traverseitalic traverseleader traverselist  
traversepossible unprotectglyphs unprotectglyphsnone unsetattributes usesfont  
vbalance verticalbreak vpack

#### userdata helpers

instock inuse todirect

#### userdata helpers

no get: index  
no set: index

### 15.4.8 accent

Accent nodes deal with stuff on top or below a math constructs.

#### fields

|                 |           |          |          |               |          |
|-----------------|-----------|----------|----------|---------------|----------|
| attr            | attribute | fraction | nodelist | overlayaccent | nodelist |
| bottomaccent    | nodelist  | id       | integer  | prev          | node     |
| bottomovershoot | nodelist  | next     | node     | subtype       | integer  |

topaccent          nodelist          topovershoot          nodelist

### subtypes

|                |               |
|----------------|---------------|
| 0 bothflexible | 2 fixedbottom |
| 1 fixedtop     | 3 fixedboth   |

*For more fields see noad. At some point we might move fields from that list to here but only when the engine also gets that split.*

### direct helpers

appendaftertail beginofmath checkdiscretionaries collapsing copyonly count dimensions  
endofmath exchange findattribute findattributerange findnode firstchar firstglyph  
firstglyphnode firsttitalicglyph flattendiscretionaries flattenleaders freeze  
getanchors getattributelist getattributes getboth getbottom getbox getclass  
getdelimiter getfam getfirstdirectioninlist getid getidsubtype getidsubtypenext  
getmvllist getnext getnodes getnucleus getoptions getprev getprime getscripts  
getspeciallist getsub getsubpre getsubtype getsup getsuppre gettop getwordrange  
hasglyph hasidsubtype hpack hyphenating isboth ischar isdirect isglyph isloop isnext  
isnextchar isnextglyph isprev isprevchar isprevglyph issimilarglyph isspeciallist  
isvalid kerning lastnode length ligaturing mlisttohlist naturalhsize naturalwidth  
newcontinuationatom newmathglyph newtextglyph patchattributes prependbeforehead  
protectglyphs protectglyphsnone protrusionskipable rangedimensions removefromlist  
repack reverse setanchors setattributelist setattributes setboth setbottom setbox  
setclass setdelimiter setfam setlink setnext setnucleus setoptions setprev setprime  
setscripts setspeciallist setsplit setsub setsubpre setsubtype setup setsuppre  
settop showlist size slide softenhyphens startofpar tonode tovaliddirect traversechar  
traversecontent traverseglyph traverseitalic traverseleader traverselist  
traversepossible unprotectglyphs unprotectglyphsnone unsetattributes usesfont  
vbalance verticalbreak vpack

### userdata helpers

instock inuse todirect

### userdata helpers

no get: topovershoot bottomovershoot  
no set: topovershoot bottomovershoot

## 15.4.9 style

These nodes are signals to switch to another math style. Currently the subtype is actually used to store the style but don't rely on that for the future.

### fields

|      |           |       |         |         |         |
|------|-----------|-------|---------|---------|---------|
| attr | attribute | prev  | node    | subtype | integer |
| id   | integer   | scale | integer |         |         |
| next | node      | style | integer |         |         |

**mathstylenamevalues**

|      |                |      |                     |
|------|----------------|------|---------------------|
| 0x00 | display        | 0x04 | script              |
| 0x01 | crampeddisplay | 0x05 | crampedscript       |
| 0x02 | text           | 0x06 | scriptscript        |
| 0x03 | crampedtext    | 0x07 | crampedscriptscript |

**mathstylevalues**

|      |                |      |                     |
|------|----------------|------|---------------------|
| 0x00 | display        | 0x04 | script              |
| 0x01 | crampeddisplay | 0x05 | crampedscript       |
| 0x02 | text           | 0x06 | scriptscript        |
| 0x03 | crampedtext    | 0x07 | crampedscriptscript |

**direct helpers**

appendaftertail beginofmath checkdiscretionaries collapsing copyonly count dimensions  
 endofmath exchange findattribute findattributerange findnode firstchar firstglyph  
 firstglyphnode firsttitalicglyph flattendiscretionaries flattenleaders freeze  
 getattributelist getattributes getboth getbox getfirstdirectioninlist getid  
 getidsubtype getidsubtypenext getmvllist getnext getnodes getprev getspeciallist  
 getsubtype getwordrange hasglyph hasidsubtype hpack hyphenating isboth ischar  
 isdirect isglyph isloop isnext isnextchar isnextglyph isprev isprevchar isprevglyph  
 issimilarglyph isspeciallist isvalid kerning lastnode length ligaturing mlisttohlist  
 naturalhsize naturalwidth newcontinuationatom newmathglyph newtextglyph  
 patchattributes prependbeforehead protectglyphs protectglyphsnone protrusionskipable  
 rangedimensions removefromlist repack reverse setattributelist setattributes setboth  
 setbox setlink setnext setprev setspeciallist setsplit setsubtype showlist size slide  
 softenhyphens startofpar tonode tovaliddirect traversechar traversecontent  
 traverseglyph traverseitalic traverseleader traverselist traversepossible  
 unprotectglyphs unprotectglyphsnone unsetattributes usesfont vbalance verticalbreak  
 vpack

**userdata helpers**

instock inuse todirect

**userdata helpers**

no get: scale  
 no set: -

**15.4.10 parameter**

These nodes are used to (locally) set math parameters. The subtype reflects a math style.

**fields**

|      |         |         |         |       |         |
|------|---------|---------|---------|-------|---------|
| id   | integer | prev    | node    | value | integer |
| name | integer | style   | integer |       |         |
| next | node    | subtype | integer |       |         |

**direct helpers**

appendaftertail beginofmath checkdiscretionaries collapsing copyonly count dimensions  
 endofmath exchange findattribute findattributerange findnode firstchar firstglyph  
 firstglyphnode firsttitalicglyph flattendiscretionaries flattenleaders freeze  
 getattributelist getattributes getboth getbox getfirstdirectioninlist getid  
 getidsubtype getidsubtypenext getmvllist getnext getnodes getprev getspeciallist  
 getsubtype getwordrange hasglyph hasidsubtype hpack hyphenating isboth ischar  
 isdirect isglyph isloop isnext isnextchar isnextglyph isprev isprevchar isprevglyph  
 issimilarglyph isspeciallist isvalid kerning lastnode length ligaturing mlisttohlist  
 naturalhsize naturalwidth newcontinuationatom newmathglyph newtextglyph  
 patchattributes prependbeforehead protectglyphs protectglyphsnone protrusionskipable  
 rangedimensions removefromlist repack reverse setattributelist setattributes setboth  
 setbox setlink setnext setprev setspeciallist setsplit setsubtype showlist size slide  
 softenhyphens startofpar tonode tovaliddirect traversechar traversecontent  
 traverseglyph traverseitalic traverseleader traverselist traversepossible  
 unprotectglyphs unprotectglyphsnone unsetattributes usesfont vbalance verticalbreak  
 vpack

**userdata helpers**

instock inuse todirect

**userdata helpers**

no get: -  
 no set: -

**15.4.11 choice**

Most of the fields of this node are lists. Depending on the subtype different field names are used.

**fields**

|         |           |         |          |              |          |
|---------|-----------|---------|----------|--------------|----------|
| attr    | attribute | post    | nodelist | scriptscript | nodelist |
| class   | integer   | pre     | nodelist | subtype      | integer  |
| display | nodelist  | prev    | node     | text         | nodelist |
| id      | integer   | replace | nodelist |              |          |
| next    | node      | script  | nodelist |              |          |

**subtypes**

0 normal                      1 discretionary

**direct helpers**

appendaftertail beginofmath checkdiscretionaries collapsing copyonly count dimensions  
 endofmath exchange findattribute findattributerange findnode firstchar firstglyph  
 firstglyphnode firsttitalicglyph flattendiscretionaries flattenleaders freeze  
 getattributelist getattributes getboth getbox getchoice getdisc  
 getfirstdirectioninlist getid getidsubtype getidsubtypenext getmvllist getnext  
 getnodes getpost getpre getprev getreplace getspeciallist getsubtype getwordrange

hasglyph hasidsubtype hpack hyphenating isboth ischar isdirect isglyph isloop isnext  
 isnextchar isnextglyph isprev isprevchar isprevglyph issimilarglyph isspeciallist  
 isvalid kerning lastnode length ligaturing mlisttohtml naturalhsize naturalwidth  
 newcontinuationatom newmathglyph newtextglyph patchattributes prependbeforehead  
 protectglyphs protectglyphsnone protrusionskipable rangedimensions removefromlist  
 repack reverse setattributelist setattributes setboth setbox setchoice setdisc  
 setlink setnext setprev setspeciallist setsplit setsubtype showlist size slide  
 softenhyphens startofpar tonode tovaliddirect traversechar traversecontent  
 traverseglyph traverseitalic traverseleader traverselist traversepossible  
 unprotectglyphs unprotectglyphsnone unsetattributes usesfont vbalance verticalbreak  
 vpack

### userdata helpers

instock inuse todirect

### userdata helpers

no get: class  
 no set: class pre post replace

## 15.4.12 radical

Radical nodes are the most complex as they deal with scripts as well as constructed large symbols.  
 Warning: never assign a node list to the nucleus, sub, sup, left, or degree field unless you are sure  
 its internal link structure is correct, otherwise an error can be triggered.

### fields

|        |           |       |          |         |          |
|--------|-----------|-------|----------|---------|----------|
| attr   | attribute | id    | integer  | size    | integer  |
| bottom | nodelist  | left  | nodelist | subtype | integer  |
| degree | nodelist  | next  | node     | top     | nodelist |
| depth  | dimension | prev  | node     |         |          |
| height | dimension | right | nodelist |         |          |

### subtypes

|   |         |   |                |   |             |
|---|---------|---|----------------|---|-------------|
| 0 | normal  | 4 | underdelimiter | 8 | delimited   |
| 1 | radical | 5 | overdelimiter  | 9 | hextensible |
| 2 | root    | 6 | delimiterunder |   |             |
| 3 | rooted  | 7 | delimiterover  |   |             |

*For more fields see noad. At some point we might move fields from that list to here but only when the engine also gets that split.*

### direct helpers

appendaftertail beginofmath checkdiscretionaries collapsing copyonly count dimensions  
 endofmath exchange findattribute findattributerange findnode firstchar firstglyph  
 firstglyphnode firstitalicglyph flattendiscretionaries flattenleaders freeze  
 getanchors getattributelist getattributes getboth getbottomdelimiter getbox getclass  
 getdegree getdelimiter getfam getfirstdirectioninlist getid getidsubtype

getidsubtypenext getleftdelimiter getmvllist getnext getnodes getnucleus getoptions  
 getprev getprime getrightdelimiter getscripts getspeciallist getsub getsubpre  
 getsubtype getsup getsuppre gettopdelimiter getwordrange hasglyph hasidsubtype hpack  
 hyphenating isboth ischar isdirect isglyph isloop isnext isnextchar isnextglyph  
 isprev isprevchar isprevglyph issimilarglyph isspeciallist isvalid kerning lastnode  
 length ligaturing mlisttohlist naturalhsize naturalwidth newcontinuationatom  
 newmathglyph newtextglyph patchattributes prependbeforehead protectglyphs  
 protectglyphsnone protrusionskipable rangedimensions removefromlist repack reverse  
 setanchors setattributelist setattributes setboth setbottomdelimiter setbox setclass  
 setdegree setdelimiter setfam setleftdelimiter setlink setnext setnucleus setoptions  
 setprev setprime setrightdelimiter setscripts setspeciallist setsplit setsub  
 setsubpre setsubtype setup setsuppre settopdelimiter showlist size slide  
 softenhyphens startofpar tonode tovaliddirect traversechar traversecontent  
 traverseglyph traverseitalic traverseleader traverselist traversepossible  
 unprotectglyphs unprotectglyphsnone unsetattributes usesfont vbalance verticalbreak  
 vpack

### userdata helpers

instock inuse todirect

### userdata helpers

no get: size height depth  
 no set: size height depth

## 15.4.13 fraction

Fraction nodes are also used for delimited cases, hence the left and right fields among.

### fields

|             |           |           |          |         |           |
|-------------|-----------|-----------|----------|---------|-----------|
| attr        | attribute | middle    | nodelist | rule    | dimension |
| denominator | nodelist  | next      | node     | subtype | integer   |
| hfactor     | integer   | numerator | nodelist | vfactor | integer   |
| id          | integer   | prev      | node     |         |           |
| left        | nodelist  | right     | nodelist |         |           |

### subtypes

|        |          |             |
|--------|----------|-------------|
| 0 over | 2 above  | 4 stretched |
| 1 atop | 3 skewed |             |

*For more fields see noad. At some point we might move fields from that list to here but only when the engine also gets that split.*

### direct helpers

appendaftertail beginofmath checkdiscretionaries collapsing copyonly count dimensions  
 endofmath exchange findattribute findattributerange findnode firstchar firstglyph  
 firstglyphnode firstitalicglyph flattendiscretionaries flattenleaders freeze  
 getanchors getattributelist getattributes getboth getbox getclass getdelimiter

getdenominator getfam getfirstdirectioninlist getid getidsubtype getidsubtypenext  
 getleftdelimiter getmvllist getnext getnodes getnumerator getoptions getprev  
 getrightdelimiter getspeciallist getsubtype getwordrange hasglyph hasidsubtype hpack  
 hyphenating isboth ischar isdirect isglyph isloop isnext isnextchar isnextglyph  
 isprev isprevchar isprevglyph issimilarglyph isspeciallist isvalid kerning lastnode  
 length ligaturing mlisttohtml naturalhsize naturalwidth newcontinuationatom  
 newmathglyph newtextglyph patchattributes prependbeforehead protectglyphs  
 protectglyphsnone protrusionskipable rangedimensions removefromlist repack reverse  
 setanchors setattributelist setattributes setboth setbox setclass setdelimiter  
 setdenominator setfam setleftdelimiter setlink setnext setnumerator setoptions  
 setprev setrightdelimiter setspeciallist setsplit setsubtype showlist size slide  
 softenhyphens startofpar tonode tovaliddirect traversechar traversecontent  
 traverseglyph traverseitalic traverseleader traverselist traversepossible  
 unprotectglyphs unprotectglyphsnone unsetattributes usesfont vbalance verticalbreak  
 vpack

### userdata helpers

instock inuse todirect

### userdata helpers

no get: rule hfactor vfactor  
 no set: rule hfactor vfactor

## 15.4.14 fence

Fence nodes come in pairs but either one can be a dummy (this period driven empty fence). Some of these fields are used by the renderer and might get adapted in the process.

### fields

|                 |           |               |         |              |           |
|-----------------|-----------|---------------|---------|--------------|-----------|
| attr            | attribute | id            | integer | subtype      | integer   |
| bottom          | integer   | nestingfactor | integer | top          | integer   |
| bottomovershoot | dimension | next          | node    | topovershoot | dimension |
| delimiter       | nodelist  | prev          | node    | variant      | integer   |

### subtypes

|         |          |            |
|---------|----------|------------|
| 0 unset | 2 middle | 4 operator |
| 1 left  | 3 right  | 5 no       |

*For more fields see noad. At some point we might move fields from that list to here but only when the engine also gets that split.*

### direct helpers

appendaftertail beginofmath checkdiscretionaries collapsing copyonly count dimensions  
 endofmath exchange findattribute findattributerange findnode firstchar firstglyph  
 firstglyphnode firstitalicglyph flattendiscretionaries flattenleaders freeze  
 getanchors getattributelist getattributes getboth getbottom getbottomdelimiter getbox  
 getclass getdelimiter getdepth getfam getfirstdirectioninlist getheight getid

```

getidsubtype getidsubtypenext getmvllist getnext getnodes getprev getspeciallist
getsubtype gettop gettopdelimiter gettotal getwordrange hasglyph hasidsubtype hpack
hyphenating isboth ischar isdirect isglyph isloop isnext isnextchar isnextglyph
isprev isprevchar isprevglyph issimilarglyph isspeciallist isvalid kerning lastnode
length ligaturing mlisttohlist naturalhsize naturalwidth newcontinuationatom
newmathglyph newtextglyph patchattributes prependbeforehead protectglyphs
protectglyphsnone protrusionskipable rangedimensions removefromlist repack reverse
setanchors setattributelist setattributes setboth setbottom setbottomdelimiter setbox
setclass setdelimiter setdepth setfam setheight setlink setnext setprev
setspeciallist setsplit setsubtype settop settopdelimiter showlist size slide
softenhyphens startofpar tonode tovaliddirect traversechar traversecontent
traverseglyph traverseitalic traverseleader traverselist traversepossible
unprotectglyphs unprotectglyphsnone unsetattributes usesfont vbalance verticalbreak
vpack

```

### userdata helpers

```
instock inuse todirect
```

### userdata helpers

```

no get: nestingfactor topovershoot bottomovershoot
no set: nestingfactor topovershoot bottomovershoot

```

## 15.5 Helpers

### 15.5.1 Introduction

The userdata node variant has accessors on that object but when we use the indexed variant we use functions. As a consequence there are more helpers for direct nodes than for userdata nodes and many of them accept more arguments or have multiple return values. When you use ConT<sub>E</sub>Xt you will notice that instead of the `node.direct` namespace we use `nuts`. Among the reasons is that we had an intermediate variant in ConT<sub>E</sub>Xt MkIV before we had these direct nodes. That variant was more efficient than the userdata accessors and triggered the introduction of direct nodes after which we dropped the intermediate variant. So, for ConT<sub>E</sub>Xt users direct nodes are nuts.

### 15.5.2 Housekeeping

This function returns an array that maps node id numbers to node type strings, providing an overview of the possible top-level id types.

```

function node.types ( )
  return <t:table> -- identifiers
end

```

This shows the names of the nodes and their internal numbers. Not all nodes are visible unless one goes really deep down into lists. The next two convert a name to its internal numeric representation and vice versa. The numbers don't relate to importance or some ordering; they just appear in the order that is handy for the engine. Commands like this are rather optimized so performance should be ok but you can of course always store the id in a Lua number.

```

function node.id ( <t:string> name )
    return <t:integer> -- identifier
end

function node.type ( <t:integer> identifier )
    return <t:string> -- name
end

```

This function returns an indexed table with valid field names for a particular type of node. Some fields (like total) can be constructed from other fields.

```

function node.fields ( <t:integer> identifier | <t:string> name )
    return <t:table> -- fields
end

```

The hasfield function returns a boolean that is only true if n is actually a node, and it has the field. This function probably is not that useful but some nodes don't have a subtype, attr or prev field and this is a way to test for that.

```

function node.direct.hasfield ( <t:direct> n | <t:string> name )
    return <t:boolean> -- okay
end

```

The new function creates a new node. All its fields are initialized to either zero or nil except for id and subtype. Instead of numbers you can also use strings (names). If you pass a second argument the subtype will be set too.

```

function node.direct.new (
    <t:number> id | <t:string> name
)
    return <t:direct.> -- node
end

function node.direct.new (
    <t:number> id | <t:string> name,
    <t:number> | <t:string> subtype
)
    return <t:direct.> -- node
end

```

As already has been mentioned, you are responsible for making sure that nodes created this way are used only once, and are freed when you don't pass them back somehow.

The next one frees node n from T<sub>E</sub>X's memory. Be careful: no checks are done on whether this node is still pointed to from a register or some next field: it is up to you to make sure that the internal data structures remain correct. Fields that point to nodes or lists are flushed too. So, when you used their content for something else you need to set them to nil first.

```

function node.direct.free ( <t:direct> n )
    return <t:direct> -- next
end

```

The free function returns the next field of the freed node, while the flushnode alternative returns nothing.

```
function node.direct.flush ( <t:direct> n )
  -- no return values
end
```

A list starting with node *n* can be flushed from T<sub>E</sub>X's memory too. Be careful: no checks are done on whether any of these nodes is still pointed to from a register or some next field: it is up to you to make sure that the internal data structures remain correct.

```
function node.direct.flushlist ( <t:direct> n )
  -- no return values
end
```

When you free for instance a discretionary node, `flushlist` is applied to the `pre`, `post`, `replace` so you don't need to do that yourself. Assigning them `nil` won't free those lists!

This creates a deep copy of node *n*, including all nested lists as in the case of a `hlist` or `vlist` node. Only the `next` field is not copied.

```
function node.direct.copy ( <t:direct> n )
  return <t:direct> -- copy
end
```

A deep copy of the node list that starts at *n* can be created too. If *m* is also given, the copy stops just before node *m*.

```
function node.direct.copyleft ( <t:direct> n )
  return <t:direct> -- copy
end

function node.direct.copyleft ( <t:direct> n, <t:direct> m )
  return <t:direct> -- copy
end
```

Note that you cannot copy attribute lists this way. However, there is normally no need to copy attribute lists because when you do assignments to the `attr` field or make changes to specific attributes, the needed copying and freeing takes place automatically. When you change a value of an attribute *in* a list, it will affect all the nodes that share that list.

```
function node.direct.write ( <t:direct> n )
  -- no return values
end
```

This function will append a node list to T<sub>E</sub>X's 'current list'. The node list is not deep-copied! There is no error checking either! You might need to enforce horizontal mode in order for this to work as expected.

### 15.5.3 Manipulating lists

Unless there is a bug or a callback messes up a node list is dual linked. In original T<sub>E</sub>X nodes had to be small so nodes only had a next pointer. If you run into an issue you can use the `next` helper to sure that the node list is double linked.

```
function node.direct.slide ( <t:direct> n )
```

```

    return <t:direct> -- tail
end

```

In most cases  $\text{\TeX}$  itself only uses next pointers but your other callbacks might expect proper prev pointers too. So, when you run into issues or are in doubt, apply the slide function before you return the list. You can also get the tail without sliding:

```

function node.direct.tail ( <t:direct> n )
    return <t:direct> -- tail
end

```

For tracing purposes we have a few counters. The first one returns the number of nodes contained in the node list that starts at  $n$ . If  $m$  is also supplied it stops at  $m$  instead of at the end of the list. The node  $m$  is not counted.

```

function node.direct.length (
    <t:direct> n
)
    return <t:integer>
end

```

```

function node.direct.length (
    <t:direct> n,
    <t:direct> m
)
    return <t:integer>
end

```

The second one the number of nodes contained in the node list that starts at  $n$  that have a matching id field. If  $m$  is also supplied, counting stops at  $m$  instead of at the end of the list. The node  $m$  is not counted. This function also accept string id's.

```

function node.direct.count (
    <t:integer> id,
    <t:direct> n
)
    return <t:integer>
end

```

```

function node.direct.count (
    <t:integer> id,
    <t:direct> n,
    <t:direct> m
)
    return <t:integer>
end

```

This function removes the node current from the list following head. It is your responsibility to make sure it is really part of that list. The return values are the new head and current nodes. The returned current is the node following the current in the calling argument, and is only passed back as a convenience (or nil, if there is no such node). The returned head is more important, because if the

function is called with current equal to head, it will be changed. When the third argument is passed, the node is freed.

```
function node.direct.remove ( <t:direct> head, <t:direct> current )
  return
    <t:direct> head,
    <t:direct> current,
    <t:direct> removed
end

function node.direct.remove ( <t:direct> head, <t:direct> current, <t:boolean> free)
  return
    <t:direct> -- head,
    <t:direct> -- current
end
```

This function inserts the node new before current into the list following head. It is your responsibility to make sure that current is really part of that list. The return values are the (potentially mutated) head and the node new, set up to be part of the list (with correct next field). If head is initially nil, it will become new.

```
function node.direct.insertbefore (
  <t:direct> head,
  <t:direct> current,
  <t:direct> new
)
  return
    <t:direct>, -- head
    <t:direct> -- new
end
```

This function inserts the node new after current into the list following head. It is your responsibility to make sure that current is really part of that list. The return values are the head and the node new, set up to be part of the list (with correct next field). If head is initially nil, it will become new.

```
function node.direct.insertafter (
  <t:direct> head,
  <t:direct> current,
  <t:direct> new
)
  return
    <t:direct>, -- head
    <t:direct> -- new
end
```

You can also mess with the list by changing the next or prev fields, using:

```
function node.direct.setprev ( <t:direct> n, <t:direct> prv ) end
function node.direct.setnext ( <t:direct> n, <t:direct> nxt ) end
function node.direct.setboth ( <t:direct> n, <t:direct> prv, <t:direct> nxt ) end
```

The next function pops the last node from T<sub>EX</sub>'s 'current list'. It returns that node, or nil if the current list is empty.

```

function node.direct.lastnode ( )
  return <t:direct> n
end

```

This helper returns the location of the first match at or after node n:

```

function node.direct.findnode ( <t:direct> n, <t:integer> subtype )
  return <t:direct> -- n
end

function node.direct.findnode ( <t:direct> n )
  return
    <t:direct>, -- n
    <t:integer> -- subtype
end

```

### 15.5.4 Traversing

The easiest do-it-yourself approach to run over a list of nodes is to use one of the following functions:

```

function node.direct.getnext ( <t:direct> n )
  return <t:direct> | <t:nil>
end

function node.direct.getprev ( <t:direct> n )
  return <t:direct> | <t:nil>
end

function node.direct.getboth ( <t:direct> n )
  return
    <t:direct> | <t:nil>, -- prev
    <t:direct> | <t:nil> -- next
end

```

Instead of using these you can use one of the iterators that loops over the node list that starts at n.

```

function node.direct.traverse ( <t:direct> n )
  return
    <t:direct> t,
    <t:integer> id,
    <t:integer> subtype
end

```

Typically code looks like this:

```

for n in node.traverse(head) do
  -- whatever
end

```

which is functionally equivalent to:

```

do

```

```

local n
local function f (head,var)
    local t
    if var == nil then
        t = head
    else
        t = var.next
    end
    return t
end
while true do
    n = f (head, n)
    if n == nil then
        break
    end
    -- whatever
end
end
end

```

It should be clear from the definition of the function `f` that even though it is possible to add or remove nodes from the node list while traversing, you have to take great care to make sure all the next (and prev) pointers remain valid.

If the above is unclear to you, see the section ‘For Statement’ in the Lua Reference Manual.

This is an iterator that loops over all the nodes in the list that starts at `n` that have a matching `id` field. See the previous section for details. The change is in the local function `f`, which now does an extra while loop checking against the upvalue `id`, kind of like:

```

local function f(head,var)
    local t
    if var == nil then
        t = head
    else
        t = var.next
    end
    while not t.id == id do
        t = t.next
    end
    return t
end
end

```

This and the previously discussed `traverse` are the only traverses provided for userdata nodes.

```

function node.direct.traverseid ( <t:integer> id, <t:direct> n )
    return
        <t:direct> t,
        <t:integer> subtype
end

```

The `traversechar` iterator loops over the glyph nodes in a list. Only nodes with a subtype less than 256 are seen.

*NEEDS CHECKING: protected check*

```
function node.direct.traversechar ( <t:direct> n )
  return
    <t:direct>, -- n
    <t:integer>, -- char
    <t:integer> -- font
end
```

The traverseglyph iterator loops over a list and returns the list and filters all glyphs:

```
function node.direct.traverseglyph ( <t:direct> n )
  return
    <t:direct>, -- n
    <t:integer>, -- char
    <t:integer> -- font
end
```

This iterator loops over the hlist and vlist nodes in a list. The four return values can save some time compared to fetching these fields but in practice you seldom need them all.

```
function node.direct.traverselist ( <t:direct> n )
  return
    <t:direct>, -- n
    <t:integer>, -- identifier
    <t:integer>, -- subtype
    <t:direct> -- list
end
```

This iterator loops over nodes that have content: hlist, vlist, glue with leaders, glyph, disc and rule nodes.

```
function node.direct.traversecontent ( <t:direct> n )
  return
    <t:direct>, -- n
    <t:integer>, -- identifier
    <t:integer>, -- subtype
    <t:direct> -- listorleader
end
```

The traversers also support backward traversal. An optional extra boolean triggers this. Yet another optional boolean will automatically start at the end of the given list. So, if we want both we use:

```
function node.direct.traverse (
  <t:direct> n,
  <t:boolean> reverse,
  <t:boolean> startatend
)
  return
    <t:direct> t,
    <t:integer> id,
    <t:integer> subtype
```

end

### 15.5.5 Glyphs

Glyphs have a lot of parameters and there are many setters and getters that can access them. Some generic ones, like `getwidth` are discussed in other subsections, some are more specific to glyphs:

```
function node.direct.getslant ( <t:direct> g ) return <t:integer> end
function node.direct.getweight ( <t:direct> g ) return <t:integer> end
```

and

```
function node.direct.setslant ( <t:direct> g, <t:integer> slant ) end
function node.direct.setweight ( <t:direct> g, <t:integer> weight ) end
```

### 15.5.6 Glue

You can set the five properties of a glue in one go. If a non-numeric value is passed the property becomes zero.

```
function node.direct.setglue ( <t:direct> n )
  -- no return values
end
```

```
function node.direct.setglue (
  <t:direct> n,
  <t:integer> width,
  <t:integer> stretch,
  <t:integer> shrink,
  <t:integer> stretchorder,
  <t:integer> shrinkorder
)
  -- no return values
end
```

When you pass values, only arguments that are numbers are assigned so the next call will only adapt the width and shrink.

```
node.direct.setglue(n,655360,false,65536)
```

When a list node is passed, you set the glue, order and sign instead. The next call will return five values or nothing when no glue is passed.

```
function node.direct.getglue ( <t:direct> n )
  return
    <t:integer>, -- width
    <t:integer>, -- stretch
    <t:integer>, -- shrink
    <t:integer>, -- stretchorder
    <t:integer> -- shrinkorder
```

When the second argument is false, only the width is returned (this is consistent with `tex.get`). When a list node is passed, you get back the glue that is set, the order of that glue and the sign.

This function returns true when the width, stretch and shrink properties are all zero.

```
function node.direct.iszeroglue ( <t:direct> n )
  return <t:boolean> -- allzero
end
```

Glue is not only, well, glue. The to be filled space can also be occupied by a rule, boxes, glyphs and what more. You can get the list that makes this with:

```
function node.direct.getleader ( <t:direct> n )
  return <t:direct> -- list
end
```

and set the list with

```
function node.direct.setleader ( <t:direct> n, <t:direct> l | <t:nil> )
  -- no return values
end
```

### 15.5.7 Attributes

Assignments to attributes registers result in assigning lists with set attributes to nodes and the implementation is non-trivial because the value that is attached to a node is essentially a (sorted) sparse array of key-value pairs. It is generally easiest to deal with attribute lists and attributes by using the dedicated functions in the node library.

An attribute comes in two variants, indicated by subtype. Because attributes are stored in a sorted linked list, and because they are shared, the first node is a list reference node and the following ones are value nodes. So, most attribute nodes are value nodes. These are forward linked lists. Because there are assumptions to how these list are build you should rely on the helpers, also because details might change.

This returns the currently active list of attributes, if there is one.

```
function node.direct.currentattr()
  return <t:direct> -- list
end
```

The intended usage of `currentattr` is as follows (we use the `userdata` interface here):

```
local x1 = node.new("glyph")
x1.attr = node.currentattr()
local x2 = node.new("glyph")
x2.attr = node.currentattr()
```

or:

```
local x1 = node.new("glyph")
local x2 = node.new("glyph")
local ca = node.currentattr()
```

```
x1.attr = ca
x2.attr = ca
```

The attribute lists are reference counted and the assignment takes care of incrementing the count. You cannot expect the value `ca` to be valid any more when you assign attributes (using `tex.setattribute`) or when control has been passed back to  $\TeX$ .

```
<number> v = node.hasattribute ( <node> n, <number> id )
<number> v = node.hasattribute ( <node> n, <number> id, <number> val )
```

Tests if a node has the attribute with number `id` set. If `val` is also supplied, also tests if the value matches `val`. It returns the value, or, if no match is found, `nil`.

```
function node.direct.getattribute ( <t:direct> n, <t:integer> id )
    return <t:integer> -- value
end
```

The previous function tests if a node has an attribute with number `id` set. It returns the value, or, if no match is found, `nil`. If no `id` is given then the zero attributes is assumed.

```
function node.direct.findattribute ( <t:direct> n, <t:integer> id )
    return
        <t:integer>, -- value
        <t:direct>  -- node
end
```

Finds the first node that has attribute with number `id` set. It returns the value and the node if there is a match and otherwise nothing.

```
function node.direct.setattribute ( <t:direct> n, <t:integer> id, <t:integer> value )
    -- no return values
end
```

Sets the attribute with number `id` to the value `value`. Duplicate assignments are ignored.

```
function node.direct.unsetAttribute ( <t:direct> n, <t:integer> id )
    return <t:integer> -- value
end
```

```
function node.direct.unsetAttribute ( <t:direct> n, <t:integer> id, <t:integer> value
)
    return <t:integer> -- value
end
```

Unsets the attribute with number `id`. If `value` is also supplied, it will only perform this operation if the value matches `value`. Missing attributes or attribute-value pairs are ignored. If the attribute was actually deleted, the function returns its old value, otherwise it returns `nil`.

### 15.5.8 Glyph handling

Processing a character stream into a visual representation using glyphs is one of the important processes in the engine. In  $\TeX$ 82 this happens in two places. When the text is read ligaturing and

kerning takes place and the list can, if needed, be packed into a box because the dimensions are now known. When that list is to become a paragraph it might be that lines get split and when a word can be hyphenated the ligaturing and kerning is reverted, the word gets hyphenated, ligatures and kerns get reapplied and the process goes on.

In OpenType processing characters is way more complex. Even if we delegate this to a library, the fact that we have a mix of text and whatever, potential hyphenation as well as spaces turned glue, means that we need to do some juggling with nodes. For that reason hyphenation (of the whole list), ligaturing and kerning has been split into clearly separates stages. One can still apply the original T<sub>E</sub>X variants but in practice it is Lua that does the juggling of nodes in more complex situations. And we're not only talking of font processing. For instance, additional inter-character kerning can be done in Lua too.

This all means that we have quite a repertoire of helpers that deal with glyph processing efficiently.

We can locate the first node in the list starting at *n* that is a glyph node with a subtype indicating it is a glyph, or nil. If *m* is given, processing stops at (but including) that node, otherwise processing stops at the end of the list. The `char` and `glyph` variants check for the protected field being (yet) unset or (already) set.

```
function node.direct.firstglyphnode ( <t:direct> n )
    return <t:direct> -- n
end

function node.direct.firstglyphnode ( <t:direct> n, <t:direct> m )
    return <t:direct> -- n
end
```

The next functions can be used to determine if processing is needed. We distinguish between a character (unprocessed) and a glyph (processed or unprocessed). When we check for a glyph there are three possible outcomes:

```
function node.direct.isglyph ( <t:direct> n )
    return
        <t:nil>,
        <t:nil>
end

function node.direct.isglyph ( <t:direct> n )
    return
        <t:false>,
        <t:integer> -- identifier
end

function node.direct.isglyph ( <t:direct> n )
    return
        <t:integer>, -- character
        <t:integer> -- font
end
```

Checking for a processed character is more complicated. If the glyph has been processed and the protected property has been set, we get this:

```
function node.direct.ischar ( <t:direct> n )
    return <t:false>
end
```

If that's not the case additional arguments are checked. If we don't pass a valid integer, the character value is returned:

```
function node.direct.ischar ( <t:direct> n, <t:integer> font )
    return <t:integer> -- character
end
```

but when we passed a font identifier indeed we check if that one matches the one in the glyph and if not again we get:

```
function node.direct.ischar ( <t:direct> n, <t:integer> font )
    return <t:false> --
end
```

From there on we check for more arguments to match the glyph fields:

```
function node.direct.ischar (
    <t:direct> n,
    <t:integer> font,
    <t:integer> data
)
    return <t:false> | <t:integer> -- character
end
```

```
function node.direct.ischar (
    <t:direct> n,
    <t:integer> font,
    <t:integer> data,
    <t:integer> state
)
    return <t:false> | <t:integer> -- character
end
```

```
function node.direct.ischar (
    <t:direct> n,
    <t:integer> font,
    <t:integer> scale,
    <t:integer> xscale,
    <t:integer> yscale,
)
    return <t:false> | <t:integer> -- character
end
```

```
function node.direct.ischar (
    <t:direct> n,
    <t:integer> font,
```

```

    <t:integer> data,
    <t:integer> scale,
    <t:integer> xscale,
    <t:integer> yscale,
)
    return <t:false> | <t:integer> -- character
end

```

There are reasons for these combined tests and they can be found in the ConT<sub>E</sub>Xt font handler. A related helper is one that compares the font, data, scale, xscale, yscale, slant and weight.

```

function node.direct.issimilarglyph ( <t:direct> one, <t:direct> two )
    return <t:boolean> -- similar
end

```

This function returns the first glyph or disc node in the given list:

```

function node.direct.hasglyph ( <t:direct> n )
    return <t:direct> -- n
end

```

Traditional T<sub>E</sub>X ligature processing can be achieved with the next helper. This assumes that the ligature information is present in the font. In ConT<sub>E</sub>Xt we call this base mode processing.

```

function node.direct.ligaturing ( <t:direct> first )
    return
        <t:direct>, -- head
        <t:direct>, -- tail
        <t:boolean> -- success
end

function node.direct.ligaturing ( <t:direct> first, <t:direct> last )
    return
        <t:direct>, -- head
        <t:direct>, -- tail
        <t:boolean> -- success
end

```

Traditional T<sub>E</sub>X font kern processing can be achieved with the next helper. This assumes that the kern information is present in the font. In ConT<sub>E</sub>Xt we call this base mode processing.

```

function node.direct.kerning ( <t:direct> first )
    return
        <t:direct>, -- head
        <t:direct>, -- tail
        <t:boolean> -- success
end

function node.direct.kerning ( <t:direct> first, <t:direct> last )
    return
        <t:direct>, -- head

```

```

    <t:direct>, -- tail
    <t:boolean> -- success
end

```

When processing is done, you can mark the glyph nodes as protected in order to prevent redundant processing, for instance because boxed material gets unboxed. Where in LuaTeX the subtype gets changed by adding or subtracting 256, in LuaMetaTeX we have a dedicated (small) protection field.

```

function node.direct.protectglyph ( <t:direct> n )
    -- no return values
end

function node.direct.protectglyphs ( <t:direct> first, <t:direct> last )
    -- no return values
end

```

The opposite action can also be done.

```

function node.direct.unprotectglyph ( <t:direct> n )
    -- no return values
end

function node.direct.unprotectglyphs ( <t:direct> first, <t:direct> last )
    -- no return values
end

```

The next function checks if protrusion is active at a line boundary, in which case the glyph node can be skipped. It's not that useful in the end.

```

function node.direct.protrusionskipable ( <t:direct> n )
    return <t:boolean> -- skippable
end

```

Once we're done we can freeze leaders: apply the glue to the leader and freeze the boxes or whatever is at hand.

```

function node.direct.flattenleaders ( <t:direct> n )
    return
    <t:direct>, -- head
    <t:integer> -- count
end

```

### 15.5.9 Discretionaries

Discretionaries and glyphs are the carriers of text. Where the core of glyph nodes are the font and char fields, in disc nodes we have to focus on the pre, post and replace fields. These point to linked lists that are a mix of glyph, kerns and (in LuaMetaTeX fixed width) glue. here are the accessors:<sup>24</sup>

```

function node.direct.getpost ( <t:direct> d, <t:boolean> tailtoo )
    return

```

<sup>24</sup> These are a bit more generic because they also return fields from choice nodes and possibly hlist and vlist nodes.

```

        <t:direct>, -- head
        <t:direct> -- tail
end

function node.direct.getpre ( <t:direct> d, <t:boolean> tailtoo )
    return
        <t:direct>, -- head
        <t:direct> -- tail
end

function node.direct.getreplace ( <t:direct> d, <t:boolean> tailtoo )
    return
        <t:direct>, -- head
        <t:direct> -- tail
end

function node.direct.getdisc ( <t:direct> d, <t:boolean> tailtoo )
    return
        <t:direct>, -- prehead
        <t:direct>, -- posthead
        <t:direct>, -- replacehead
        <t:direct>, -- pretail
        <t:direct>, -- posttail
        <t:direct> -- replacetail
end

```

We also have setters:

```

function node.direct.setpost    ( <t:direct> d, <t:direct> | <t:nil> ) end
function node.direct.setpre    ( <t:direct> d, <t:direct> | <t:nil> ) end
function node.direct.setreplace ( <t:direct> d, <t:direct> | <t:nil> ) end

```

A major update can be done with this one:

```

function node.direct.setdisc (
    <t:direct>,          -- discretionary
    <t:direct> | <t:nil>, -- pre
    <t:direct> | <t:nil>, -- post
    <t:direct> | <t:nil>, -- replace
    <t:subtype> | <t:nil>, -- subtype
    <t:subtype> | <t:nil> -- penalty
)
    -- no return values
end

```

From this you can deduce that we can also say:

```

function node.direct.getpenalty ( <t:direct> d )
    return <t:integer> -- penalty
end

function node.direct.setpenalty ( <t:direct> d, <t:integer> penalty )

```

```
-- no return value
end
```

The next pair targets glyphs and normally you will not use the setter, because the engine takes care of setting that state.

```
function node.direct.getdiscpart ( <t:direct> g )
  return
    <t:integer>, -- part
    <t:integer>, -- after
    <t:integer>  -- code
end
```

```
function node.direct.setdiscpart (
  <t:direct> g,
  <t:integer> part
  <t:integer> after
  <t:integer> code
)
  -- no return value
end
```

The part and after properties relate to discretionary nodes that might have been flattened. The complication in (tracing) here is that information is lost so we store the states in the glyph node.

### discpartvalues

|      |       |      |         |
|------|-------|------|---------|
| 0x00 | unset | 0x03 | replace |
| 0x01 | pre   | 0x04 | always  |
| 0x02 | post  |      |         |

The code properties relate to where the (usually hyphen) character comes from:

### glyphdiscvalues

|      |           |      |             |
|------|-----------|------|-------------|
| 0x01 | normal    | 0x04 | mathematics |
| 0x02 | explicit  | 0x05 | syllable    |
| 0x03 | automatic |      |             |

When you fool around with disc nodes you need to be aware of the fact that they have a special internal data structure. As long as you reassign the fields when you have extended the lists it's ok because then the tail pointers get updated, but when you add to list without reassigning you might end up in trouble when the linebreak routine kicks in. You can call this function to check the list for issues with disc nodes.

```
function node.direct.checkdiscretionary ( <t:direct> n )
  -- no return values
end
```

The plural variant runs over all disc nodes in a list, the singular variant checks one node only (it also checks if the node is a disc node).

```
function node.direct.checkdiscretionaries ( <t:direct> head )
```

```

    -- no return values
end

```

This function will remove the discretionaries in the list and inject the replace field when set.

```

function node.direct.flattendiscretionaries ( <t:direct> n )
    return
        <t:direct>, -- head
        <t:integer> -- count
end

```

### 15.5.10 Packaging and dimensions

At some point a node list has to be packed in either a horizontal or vertical box. There are restrictions to what can get packed, for instance you cannot have glyphs in a vertical list.

The hpack function creates a new hlist by packaging the list that begins at node n into a horizontal box. With only a single argument, this box is created using the natural width of its components. In the three argument form, info must be either additional or exactly, and w is the additional (`\hbox` spread) or exact (`\hbox` to) width to be used. The second return value is the badness of the generated box.

```

function node.direct.hpack (
    <t:direct> list
)
    return
        <t:direct>, -- box
        <t:integer> -- badness
end

```

```

function node.direct.hpack (
    <t:direct> list,
    <t:integer> width,
    <t:string> info -- "additional" | "exactly"
)
    return
        <t:direct>, -- box
        <t:integer> -- badness
end

```

```

function node.direct.hpack (
    <t:direct> list,
    <t:integer> width,
    <t:string> info, -- "additional" | "exactly"
    <t:integer> direction
)
    return
        <t:direct>, -- box
        <t:integer> -- badness
end

```

The vpack function creates a new vlist by packaging the list that begins at node n into a vertical box. With only a single argument, this box is created using the natural height of its components. In the three argument form, info must be either additional or exactly, and w is the additional (`\vbox` spread) or exact (`\vbox` to) height to be used.

```
function node.direct.vpack (
  <t:direct> list
)
  return
    <t:direct>, -- box
    <t:integer> -- badness
end
```

```
function node.direct.vpack (
  <t:direct> list,
  <t:integer> height,
  <t:string> info -- "additional" | "exactly"
)
  return
    <t:direct>, -- box
    <t:integer> -- badness
end
```

```
function node.direct.vpack (
  <t:direct> list,
  <t:integer> height,
  <t:string> info, -- "additional" | "exactly"
  <t:integer> direction
)
  return
    <t:direct>, -- box
    <t:integer> -- badness
end
```

This function calculates the natural in-line dimensions of the node list starting at node first and terminating just before node last (or the end of the list, if there is no second argument). The return values are scaled points.

```
function node.direct.dimensions (
  <t:direct> first,
  <t:direct> last
)
  return
    <t:integer>, -- width
    <t:integer>, -- height
    <t:integer> -- depth
end
```

This alternative calling method takes glue settings into account and is especially useful for finding the actual width of a sublist of nodes that are already boxed, for example in code like this, which prints the width of the space in between the a and b as it would be if `\box0` was used as-is:

```

\setbox0 = \hbox to 20pt {a b}

\directlua{print (node.dimensions(
    tex.box[0].glueset,
    tex.box[0].gluesign,
    tex.box[0].glueorder,
    tex.box[0].head.next,
    node.tail(tex.box[0].head)
)) }

```

You need to keep in mind that this is one of the few places in T<sub>E</sub>X where floats are used, which means that you can get small differences in rounding when you compare the width reported by `hpack` with `dimensions`.

```

function node.direct.dimensions (
    <t:number> glueset,
    <t:integer> gluesign
    <t:integer> glueorder,
    <t:direct> first,
    <t:direct> last
)
    return
        <t:integer>, -- width
        <t:integer>, -- height
        <t:integer> -- depth
end

```

This alternative saves a few lookups and can be more convenient in some cases:

```

function node.direct.rangedimensions (
    <t:direct> parent,
    <t:direct> first,
    <t:direct> last
)
    return
        <t:integer>, -- width
        <t:integer>, -- height
        <t:integer> -- depth
end

```

If you only need the width, a simple and somewhat more efficient variant is this, where again `last` is optional:

```

function node.direct.naturalwidth (
    <t:direct> first,
    <t:direct> last
)
    return <t:integer> -- width
end

```

More low level are the following helpers. They accept various kind of nodes `hlist`, `vlist`, `unset`, `rule`, `glyph` or `glue` (because these can have a leader).

```

function node.direct.getwhd ( <t:direct> n )
  return
    <t:dimension>, -- width
    <t:dimension>, -- height
    <t:dimension>  -- depth
end

```

In case of as glyph you can also get the expansion:

```

function node.direct.getwhd ( <t:direct> n, <t:true> expansion )
  return
    <t:dimension>, -- width
    <t:dimension>, -- height
    <t:dimension>, -- depth
    <t:integer>    -- expansion
end

```

The getwidth accepts even more node types: hlist, vlist, unset, align, rule, glue, gluespec, glyph, kern and math (surround).

```

function node.direct.getwidth ( <t:direct> n )
  return <t:dimension> -- width
end

```

And for glyphs:

```

function node.direct.getwidth ( <t:direct> n, <t:true> expansion )
  return
    <t:dimension>, -- width
    <t:dimension>  -- expansion
end

```

The getter for height operates on hlist, vlist, unset, rule, insert and fence.

```

function node.direct.getheight ( <t:direct> n )
  return <t:dimension> -- height
end

```

For the depth we have a different repertoire: hlist, vlist, unset, rule, insert, glyph and fence.

```

function node.direct.getdepth ( <t:direct> n )
  return <t:dimension> -- depth
end

```

For hlist, vlist, unset, rule, insert\_node:, glyph and fence we can get the total of height and depth:

```

function node.direct.gettotal ( <t:direct> n )
  return <t:dimension> -- height + depth
end

```

Only hlist and vlist have a (vertical or horizontal) shift:

```

function node.direct.getshift ( <t:direct> n )

```

```

    return <t:dimension> -- shift
end

```

This one is only valid for glyph and kern nodes:

```

function node.direct.getexpansion ( <t:direct> n )
    return <t:dimension> -- expansion
end

```

Before we move on we mention the setters:

```

function node.direct.setwidth      ( <t:direct> n, <t:dimension> width      ) end
function node.direct.setheight     ( <t:direct> n, <t:dimension> height     ) end
function node.direct.setdepth      ( <t:direct> n, <t:dimension> depth      ) end
function node.direct.setshift      ( <t:direct> n, <t:dimension> shift      ) end
function node.direct.setexpansion  ( <t:direct> n, <t:integer>  expansion  ) end

```

The combined one ignores values that are no number, so passing (e.g.) nil or (nicer) false will retain the value.

```

function nodedirect.setwhd (
    <t:direct>    node,
    <t:dimension> width,
    <t:dimension> height,
    <t:dimension> depth,
    -- no return values
end

```

These hlist and vlist nodes (but others as well have) a field called list:

```

function node.direct.getlist ( <t:direct> b )
    return <t:direct> -- list
end

function node.direct.setlist ( <t:direct> b, <t:direct> list )
    -- nothing to return
end

```

When a list is packages, glue is resolved and the list node gets its glue properties set so that the backend can apply the stretch and shrink to the glue amount. There might be situations where you want to do this explicitly, which is why we provide:

```

function node.direct.freeze ( <t:direct> b )
    -- nothing to return
end

```

In LuaMetaTeX we can handle nested marks, inserts and adjusts, and pre and post material can get bound to a box. We can use these to access them:

```

function node.direct.getpost ( <t:direct> b, <t:boolean> tailtoo )
    return
        <t:direct>, -- head
        <t:direct> -- tail
end

```

end

```
function node.direct.getpre ( <t:direct> b, <t:boolean> tailtoo )
    return
        <t:direct>, -- head
        <t:direct>  -- tail
end
```

and these to set them, although they are unlikely candidates for that.

```
function node.direct.setpost ( <t:direct> b, <t:direct> | <t:nil> ) end
function node.direct.setpre  ( <t:direct> b, <t:direct> | <t:nil> ) end
```

### 15.5.11 Math

We start with the function that runs the internal ‘mlist to hlist’ conversion that turns a the yet un-processed math list into a horizontal list. The interface is the same as for the callback callback mlist-tohlist.

```
function node.direct.mlisttohlist (
    <t:direct> list,
    <t:string> displaytype,
    <t:boolean> penalties
)
    <t:direct> -- result
end
```

When you have a horizontal list with math you can locate the relevant portion with:

```
function node.direct.beginfofmath ( <t:direct> n ) return <t:direct> end
function node.direct.endofmath    ( <t:direct> n ) return <t:direct> end
```

You can for instance use these helpers to skip over math in case you’re processing text.

The math noads have a nucleus and scripts. In LuaMetaTeX we have the usual super- and subscript but also prescripts and a primescript, so five scripts in total so naturally we have getters for these:

```
function node.direct.getnucleus ( <t:direct> n ) return <t:direct> | <t:nil> end
function node.direct.getprime   ( <t:direct> n ) return <t:direct> | <t:nil> end
function node.direct.getsup     ( <t:direct> n ) return <t:direct> | <t:nil> end
function node.direct.getsub     ( <t:direct> n ) return <t:direct> | <t:nil> end
function node.direct.getsuppre  ( <t:direct> n ) return <t:direct> | <t:nil> end
function node.direct.getsubpre  ( <t:direct> n ) return <t:direct> | <t:nil> end
```

plus:

```
function node.direct.getscripts ( <t:direct> n )
    return
        <t:direct>, -- primescript
        <t:direct>, -- superscript
        <t:direct>, -- subscript
        <t:direct>, -- superprescript
```

```

    <t:direct> -- subprescript
end

```

These are complemented by setters. When the second argument is not passes (or nil) the field is reset.

```

function node.direct.setnucleus ( <t:direct> n, <t:direct> nucleus      ) end
function node.direct.setprime  ( <t:direct> n, <t:direct> primescript ) end
function node.direct.setsup    ( <t:direct> n, <t:direct> superscript ) end
function node.direct.setsub    ( <t:direct> n, <t:direct> subscript   ) end
function node.direct.setsuppre ( <t:direct> n, <t:direct> superprescript ) end
function node.direct.setsubpre ( <t:direct> n, <t:direct> subprescript  ) end

```

And of course:

```

function node.direct.getscripts (
    <t:direct> primescript,
    <t:direct> superscript,
    <t:direct> subscript,
    <t:direct> superprescript,
    <t:direct> subprescript
)
    -- no return values
end

```

In the discretionaries subsection we mention accessing pre, post and replace fields. These functions can also be used for choice nodes. Discussing this is currently beyond this manual.

### 15.5.12 MVL

Some properties of the currently used main vertical list can be fetched with:

```

function node.direct.getmvllist (
    -- currently no parameters
)
    return
        <t:direct>, -- head
        <t:direct>, -- tail
        <t:integer> -- mvl
end

```

### 15.5.13 Balancing

The `node.direct.vbalance` function will either disappear or get accompanied by related helpers (mirroring primitives); it depends on what ConT<sub>E</sub>Xt needs.

Updating marks is done with the following set of helpers, that just call the code that does the same before handing over content to the output routine:

```

function nodes.direct.updatetopmarks ( )
    return <t:boolean> -- done
end

```

```

function nodes.direct.updatefirstmarks ( )
    return <t:boolean> -- done
end

function nodes.direct.updatefirstandbotmark ( <t:direct> box )
    -- no return value
end

function nodes.direct.updatemarks ( <t:direct> box )
    return <t:boolean> -- done
end

```

### 15.5.14 SyncT<sub>E</sub>X

You can set and query the SyncT<sub>E</sub>X fields, a file number aka tag and a line number, for a glue, kern, hlist, vlist, rule and math nodes as well as glyph nodes (although this last one is not used in native SyncT<sub>E</sub>X).

```

function node.direct.setsynctexfields ( <t:integer> fileid, <t:integer> line )
    -- no return values
end

function node.direct.getsynctexfields ( <t:direct> n )
    return
        <t:integer>, -- fileid
        <t:integer> -- line
end

```

Of course you need to know what you're doing as no checking on sane values takes place. Also, the SyncT<sub>E</sub>X interpreter used in editors is rather peculiar and has some assumptions (heuristics) and there are different incompatible versions floating around. Even more important to notice is that the engine doesn't do anything with this so support is upto Lua.

### 15.5.15 Two access models

Deep down in T<sub>E</sub>X a node has a number which is a numeric entry in a memory table. In fact, this model, where T<sub>E</sub>X manages memory is real fast and one of the reasons why plugging in callbacks that operate on nodes is quite fast too. Each node gets a number that is in fact an index in the memory table and that number often is reported when you print node related information. You go from user data nodes and there numeric references and back with:

```

function node.todirect ( <t:node> n) return <t:direct> end
function node.tonode ( <t:direct> d) return <t:node> end

```

The user data model is rather robust as it is a virtual interface with some additional checking while the more direct access which uses the node numbers directly. However, even with user data you can get into troubles when you free nodes that are no longer allocated or mess up lists. If you apply `tostring` to a node you see its internal (direct) number and id.

The userdata model provides key based access while the direct model always accesses fields via functions:

```
local c = nodeobject.char
local c = getfield(nodenum, "char")
```

If you use the direct model, even if you know that you deal with numbers, you should not depend on that property but treat it as an abstraction just like traditional nodes. In fact, the fact that we use a simple basic datatype has the penalty that less checking can be done, but less checking is also the reason why it's somewhat faster. An important aspect is that one cannot mix both methods, but you can cast both models. So, multiplying a node number makes no sense.

So our advice is: use the indexed (table) approach when possible and investigate the direct one when speed might be a real issue. For that reason LuaTeX also provide the `get*` and `set*` functions in the top level node namespace. There is a limited set of getters. When implementing this direct approach the regular index by key variant was also optimized, so direct access only makes sense when nodes are accessed millions of times (which happens in some font processing for instance).

We're talking mostly of getters because setters are less important. Documents have not that many content related nodes and setting many thousands of properties is hardly a burden contrary to millions of consultations.

Normally you will access nodes like this:

```
local next = current.next
if next then
    -- do something
end
```

Here `next` is not a real field, but a virtual one. Accessing it results in a metatable method being called. In practice it boils down to looking up the node type and based on the node type checking for the field name. In a worst case you have a node type that sits at the end of the lookup list and a field that is last in the lookup chain. However, in successive versions of LuaTeX these lookups have been optimized and the most frequently accessed nodes and fields have a higher priority.

In the direct namespace there are more helpers and most of them are accompanied by setters. The getters and setters are clever enough to see what node is meant. We don't deal with whatsit nodes: their fields are always accessed by name. It doesn't make sense to add getters for all fields, we just identifier the most likely candidates. In complex documents, many node and fields types never get seen, or seen only a few times, but for instance glyphs are candidates for such optimization.

In previous sections we only show the functions in the `node.direct` namespace. The following functions are available in both `node` and `node.direct`:

|                                   |                                     |                           |
|-----------------------------------|-------------------------------------|---------------------------|
| <code>checkdiscretionaries</code> | <code>flattendiscretionaries</code> | <code>getproperty</code>  |
| <code>checkdiscretionary</code>   | <code>flushlist</code>              | <code>gluetostring</code> |
| <code>copy</code>                 | <code>flushnode</code>              | <code>hasattribute</code> |
| <code>copylist</code>             | <code>free</code>                   | <code>hasfield</code>     |
| <code>count</code>                | <code>getattribute</code>           | <code>hasglyph</code>     |
| <code>currentattributes</code>    | <code>getcachestate</code>          | <code>hpack</code>        |
| <code>dimensions</code>           | <code>getfield</code>               | <code>hyphenating</code>  |
| <code>effectiveglue</code>        | <code>getfielderror</code>          | <code>id</code>           |
| <code>endofmath</code>            | <code>getglue</code>                | <code>insertafter</code>  |
| <code>fields</code>               | <code>getnodeerrorvalues</code>     | <code>insertbefore</code> |
| <code>findattribute</code>        | <code>getpropertyestable</code>     | <code>isnode</code>       |

|                    |               |                 |
|--------------------|---------------|-----------------|
| iszeroglue         | serialized    | tostring        |
| kerning            | setAttribute  | traverse        |
| lastnode           | setfield      | traverseid      |
| length             | setfielderror | type            |
| ligaturing         | setglue       | types           |
| makeextensible     | setProperty   | unprotectglyph  |
| mlisttohlist       | show          | unprotectglyphs |
| new                | size          | unsetattribute  |
| protectglyph       | slide         | usedlist        |
| protectglyphs      | subtypes      | usesfont        |
| protrusionskipable | tail          | vpack           |
| rangedimensions    | todirect      | write           |
| remove             | tonode        |                 |

In ConT<sub>E</sub>Xt these are duplicated in `nodes.nuts` so that is the reference. Quite some functions gets mapped onto the `nodes` namespace. In addition we emulate some `userdata` functions and add some of our own. We show them here because this manual takes ConT<sub>E</sub>Xt as reference.

|                                     |                   |                    |                                 |   |   |
|-------------------------------------|-------------------|--------------------|---------------------------------|---|---|
| <code>node.direct</code>            | <code>node</code> | <code>nodes</code> | <code>flushnode</code>          | * | * |
|                                     |                   |                    | <code>free</code>               | * |   |
|                                     |                   |                    | <code>freeze</code>             |   |   |
| <code>addmargins</code>             |                   |                    | <code>getanchors</code>         |   |   |
| <code>addxoffset</code>             |                   |                    | <code>getAttribute</code>       | * | * |
| <code>addxymargins</code>           |                   |                    | <code>getattributelist</code>   |   |   |
| <code>addyoffset</code>             |                   |                    | <code>getattributes</code>      |   |   |
| <code>appendaftertail</code>        |                   |                    | <code>getboth</code>            |   | * |
| <code>appendcurrenttail</code>      |                   |                    | <code>getbottom</code>          |   |   |
| <code>beginofmath</code>            |                   |                    | <code>getbottomdelimiter</code> |   |   |
| <code>checkdiscretionaries</code>   | *                 |                    | <code>getbox</code>             |   | * |
| <code>checkdiscretionary</code>     | *                 |                    | <code>getcachestate</code>      | * |   |
| <code>collapsing</code>             |                   |                    | <code>getchar</code>            |   | * |
| <code>copy</code>                   | *                 | *                  | <code>getchardict</code>        |   |   |
| <code>copylist</code>               | *                 | *                  | <code>getcharspec</code>        |   |   |
| <code>copyonly</code>               |                   |                    | <code>getchoice</code>          |   |   |
| <code>count</code>                  | *                 |                    | <code>getclass</code>           |   |   |
| <code>currentattributes</code>      | *                 | *                  | <code>getcontrol</code>         |   |   |
| <code>dimensions</code>             | *                 |                    | <code>getcornerkerns</code>     |   |   |
| <code>effectiveglue</code>          | *                 |                    | <code>getcurrenttail</code>     |   |   |
| <code>endofmath</code>              | *                 |                    | <code>getdata</code>            |   |   |
| <code>exchange</code>               |                   |                    | <code>getdegree</code>          |   |   |
| <code>fields</code>                 | *                 | *                  | <code>getdelimiter</code>       |   |   |
| <code>findattribute</code>          | *                 |                    | <code>getdenominator</code>     |   |   |
| <code>findattributerange</code>     |                   |                    | <code>getdepth</code>           |   |   |
| <code>findnode</code>               |                   |                    | <code>getdirection</code>       |   |   |
| <code>firstchar</code>              |                   |                    | <code>getdisc</code>            |   |   |
| <code>firstglyph</code>             |                   |                    | <code>getdiscpart</code>        |   |   |
| <code>firstglyphnode</code>         |                   |                    | <code>getexcept</code>          |   |   |
| <code>firstitalicglyph</code>       |                   |                    | <code>getexpansion</code>       |   |   |
| <code>flattendiscretionaries</code> | *                 |                    | <code>getfam</code>             |   |   |
| <code>flattenleaders</code>         |                   |                    | <code>getfield</code>           | * | * |
| <code>flushlist</code>              | *                 | *                  |                                 |   |   |

|                         |   |   |                   |   |   |
|-------------------------|---|---|-------------------|---|---|
| getfielderror           | * |   | getstate          |   |   |
| getfirstdirectioninlist |   |   | getsub            |   |   |
| getfont                 |   | * | getsubpre         |   |   |
| getfontcheck            |   |   | getsubtype        |   | * |
| getgeometry             |   |   | getsup            |   |   |
| getglue                 | * |   | getsuppre         |   |   |
| getglyphdata            |   |   | gettop            |   |   |
| getglyphdimensions      |   |   | gettopdelimiter   |   |   |
| getheight               |   |   | gettotal          |   |   |
| getid                   |   | * | getusage          |   |   |
| getidsubtype            |   |   | getusedattributes |   |   |
| getidsubtypenext        |   |   | getweight         |   |   |
| getindex                |   |   | getwhd            |   |   |
| getinputfields          |   |   | getwidth          |   |   |
| getkern                 |   |   | getwordrange      |   |   |
| getkerndimension        |   |   | getxscale         |   |   |
| getlanguage             |   |   | getxyscales       |   |   |
| getleader               |   | * | getyscale         |   |   |
| getleftdelimiter        |   |   | gluetostring      | * |   |
| getlist                 |   | * | hasattribute      | * | * |
| getlistdimensions       |   |   | hasdimensions     |   |   |
| getmvllist              |   |   | hasdiscoption     |   |   |
| getnext                 |   | * | hasfield          | * | * |
| getnodeerrorvalues      | * |   | hasgeometry       |   |   |
| getnodes                |   |   | hasglyph          | * |   |
| getnormalizedline       |   |   | hasglyphoption    |   |   |
| getnucleus              |   |   | hasidsubtype      |   |   |
| getnumerator            |   |   | hasusage          |   |   |
| getoffsets              |   |   | hpack             | * | * |
| getoptions              |   |   | hyphenating       | * |   |
| getorientation          |   |   | id                | * |   |
| getparstate             |   |   | ignoremathskip    |   |   |
| getpenalty              |   |   | insertafter       | * | * |
| getpost                 |   |   | insertbefore      | * | * |
| getpre                  |   |   | insertcurrenthead |   |   |
| getprev                 |   | * | isboth            |   |   |
| getprime                |   |   | ischar            |   |   |
| getpropertyiestable     | * |   | ischarcheck       |   |   |
| getproperty             | * | * | isdirect          |   | * |
| getreplace              |   |   | isfontcheck       |   |   |
| getrightdelimiter       |   |   | isglyph           |   |   |
| getruledimensions       |   |   | isitalicglyph     |   |   |
| getscale                |   |   | isloop            |   |   |
| getscales               |   |   | isnext            |   |   |
| getscript               |   |   | isnextchar        |   |   |
| getscripts              |   |   | isnextcharcheck   |   |   |
| getshift                |   |   | isnextglyph       |   |   |
| getslant                |   |   | isnode            | * | * |
| getspeciallist          |   |   | isprev            |   |   |

|                     |   |   |                   |   |   |
|---------------------|---|---|-------------------|---|---|
| isprevchar          |   |   | setclass          |   |   |
| isprevcharcheck     |   |   | setcontrol        |   |   |
| isprevglyph         |   |   | setcurrenttail    |   |   |
| issimilarglyph      |   |   | setdata           |   |   |
| isspeciallist       |   |   | setdegree         |   |   |
| isvalid             |   |   | setdelimiter      |   |   |
| iszeroglue          | * |   | setdenominator    |   |   |
| kerning             | * |   | setdepth          |   |   |
| lastnode            | * |   | setdirection      |   |   |
| length              | * |   | setdisc           |   |   |
| ligaturing          | * |   | setdiscpart       |   |   |
| makeextensible      | * |   | setexcept         |   |   |
| migrate             |   |   | setexpansion      |   |   |
| mlisttohlist        | * |   | setfam            |   |   |
| naturalhsize        |   |   | setfield          | * | * |
| naturalwidth        |   |   | setfielderror     | * |   |
| new                 | * | * | setfont           |   | * |
| newcontinuationatom |   |   | setfontcheck      |   |   |
| newfontcheck        |   |   | setgeometry       |   |   |
| newmathglyph        |   |   | setglue           | * |   |
| newtextglyph        |   |   | setglyphdata      |   |   |
| patchattributes     |   |   | setheight         |   |   |
| patchparshape       |   |   | setindex          |   |   |
| prependbeforehead   |   |   | setinputfields    |   |   |
| prependcurrenttail  |   |   | setkern           |   |   |
| protectglyph        | * |   | setlanguage       |   |   |
| protectglyphs       | * |   | setleader         |   | * |
| protectglyphsbase   |   |   | setleftdelimiter  |   |   |
| protectglyphsnone   |   |   | setlink           |   | * |
| protrusionskipable  | * |   | setlist           |   | * |
| rangedimensions     | * |   | setnext           |   | * |
| remove              | * | * | setnucleus        |   |   |
| removefromlist      |   |   | setnumerator      |   |   |
| repack              |   |   | setoffsets        |   |   |
| reverse             |   |   | setoptions        |   |   |
| samefontcheck       |   |   | setorientation    |   |   |
| serialized          | * | * | setpenalty        |   |   |
| setanchors          |   |   | setpost           |   |   |
| setattribute        | * | * | setpre            |   |   |
| setattributelist    |   |   | setprev           |   | * |
| setattributes       |   |   | setprime          |   |   |
| setattributesinlist |   |   | setproperty       | * | * |
| setboth             |   | * | setreplace        |   |   |
| setbottom           |   |   | setrightdelimiter |   |   |
| setbottomdelimiter  |   |   | setruledimensions |   |   |
| setbox              |   | * | setscale          |   |   |
| setchar             |   | * | setscales         |   |   |
| setchardict         |   |   | setscript         |   |   |
| setchoice           |   |   | setscripts        |   |   |

|                 |   |   |                       |   |   |
|-----------------|---|---|-----------------------|---|---|
| setshift        |   |   | traverse              | * | * |
| setslant        |   |   | traversechar          |   |   |
| setspeciallist  |   |   | traversecontent       |   |   |
| setsplit        |   |   | traverseglyph         |   |   |
| setstate        |   |   | traverseid            | * | * |
| setsub          |   |   | traverseitalic        |   |   |
| setsubpre       |   |   | traverseleader        |   |   |
| setsubtype      |   |   | traverselist          |   |   |
| setup           |   |   | traversepossible      |   |   |
| setsuppre       |   |   | type                  | * |   |
| settop          |   |   | types                 | * |   |
| settopdelimiter |   |   | unprotectglyph        | * |   |
| settotal        |   |   | unprotectglyphs       | * |   |
| setweight       |   |   | unsetattribute        | * | * |
| setwhd          |   |   | unsetattributes       |   |   |
| setwidth        |   |   | updatefirstandbotmark |   |   |
| show            | * |   | updatefirstmarks      |   |   |
| size            | * |   | updatemarks           |   |   |
| slide           | * |   | updatetopmarks        |   |   |
| softenhyphens   |   |   | usedlist              | * | * |
| startofpar      |   | * | usesfont              | * |   |
| subtypes        | * | * | vbalance              |   |   |
| tail            | * | * | verticalbreak         |   |   |
| todirect        | * |   | vpack                 | * | * |
| tonode          | * | * | write                 | * | * |
| tostring        | * | * | xscaled               |   |   |
| tovaliddirect   |   |   | yscaled               |   |   |

The following functions are in the ConT<sub>E</sub>Xt nodes namespace but don't come from the library. Again, we show them here because ConT<sub>E</sub>Xt is the reference.

| nodes           | nodes.nuts | node | installattributehandler |   |
|-----------------|------------|------|-------------------------|---|
|                 |            |      | is_display_math         | * |
|                 |            |      | isnut                   | * |
| aligned         |            |      | leftmarginwidth         |   |
| append          | *          |      | link                    | * |
| apply           | *          |      | linked                  | * |
| applyvisuals    | *          |      | list                    |   |
| astable         |            |      | listtutf                |   |
| basepoints      |            |      | locate                  | * |
| concat          | *          |      | maxboxwidth             |   |
| copy_node       |            |      | nopts                   |   |
| countall        | *          |      | packlist                |   |
| delete          | *          |      | points                  |   |
| firstdirinbox   |            |      | prepend                 | * |
| flush           | *          |      | print                   |   |
| fullhpack       | *          |      | pts                     |   |
| getattr         | *          |      | rehpack                 | * |
| idsandsubtypes  |            |      | repackhlist             | * |
| idstousing      |            |      | replace                 | * |
| insertlistafter | *          |      |                         |   |

|                      |   |                    |   |
|----------------------|---|--------------------|---|
| report               |   | tociceros          |   |
| rightmarginwidth     |   | todidots           |   |
| serialize            |   | todimen            |   |
| serializebox         |   | toinches           |   |
| setattr              | * | tomillimeters      |   |
| setattrlist          | * | tonodes            | * |
| setboxtonaturalwd    |   | tonut              | * |
| showboxes            |   | topics             |   |
| showlist             |   | topoints           |   |
| showsimplelist       |   | toscaledpoints     |   |
| somepenalty          | * | tosequence         | * |
| somespace            | * | totable            |   |
| splitbox             | * | totree             |   |
| stripdiscretionaries |   | toutf              |   |
| takeattr             | * | upcomingproperties |   |
| takebox              | * | vianodes           | * |
| tobasepoints         |   | vianuts            | * |
| tocentimeters        |   | visualizebox       |   |

We have quite some helpers and some accept different node types. Here is the repertoire:

### 15.5.16 Properties

Attributes are a convenient way to relate extra information to a node. You can assign them at the T<sub>E</sub>X end as well as at the Lua end and consult them at the Lua end. One big advantage is that they obey grouping. They are linked lists and normally checking for them is pretty efficient, even if you use a lot of them. A macro package has to provide some way to manage these attributes at the T<sub>E</sub>X end because otherwise clashes in their usage can occur.

Each node also can have a properties table and you can assign values to this table using the `setproperty` function and get properties using the `getproperty` function. Managing properties is way more demanding than managing attributes.

Take the following example:

```
\directlua {
  local n = node.new("glyph")

  node.setproperty(n,"foo")
  print(node.getproperty(n))

  node.setproperty(n,"bar")
  print(node.getproperty(n))

  node.free(n)
}
```

This will print `foo` and `bar` which in itself is not that useful when multiple mechanisms want to use this feature. A variant is:

```
\directlua {
  local n = node.new("glyph")
```

```

node.setproperty(n,{ one = "foo", two = "bar" })
print(node.getproperty(n).one)
print(node.getproperty(n).two)

node.free(n)
}

```

This time we store two properties with the node. It really makes sense to have a table as property because that way we can store more. But in order for that to work well you need to do it this way:

```

\directlua {
  local n = node.new("glyph")

  local t = node.getproperty(n)

  if not t then
    t = { }
    node.setproperty(n,t)
  end
  t.one = "foo"
  t.two = "bar"

  print(node.getproperty(n).one)
  print(node.getproperty(n).two)

  node.free(n)
}

```

Here our own properties will not overwrite other users properties unless of course they use the same keys. So, eventually you will end up with something:

```

\directlua {
  local n = node.new("glyph")

  local t = node.getproperty(n)

  if not t then
    t = { }
    node.setproperty(n,t)
  end
  t.myself = { one = "foo", two = "bar" }

  print(node.getproperty(n).myself.one)
  print(node.getproperty(n).myself.two)

  node.free(n)
}

```

This assumes that only you use `myself` as subtable. The possibilities are endless but care is needed. For instance, the generic font handler that ships with ConTeXt uses the `injections` subtable and you should not mess with that one!

There are a few helper functions that you normally should not touch as user: `getpropertystable` and will give the table that stores properties (using direct entries) and you can best not mess too

much with that one either because LuaMetaTeX itself will make sure that entries related to nodes will get wiped when nodes get freed, so that the Lua garbage collector can do its job. In fact, the main reason why we have this mechanism is that it saves the user (or macro package) some work. One can easily write a property mechanism in Lua where after a shipout properties gets cleaned up but it's not entirely trivial to make sure that with each freed node also its properties get freed, due to the fact that there can be nodes left over for a next page. And having a callback bound to the node deallocator would add way to much overhead.

When we copy a node list that has a table as property, there are several possibilities: we do the same as a new node, we copy the entry to the table in properties (a reference), we do a deep copy of a table in the properties, we create a new table and give it the original one as a metatable. After some experiments (that also included timing) with these scenarios we decided that a deep copy made no sense, nor did nilling. In the end both the shallow copy and the metatable variant were both ok, although the second one is slower. The most important aspect to keep in mind is that references to other nodes in properties no longer can be valid for that copy. We could use two tables (one unique and one shared) or metatables but that only complicates matters.

When defining a new node, we could already allocate a table but it is rather easy to do that at the lua end e.g. using a metatable `__index` method. That way it is under macro package control. When deleting a node, we could keep the slot (e.g. setting it to false) but it could make memory consumption raise unneeded when we have temporary large node lists and after that only small lists. Both are not done because in the end this is what happens now: when a node is copied, and it has a table as property, the new node will share that table. The copy gets its own table with the original table as metatable.

A few more experiments were done. For instance: copy attributes to the properties so that we have fast access at the Lua end. In the end the overhead is not compensated by speed and convenience, in fact, attributes are not that slow when it comes to accessing them. So this was rejected.

Another experiment concerned a bitset in the node but again the gain compared to attributes could be neglected and given the small amount of available bits it also demands a pretty strong agreement over what bit represents what, and this is unlikely to succeed in the TeX community. It doesn't pay off.

Just in case one wonders why properties make sense: it is not so much speed that we gain, but more convenience: storing all kinds of (temporary) data in attributes is no fun and this mechanism makes sure that properties are cleaned up when a node is freed. Also, the advantage of a more or less global properties table is that we stay at the Lua end. An alternative is to store a reference in the node itself but that is complicated by the fact that the register has some limitations (no numeric keys) and we also don't want to mess with it too much.

tokens



# 16 Tokens

## 16.1 Introduction

If a  $\text{\TeX}$  programmer talks tokens (and nodes) the average user can safely ignore it. Often it is enough to now that your input is tokenized which means that one or more characters in the input got converted into some efficient internal representation that then travels through the system and triggers actions. When you see an error message with  $\text{\TeX}$  code, the reverse happened: tokens were converted back into commands that resemble the (often expanded) input.

There are not that many examples here because the functions discusses here are often not used directly but instead integrated in a bit more convenient interfaces. However, in due time more examples might show up here.

## 16.2 Lua token representation

A token is an 32 bit integer that encodes a command and a value, index, reference or whatever goes with a command. The input is converted into a token and the body of macros are stored as linked list of tokens. In the later case we combine a token and a next pointer in what is called a memory word. If we see tokens in Lua we don't get the integer but a userdata object that comes with accessors.

Unless you're into very low level programming the likelihood of encountering tokens is low. But related to tokens is scanning so that is what we cover here in more detail.

## 16.3 Helpers

### 16.3.1 Basics

References to macros are stored in a table along with some extra properties but in the end they travel around as tokens. The same is true for characters, they are also encoded in a token. We have three ways to create a token:

```
function token.create ( <t:integer> value )
    return <t:token> -- userdata
end

function token.create ( <t:integer> value, <t:integer> command)
    return <t:token> -- userdata
end

function token.create ( <t:string> csname )
    return <t:token> -- userdata
end
```

An example of the first variant is `token.create(65)`. When we print (inspect) this in `Con $\text{\TeX}$ t` we get:

```
<lua token : 476151 == letter 65>={
  ["category"]="letter",
```

```

["character"]="A",
["id"]=476151,
}

```

If we say `token.create(65,12)` instead we get:

```

<lua token : 476151 == other_char 65>={
  ["category"]="other",
  ["character"]="A",
  ["id"]=476151,
}

```

An example of the third call is `token.create("relax")`. This time get:

```

<lua token : 580111 == relax : relax 0>={
  ["active"]=false,
  ["cmdname"]="relax",
  ["command"]=16,
  ["cname"]="relax",
  ["expandable"]=false,
  ["frozen"]=false,
  ["id"]=580111,
  ["immutable"]=false,
  ["index"]=0,
  ["instance"]=false,
  ["mutable"]=false,
  ["noaligned"]=false,
  ["permanent"]=false,
  ["primitive"]=true,
  ["protected"]=false,
  ["tolerant"]=false,
}

```

Another example is `token.create("dimen")`:

```

<lua token : 467905 == dimen : register 3>={
  ["active"]=false,
  ["cmdname"]="register",
  ["command"]=121,
  ["cname"]="dimen",
  ["expandable"]=false,
  ["frozen"]=false,
  ["id"]=467905,
  ["immutable"]=false,
  ["index"]=3,
  ["instance"]=false,
  ["mutable"]=false,
  ["noaligned"]=false,
  ["permanent"]=false,
  ["primitive"]=true,
  ["protected"]=false,
}

```

```
["tolerant"]=false,
}
```

The most important properties are `command` and `index` because the combination determines what it does. The macros (here primitives) have a lot of extra properties. These are discussed in the low level manuals.

You can check if something is a token with the `next` function; when a token is passed the return value is the string literal token.

```
function token.type ( <t:whatever> )
  return <t:string> "token" | <t:nil>
end
```

A maybe more natural test is:

```
function token.istoken ( <t:whatever> )
  return <t:boolean> -- success
end
```

Internally we can see variables like `cmd`, `chr`, `tok` and such, where the later is a combination of the first two. The create variant that take two integers relate to this. Of course you need to know what the magic numbers are. Passing weird numbers can give side effects so don't expect too much help with that. You need to know what you're doing. The best way to explore the way these internals work is to just look at how primitives or macros or `\chardef`'d commands are tokenized. Just create a known one and inspect its fields. A variant that ignores the current catcode table is:

```
\protected\def\MyMacro#1{\dimen 0 = \numexpr #1 + 10 \relax}
```

A macro like this is actually a little program:

|        |     |    |                     |             |
|--------|-----|----|---------------------|-------------|
| 467922 | 19  | 49 | match               | argument 1  |
| 580083 | 20  | 0  | end match           |             |
| -----  |     |    |                     |             |
| 467931 | 121 | 3  | register            | dimen       |
| 580013 | 12  | 48 | other char          | 0 (U+00030) |
| 582314 | 10  | 32 | spacer              |             |
| 582312 | 12  | 61 | other char          | = (U+0003D) |
| 580193 | 10  | 32 | spacer              |             |
| 582783 | 81  | 75 | some item           | numexpr     |
| 582310 | 21  | 1  | parameter reference |             |
| 190952 | 10  | 32 | spacer              |             |
| 582785 | 12  | 43 | other char          | + (U+0002B) |
| 476151 | 10  | 32 | spacer              |             |
| 580190 | 12  | 49 | other char          | 1 (U+00031) |
| 582265 | 12  | 48 | other char          | 0 (U+00030) |
| 467939 | 10  | 32 | spacer              |             |
| 580045 | 16  | 0  | relax               | relax       |

The first column shows indices in token memory where we have a token combined with a next pointer. So, in slot 467931 we have both a token and a pointer to slot 580013.

There is another way to create a token.

```

function token.new ( <t:string> command, <t:integer> value )
    return <t:token>
end

function token.new ( <t:integer> value, <t:integer> command )
    return <t:token>
end

```

Watch the order of arguments. We not have four ways to create a token

```

<lua token : 580087 == letter 65>={
    ["category"]="letter",
    ["character"]="A",
    ["id"]=580087,
}

```

namely:

```

token.new("letter",65)
token.new(65,11)
token.create(65,11)
token.create(65)

```

You can test if a control sequence is defined with:

```

function token.isdefined ( <t:string> t )
    return <t:boolean> -- success
end

```

The engine was never meant to be this open which means that in various places the assumption is that tokens are valid. However, it is possible to create tokens that make little sense in some context and can even make the system crash. When possible we catch this but checking everywhere would bloat the code and harm performance. Compare this to changing a few bytes in a binary that at some point create can havoc.

### 16.3.2 Getters

The userdata objects have a virtual interface that permits access by fieldname. Instead you can use one of the getters.

```

function token.getcommand ( <t:token> t ) return <t:integer> end
function token.getindex   ( <t:token> t ) return <t:integer> end
function token.getcmdname ( <t:token> t ) return <t:string>   end
function token.getcsname  ( <t:token> t ) return <t:string>   end
function token.getid      ( <t:token> t ) return <t:integer> end
function token.getactive  ( <t:token> t ) return <t:boolean> end

```

If you want to know what the possible values are, you can use:

```

function token.getrange (
    <t:token> | <t:integer>
)

```

```

return
    <t:integer>, -- first
    <t:integer>  -- last
end

```

We can also ask for the macro properties but instead you can just fetch the bit set that describes them.

```

function token.getexpandable ( <t:token> t ) return <t:boolean> end
function token.getprotected  ( <t:token> t ) return <t:boolean> end
function token.getfrozen     ( <t:token> t ) return <t:boolean> end
function token.gettolerant   ( <t:token> t ) return <t:boolean> end
function token.getnoaligned  ( <t:token> t ) return <t:boolean> end
function token.getprimitive  ( <t:token> t ) return <t:boolean> end
function token.getpermanent  ( <t:token> t ) return <t:boolean> end
function token.getimmutable  ( <t:token> t ) return <t:boolean> end
function token.getinstance   ( <t:token> t ) return <t:boolean> end
function token.getconstant   ( <t:token> t ) return <t:boolean> end

```

The bit set can be fetched with:

```

function token.getflags ( <t:token> t )
    return <t:integer> -- bit set
end

```

The possible flags are:

|          |           |          |            |          |               |
|----------|-----------|----------|------------|----------|---------------|
| 0x000001 | frozen    | 0x000080 | untraced   | 0x004000 | conditional   |
| 0x000002 | permanent | 0x000100 | global     | 0x008000 | value         |
| 0x000004 | immutable | 0x000200 | tolerant   | 0x010000 | semiprotected |
| 0x000008 | primitive | 0x000400 | protected  | 0x020000 | inherited     |
| 0x000010 | mutable   | 0x000800 | overloaded | 0x040000 | constant      |
| 0x000020 | noaligned | 0x001000 | aliased    | 0x080000 | deferred      |
| 0x000040 | instance  | 0x002000 | immediate  |          |               |

The number of parameters of a macro can be queried with:

```

function token.getparameters ( <t:token> t )
    return <t:integer>
end

```

The three properties that are used to identify a token can be fetched with:

```

function token.getcmdchrscs ( <t:token> t )
    return
        <t:integer>, -- command (cmd)
        <t:integer>, -- value   (chr)
        <t:integer>  -- index   (cs)
end

```

A simpler call is:

```

function token.getcstoken ( <t:string> csname )
    return <t:integer> -- token number

```

**end**

A table with relevant properties of a token (or control sequence) can be fetched with:

```
function token.getfields ( <t:token> token )
    return <t:table> -- fields
end

function token.getfields ( <t:string> csname )
    return <t:table> -- fields
end
```

### 16.3.3 Setters

The setmacro function can be called with a different amount of arguments, where the prefix list comes last. Examples of prefixes are global and protected.

```
function token.setmacro (
    <t:string> csname
)

function token.setmacro (
    <t:integer> catcodetable,
    <t:string> csname
)
    -- no return values
end

function token.setmacro (
    <t:string> csname,
    <t:string> content
)
    -- no return values
end

function token.setmacro (
    <t:integer> catcodetable,
    <t:string> csname,
    <t:string> content
)
    -- no return values
end

function token.setmacro (
    <t:string> csname,
    <t:string> content,
    <t:string> prefix
    -- there can be more prefixes
)
    -- no return values
end
```

```

function token.setmacro (
    <t:integer> catcodetable,
    <t:string>   csname,
    <t:string>   content,
    <t:string>   prefix
    -- there can be more prefixes
)
    -- no return values
end

```

A macro can also be queried:

```

function token.getmacro (
    <t:string>   csname,
    <t:boolean>  preamble,
    <t:boolean>  onlypreamble
)
    return <t:string>
end

```

The various arguments determine what you get:

```

\def\foo#1{foo: #1}

\ctxlua{context.type(token.getmacro("foo"))}
\ctxlua{context.type(token.getmacro("foo",true))}
\ctxlua{context.type(token.getmacro("foo",false,true))}

```

We get:

```

foo: #1
#1->foo:
#1

```

The meaning can be fetched as string or table:

```

function token.getmeaning (
    <t:string>   csname,
)
    return <t:string>
end

function token.getmeaning (
    <t:string>   csname,
    <t:true>     astring,
    <t:boolean>  subtables,
    <t:boolean>  originalindices -- special usage
)
    return <t:table>
end

```

The name says it:

```
function token.undefinemacro ( <t:string> csname)
    -- no return values
end
```

Expanding a macro happens in a ‘local control’ context which makes it immediate, that is, while running Lua code.

```
function token.expandmacro ( <t:string> csname)
    -- no return values
end
```

This means that:

```
\def\foo{\scratchdimen100pt \edef\oof{\the\scratchdimen}}
% used in:
\startluacode
token.expandmacro("foo")
context(token.getmacro("oof"))
\stopluacode
```

gives: 100.0pt, because when `getmacro` is called the expansion has been performed. You can consider this a sort of subrun (local to the main control loop).

The next helper creates a token that refers to a Lua function with an entry in the table that you can access with `lua.getfunctionstable`. It is the companion to `\luadef`. When the first (and only) argument is true the size will preset to the value of `texconfig.functionsizesize`.

```
function token.setlua (
    <t:string> csname,
    <t:integer> id,
    <t:string> prefix
    -- there can be more prefixes
)
    return <t:token>
end
```

### 16.3.4 Writers

In the `tex` library we have various ways to print something back to the input and the these print helpers in most cases also accept tokens. The `token.putnext` function is rather tolerant with respect to its arguments and there can be multiple. As with most prints, a new input level is created.

```
function token.putnext ( <t:string> | <t:number> | <t:token> | <t:table> )
    -- no return values
end
```

Here are some examples. We save some scanned tokens and flush them

```
local t1 = token.scannext()
local t2 = token.scannext()
local t3 = token.scannext()
local t4 = token.scannext()
```

```
-- watch out, we flush in sequence
token.putnext { t1, t2 }
-- but this one gets pushed in front
token.putnext ( t3, t4 )
```

When we scan `wxyz!` we get `yzwx!` back. The argument is either a table with tokens or a list of tokens. The `token.expand` function will trigger expansion but what happens really depends on what you're doing where.

This putter is actually a bit more flexible because the following input also works out okay:

```
\def\foo#1{[#1]}

\directlua {
  local list = { 101, 102, 103, token.create("foo"), "{abracadabra}" }
  token.putnext("(the)")
  token.putnext(list)
  token.putnext("(order)")
  token.putnext(unpack(list))
  token.putnext("(is reversed)")
}
```

We get this:

```
(is reversed)efg[abracadabra](order)efg[abracadabra](the)
```

So, strings get converted to individual tokens according to the current catcode regime and numbers become characters also according to this regime. A more low level, single token push back is the next one, it does the same as when `TEX` itself puts a token back into the input, something that for instance happens when an integer is scanned and the last scanned token is not a digit.

```
function token.putback ( <t:token> )
  -- no return values
end
```

You can force an ‘expand step’ with the following function. What happens depends on the input and scanner states `TEX` is.

```
function token.expand ( )
  -- no return values
end
```

### 16.3.5 Scanning

The token library provides means to intercept the input and deal with it at the Lua level. The library provides a basic scanner infrastructure that can be used to write macros that accept a wide range of arguments. This interface is on purpose kept general and as performance is quite okay so one can build additional parsers without too much overhead. It's up to macro package writers to see how they can benefit from this as the main principle behind `LuaMetaTEX` is to provide a minimal set of tools and no solutions. The scanner functions are probably the most intriguing.

We start with token scanners. The first one just reads the next token from the current input (file, token list, Lua output) while the second variant expands the next token, which can push back results and make us enter a new input level, and then reads a token from what is then the input.

```
function token.scannext ( )
    return <t:token>
end
```

```
function token.scannextexpanded ( )
    return <t:token>
end
```

This is a simple scanner that picks up a character:

```
function token.scannextchar ( )
    return <t:string>
end
```

We can look ahead, that is: pick up a token and push a copy back into the input. The second helper first expands the upcoming token and the third one is the peek variant of scannextchar.

```
function token.peeknext ( )
    return <t:token>
end
```

```
function token.peeknextexpanded ( )
    return <t:token>
end
```

```
function token.peeknextchar ( )
    return <t:token>
end
```

We can skip tokens with the following two helpers where the second one first expands the upcoming token

```
function token.skipnext ( )
    -- no return values
end
```

```
function token.skipnextexpanded ( )
    -- no return values
end
```

The next token can be converted into a combination of command and value. The second variant shown below first expands the upcoming token.

```
function token.scancmdchr ( )
    return
        <t:integer>, -- command a.k.a cmd
        <t:integer>, -- value   a.k.a chr
end
```

```
function token.scancmdchrexplained ( )
```

```

return
    <t:integer>, -- command a.k.a cmd
    <t:integer>, -- value   a.k.a chr
end

```

We have two keywords scanners. The first scans how T<sub>E</sub>X does it: a mixture of lower- and uppercase. The second is case sensitive.

```

function token.scankeyword ( <t:string> keyword )
    return <t:boolean> -- success
end

function token.scankeywords ( <t:string> keyword )
    return <t:boolean> -- success
end

```

The integer, dimension and glue scanners take an extra optional argument that signals that an optional equal is permitted. The next function errors when the integer exceeds the maximum that T<sub>E</sub>X likes: 2147483647.

```

function token.scaninteger ( <t:boolean> optionalequal )
    return <t:integer>
end

```

Cardinals are unsigned integers:

```

function token.scancardinal ( <t:boolean> optionalequal )
    return <t:cardinal>
end

```

When an integer or dimension is wrapped in curly braces, like {123} and {4.5pt}, you can use one of the next two. Of course unwrapped integers and dimensions are also read.

```

function token.scanintegerargument ( <t:boolean> optionalequal )
    return <t:integer>
end

```

```

function token.scandimensionargument (
    <t:boolean> infinity,
    <t:boolean> mu,
    <t:boolean> optionalequal
)
    return <t:integer>
end

```

When we scan for a float, we also accept an exponent, so 123.45 and -1.23e45 are valid:

```

function token.scanfloat ( )
    return <t:number>
end

```

Contrary to the previous scanner here we don't handle the exponent:

```

function token.scanreal ( )

```

```

    return <t:number>
end

```

In Lua a very precise representation of a float is the hexadecimal notation. In addition to regular floating point, optionally with an exponent, you can also have 0x1.23p45.

```

function token.scanluanumber ( )
    return <t:number>
end

```

Integers can be signed:

```

function token.scanluainteger ( )
    return <t:integer>
end

```

while cardinals (Modula2 speak) are unsigned: unsigned

```

function token.scanluacardinal ( )
    return <t:cardinal>
end

```

122345

```

function token.scanscale ( )
    return <t:integer>
end

```

A posit is (in LuaMetaTeX) a float packed into an integer, but contrary to a scaled value it can have exponents. Here 12.34 gives 1549208125 and Here 12.34e5 gives 2114670912. Because we have integers we can store them in LuaMetaTeX float registers. Optionally you can return a float instead of the integer that encodes the posit.

```

function token.scanposit (
    <t:boolean> optionalqual,
    <t:boolean> float
)
    return <t:integer> | <t:float>
end

```

In (traditional) TeX we don't really have floats. If we enter for instance a dimension in point units, we actually scan for two 16 bit integers that will be packed into a 32 bit integer. The next scanner expects a number plus a unit, like pt, cm and em, but also handles user defined units, like in ConTeXt tw.

```

function token.scandimension (
    <t:boolean> infinity,
    <t:boolean> mu,
    <t:boolean> optionalequal
)
    return <t:integer>
end

```

A glue (spec) is a dimension with optional stretch and/or shrink, like 12pt plus 4pt minus 2pt or 10pt plus 1 fill. The glue scanner returns five values:

```

function token.scanglue (
    <t:boolean> mu,
    <t:boolean> optionalequal
)
    return
        <t:integer>, -- amount
        <t:integer>, -- stretch
        <t:integer>, -- shrink
        <t:integer>, -- stretchorder
        <t:integer>  -- shrinkorder
end

```

```

function token.scanglue (
    <t:boolean> mu,
    <t:boolean> optionalequal,
    <t:true>
)
    return {
        <t:integer>, -- amount
        <t:integer>, -- stretch
        <t:integer>, -- shrink
        <t:integer>, -- stretchorder
        <t:integer>  -- shrinkorder
    }
end

```

The skip scanner does the same but returns a gluespec node:

```

function token.scanskip (
    <t:boolean> mu,
    <t:boolean> optionalequal
)
    return <t:node> -- gluespec
end

```

There are several token scanners, for instance one that returns a table:

```

function token.scantoks (
    <t:boolean> macro,
    <t:boolean> expand
)
    -- return <t:table> -- tokens
end

```

Here `token.scantoks()` will return `{123}` as

```

{
    "<lua token : 589866 == other_char 49>",
    "<lua token : 589867 == other_char 50>",
    "<lua token : 589870 == other_char 51>",
}

```

The next variant returns a token list:

```
function token.scantokenlist (
    <t:boolean> macro,
    <t:boolean> expand
)
    return <t:token> -- tokenlist
end
```

Here we get the head of a token list:

```
<lua token : 590083 => 169324 : refcount>={
  ["active"]=false,
  ["cmdname"]="escape",
  ["command"]=0,
  ["expandable"]=false,
  ["frozen"]=false,
  ["id"]=590083,
  ["immutable"]=false,
  ["index"]=0,
}
```

This scans a single character token with specified catcode (bit) sets:

```
function token.scancode ( <t:integer> catcodes )
    return <t:string> -- character
end
```

This scans a single character token with catcode letter or other:

```
function token.scantokencode ( )
    -- return <t:token>
end
```

The difference between `scanstring` and `scanargument` is that the first returns a string given between `{}`, as `\macro` or as sequence of characters with catcode 11 or 12 while the second also accepts a `\cs` which then get expanded one level unless we force further expansion.

```
function token.scanstring ( <t:boolean> expand )
    return <t:string>
end

function token.scanargument ( <t:boolean> expand )
    return <t:string>
end
```

So the `scanargument` function expands the given argument. When a braced argument is scanned, expansion can be prohibited by passing false (default is true). In case of a control sequence passing false will result in a one-level expansion (the meaning of the macro).

The string scanner scans for something between curly braces and expands on the way, or when it sees a control sequence it will return its meaning. Otherwise it will scan characters with catcode letter or other. So, given the following definition:

```
\def\oof{oof}
\def\foo{foo-\oof}
```

we get:

| name   | result  | meaning            |
|--|---------|--------------------|
| <code>\directlua{token.scanstring()}{foo}</code> | foo     | full expansion     |
| <code>\directlua{token.scanstring()}foo</code>   | foo     | letters and others |
| <code>\directlua{token.scanstring()}\foo</code>  | foo-oof | meaning            |

The `\foo` case only gives the meaning, but one can pass an already expanded definition (`\edef`'d). In the case of the braced variant one can of course use the `\detokenize` and `\unexpanded` primitives since there we do expand.

A variant is the following which give a bit more control over what doesn't get expanded:

```
function token.scantokenstring (
  <t:boolean> noexpand,
  <t:boolean> noexpandconstant,
  <t:boolean> noexpandparameters
)
  return <t:string>
end
```

Here's one that can scan a delimited argument:

```
function token.scandelimited (
  <t:integer> leftdelimiter,
  <t:integer> rightdelimiter,
  <t:boolean> expand
)
  return <t:string>
end
```

A word is a sequence of what  $\text{\TeX}$  calls letters and other characters. The optional keep argument endures that trailing space and `\relax` tokens are pushed back into the input.

```
function token.scanword ( <t:boolean> keep )
  return <t:string>
end
```

Here we do the same but only accept letters:

```
function token.scanletters ( <t:boolean> keep )
  return <t:string>
end

function token.scankey ( )
  return <t:string>
end
```

We can pick up a string that stops at a specific character with the next function, which accepts two such sentinels (think of a comma and closing bracket).

```
function token.scanvalue ( <t:integer> one, <t:integer> two )
    return <t:string>
end
```

This returns a single (utf) character. Special input like back slashes, hashes, etc. are interpreted as characters.

```
function token.schar ( )
    return <t:string>
end
```

This scanner looks for a control sequence and if found returns the name. Optionally leading spaces can be skipped.

```
function token.scansname ( <t:boolean> skipspaces )
    return <t:string> | <t:nil>
end
```

The next one returns an integer instead:

```
function token.scancstoken ( <t:boolean> skipspaces )
    return <t:integer> | <t:nil>
end
```

This is a straightforward simple scanner that expands next token if needed:

```
function token.scantoken ( )
    return <t:token>
end
```

Then next scanner picks up a box specification and returns a [h|v]list node. There are two possible calls. The first variant expects a `\hbox`, `\vbox` etc. The second variant scans for an explicitly passed box type: `hbox`, `vbox`, `vbox` or `dbbox`.

```
function token.scanbox ( )
    return <t:node> -- box
end
```

```
function token.scanbox ( <t:string> boxtype )
    return <t:node> -- box
end
```

This scans and returns a so called ‘detokenized’ string:

```
function token.scandetokened ( <t:boolean> expand )
    return <t:string>
end
```

In the next function we check if a specific character with catcode letter or other is picked up.

```
function token.isnextchar ( <t:integer> charactercode )
    return <t:boolean>
end
```

### 16.3.6 Gobbling

You can gobble up an integer or dimension with the following helpers. An error is silently ignored.

```
function token.gobbleinteger ( <t:boolean> optionalequal )
    -- no return values
end

function token.gobbedimension ( <t:boolean> optionalequal )
    -- no return values
end
```

This is a nested gobbler:

```
function token.gobble ( <t:token> left, <t:token> right )
    -- no return values
end
```

and this a nested grabber that returns a string:

```
function token.grab ( <t:token> left, <t:token> right )
    return <t:string>
end
```

### 16.3.7 Macros

This is a nasty one. It pick up two tokens. Then it checks if the next character matches the argument and if so, it pushes the first token back into the input, otherwise the second.

```
function token.futureexpand ( <t:integer> charactercode )
    -- no return values
end
```

The pushmacro and popmacro function are still experimental and can be used to get and set an existing macro. The push call returns a user data object and the pop takes such a userdata object. These object have no accessors and are to be seen as abstractions.

```
function token.pushmacro ( <t:string> csname )
    return <t:userdata>
end

function token.pushmacro ( <t:integer> token )
    return <t:userdata> -- entry
end

function token.popmacro ( <t:userdata> entry )
    -- return todo
end
```

This saves a Lua function index on the save stack. When a group is closes the function will be called.

```
function token.savelua ( <t:integer> functionindex, <t:boolean> backtrack )
    -- no return values
```

**end**

The next function serializes a token list:

```
function token.serialize ( )
    return <t:string>
end
```

The function is somewhat picky so give an example in ConT<sub>E</sub>Xt speak:

```
\startluacode
    local t = token.scantokenlist()
    local s = token.serialize(t)
    context.type(tostring(t)) context.par()
    context.type(s)           context.par()
    context(s)                 context.par()
\stopluacode {before\hskip10pt after}
```

The `serialize` expects a token list as scanned by `scantokenlist` which starts with token that points to the list and maintains a reference count, which in this context is irrelevant but is used in the engine to prevent duplicates; for instance the `\let` primitive just points to the original and bumps the count.

```
<lua token : 685575 => 689969 : refcount>
before\hskip 10pt after
before after
```

You can interpret a string as T<sub>E</sub>X input with embedded macros expanded, unless they are unexpandable.

```
function token.getexpansion ( <t:string> code )
    return <t:string> -- result
end
```

Here is an example:

```
        \def\foo{foo}
\protected\def\oof{oof}

\startluacode
context.type(token.getexpansion("test \relax"))
context.par()
context.type(token.getexpansion("test \\relax{!} \\foo\\oof"))
\stopluacode
```

Watch how the single backslash actually is a Lua escape that results in a newline:

```
test
elax
test \relax{!} foo\oof
```

You can also specify a catcode table identifier:

```
function token.getexpansion (
```

```

    <t:integer> catcodetable,
    <t:string>   code
)
    return <t:string> -- result
end

```

### 16.3.8 Information

In some cases you signal to Lua what data type is involved. The list of known types are available with:

```

function token.getfunctionvalues ( )
    return <t:table>
end

```

|      |           |      |         |      |             |
|------|-----------|------|---------|------|-------------|
| 0x00 | none      | 0x04 | skip    | 0x08 | node        |
| 0x01 | integer   | 0x05 | boolean | 0x09 | direct      |
| 0x02 | cardinal  | 0x06 | float   | 0x0A | conditional |
| 0x03 | dimension | 0x07 | string  |      |             |

The names of command is made available with:

```

function token.getcommandvalues ( )
    return <t:table>
end

```

|      |                     |      |                  |
|------|---------------------|------|------------------|
| 0x00 | escape              | 0x19 | char_number      |
| 0x01 | left_brace          | 0x1A | math_char_number |
| 0x02 | right_brace         | 0x1B | mark             |
| 0x03 | math_shift          | 0x1C | node             |
| 0x04 | alignment_tab       | 0x1D | xray             |
| 0x05 | end_line            | 0x1E | mvl              |
| 0x06 | parameter           | 0x1F | make_box         |
| 0x07 | superscript         | 0x20 | hmove            |
| 0x08 | subscript           | 0x21 | vmove            |
| 0x09 | ignore              | 0x22 | un_hbox          |
| 0x0A | spacer              | 0x23 | un_vbox          |
| 0x0B | letter              | 0x24 | remove_item      |
| 0x0C | other_char          | 0x25 | hskip            |
| 0x0D | active_char         | 0x26 | vskip            |
| 0x0E | comment             | 0x27 | mskip            |
| 0x0F | invalid_char        | 0x28 | kern             |
| 0x10 | relax               | 0x29 | mkern            |
| 0x11 | alignment           | 0x2A | leader           |
| 0x12 | end_template        | 0x2B | legacy           |
| 0x13 | match               | 0x2C | local_box        |
| 0x14 | end_match           | 0x2D | halign           |
| 0x15 | parameter_reference | 0x2E | valign           |
| 0x16 | end_paragraph       | 0x2F | vrule            |
| 0x17 | end_job             | 0x30 | hrule            |
| 0x18 | delimiter_number    | 0x31 | insert           |

|      |                        |      |                         |
|------|------------------------|------|-------------------------|
| 0x32 | vadjust                | 0x63 | font_property           |
| 0x33 | ignore_something       | 0x64 | auxiliary               |
| 0x34 | after_something        | 0x65 | hyphenation             |
| 0x35 | penalty                | 0x66 | page_property           |
| 0x36 | begin_paragraph        | 0x67 | box_property            |
| 0x37 | italic_correction      | 0x68 | specification           |
| 0x38 | accent                 | 0x69 | define_char_code        |
| 0x39 | math_accent            | 0x6A | define_family           |
| 0x3A | discretionary          | 0x6B | math_parameter          |
| 0x3B | equation_number        | 0x6C | math_style              |
| 0x3C | math_fence             | 0x6D | set_font                |
| 0x3D | math_component         | 0x6E | define_font             |
| 0x3E | math_modifier          | 0x6F | integer                 |
| 0x3F | math_fraction          | 0x70 | posit                   |
| 0x40 | math_choice            | 0x71 | dimension               |
| 0x41 | vcenter                | 0x72 | gluespec                |
| 0x42 | case_shift             | 0x73 | mugluespec              |
| 0x43 | message                | 0x74 | index                   |
| 0x44 | catcode_table          | 0x75 | mathspec                |
| 0x45 | end_local              | 0x76 | fontspec                |
| 0x46 | lua_function_call      | 0x77 | specificationspec       |
| 0x47 | lua_protected_call     | 0x78 | association             |
| 0x48 | lua_semiprotected_call | 0x79 | interaction             |
| 0x49 | begin_group            | 0x7A | register                |
| 0x4A | end_group              | 0x7B | combine_toks            |
| 0x4B | explicit_space         | 0x7C | arithmic                |
| 0x4C | boundary               | 0x7D | prefix                  |
| 0x4D | math_radical           | 0x7E | let                     |
| 0x4E | math_script            | 0x7F | shorthand_def           |
| 0x4F | math_shift_cs          | 0x80 | def                     |
| 0x50 | end_cs_name            | 0x81 | set_box                 |
| 0x51 | char_given             | 0x82 | undefined_cs            |
| 0x52 | some_item              | 0x83 | expand_after            |
| 0x53 | internal_toks          | 0x84 | no_expand               |
| 0x54 | register_toks          | 0x85 | input                   |
| 0x55 | internal_integer       | 0x86 | lua_call                |
| 0x56 | register_integer       | 0x87 | lua_local_call          |
| 0x57 | internal_attribute     | 0x88 | begin_local             |
| 0x58 | register_attribute     | 0x89 | if_test                 |
| 0x59 | internal_posit         | 0x8A | cs_name                 |
| 0x5A | register_posit         | 0x8B | convert                 |
| 0x5B | internal_dimension     | 0x8C | the                     |
| 0x5C | register_dimension     | 0x8D | get_mark                |
| 0x5D | internal_glue          | 0x8E | call                    |
| 0x5E | register_glue          | 0x8F | protected_call          |
| 0x5F | internal_muglue        | 0x90 | semi_protected_call     |
| 0x60 | register_muglue        | 0x91 | constant_call           |
| 0x61 | lua_value              | 0x92 | tolerant_call           |
| 0x62 | iterator_value         | 0x93 | tolerant_protected_call |

|      |                              |      |                              |
|------|------------------------------|------|------------------------------|
| 0x94 | tolerant_semi_protected_call | 0x9F | register_toks_reference      |
| 0x95 | deep_frozen_end_template     | 0xA0 | specification_reference      |
| 0x96 | deep_frozen_dont_expand      | 0xA1 | unit_reference               |
| 0x97 | deep_frozen_keep_constant    | 0xA2 | internal_integer_reference   |
| 0x98 | internal_glue_reference      | 0xA3 | register_integer_reference   |
| 0x99 | register_glue_reference      | 0xA4 | internal_attribute_reference |
| 0x9A | internal_muglue_reference    | 0xA5 | register_attribute_reference |
| 0x9B | register_muglue_reference    | 0xA6 | internal_posit_reference     |
| 0x9C | specification_reference      | 0xA7 | register_posit_reference     |
| 0x9D | internal_box_reference       | 0xA8 | internal_dimension_reference |
| 0x9E | internal_toks_reference      | 0xA9 | register_dimension_reference |

The complete list of primitives can be fetched with the next one:

```
function token.getprimitives ( )
  return {
    { <t:integer>, <t:integer>, <t:string> }, -- command, value, name
    ...
  }
end
```

The numbers shown below can change if we add or reorganize primitives, although this seldom happens. The list gives an impression how primitives are grouped.

|    |   |                 |    |    |                |
|----|---|-----------------|----|----|----------------|
| 4  | 0 | \aligntab       | 27 | 1  | \marks         |
| 6  | 0 | \parametermark  | 27 | 2  | \clearmarks    |
| 6  | 0 | \alignmark      | 27 | 3  | \flushmarks    |
| 16 | 0 | \relax          | 29 | 0  | \show          |
| 16 | 1 | \norelax        | 29 | 1  | \showbox       |
| 16 | 3 | \noarguments    | 29 | 2  | \showthe       |
| 18 | 1 | \span           | 29 | 3  | \showlists     |
| 18 | 2 | \omit           | 29 | 4  | \showgroups    |
| 18 | 3 | \aligncontent   | 29 | 5  | \showstack     |
| 18 | 4 | \noalign        | 29 | 6  | \showcodestack |
| 18 | 5 | \realign        | 29 | 7  | \showtokens    |
| 18 | 6 | \cr             | 29 | 8  | \showifs       |
| 18 | 7 | \crrcr          | 30 | 0  | \beginmvl      |
| 22 | 0 | \par            | 30 | 1  | \endmvl        |
| 22 | 3 | \localbreakpar  | 31 | 0  | \box           |
| 23 | 0 | \end            | 31 | 1  | \copy          |
| 23 | 1 | \dump           | 31 | 3  | \lastbox       |
| 24 | 0 | \delimiter      | 31 | 4  | \tsplit        |
| 24 | 1 | \Udelimiter     | 31 | 5  | \vsplit        |
| 25 | 0 | \char           | 31 | 6  | \dsplit        |
| 25 | 1 | \glyph          | 31 | 7  | \tpack         |
| 26 | 0 | \mathchar       | 31 | 8  | \vpack         |
| 26 | 1 | \Umathchar      | 31 | 9  | \dpack         |
| 26 | 2 | \mathdictionary | 31 | 10 | \hpack         |
| 26 | 3 | \mathclass      | 31 | 11 | \vtop          |
| 26 | 4 | \nomathchar     | 31 | 12 | \vbox          |
| 27 | 0 | \mark           | 31 | 13 | \dbox          |

|    |    |                    |    |   |                           |
|----|----|--------------------|----|---|---------------------------|
| 31 | 14 | \hbox              | 42 | 0 | \leaders                  |
| 31 | 15 | \vbalance          | 42 | 1 | \cleaders                 |
| 31 | 16 | \vbalancedbox      | 42 | 2 | \xleaders                 |
| 31 | 17 | \vbalancedtop      | 42 | 3 | \gleaders                 |
| 31 | 18 | \vbalancedinsert   | 42 | 4 | \uleaders                 |
| 31 | 19 | \vbalanceddiscard  | 43 | 0 | \shipout                  |
| 31 | 20 | \vbalanceddeinsert | 44 | 0 | \localleftbox             |
| 31 | 21 | \vbalancedreinsert | 44 | 1 | \localrightbox            |
| 31 | 22 | \flushmvl          | 44 | 2 | \localmiddlebox           |
| 31 | 23 | \insertbox         | 44 | 4 | \resetlocalboxes          |
| 31 | 24 | \insertcopy        | 45 | 0 | \halign                   |
| 31 | 25 | \localleftboxbox   | 46 | 0 | \valign                   |
| 31 | 26 | \localrightboxbox  | 47 | 0 | \vrule                    |
| 31 | 27 | \localmiddleboxbox | 47 | 1 | \novrule                  |
| 32 | 0  | \moveright         | 47 | 2 | \srule                    |
| 32 | 1  | \moveleft          | 47 | 3 | \virtualvrule             |
| 33 | 0  | \lower             | 48 | 0 | \hrule                    |
| 33 | 1  | \raise             | 48 | 1 | \nohrule                  |
| 34 | 0  | \unhbox            | 48 | 3 | \virtualhrule             |
| 34 | 1  | \unhcopy           | 49 | 0 | \insert                   |
| 34 | 2  | \unhpack           | 50 | 0 | \vadjust                  |
| 35 | 0  | \unvbox            | 51 | 0 | \ignorespaces             |
| 35 | 1  | \unvcopy           | 51 | 1 | \ignorepars               |
| 35 | 2  | \unvpack           | 51 | 2 | \ignorearguments          |
| 35 | 23 | \insertunbox       | 51 | 3 | \ignoreupto               |
| 35 | 24 | \insertuncopy      | 51 | 4 | \ignorenestedupto         |
| 35 | 28 | \pagediscards      | 51 | 5 | \ignorereset              |
| 35 | 29 | \splitdiscards     | 52 | 0 | \aftergroup               |
| 35 | 30 | \copysplitdiscards | 52 | 1 | \aftergrouped             |
| 36 | 0  | \unkern            | 52 | 2 | \afterassignment          |
| 36 | 1  | \unpenalty         | 52 | 3 | \afterassigned            |
| 36 | 2  | \unskip            | 52 | 4 | \atendofgroup             |
| 36 | 3  | \unboundary        | 52 | 5 | \atendofgrouped           |
| 37 | 0  | \hfil              | 52 | 6 | \atendoffile              |
| 37 | 1  | \hfill             | 52 | 7 | \atendoffiled             |
| 37 | 2  | \hss               | 53 | 0 | \penalty                  |
| 37 | 3  | \hfilneg           | 53 | 1 | \hpenalty                 |
| 37 | 4  | \hskip             | 53 | 2 | \vpenalty                 |
| 38 | 0  | \vfil              | 54 | 0 | \noindent                 |
| 38 | 1  | \vfill             | 54 | 1 | \indent                   |
| 38 | 2  | \vss               | 54 | 2 | \quitvmode                |
| 38 | 3  | \vfilneg           | 54 | 3 | \undent                   |
| 38 | 4  | \vskip             | 54 | 4 | \snapshotpar              |
| 39 | 0  | \mskip             | 54 | 5 | \parattribute             |
| 39 | 1  | \mathatomskip      | 54 | 6 | \paroptions               |
| 40 | 0  | \kern              | 54 | 7 | \wrapuppar                |
| 40 | 1  | \hkern             | 55 | 0 | \                         |
| 40 | 2  | \vkern             | 55 | 0 | \explicititaliccorrection |
| 41 | 0  | \mkern             | 55 | 1 | \forcedleftcorrection     |

|    |    |                         |    |    |                       |
|----|----|-------------------------|----|----|-----------------------|
| 55 | 2  | \forcedrightcorrection  | 63 | 6  | \Uabove               |
| 56 | 0  | \accent                 | 63 | 7  | \Uabovewithdelims     |
| 57 | 0  | \mathaccent             | 63 | 8  | \Uover                |
| 57 | 1  | \Umathaccent            | 63 | 9  | \Uoverwithdelims      |
| 58 | 0  | \discretionary          | 63 | 10 | \Uatop                |
| 58 | 1  | \explicitdiscretionary  | 63 | 11 | \Uatopwithdelims      |
| 58 | 1  | \-                      | 63 | 12 | \Uskewed              |
| 58 | 2  | \automaticdiscretionary | 63 | 13 | \Uskewedwithdelims    |
| 59 | 0  | \legno                  | 63 | 14 | \Ustretched           |
| 59 | 1  | \eqno                   | 63 | 15 | \Ustretchedwithdelims |
| 60 | 1  | \left                   | 64 | 0  | \mathchoice           |
| 60 | 2  | \middle                 | 64 | 1  | \mathdiscretionary    |
| 60 | 3  | \right                  | 64 | 2  | \mathstack            |
| 60 | 4  | \Uoperator              | 65 | 0  | \vcenter              |
| 60 | 5  | \Uvextensible           | 66 | 0  | \lowercase            |
| 60 | 6  | \Uleft                  | 66 | 1  | \uppercase            |
| 60 | 7  | \Umiddle                | 67 | 0  | \message              |
| 60 | 8  | \Uright                 | 67 | 1  | \errmessage           |
| 61 | 0  | \mathord                | 68 | 0  | \savecatcodetable     |
| 61 | 1  | \mathop                 | 68 | 1  | \restorecatcodetable  |
| 61 | 2  | \mathbin                | 68 | 2  | \initcatcodetable     |
| 61 | 3  | \mathrel                | 69 | 0  | \endlocalcontrol      |
| 61 | 4  | \mathopen               | 70 | 0  | \luafunctioncall      |
| 61 | 5  | \mathclose              | 70 | 1  | \luabyteccodecall     |
| 61 | 6  | \mathpunct              | 73 | 0  | \begingroup           |
| 61 | 8  | \mathinner              | 73 | 1  | \beginsimplegroup     |
| 61 | 9  | \underline              | 73 | 2  | \beginmathgroup       |
| 61 | 10 | \overline               | 74 | 0  | \endgroup             |
| 61 | 18 | \mathatom               | 74 | 1  | \endsimplegroup       |
| 62 | 0  | \displaylimits          | 74 | 2  | \endmathgroup         |
| 62 | 1  | \limits                 | 75 | 0  | \explicitSPACE        |
| 62 | 1  | \Umathlimits            | 75 | 0  | \                     |
| 62 | 2  | \nolimits               | 76 | 0  | \noboundary           |
| 62 | 2  | \Umathnolimits          | 76 | 1  | \boundary             |
| 62 | 3  | \Umathadapttleft        | 76 | 2  | \attributeboundary    |
| 62 | 4  | \Umathadapttright       | 76 | 3  | \protrusionboundary   |
| 62 | 5  | \Umathuseaxis           | 76 | 4  | \wordboundary         |
| 62 | 6  | \Umathnoaxis            | 76 | 5  | \pageboundary         |
| 62 | 7  | \Umathphantom           | 76 | 6  | \mathboundary         |
| 62 | 8  | \Umathvoid              | 76 | 7  | \optionalboundary     |
| 62 | 9  | \Umathsource            | 76 | 8  | \luaboundary          |
| 62 | 10 | \Umathopenupheight      | 76 | 10 | \balanceboundary      |
| 62 | 11 | \Umathopenupdepth       | 77 | 0  | \radical              |
| 63 | 0  | \above                  | 77 | 1  | \Uradical             |
| 63 | 1  | \abovewithdelims        | 77 | 2  | \Uroot                |
| 63 | 2  | \over                   | 77 | 3  | \Urooted              |
| 63 | 3  | \overwithdelims         | 77 | 4  | \Uunderdelimiter      |
| 63 | 4  | \atop                   | 77 | 5  | \Uoverdelimiter       |
| 63 | 5  | \atopwithdelims         | 77 | 6  | \Udelimiterunder      |

|    |    |                        |    |    |                         |
|----|----|------------------------|----|----|-------------------------|
| 77 | 7  | \Udelimiterover        | 82 | 23 | \glyphxscaled           |
| 77 | 8  | \Udelimited            | 82 | 24 | \glyphyscaled           |
| 77 | 9  | \Uhexensible           | 82 | 25 | \fontcharwd             |
| 78 | 0  | \nonscript             | 82 | 26 | \fontcharht             |
| 78 | 1  | \noatomruling          | 82 | 27 | \fontchardp             |
| 78 | 2  | \subscript             | 82 | 28 | \fontcharic             |
| 78 | 3  | \superscript           | 82 | 29 | \fontcharta             |
| 78 | 4  | \superprescript        | 82 | 30 | \fontcharba             |
| 78 | 5  | \subprescript          | 82 | 31 | \scaledfontcharwd       |
| 78 | 6  | \nosubscript           | 82 | 32 | \scaledfontcharht       |
| 78 | 7  | \nosuperscript         | 82 | 33 | \scaledfontchardp       |
| 78 | 8  | \nosubprescript        | 82 | 34 | \scaledfontcharic       |
| 78 | 9  | \nosuperprescript      | 82 | 35 | \scaledfontcharta       |
| 78 | 10 | \indexedsubscript      | 82 | 36 | \scaledfontcharba       |
| 78 | 11 | \indexedsuperscript    | 82 | 37 | \fontspecid             |
| 78 | 12 | \indexedsubprescript   | 82 | 38 | \fontspecscale          |
| 78 | 13 | \indexedsuperprescript | 82 | 39 | \fontspecxscale         |
| 78 | 14 | \primescript           | 82 | 40 | \fontspecyscale         |
| 78 | 15 | \noscript              | 82 | 41 | \fontspecslant          |
| 79 | 0  | \Ustartmath            | 82 | 42 | \fontspecweight         |
| 79 | 1  | \Ustopmath             | 82 | 43 | \fontspecifiedsize      |
| 79 | 2  | \Ustartdisplaymath     | 82 | 44 | \fontmathcontrol        |
| 79 | 3  | \Ustopdisplaymath      | 82 | 45 | \fonttextcontrol        |
| 79 | 4  | \Ustartmathmode        | 82 | 46 | \mathscale              |
| 79 | 5  | \Ustopmathmode         | 82 | 47 | \mathstyle              |
| 80 | 0  | \endcsname             | 82 | 48 | \mathmainstyle          |
| 82 | 0  | \lastpenalty           | 82 | 49 | \mathparentstyle        |
| 82 | 1  | \lastkern              | 82 | 50 | \mathstylefontid        |
| 82 | 2  | \lastskip              | 82 | 51 | \mathstackstyle         |
| 82 | 3  | \lastboundary          | 82 | 52 | \mathcharclass          |
| 82 | 4  | \lastnodetype          | 82 | 53 | \mathcharfam            |
| 82 | 5  | \lastnodesubtype       | 82 | 54 | \mathcharslot           |
| 82 | 6  | \inputlineno           | 82 | 55 | \scaledslantperpoint    |
| 82 | 7  | \badness               | 82 | 56 | \scaledinterwordspace   |
| 82 | 8  | \overshoot             | 82 | 57 | \scaledinterwordstretch |
| 82 | 9  | \luametatexmajversion  | 82 | 58 | \scaledinterwordshrink  |
| 82 | 10 | \luametatexminversion  | 82 | 59 | \scaledexheight         |
| 82 | 11 | \luametatexrelease     | 82 | 60 | \scaledewidth           |
| 82 | 12 | \luatexversion         | 82 | 61 | \scaledextraspaces      |
| 82 | 13 | \luatexrevision        | 82 | 62 | \scaledmathaxis         |
| 82 | 14 | \currentgrouplevel     | 82 | 63 | \scaledmathexheight     |
| 82 | 15 | \currentgrouptype      | 82 | 64 | \scaledmathewidth       |
| 82 | 16 | \currentstacksize      | 82 | 65 | \lastarguments          |
| 82 | 17 | \currentiflevel        | 82 | 66 | \parametercount         |
| 82 | 18 | \currentifttype        | 82 | 67 | \parameterindex         |
| 82 | 19 | \currentifbranch       | 82 | 68 | \insertprogress         |
| 82 | 20 | \gluestretchorder      | 82 | 69 | \leftmarginkern         |
| 82 | 21 | \glueshrinkorder       | 82 | 70 | \specificationcount     |
| 82 | 22 | \fontid                | 82 | 71 | \specificationoptions   |

|    |     |                          |    |    |                         |
|----|-----|--------------------------|----|----|-------------------------|
| 82 | 72  | \specificationfirst      | 83 | 6  | \everyhbox              |
| 82 | 73  | \specificationsecond     | 83 | 7  | \everyvbox              |
| 82 | 74  | \rightmarginkern         | 83 | 8  | \everymathatom          |
| 82 | 75  | \parshapelength          | 83 | 9  | \everyjob               |
| 82 | 76  | \parshapeindent          | 83 | 10 | \everycr                |
| 82 | 77  | \parshapewidth           | 83 | 11 | \everytab               |
| 82 | 77  | \parshapedimen           | 83 | 12 | \errhelp                |
| 82 | 78  | \balanceshapevsize       | 83 | 13 | \everybeforepar         |
| 82 | 79  | \balanceshapetopspace    | 83 | 14 | \everyeof               |
| 82 | 80  | \balanceshapebottomspace | 85 | 39 | \discretionaryoptions   |
| 82 | 81  | \gluestretch             | 85 | 39 | \glyphweight            |
| 82 | 82  | \glueshrink              | 85 | 39 | \mathendclass           |
| 82 | 83  | \mutoglu                 | 85 | 39 | \prebinoppenalty        |
| 82 | 84  | \gluetomu                | 85 | 39 | \pardirection           |
| 82 | 85  | \numexpr                 | 85 | 39 | \glyphscale             |
| 82 | 86  | \floatexpr               | 85 | 39 | \glyphscriptscriptscale |
| 82 | 87  | \dimexpr                 | 85 | 39 | \glyphslant             |
| 82 | 88  | \glueexpr                | 85 | 39 | \binoppenalty           |
| 82 | 89  | \muexpr                  | 85 | 39 | \mathdirection          |
| 82 | 90  | \numexpression           | 85 | 39 | \mathrightclass         |
| 82 | 91  | \dimexpression           | 85 | 39 | \localbrokenpenalty     |
| 82 | 92  | \numexperimental         | 85 | 39 | \overloadmode           |
| 82 | 93  | \dimexperimental         | 85 | 39 | \glyphxscale            |
| 82 | 94  | \lastchknumber           | 85 | 39 | \uchyph                 |
| 82 | 95  | \lastchkdimension        | 85 | 39 | \glyphscriptscale       |
| 82 | 96  | \numericsscale           | 85 | 39 | \endlinechar            |
| 82 | 97  | \numericsscaled          | 85 | 39 | \outputbox              |
| 82 | 98  | \indexofregister         | 85 | 39 | \glyphscale             |
| 82 | 99  | \indexofcharacter        | 85 | 39 | \newlinechar            |
| 82 | 100 | \mathatomglue            | 85 | 39 | \protrudechars          |
| 82 | 101 | \lastleftclass           | 85 | 39 | \localtolerance         |
| 82 | 102 | \lastrightclass          | 85 | 39 | \setfontid              |
| 82 | 103 | \lastatomclass           | 85 | 39 | \pretolerance           |
| 82 | 104 | \nestedloopiterator      | 85 | 39 | \localpretolerance      |
| 82 | 105 | \previousloopiterator    | 85 | 39 | \adjustspacing          |
| 82 | 106 | \currentloopiterator     | 85 | 39 | \catcodetable           |
| 82 | 107 | \currentloopnesting      | 85 | 39 | \hyphenationmode        |
| 82 | 108 | \lastloopiterator        | 85 | 39 | \glyphoptions           |
| 82 | 109 | \lastpartrigger          | 85 | 39 | \language               |
| 82 | 110 | \lastparcontext          | 85 | 39 | \eufactor               |
| 82 | 111 | \lastpageextra           | 85 | 39 | \relpenalty             |
| 82 | 112 | \lastlinewidth           | 85 | 39 | \linedirection          |
| 82 | 113 | \lastlinecount           | 85 | 39 | \nooutputboxerror       |
| 83 | 0   | \output                  | 85 | 39 | \prerelpenalty          |
| 83 | 1   | \everypar                | 85 | 39 | \textdirection          |
| 83 | 2   | \everyparbegin           | 85 | 39 | \glyphtextscale         |
| 83 | 3   | \everyparend             | 85 | 39 | \localinterlinepenalty  |
| 83 | 4   | \everymath               | 85 | 39 | \setlanguage            |
| 83 | 5   | \everydisplay            | 85 | 39 | \mathleftclass          |

|    |    |                           |    |     |                       |
|----|----|---------------------------|----|-----|-----------------------|
| 85 | 39 | \mathbeginclass           | 85 | 88  | \tracingmvl           |
| 85 | 40 | \tolerance                | 85 | 89  | \tracinglevels        |
| 85 | 41 | \linepenalty              | 85 | 90  | \tracingnesting       |
| 85 | 42 | \hyphenpenalty            | 85 | 91  | \tracingalignments    |
| 85 | 43 | \exhyphenpenalty          | 85 | 92  | \tracinginserts       |
| 85 | 44 | \clubpenalty              | 85 | 93  | \tracingmarks         |
| 85 | 45 | \widowpenalty             | 85 | 94  | \tracingadjusts       |
| 85 | 46 | \displaywidowpenalty      | 85 | 95  | \tracinghyphenation   |
| 85 | 47 | \brokenpenalty            | 85 | 96  | \tracingexpressions   |
| 85 | 48 | \predisplaypenalty        | 85 | 97  | \tracingnodes         |
| 85 | 49 | \postdisplaypenalty       | 85 | 98  | \tracingfullboxes     |
| 85 | 50 | \preinlinepenalty         | 85 | 99  | \tracingpenalties     |
| 85 | 51 | \postinlinepenalty        | 85 | 100 | \tracinglooseness     |
| 85 | 52 | \preshortinlinepenalty    | 85 | 101 | \tracinglists         |
| 85 | 53 | \postshortinlinepenalty   | 85 | 102 | \tracingpasses        |
| 85 | 54 | \shortinlineorphanpenalty | 85 | 103 | \tracingfitness       |
| 85 | 55 | \interlinepenalty         | 85 | 104 | \tracingtoddlers      |
| 85 | 56 | \doublehyphendemerits     | 85 | 105 | \tracingorphans       |
| 85 | 57 | \finalhyphendemerits      | 85 | 106 | \tracingloners        |
| 85 | 58 | \adjdemerits              | 85 | 107 | \outputpenalty        |
| 85 | 59 | \doublepenaltymode        | 85 | 108 | \maxdeadcycles        |
| 85 | 60 | \delimiterfactor          | 85 | 109 | \hangafter            |
| 85 | 61 | \looseness                | 85 | 110 | \floatingpenalty      |
| 85 | 62 | \time                     | 85 | 111 | \globaldefs           |
| 85 | 63 | \day                      | 85 | 112 | \fam                  |
| 85 | 64 | \month                    | 85 | 113 | \escapechar           |
| 85 | 65 | \year                     | 85 | 114 | \spacechar            |
| 85 | 66 | \showboxbreadth           | 85 | 115 | \defaultthyphenchar   |
| 85 | 67 | \showboxdepth             | 85 | 116 | \defaultskewchar      |
| 85 | 68 | \shownodedetails          | 85 | 117 | \lefthyphenmin        |
| 85 | 69 | \hbadness                 | 85 | 118 | \righthyphenmin       |
| 85 | 70 | \vbadness                 | 85 | 119 | \holdinginserts       |
| 85 | 71 | \hbadnessmode             | 85 | 120 | \holdingmigrations    |
| 85 | 72 | \vbadnessmode             | 85 | 121 | \errorcontextlines    |
| 85 | 73 | \pausing                  | 85 | 122 | \nospaces             |
| 85 | 74 | \tracingonline            | 85 | 123 | \parametermode        |
| 85 | 75 | \tracingmacros            | 85 | 124 | \glyphdatafield       |
| 85 | 76 | \tracingstats             | 85 | 125 | \glyphstatefield      |
| 85 | 77 | \tracingparagraphs        | 85 | 126 | \glyphscriptfield     |
| 85 | 78 | \tracingpages             | 85 | 127 | \exhyphenchar         |
| 85 | 79 | \tracingbalancing         | 85 | 128 | \exapostrophechar     |
| 85 | 80 | \tracingoutput            | 85 | 129 | \adjustspacingstep    |
| 85 | 81 | \tracinglostchars         | 85 | 130 | \adjustspacingstretch |
| 85 | 82 | \tracingcommands          | 85 | 131 | \adjustspacingshrink  |
| 85 | 83 | \tracingrestores          | 85 | 132 | \predisplaydirection  |
| 85 | 84 | \tracingassigns           | 85 | 133 | \lastlinefit          |
| 85 | 85 | \tracinggroups            | 85 | 134 | \savingvdiscards      |
| 85 | 86 | \tracingifs               | 85 | 135 | \savinghyphcodes      |
| 85 | 87 | \tracingmath              | 85 | 136 | \matheqnogapstep      |

|    |     |                           |    |     |                           |
|----|-----|---------------------------|----|-----|---------------------------|
| 85 | 137 | \mathdisplayskipmode      | 85 | 187 | \variablefam              |
| 85 | 138 | \mathscriptsmode          | 85 | 188 | \mathpretolerance         |
| 85 | 139 | \mathlimitsmode           | 85 | 189 | \mathtolerance            |
| 85 | 140 | \mathoptions              | 85 | 190 | \emptyparagraphmode       |
| 85 | 141 | \mathrulesmode            | 85 | 191 | \spacefactormode          |
| 85 | 142 | \mathrulesfam             | 85 | 192 | \spacefactorshrinklimit   |
| 85 | 143 | \mathpenaltiesmode        | 85 | 193 | \spacefactorstretchlimit  |
| 85 | 144 | \mathcheckfencesmode      | 85 | 194 | \spacefactoroverload      |
| 85 | 145 | \mathslackmode            | 85 | 195 | \boxlimitmode             |
| 85 | 146 | \mathsurroundmode         | 85 | 196 | \scriptspacebeforefactor  |
| 85 | 147 | \mathdoublescriptmode     | 85 | 197 | \scriptspacebetweenfactor |
| 85 | 148 | \mathfontcontrol          | 85 | 198 | \scriptspaceafterfactor   |
| 85 | 149 | \mathdisplaymode          | 91 | 0   | \parindent                |
| 85 | 150 | \mathdictgroup            | 91 | 1   | \mathsurround             |
| 85 | 151 | \mathdictproperties       | 91 | 2   | \lineskiplimit            |
| 85 | 152 | \predisplaygapfactor      | 91 | 3   | \hsize                    |
| 85 | 153 | \firstvalidlanguage       | 91 | 4   | \vsize                    |
| 85 | 154 | \automatichyphenpenalty   | 91 | 5   | \maxdepth                 |
| 85 | 155 | \explicithyphenpenalty    | 91 | 6   | \splitmaxdepth            |
| 85 | 156 | \exceptionpenalty         | 91 | 7   | \boxmaxdepth              |
| 85 | 157 | \luacopyinputnodes        | 91 | 8   | \hfuzz                    |
| 85 | 158 | \automigrationmode        | 91 | 9   | \vfuzz                    |
| 85 | 159 | \normalizelinemode        | 91 | 10  | \delimitershortfall       |
| 85 | 160 | \normalizeparmode         | 91 | 11  | \nulldelimiterspace       |
| 85 | 161 | \mathspacingmode          | 91 | 12  | \scriptspace              |
| 85 | 162 | \mathgroupingmode         | 91 | 13  | \predisplaysize           |
| 85 | 163 | \mathgluemode             | 91 | 14  | \displaywidth             |
| 85 | 164 | \mathinlinepenaltyfactor  | 91 | 15  | \displayindent            |
| 85 | 165 | \mathdisplaypenaltyfactor | 91 | 16  | \overfullrule             |
| 85 | 166 | \supmarkmode              | 91 | 17  | \hangindent               |
| 85 | 167 | \autoparagraphmode        | 91 | 18  | \emergencystretch         |
| 85 | 168 | \shapingpenaltiesmode     | 91 | 19  | \emergencyextrastretch    |
| 85 | 169 | \shapingpenalty           | 91 | 20  | \glyphxoffset             |
| 85 | 170 | \singlelinepenalty        | 91 | 21  | \glyphyoffset             |
| 85 | 171 | \lefttwindemerits         | 91 | 22  | \pxdimen                  |
| 85 | 172 | \righttwindemerits        | 91 | 23  | \tabsize                  |
| 85 | 173 | \alignmentcellsource      | 91 | 24  | \pageextragoal            |
| 85 | 174 | \alignmentwrapsource      | 91 | 25  | \ignoredepthcriterion     |
| 85 | 175 | \linebreakpasses          | 91 | 26  | \shortinlinemaththreshold |
| 85 | 176 | \linebreakoptional        | 91 | 27  | \splitextraheight         |
| 85 | 177 | \linebreakchecks          | 91 | 28  | \balanceemergencystretch  |
| 85 | 178 | \balancechecks            | 91 | 29  | \balanceemergencyshrink   |
| 85 | 179 | \balancebreakpasses       | 91 | 30  | \balancevsize             |
| 85 | 180 | \balancetolerance         | 91 | 31  | \balancelineheight        |
| 85 | 181 | \balancepenalty           | 93 | 3   | \lineskip                 |
| 85 | 182 | \balanceadjdemerits       | 93 | 3   | \additionalpageskip       |
| 85 | 183 | \balancelooseness         | 93 | 3   | \initialtopskip           |
| 85 | 184 | \vsplitchecks             | 93 | 3   | \initialpageskip          |
| 85 | 185 | \etexexprmode             | 93 | 4   | \baselineskip             |

|     |    |                             |     |    |                        |
|-----|----|-----------------------------|-----|----|------------------------|
| 93  | 5  | \parskip                    | 101 | 0  | \hyphenation           |
| 93  | 6  | \abovedisplayskip           | 101 | 1  | \patterns              |
| 93  | 7  | \belowdisplayskip           | 101 | 2  | \prehyphenchar         |
| 93  | 8  | \abovedisplayshortskip      | 101 | 3  | \posthyphenchar        |
| 93  | 9  | \belowdisplayshortskip      | 101 | 4  | \preexhyphenchar       |
| 93  | 10 | \leftskip                   | 101 | 5  | \postexhyphenchar      |
| 93  | 11 | \rightskip                  | 101 | 6  | \hyphenationmin        |
| 93  | 12 | \topskip                    | 101 | 7  | \hjcode                |
| 93  | 13 | \bottomskip                 | 102 | 0  | \pagegoal              |
| 93  | 14 | \splittopskip               | 102 | 1  | \pagevsize             |
| 93  | 15 | \balancetopskip             | 102 | 2  | \pagetotal             |
| 93  | 16 | \balancebottomskip          | 102 | 3  | \pagedepth             |
| 93  | 17 | \tabskip                    | 102 | 4  | \pageexcess            |
| 93  | 18 | \spaceskip                  | 102 | 5  | \pagelastheight        |
| 93  | 19 | \xspaceskip                 | 102 | 6  | \pagelastdepth         |
| 93  | 20 | \parfillleftskip            | 102 | 7  | \deadcycles            |
| 93  | 21 | \parfillrightskip           | 102 | 8  | \insertpenalties       |
| 93  | 21 | \parfillskip                | 102 | 9  | \insertheights         |
| 93  | 22 | \parinitleftskip            | 102 | 10 | \insertstoring         |
| 93  | 23 | \parinitrightskip           | 102 | 11 | \insertdistance        |
| 93  | 24 | \emergencyleftskip          | 102 | 12 | \insertmultiplier      |
| 93  | 25 | \emergencyrightskip         | 102 | 13 | \insertlimit           |
| 93  | 26 | \mathsurroundskip           | 102 | 14 | \insertstorage         |
| 93  | 27 | \maththreshold              | 102 | 15 | \insertpenalty         |
| 95  | 1  | \pettymuskip                | 102 | 16 | \insertmaxdepth        |
| 95  | 2  | \tinymuskip                 | 102 | 17 | \insertheight          |
| 95  | 3  | \thinmuskip                 | 102 | 18 | \insertdepth           |
| 95  | 4  | \medmuskip                  | 102 | 19 | \insertwidth           |
| 95  | 5  | \thickmuskip                | 102 | 20 | \insertlineheight      |
| 99  | 0  | \hyphenchar                 | 102 | 21 | \insertlinedepth       |
| 99  | 1  | \skewchar                   | 102 | 22 | \insertstretch         |
| 99  | 2  | \lpcode                     | 102 | 23 | \insertshrink          |
| 99  | 3  | \rpcode                     | 102 | 24 | \insertdirection       |
| 99  | 4  | \efcode                     | 102 | 25 | \pagestretch           |
| 99  | 5  | \cfcode                     | 102 | 26 | \pagefistretch         |
| 99  | 6  | \fontdimen                  | 102 | 27 | \pagefilstretch        |
| 99  | 7  | \scaledfontdimen            | 102 | 28 | \pagefillstretch       |
| 99  | 8  | \scaledfontslantperpoint    | 102 | 29 | \pagefillllstretch     |
| 99  | 9  | \scaledfontinterwordspace   | 102 | 30 | \pageshrink            |
| 99  | 10 | \scaledfontinterwordstretch | 102 | 31 | \pagelaststretch       |
| 99  | 11 | \scaledfontinterwordshrink  | 102 | 32 | \pagelastfistretch     |
| 99  | 12 | \scaledfontexheight         | 102 | 33 | \pagelastfilstretch    |
| 99  | 13 | \scaledfontemwidth          | 102 | 34 | \pagelastfillstretch   |
| 99  | 14 | \scaledfontextraspacer      | 102 | 35 | \pagelastfillllstretch |
| 100 | 0  | \spacefactor                | 102 | 36 | \pagelastshrink        |
| 100 | 1  | \prevdepth                  | 102 | 37 | \splitlastdepth        |
| 100 | 2  | \prevgraf                   | 102 | 38 | \splitlastheight       |
| 100 | 3  | \interactionmode            | 102 | 39 | \splitlastshrink       |
| 100 | 4  | \insertmode                 | 102 | 40 | \splitlaststretch      |

|     |    |                        |     |    |                                 |
|-----|----|------------------------|-----|----|---------------------------------|
| 102 | 41 | \mvlcurrentlyactive    | 105 | 1  | \lccode                         |
| 103 | 0  | \wd                    | 105 | 2  | \uccode                         |
| 103 | 1  | \ht                    | 105 | 3  | \sfcode                         |
| 103 | 2  | \dp                    | 105 | 4  | \hccode                         |
| 103 | 3  | \boxdirection          | 105 | 5  | \hmcode                         |
| 103 | 4  | \boxgeometry           | 105 | 6  | \amcode                         |
| 103 | 5  | \boxorientation        | 105 | 7  | \cccode                         |
| 103 | 6  | \boxanchor             | 105 | 8  | \mathcode                       |
| 103 | 7  | \boxanchors            | 105 | 9  | \Umathcode                      |
| 103 | 8  | \boxsource             | 105 | 10 | \delcode                        |
| 103 | 9  | \boxtarget             | 105 | 11 | \Udelcode                       |
| 103 | 10 | \boxxoffset            | 106 |    | \Umath...                       |
| 103 | 11 | \boxyoffset            | 107 | 0  | \Umathquad                      |
| 103 | 12 | \boxxmove              | 107 | 1  | \Umathexheight                  |
| 103 | 13 | \boxymove              | 107 | 2  | \Umathaxis                      |
| 103 | 14 | \boxtotal              | 107 | 3  | \Umathaccentbaseheight          |
| 103 | 15 | \boxshift              | 107 | 4  | \Umathaccentbasedepth           |
| 103 | 16 | \boxadapt              | 107 | 5  | \Umathflattenedaccentbaseheight |
| 103 | 17 | \boxrepack             | 107 | 6  | \Umathflattenedaccentbasedepth  |
| 103 | 18 | \boxfreeze             | 107 | 7  | \Umathxscale                    |
| 103 | 19 | \boxmigrate            | 107 | 8  | \Umathyscale                    |
| 103 | 20 | \boxlimitate           | 107 | 9  | \Umathoperatorsize              |
| 103 | 21 | \boxfinalize           | 107 | 10 | \Umathoverbarkern               |
| 103 | 22 | \boxlimit              | 107 | 11 | \Umathoverbarrule               |
| 103 | 23 | \boxstretch            | 107 | 12 | \Umathoverbarvgap               |
| 103 | 24 | \boxshrink             | 107 | 13 | \Umathunderbarkern              |
| 103 | 25 | \boxsubtype            | 107 | 14 | \Umathunderbarrule              |
| 103 | 26 | \boxattribute          | 107 | 15 | \Umathunderbarvgap              |
| 103 | 27 | \boxvadjust            | 107 | 16 | \Umathradicalkern               |
| 103 | 28 | \boxinserts            | 107 | 17 | \Umathradicalrule               |
| 104 | 0  | \mathbackwardpenalties | 107 | 18 | \Umathradicalvgap               |
| 104 | 0  | \interlinepenalties    | 107 | 19 | \Umathradicaldegreebefore       |
| 104 | 0  | \balanceshape          | 107 | 20 | \Umathradicaldegreeafter        |
| 104 | 0  | \widowpenalties        | 107 | 21 | \Umathradicaldegreeraise        |
| 104 | 0  | \parshape              | 107 | 22 | \Umathradicalextensibleafter    |
| 104 | 0  | \toddlrpenalties       | 107 | 23 | \Umathradicalextensiblebefore   |
| 104 | 0  | \clubpenalties         | 107 | 24 | \Umathstackvgap                 |
| 104 | 0  | \orphanlinefactors     | 107 | 25 | \Umathstacknumup                |
| 104 | 0  | \mathforwardpenalties  | 107 | 26 | \Umathstackdenomdown            |
| 104 | 0  | \adjacentdemerits      | 107 | 27 | \Umathfractionrule              |
| 104 | 0  | \balancepasses         | 107 | 28 | \Umathfractionnumvgap           |
| 104 | 0  | \parpassesexception    | 107 | 29 | \Umathfractionnumup             |
| 104 | 0  | \parpasses             | 107 | 30 | \Umathfractiondenomvgap         |
| 104 | 0  | \orphanpenalties       | 107 | 31 | \Umathfractiondenomdown         |
| 104 | 0  | \fitnessclasses        | 107 | 32 | \Umathfractiondelsize           |
| 104 | 0  | \displaywidowpenalties | 107 | 33 | \Umathskewedfractionhgap        |
| 104 | 0  | \brokenpenalties       | 107 | 34 | \Umathskewedfractionvgap        |
| 104 | 0  | \balancefinalpenalties | 107 | 35 | \Umathlimitabovevgap            |
| 105 | 0  | \catcode               | 107 | 36 | \Umathlimitabovebgap            |

|     |    |                                 |     |     |                                      |
|-----|----|---------------------------------|-----|-----|--------------------------------------|
| 107 | 37 | \Umathlimitabovekern            | 107 | 86  | \Umathflattenedaccentbottomshiftdown |
| 107 | 38 | \Umathlimitbelowvgap            | 107 | 87  | \Umathdelimiterpercent               |
| 107 | 39 | \Umathlimitbelowbgap            | 107 | 88  | \Umathdelimitershortfall             |
| 107 | 40 | \Umathlimitbelowkern            | 107 | 89  | \Umathdelimiterextendmargin          |
| 107 | 41 | \Umathnolimitsubfactor          | 107 | 90  | \Umathoverlinevariant                |
| 107 | 42 | \Umathnolimitsupfactor          | 107 | 91  | \Umathunderlinevariant               |
| 107 | 43 | \Umathunderdelimitervgap        | 107 | 92  | \Umathoverdelimitervariant           |
| 107 | 44 | \Umathunderdelimitervbgap       | 107 | 93  | \Umathunderdelimitervariant          |
| 107 | 45 | \Umathoverdelimitervgap         | 107 | 94  | \Umathdelimiterovervariant           |
| 107 | 46 | \Umathoverdelimitervbgap        | 107 | 95  | \Umathdelimiterundervariant          |
| 107 | 47 | \Umathsubshiftdrop              | 107 | 96  | \Umathhextensiblevariant             |
| 107 | 48 | \Umathsupshiftdrop              | 107 | 97  | \Umathvextensiblevariant             |
| 107 | 49 | \Umathsubshiftdown              | 107 | 98  | \Umathfractionvariant                |
| 107 | 50 | \Umathsubsupshiftdown           | 107 | 99  | \Umathradicalvariant                 |
| 107 | 51 | \Umathsubtopmax                 | 107 | 100 | \Umathdegreevariant                  |
| 107 | 52 | \Umathsupshiftup                | 107 | 101 | \Umathaccentvariant                  |
| 107 | 53 | \Umathsupbottommin              | 107 | 102 | \Umathtopaccentvariant               |
| 107 | 54 | \Umathsupsubbottommax           | 107 | 103 | \Umathbottomaccentvariant            |
| 107 | 55 | \Umathsubsupvgap                | 107 | 104 | \Umathoverlayaccentvariant           |
| 107 | 56 | \Umathspacebeforescript         | 107 | 105 | \Umathnumeratorvariant               |
| 107 | 57 | \Umathspacebetweenscript        | 107 | 106 | \Umathdenominatorvariant             |
| 107 | 58 | \Umathspaceafterscript          | 107 | 107 | \Umathsuperscriptvariant             |
| 107 | 59 | \Umathconnectoroverlapmin       | 107 | 108 | \Umathsubscriptvariant               |
| 107 | 60 | \Umathsuperscriptsnap           | 107 | 109 | \Umathprimevariant                   |
| 107 | 61 | \Umathsubscriptsnap             | 107 | 110 | \Umathstackvariant                   |
| 107 | 62 | \Umathextrasupshift             | 107 | 111 | \resetmathspacing                    |
| 107 | 63 | \Umathextrasubshift             | 107 | 112 | \setmathspacing                      |
| 107 | 64 | \Umathextrasuppresshift         | 107 | 113 | \letmathspacing                      |
| 107 | 65 | \Umathextrasubpresshift         | 107 | 114 | \copymathspacing                     |
| 107 | 66 | \Umathprimeraise                | 107 | 115 | \setmathatomrule                     |
| 107 | 67 | \Umathprimeraisecomposed        | 107 | 116 | \letmathatomrule                     |
| 107 | 68 | \Umathprimeshiftup              | 107 | 117 | \copymathatomrule                    |
| 107 | 69 | \Umathprimeshiftdrop            | 107 | 118 | \letmathparent                       |
| 107 | 70 | \Umathprimespaceafter           | 107 | 119 | \copymathparent                      |
| 107 | 71 | \Umathruleheight                | 107 | 120 | \setmathprepenalty                   |
| 107 | 72 | \Umathruledepth                 | 107 | 121 | \setmathpostpenalty                  |
| 107 | 73 | \Umathextrasupspace             | 107 | 122 | \setmathdisplayprepenalty            |
| 107 | 74 | \Umathextrasubspace             | 107 | 123 | \setmathdisplaypostpenalty           |
| 107 | 75 | \Umathextrasupprespace          | 107 | 124 | \setmathignore                       |
| 107 | 76 | \Umathextrasubprespace          | 107 | 125 | \setmathoptions                      |
| 107 | 77 | \Umathskewdelimitertolerance    | 107 | 126 | \setdefaultmathcodes                 |
| 107 | 78 | \Umathaccenttopshiftup          | 108 | 0   | \displaystyle                        |
| 107 | 79 | \Umathaccentbottomshiftdown     | 108 | 1   | \crampeddisplaystyle                 |
| 107 | 80 | \Umathaccenttopovershoot        | 108 | 2   | \textstyle                           |
| 107 | 81 | \Umathaccentbottomovershoot     | 108 | 3   | \crampedtextstyle                    |
| 107 | 82 | \Umathaccentsuperscriptdrop     | 108 | 4   | \scriptstyle                         |
| 107 | 83 | \Umathaccentsuperscriptpercent  | 108 | 5   | \crampedscriptstyle                  |
| 107 | 84 | \Umathaccentextendmargin        | 108 | 6   | \scriptscriptstyle                   |
| 107 | 85 | \Umathflattenedaccenttopshiftup | 108 | 7   | \crampedscriptscriptstyle            |

|     |    |                        |     |    |                   |
|-----|----|------------------------|-----|----|-------------------|
| 108 | 8  | \alldisplaystyles      | 125 | 2  | \immutable        |
| 108 | 9  | \alltextstyles         | 125 | 3  | \mutable          |
| 108 | 10 | \allscriptstyles       | 125 | 4  | \noaligned        |
| 108 | 11 | \allscriptscriptstyles | 125 | 5  | \instance         |
| 108 | 12 | \allmathstyles         | 125 | 6  | \untraced         |
| 108 | 13 | \allmainstyles         | 125 | 7  | \global           |
| 108 | 14 | \allsplitstyles        | 125 | 8  | \tolerant         |
| 108 | 15 | \allunsplitstyles      | 125 | 9  | \protected        |
| 108 | 16 | \alluncrampedstyles    | 125 | 10 | \overloaded       |
| 108 | 17 | \allcrampedstyles      | 125 | 11 | \aliased          |
| 108 | 18 | \currentlysetmathstyle | 125 | 12 | \immediate        |
| 108 | 19 | \givenmathstyle        | 125 | 13 | \deferred         |
| 108 | 20 | \scaledmathstyle       | 125 | 14 | \semiprotected    |
| 109 | 0  | \nullfont              | 125 | 15 | \enforced         |
| 110 | 0  | \font                  | 125 | 17 | \inherited        |
| 120 | 0  | \associateunit         | 125 | 18 | \constant         |
| 121 | 0  | \batchmode             | 125 | 19 | \retained         |
| 121 | 1  | \nonstopmode           | 125 | 20 | \constrained      |
| 121 | 2  | \scrollmode            | 125 | 21 | \long             |
| 121 | 3  | \errorstopmode         | 125 | 22 | \outer            |
| 122 | 0  | \float                 | 126 | 0  | \glet             |
| 122 | 1  | \count                 | 126 | 1  | \let              |
| 122 | 2  | \attribute             | 126 | 2  | \futurelet        |
| 122 | 3  | \dimen                 | 126 | 3  | \futuredef        |
| 122 | 4  | \skip                  | 126 | 4  | \letcharcode      |
| 122 | 5  | \muskip                | 126 | 5  | \swapcsvalues     |
| 122 | 6  | \toks                  | 126 | 6  | \letprotected     |
| 123 | 0  | \etoks                 | 126 | 7  | \unletprotected   |
| 123 | 1  | \toksapp               | 126 | 8  | \letfrozen        |
| 123 | 2  | \etoksapp              | 126 | 9  | \unletfrozen      |
| 123 | 3  | \tokspre               | 126 | 10 | \gletcsname       |
| 123 | 4  | \etokspre              | 126 | 11 | \letcsname        |
| 123 | 5  | \xtoks                 | 126 | 12 | \glettonothing    |
| 123 | 6  | \gtoksapp              | 126 | 13 | \lettonothing     |
| 123 | 7  | \xtoksapp              | 126 | 14 | \lettolastnamedcs |
| 123 | 8  | \gtokspre              | 127 | 0  | \chardef          |
| 123 | 9  | \xtokspre              | 127 | 1  | \mathchardef      |
| 124 | 0  | \advance               | 127 | 2  | \Umathchardef     |
| 124 | 1  | \advanceby             | 127 | 3  | \Umathdictdef     |
| 124 | 2  | \multiply              | 127 | 4  | \countdef         |
| 124 | 3  | \multiplyby            | 127 | 5  | \attributedef     |
| 124 | 4  | \divide                | 127 | 6  | \dimendef         |
| 124 | 5  | \edivide               | 127 | 7  | \skipdef          |
| 124 | 6  | \rdivide               | 127 | 8  | \muskipdef        |
| 124 | 7  | \divideby              | 127 | 9  | \toksdef          |
| 124 | 8  | \edivideby             | 127 | 10 | \floatdef         |
| 124 | 9  | \rdivideby             | 127 | 11 | \luadef           |
| 125 | 0  | \frozen                | 127 | 12 | \integerdef       |
| 125 | 1  | \permanent             | 127 | 13 | \dimensiondef     |

|     |    |                      |     |    |                         |
|-----|----|----------------------|-----|----|-------------------------|
| 127 | 14 | \gluespecdef         | 136 | 6  | \localcontrolledrepeat  |
| 127 | 15 | \mugluespecdef       | 136 | 7  | \expandedrepeat         |
| 127 | 16 | \positdef            | 136 | 8  | \unexpandedrepeat       |
| 127 | 17 | \parameterdef        | 136 | 9  | \localcontrolledendless |
| 127 | 18 | \fontspecdef         | 136 | 10 | \expandedendless        |
| 127 | 19 | \specificationdef    | 136 | 11 | \unexpandedendless      |
| 128 | 0  | \edef                | 137 | 2  | \fi                     |
| 128 | 1  | \def                 | 137 | 3  | \else                   |
| 128 | 2  | \xdef                | 137 | 4  | \or                     |
| 128 | 3  | \gdef                | 137 | 5  | \orelse                 |
| 128 | 4  | \edefcsname          | 137 | 6  | \orunless               |
| 128 | 5  | \defcsname           | 137 | 7  | \if                     |
| 128 | 6  | \xdefcsname          | 137 | 8  | \ifcat                  |
| 128 | 7  | \gdefcsname          | 137 | 9  | \ifnum                  |
| 128 | 8  | \cdef                | 137 | 10 | \ifabsnum               |
| 128 | 9  | \cdefcsname          | 137 | 11 | \ifzeronum              |
| 129 | 0  | \setbox              | 137 | 12 | \ifintervalnum          |
| 131 | 0  | \expandafter         | 137 | 13 | \iffloat                |
| 131 | 1  | \unless              | 137 | 14 | \ifabsfloat             |
| 131 | 2  | \futureexpand        | 137 | 15 | \ifzerofloat            |
| 131 | 3  | \futureexpandis      | 137 | 16 | \ifintervalfloat        |
| 131 | 4  | \futureexpandisap    | 137 | 17 | \ifdim                  |
| 131 | 5  | \expandafterspaces   | 137 | 18 | \ifabsdim               |
| 131 | 6  | \expandafterpars     | 137 | 19 | \ifzerodim              |
| 131 | 7  | \expandtoken         | 137 | 20 | \ifintervaldim          |
| 131 | 8  | \expandcstoken       | 137 | 21 | \ifodd                  |
| 131 | 9  | \expand              | 137 | 22 | \ifvmode                |
| 131 | 10 | \expandtoks          | 137 | 23 | \ifhmode                |
| 131 | 11 | \expandactive        | 137 | 24 | \ifmmode                |
| 131 | 12 | \semiexpand          | 137 | 25 | \ifinner                |
| 131 | 13 | \expandedafter       | 137 | 26 | \ifvoid                 |
| 131 | 14 | \expandparameter     | 137 | 27 | \ifhbox                 |
| 132 | 0  | \noexpand            | 137 | 28 | \ifvbox                 |
| 133 | 0  | \input               | 137 | 29 | \iftok                  |
| 133 | 1  | \eofinput            | 137 | 30 | \ifcstok                |
| 133 | 2  | \endinput            | 137 | 31 | \ifx                    |
| 133 | 3  | \scantokens          | 137 | 32 | \iftrue                 |
| 133 | 4  | \ignoretokens        | 137 | 33 | \iffalse                |
| 133 | 5  | \scantextokens       | 137 | 34 | \ifchknun               |
| 133 | 6  | \tokenized           | 137 | 35 | \ifchknumber            |
| 133 | 7  | \retokenized         | 137 | 36 | \ifchknumexpr           |
| 133 | 8  | \quitloop            | 137 | 37 | \ifnumval               |
| 133 | 9  | \quitloopnow         | 137 | 38 | \ifcmpnum               |
| 136 | 0  | \beginlocalcontrol   | 137 | 39 | \ifchkdim               |
| 136 | 1  | \localcontrol        | 137 | 40 | \ifchkdimension         |
| 136 | 2  | \localcontrolled     | 137 | 41 | \ifchkdimexpr           |
| 136 | 3  | \localcontrolledloop | 137 | 42 | \ifdimval               |
| 136 | 4  | \expandedloop        | 137 | 43 | \ifcmpdim               |
| 136 | 5  | \unexpandedloop      | 137 | 44 | \ifcase                 |

|     |    |                    |     |    |                              |
|-----|----|--------------------|-----|----|------------------------------|
| 137 | 45 | \ifdefined         | 139 | 13 | \semiexpanded                |
| 137 | 46 | \ifcsname          | 139 | 14 | \string                      |
| 137 | 47 | \ifincsname        | 139 | 15 | \csstring                    |
| 137 | 48 | \iffontchar        | 139 | 16 | \csactive                    |
| 137 | 49 | \ifcondition       | 139 | 17 | \csnamestring                |
| 137 | 50 | \ifflags           | 139 | 18 | \detokenized                 |
| 137 | 51 | \ifempty           | 139 | 19 | \detokened                   |
| 137 | 52 | \ifrelax           | 139 | 20 | \romannumeral                |
| 137 | 53 | \ifboolean         | 139 | 21 | \meaning                     |
| 137 | 54 | \ifnumexpression   | 139 | 22 | \meaningfull                 |
| 137 | 55 | \ifdimexpression   | 139 | 23 | \meaningless                 |
| 137 | 56 | \iflastnamedcs     | 139 | 24 | \meaningasis                 |
| 137 | 57 | \ifmathparameter   | 139 | 25 | \meaningful                  |
| 137 | 58 | \ifmathstyle       | 139 | 26 | \meaningles                  |
| 137 | 59 | \ifarguments       | 139 | 27 | \tocharacter                 |
| 137 | 60 | \ifparameters      | 139 | 28 | \luaescapestring             |
| 137 | 61 | \ifparameter       | 139 | 29 | \fontname                    |
| 137 | 62 | \ifhastok          | 139 | 30 | \fontspecifiedname           |
| 137 | 63 | \ifhastoks         | 139 | 31 | \jobname                     |
| 137 | 64 | \ifhasxtoks        | 139 | 32 | \formatname                  |
| 137 | 65 | \ifhaschar         | 139 | 33 | \luatexbanner                |
| 137 | 66 | \ifinsert          | 139 | 34 | \fontidentifier              |
| 137 | 67 | \ifinalignment     | 140 | 0  | \the                         |
| 137 | 68 | \ifcramped         | 140 | 1  | \thewithoutunit              |
| 137 | 69 | \iflist            | 140 | 2  | \detokenize                  |
| 138 | 0  | \csname            | 140 | 3  | \expandeddetokenize          |
| 138 | 1  | \lastnamedcs       | 140 | 4  | \protecteddetokenize         |
| 138 | 2  | \begincsname       | 140 | 5  | \protectedexpandeddetokenize |
| 138 | 3  | \futurecsname      | 140 | 6  | \notexpanded                 |
| 139 | 0  | \number            | 140 | 6  | \unexpanded                  |
| 139 | 1  | \tointeger         | 141 | 0  | \currentmarks                |
| 139 | 2  | \tohexadecimal     | 141 | 1  | \topmarks                    |
| 139 | 3  | \toscaled          | 141 | 2  | \firstmarks                  |
| 139 | 4  | \tosparsescaled    | 141 | 3  | \botmarks                    |
| 139 | 5  | \todimension       | 141 | 4  | \splitfirstmarks             |
| 139 | 6  | \tosparsedimension | 141 | 5  | \splitbotmarks               |
| 139 | 7  | \tolimitedfloat    | 141 | 6  | \topmark                     |
| 139 | 8  | \tomathstyle       | 141 | 7  | \firstmark                   |
| 139 | 9  | \directlua         | 141 | 8  | \botmark                     |
| 139 | 10 | \luafunction       | 141 | 9  | \splitfirstmark              |
| 139 | 11 | \luabytecode       | 141 | 10 | \splitbotmark                |
| 139 | 12 | \expanded          |     |    |                              |

This is a curious one: it returns the number of steps that a hash lookup took:

```
function token.locatemacro ( <t:string> name )
    return <t:integer> - steps
end
```

We used this helper when deciding on a reasonable hash size. Of the many primitives there are a few that need more than one lookup step:

| steps | total | macros   |
|-------|-------|--|
| 1     | 1198  | ...  |
| 2     | 16    | boxshrink dsplit dump everytab fontcharic fontmathcontrol glet glueshrink if<br>lower number pagestretch scaledfontemwidth scaledfontexheight tabskip vfil |
| 3     | 3     | cr etoksapp gluestretch  |

libraries



## 17 Libraries

### 17.1 Introduction

The engines has quite some libraries built in of which some are discussed in dedicated chapters. Not all libraries will be detailed here, for instance, so called optional libraries depend on system libraries and usage is wrapped in modules because we delegate as much as possible to Lua.

### 17.2 Third party

There is not much to tell here other than it depends on the Lua symbols being visible and the Lua version matching. We don't use this in ConT<sub>E</sub>Xt and have a different mechanism instead: optional libraries.

### 17.3 Core

The core libraries are those that interface with T<sub>E</sub>X and MetaPost, these are discussed in dedicated chapters:

| chapter          | library          |
|------------------|------------------|
| Lua              | lua luac         |
| T <sub>E</sub> X | status tex texio |
| MetaPost         | mp               |
| Nodes            | node             |
| Tokens           | token            |
| Callbacks        | callback         |
| Fonts            | font             |
| Languages        | language         |
| Libraries        | library          |

Some, like node, token and tex provide a lot of functions but most are used in more higher level ConT<sub>E</sub>Xt specific functions and interfaces. This means that in the code you will more often font nodes and tokens being used as well as functions that the macro package adds to the various built-in libraries.

### 17.4 Auxiliary

#### 17.4.1 Extensions

These are the libraries that are needed to implement various subsystems, like for instance the backend and image inclusion. Although much can be done in pure Lua for performance reasons helpers make sense. However, we try to minimize this, which means that for instance the zip library provides what we need for (de)compressing for instance pdf streams but that unzipping files is done with Lua code wrapped around the core zip routines. The same is true for png inclusion: all that was done in pure Lua but a few critical helpers were translated to C.

Some libraries extend existing ones, like for instance file, io and os and string.

## 17.4.2 Extra file helpers

The original `lfs` module has been adapted a bit to our needs but for practical reasons we kept the namespace. In LuaMetaTeX we operate in utf8 so for MS Windows system interfaces we convert from and to Unicode16.

The attributes checker returns a table with details.

```
function lfs.attributes ( <t:string> name )
    return <t:table> -- details
end
```

The table has the following fields:

| field        | type    | meaning                   |
|--------------|---------|---------------------------|
| mode         | string  | file directory link other |
| size         | integer | bytes                     |
| modification | integer | time                      |
| access       | integer | time                      |
| change       | integer | time                      |
| permissions  | string  | rw-rw-rwx                 |
| nlink        | integer | number of links           |

If you're not interested in details, then the next calls are more efficient:

```
function lfs.isdir          ( <t:string> name ) return <t:boolean> end
function lfs.isfile        ( <t:string> name ) return <t:boolean> end
function lfs.iswriteabledir ( <t:string> name ) return <t:boolean> end
function lfs.iswriteablefile ( <t:string> name ) return <t:boolean> end
function lfs.isreadabledir  ( <t:string> name ) return <t:boolean> end
function lfs.isreadablefile ( <t:string> name ) return <t:boolean> end
```

The current (working) directory is fetch with:

```
function lfs.currentdir ( )
    return <t:string> -- directory
end
```

These three return true is the action was a success:

```
function lfs.chdir ( <t:string> name ) return <t:boolean> end
function lfs.mkdir ( <t:string> name ) return <t:boolean> end
function lfs.rmdir ( <t:string> name ) return <t:boolean> end
```

Here the second and third argument are optional:

```
function lfs.touch (
    <t:string> name,
    <t:integer> accesstime,
    <t:integer> modificationtime
)
    return <t:boolean> -- success
```

**end**

The `dir` function is a traverser which in addition to the name returns some more properties. Keep in mind that the traverser loops over a directory and that it doesn't run well when used nested. This is a side effect of the operating system. It is also the reason why we return some properties because querying them via attributes would interfere badly. The directory iterator has two variants:

```
for
    <t:string> name,
    <t:string> mode
in lfs.dir (
    <t:string> name
)
    -- actions
end
```

This one provides more details:

```
for
    <t:string> name,
    <t:string> mode,
    <t:integer> size,
    <t:integer> mtime
in lfs.dir (
    <t:string> name,
    <t:true>
)
    -- actions
end
```

Here the boolean indicates if we want a symlink (true) or hard link (false).

```
function lfs.link (
    <t:string> source,
    <t:string> target,
    <t:boolean> symlink
)
    return <t:boolean> -- success
end
```

The next one is sort of redundant but explicit:

```
function lfs.symlink (
    <t:string> source,
    <t:string> target,
)
    return <t:boolean> -- success
end
```

Helpers like these are a bit operating system and user permission dependent:

```
function lfs.setexecutable ( <t:string> name )
```

```

    return <t:boolean> -- success
end

function lfs.symlinktarget ( <t:string> name )
    return <t:string> -- target
end

```

### 17.4.3 Reading from a file

Because we load fonts in Lua and because these are binary files we have some helpers that can read integers of various kind and some more. Originally we did this in pure Lua, which actually didn't perform that bad but this is of course more efficient.

We have readers for signed and unsigned, little and big endian. All return a (64 bit) Lua integer.

```

function fio.readcardinal1 ( <t:file> handle ) return <t:integer> end
function fio.readcardinal2 ( <t:file> handle ) return <t:integer> end
function fio.readcardinal3 ( <t:file> handle ) return <t:integer> end
function fio.readcardinal4 ( <t:file> handle ) return <t:integer> end

function fio.readcardinal1le ( <t:file> handle ) return <t:integer> end
function fio.readcardinal2le ( <t:file> handle ) return <t:integer> end
function fio.readcardinal3le ( <t:file> handle ) return <t:integer> end
function fio.readcardinal4le ( <t:file> handle ) return <t:integer> end

function fio.readinteger1 ( <t:file> handle ) return <t:integer> end
function fio.readinteger2 ( <t:file> handle ) return <t:integer> end
function fio.readinteger3 ( <t:file> handle ) return <t:integer> end
function fio.readinteger4 ( <t:file> handle ) return <t:integer> end

function fio.readinteger1le ( <t:file> handle ) return <t:integer> end
function fio.readinteger2le ( <t:file> handle ) return <t:integer> end
function fio.readinteger3le ( <t:file> handle ) return <t:integer> end
function fio.readinteger4le ( <t:file> handle ) return <t:integer> end

```

These float readers are rather specific for fonts:

```

function fio.readfixed2 ( <t:file> handle ) return <t:number> end
function fio.readfixed4 ( <t:file> handle ) return <t:number> end
function fio.read2dot14 ( <t:file> handle ) return <t:number> end

```

Of these two the first reads a line and the second a string the C way, so ending with a newline and null character:

```

function fio.readcline ( <t:file> handle ) return <t:string> end
function fio.readcstring ( <t:file> handle ) return <t:string> end

```

The next set of readers reads multiple integers in one call:

```

function fio.readbytes (
    <t:file> handle
)

```

```

    return <t:integer> -- one or more
end

```

```

function fio.readintegertable (
    <t:file>    handle,
    <t:integer> size,
    <t:integer> bytes
)
    return <t:table>
end

```

```

function fio.readcardinaltable (
    <t:file>    handle,
    <t:integer> size,
    <t:integer> bytes
)
    return <t:table>
end

```

```

function fio.readbytetable (
    <t:file> handle
)
    return <t:table>
end

```

In case we need a random access the following have to be used:

```

function fio.setposition ( <t:file> handle, <t:integer> ) return <t:integer> end
function fio.getposition ( <t:file> handle                ) return <t:integer> end
function fio.skipposition ( <t:file> handle, <t:integer> ) return <t:integer> end

```

The library also provide a few writers:

```

function fio.writecardinal1 ( <t:file> handle, <t:integer> value ) end
function fio.writecardinal2 ( <t:file> handle, <t:integer> value ) end
function fio.writecardinal3 ( <t:file> handle, <t:integer> value ) end
function fio.writecardinal4 ( <t:file> handle, <t:integer> value ) end

function fio.writecardinal1le ( <t:file> handle, <t:integer> value ) end
function fio.writecardinal2le ( <t:file> handle, <t:integer> value ) end
function fio.writecardinal3le ( <t:file> handle, <t:integer> value ) end
function fio.writecardinal4le ( <t:file> handle, <t:integer> value ) end

```

#### 17.4.4 Reading from a string

These readers take a string and position. We could have used a userdata approach but it saves little. (Nowadays we can more easily store the position with the userdata so maybe some day ...).

```

function sio.readcardinal1 ( <t:string> s, <t:integer> p ) return <t:integer> end
function sio.readcardinal2 ( <t:string> s, <t:integer> p ) return <t:integer> end
function sio.readcardinal3 ( <t:string> s, <t:integer> p ) return <t:integer> end
function sio.readcardinal4 ( <t:string> s, <t:integer> p ) return <t:integer> end

```

```

function sio.readcardinal1le ( <t:string> s, <t:integer> p ) return <t:integer> end
function sio.readcardinal2le ( <t:string> s, <t:integer> p ) return <t:integer> end
function sio.readcardinal3le ( <t:string> s, <t:integer> p ) return <t:integer> end
function sio.readcardinal4le ( <t:string> s, <t:integer> p ) return <t:integer> end

function sio.readinteger1 ( <t:string> s, <t:integer> p ) return <t:integer> end
function sio.readinteger2 ( <t:string> s, <t:integer> p ) return <t:integer> end
function sio.readinteger3 ( <t:string> s, <t:integer> p ) return <t:integer> end
function sio.readinteger4 ( <t:string> s, <t:integer> p ) return <t:integer> end

function sio.readinteger1le ( <t:string> s, <t:integer> p ) return <t:integer> end
function sio.readinteger2le ( <t:string> s, <t:integer> p ) return <t:integer> end
function sio.readinteger3le ( <t:string> s, <t:integer> p ) return <t:integer> end
function sio.readinteger4le ( <t:string> s, <t:integer> p ) return <t:integer> end

```

Here are the (handy for fonts) float readers:

```

function sio.readfixed2 ( <t:string> s, <t:integer> p ) return <t:number> end
function sio.readfixed4 ( <t:string> s, <t:integer> p ) return <t:number> end
function sio.read2dot14 ( <t:string> s, <t:integer> p ) return <t:number> end

```

A C line (terminated by a newline) and string (terminated by null) are read by:

```

function sio.readcline ( <t:string> s, <t:integer> p ) return <t:string> end
function sio.readcstring ( <t:string> s, <t:integer> p ) return <t:string> end

```

```

function sio.readbytes (
    <t:string> str,
    <t:integer> pos
)
    return <t:integer> -- one or more
end

```

```

function sio.readintegertable (
    <t:string> str,
    <t:integer> pos,
    <t:integer> size,
    <t:integer> bytes
)
    return <t:table>
end

```

```

function sio.readcardinaltable (
    <t:string> str,
    <t:integer> pos,
    <t:integer> size,
    <t:integer> bytes
)
    return <t:table>
end

```

```

function sio.readbytetable (

```

```

    <t:string> str,
    <t:integer> pos
)
    return <t:table>
end

```

Here are a few straightforward converters:

```

function sio.tocardinal1 ( <t:string> ) return <t:integer> end
function sio.tocardinal2 ( <t:string> ) return <t:integer> end
function sio.tocardinal3 ( <t:string> ) return <t:integer> end
function sio.tocardinal4 ( <t:string> ) return <t:integer> end

function sio.tocardinal1le ( <t:string> ) return <t:integer> end
function sio.tocardinal2le ( <t:string> ) return <t:integer> end
function sio.tocardinal3le ( <t:string> ) return <t:integer> end
function sio.tocardinal4le ( <t:string> ) return <t:integer> end

```

### 17.4.5 Extra file helpers

This function gobble characters upto a newline. When characters are gobbled. `true` is returned when we end up at a newline or when something is gobbled before the file ends, other wise we get `false`. A `nil` return value indicates a bad handle.

```

function io.gobble( <t:file> )
    return <t:boolean> | <t:nil>
end

```

Function like type `io.open` `io.popen` are patched to support files on MS Windows that use wide Unicode.

### 17.4.6 Extra operating system helpers

The `os` library has a few extra functions and variables so for complete overview you need to look in the Lua manual.

We can sleep for the given number of seconds. When the optional `units` arguments is (for instance) 1000 we assume milliseconds.

```

function os.sleep (
    <t:integer> seconds,
    <t:integer> units
)
    -- no return values
end

```

The `os.uname` function returns a table with specific operating system information acquired at runtime. The fields in the returned table are: `machine`, `nodename`, `release`, `sysname`, `version`.

```

function os.uname ( )
    return <t:table>
end

```

The `os.gettimeofday` function returns the current ‘Unix time’, but as a float. Keep in mind that there might be platforms where this function is not available.

```
function os.gettimeofday ( )
    return <t:number>
end
```

When we execute a command the return code is returned. Interpretation is up to the caller.

```
function os.execute ( <t:string> )
    return <t:integer> -- return code
end
```

This one enable interpreting ansi escape sequences in the console. It is only implemented for MS Windows. In `ConTExT` you can run with `--ansi`.

```
function os.enableansi ( )
    return <t:boolean>
end
```

This one only returns something useful for MS Windows. One can of course just set your the system for utf8. It’s just a reporter meant for debugging issues.

```
function os.getcodepage ( )
    return
        <t:integer> oemcodepage,
        <t:integer> applicationcodepage
end
```

The `os.setenv` function sets a variable in the environment. Passing `nil` instead of a value string will remove the variable.

```
function os.setenv (
    <t:string> key,
    <t:string> value
)
    -- no return values
end
```

The possible values of `os.type` are: `unix`, `windows`.

```
local currenttype = os.type
```

The `os.name` string gives a more precise indication of the operating system. The possible values are: `bsd`, `freebsd`, `generic`, `gnu`, `linux`, `macosx`, `windows`.

```
local currentname = os.name
```

On MS Windows the original `os.rename`, `os.remove` and `os.getenv` functions are replaced by variants that interface to and convert from Unicode16 to utf8.

### 17.4.7 Extra string helpers

The `string` library has gotten a couple of extra functions too, some of which are iterators. There are some Unicode related helpers too. When we started Lua had no utf8 function, now it has a few, but

we keep using our own, if only because they were there before. We also add plenty extra functions in the string name space at the Lua end.

This first function runs over a string and picks up single characters:

```
for <t:string> c in string.characters ( <t:string> s ) do
    -- some action
end

\startluacode
for c in string.characters("τϵχ") do
    context("[%02X]",string.byte(c))
end
\stopluacode
```

gives: [CF][84][CE][B5][CF][87].

```
for <t:string> l, <t:string> r in string.characterpairs ( <t:string> s ) do
    -- some action
end

\startluacode
for l, r in string.characterpairs("τϵχ") do
    context("[%02X %02X]",string.byte(l),string.byte(r))
end
\stopluacode
```

gives: [CF 84][CE B5][CF 87].

```
for <t:string> c in string.utfcharacters( <t:string> s ) do
    -- some action
end

\startluacode
for c in string.utfcharacters("τϵχ") do
    context("[%s]",c)
end
\stopluacode
```

gives: [τ][ε][χ].

Instead of getting strings back we can also get integers.

```
for <t:integer> c in string.bytes ( <t:string> s ) do
    -- some action
end

\startluacode
for b in string.bytes("τϵχ") do
    context("[%02X]",b)
end
\stopluacode
```

gives: [CF][84][CE][B5][CF][87].

```

for <t:integer> l, <t:integer> r in string.bytepairs ( <t:string> s ) do
    -- some action
end

```

```

\startluacode
for l, r in string.bytepairs("τϵχ") do
    context("[%02X %02X]",l,r)
end
\stopluacode

```

gives: [CF 84][CE B5][CF 87].

```

for <t:integer> u in string.utfvalues( <t:string> s ) do
    -- some action
end

```

```

\startluacode
for c in string.utfvalues("τϵχ") do
    context("[%U]",c)
end
\stopluacode

```

gives: [U+003C4][U+003B5][U+003C7].

The bytetable function splits a string in bytes.

```

function string.bytetable ( <s:string> s ) do
    return <t:table> -- with bytes
end

```

Here is a line splitter:

```

function string.linetable ( <s:string> s ) do
    return <t:table> -- with lines
end

```

This one converts an integer (code point) into an utf string:

```

function string.utfcharacter ( <t:string> s )
    return <t:string>
end

```

We also have a variant that takes a table. The table can have integers, strings, and subtables.

```

function string.utfcharacter ( <t:table> s )
    return <t:string>
end

```

This an utf8 variant of string.byte and it returns the code points of the split on the stack.

```

function string.utfvalue ( <t:string> s )
    return <t:integer> -- zero or more
end

```

Instead of a list on the stack you can get a table:

```
function string.utfvaluetable ( <t:string> s )
    return <t:table> -- indexed
end
```

The name says it all:

```
function string.utflength ( <tr:string> s )
    return <t:integer>
end
```

Here we split a string in characters that are collected in an indexed table:

```
function string.utfcharactertable ( <t:string> s )
    return <t:table> -- indexed
end
```

In ConTeXt we mostly use `string.formatters` which is often more efficient than `string.format` and also has additional formatting options, one being for instance `N` which is like `f` but strips trailing zero and returns efficient zeros and ones. Here is a similar low level formatter:

```
function string.f6 ( <t:number> n )
    return <t:string>
end

function string.f6 ( <t:number> n, <t:string> f )
    return <t:string>
end
```

In the first case it returns a string with at most 6 digits while the second one uses given format but tail strips the result.

```
function string.tounicode16 ( <t:integer> code ) return <t:string> end

function string.toutf8 ( <t:table> codes ) return <t:string> end
----- string.toutf16 ( <t:table> codes ) return <t:string> end
function string.toutf32 ( <t:table> codes ) return <t:string> end
```

The next one has quite some variation in calling:

```
function string.utf16toutf8 ( <t:string> str, <t:true> )
    return <t:string> -- big endian
end

function string.utf16toutf8 ( <t:string> str, <t:false> )
    return <t:string> -- little endian
end

function string.utf16toutf8 ( <t:string> str, <t:nil>, <t:true> )
    return <t:string> -- check bom, default to big endian
end

function string.utf16toutf8 ( <t:string> str, <t:nil>, <t:false> )
```

```

    return <t:string> end -- check bom, default to little endian
end

function string.utf16toutf8 ( <t:string> str, <t:nil>, <t:nil> )
    return <t:string> end -- check bom, default to little endian
end

```

The next packer is used for creating bitmaps:

```

function string.packrowscolumns ( <t:table> data )
    return <t:string>
end

```

For example:

```

\startluacode
local t = {
    { 65, 66, 67 },
    { 68, 69, 70 },
}
context(string.packrowscolumns(t))
\stopluacode

```

gives: ABCDEF

While:

```

\startluacode
local t = {
    { { 114, 103, 98 }, { 114, 103, 98 } },
    { { 114, 103, 98 }, { 114, 103, 98 } },
}
context(string.packrowscolumns(t))
\stopluacode

```

gives: rgrgrgrgrgrgr

A string with hexadecimals can be converted with the following. Spaces are ignored. We use this for instance in the MetaPost potrace interface to permits nice input.

```

function string.hextocharacters ( <t:string> data )
    return <t:string>
end

```

So:

```

\startluacode
local t = [[
    414243 44 4546 47
    414243 44 4546 47
]]
context(string.hextocharacters(t))

```

`\stopluacode`

gives: ABCDEFGABCDEFG

These take strings and return integers:

```
function string.octtointeger ( <t:string> octstr ) return <t:integer> end
function string.dectointeger ( <t:string> decstr ) return <t:integer> end
function string.hextointeger ( <t:string> hexstr ) return <t:integer> end
function string.chrtointeger ( <t:string> chrstr ) return <t:integer> end
```

### 17.4.8 Extra table helpers

This returns the keys of the given table:

```
function table.getkeys ( < t:table> )
    return <t:table>
end
```

### 17.4.9 Byte encoding and decoding

We use some helpers from pplib.

```
function basexx.encode16 ( <t:string> str, <t:boolean> newline )
    return <t:string>
end
function basexx.encode64 ( <t:string> str, <t:boolean> newline )
    return <t:string>
end
function basexx.encode85 ( <t:string> str, <t:boolean> newline )
    return <t:string>
end

function basexx.decode16 ( <t:string> str ) return <t:string> end
function basexx.decode64 ( <t:string> str ) return <t:string> end
function basexx.decode85 ( <t:string> str ) return <t:string> end

function basexx.encodeRL ( <t:string> str ) return <t:string> end
function basexx.decodeRL ( <t:string> str ) return <t:string> end

function basexx.encodeLZW ( <t:string> str ) return <t:string> end
function basexx.decodeLZW ( <t:string> str ) return <t:string> end
```

The last two functions accept an optional bitset with coder flags that we leave for the user to ponder about. The newline directive in the first three is optional.

### 17.4.10 png decoding

These function started out as pure Lua functions (extrapolated from the descriptions in the standard) but eventually became library helpers. It is worth noticing that pdf supports jpeg directly so there we

can just use Lua to interpret the file and pass relevant data. Support for png is actually just support for png compression, so there we need to do more work and filter the content:

```
function decode.applyfilter (
    <t:string> data,
    <t:integer> nx,
    <t:integer> ny,
    <t:integer> slice
)
    return <t:string>
end
```

We also need to split off the mask as ie becomes a separate object:

```
function decode.splitmask (
    <t:string> data,
    <t:integer> nx,
    <t:integer> ny,
    <t:integer> bpp,
    <t:integer> bytes
)
    return
        <t:string>, -- bitmap
        <t:string>  -- mask
end
```

If present we have to deinterlace:

```
function decode.interlace (
    <t:string> data,
    <t:integer> nx,
    <t:integer> ny,
    <t:integer> slice,
    <t:integer> pass
)
    return <t:string>
end
```

And maybe expand compressed:

```
function decode.expand (
    <t:string> data,
    <t:integer> nx,
    <t:integer> ny,
    <t:integer> parts,
    <t:integer> xline,
    <t:integer> factor
)
    return <t:string>
end
```

These are just helpers that permit integration in the ConT<sub>E</sub>Xt graphic ecosystem (including MetaPost):

```
function decode.tocmyk ( <t:string data )
    return <t:string>
end
```

For usage see the ConT<sub>E</sub>Xt sources.

```
function decode.tomask (
    <t:string> content,
    <t:string> mapping,
    <t:integer> xsize,
    <t:integer> ysize,
    <t:integer> colordepth
)
    return <t:string>
end
```

There are two variants:

```
function decode.makemask (
    <t:string> content,
    <t:integer> mapping
)
    return <t:string>
end
```

```
function decode.makemask (
    <t:string> content,
    <t:table> mapping
)
    return <t:string>
end
```

### 17.4.11 MD5 hashing

In the meantime we use some helpers from pplib because we have that anyway. These are useful when we need a reasonable unique hash of limited length:

```
function md5.sum ( <t:string> ) return <t:string> end
function md5.hex ( <t:string> ) return <t:string> end
function md5.HEX ( <t:string> ) return <t:string> end
```

Using a hexadecimal representation of the 16 byte calculated checksum is less sensitive for escaping. This:

```
\startluacode
context.type(md5.HEX("normally this is unique enough"))
\stopluacode
```

gives: 3C1F10E596B1D1972CF5D1078796C97D.

### 17.4.12 SHA2 hashing

Because pplib comes with some SHA2 support we can borrow its helpers instead of the Lua code we used before (which was anyway fun to write).

```
function sha2.digest256 ( <t:string> data ) return <t:string> end
function sha2.digest384 ( <t:string> data ) return <t:string> end
function sha2.digest512 ( <t:string> data ) return <t:string> end
function sha2.sum256     ( <t:string> data ) return <t:string> end
function sha2.sum384     ( <t:string> data ) return <t:string> end
function sha2.sum512     ( <t:string> data ) return <t:string> end
function sha2.hex256     ( <t:string> data ) return <t:string> end
function sha2.hex384     ( <t:string> data ) return <t:string> end
function sha2.hex512     ( <t:string> data ) return <t:string> end
function sha2.HEX256     ( <t:string> data ) return <t:string> end
function sha2.HEX384     ( <t:string> data ) return <t:string> end
function sha2.HEX512     ( <t:string> data ) return <t:string> end
```

The number refers to bytes, so with 256 we get a 32 byte hash that we show in hexadecimal because that is less sensitive for escaping:

```
\startluacode
context.type(sha2.HEX256("normally this is unique enough"))
\stopluacode
```

gives: D1F1E826197E80BB3860BA279C2D46652C37D4D56B5B7CFD7881450FCF0161F4.

### 17.4.13 AES encryption

In the next encryption functions the key should be 16, 24 or 32 bytes long.

```
function aes.encode (
    <t:string> data,
    <t:string> key
)
    return <t:string>
end

function aes.decode (
    <t:string> data,
    <t:string> key
)
    return <t:string>
end
```

This returns a string. The default length is 16; the optional length is limited to 32.

```
function aes.random ( <t:integer> length )
    return <t:string>
end
```

Here is an example:

```

\startluacode
context.type ( basexx.encode16 ( aes.encode (
    "normally this is unique enough",
    "The key of live!"
) ) )
\stopluacode

```

This gives: 6A19333F6D2D25B4FF47C5B5631D825696454361601673C1ADFFE7161C7F00C3, where we hexed the result because it is unlikely to be valid utf8.

#### 17.4.14 ZIP (de)compression

We provide the minimum needed to support compression in the backend but even this limited set makes it possible to implement a zip file compression utility which is indeed what we do in ConT<sub>E</sub>Xt. We use minizip as codebase, without the zip utility code. The meaning and application of the various arguments can be found (and are better explained) on the internet.

```

function xzip.compress (
    <t:string> data,
    <t:integer> compresslevel,
    <t:integer> method,
    <t:integer> window,
    <t:integer> memory,
    <t:integer> strategy
)
    return <t:string>
end

function xzip.compresssize (
    <t:string> data,
    <t:integer> buffersize,
    <t:integer> compresslevel,
    <t:integer> window
)
    return <t:string>
end

function xzip.decompress (
    <t:string> data,
    <t:integer> window
)
    return <t:string>
end

function xzip.decompresssize (
    <t:string> data,
    <t:integer> targetsizes,
    <t:integer> window
)
    return <t:string>
end

```

```

function xzip.adler32 (
    <t:string> buffer,
    <t:integer> checksum
)
    return <t:integer>
end

function xzip.crc32 (
    <t:string> buffer,
    <t:integer> checksum
)
    return <t:integer>
end

```

### 17.4.15 Potrace

The excellent potrace manual explains everything about this library therefore here we just show the interface. Possible fields in specification are: bytes, height, negate, nx, ny, swap, value, width

```

function potrace.new ( <t:table> specification )
    return <t:userdata> -- instance
end

function potrace.free ( <t:userdata> instance)
    -- no return values
end

```

The process is controlled by the specification: negate, optimize, policy, size, threshold, tolerance, value, where permitted policy values are black, left, majority, minority, random, right, white.

```

function potrace.process ( <t:userdata> instance, <t:table> specification )
    return <t:boolean> -- success
end

```

Results are collected in a table that we can feed into MetaPost, The table has subtables per traced shape and these contain indexed tables with two (pair) or six (curve) entries. There is a boolean sign field and an integer index field. In the next function only the first argument is mandate.

```

function potrace.totable (
    <t:userdata> instance,
    <t:boolean> debug,
    <t:integer> first,
    <t:integer> last
)
    return <t:table>
end

```

### 17.4.16 Sparse hashes

The sparse library is just there because we use similar code to store all these character related codes that way (`\lccode`) and such). The entries can be 1 (0xFF), 2 (0xFFFF) or 4 (0xFFFFFFFF) bytes wide. When 0 is used as width then nibbles (0xF) are assumed.

```
function sparse.new (
  <t:integer> bytes,
  <t:integer> default
)
  return <t:userdata>
end
```

You set a value by index. Optionally there can be the "global" keyword before the second argument.

```
function sparse.set (
  <t:userdata> instance,
  <t:integer> index,
  <t:integer> value
)
  return <t:integer>
end
```

We get back integers as that is what we store:

```
function sparse.get ( <t:userdata> instance ) return <t:integer> end
function sparse.min ( <t:userdata> instance ) return <t:integer> end
function sparse.max ( <t:userdata> instance ) return <t:integer> end
```

The range is fetched with:

```
function sparse.range ( <t:userdata> instance )
  return
    <t:integer>, -- min
    <t:integer>  -- max
end
```

We can iterate over the hash:

```
for
  <t:integer> index,
  <t:integer> value
in sparse.traverse (
  <t:userdata> instance
) do
  -- actions
end
```

This is a somewhat strange one but it permits packing all values in a string. It's another way to create bitmaps.

```
function sparse.concat (
  <t:userdata> instance
```

```

    <t:integer> min,
    <t:integer> max,
    <t:integer> how -- 0=byte, 1=lsb 2=msb
)
    return <t:string>
end

```

Setting values obeys grouping in  $\text{T}_{\text{E}}\text{X}$ , but we can restore any time:

```

function sparse.restore ( <t:userdata> instance )
    -- nothing to return
end

```

We can also wipe all values:

```

function sparse.wipe (<t:userdata> instance )
    -- nothing to return
end

```

### 17.4.17 Posits

We implement posits as userdata . We use the library from the posit team, although it is not complete so we might roll out our own variant (as we need less anyway). The advance of userdata is that we can use the binary and relation operators.

Here are the housekeeping functions. Some are more tolerant with respect to arguments, take the allocator:

```

function posit.new ( ) return <t:posit> end
function posit.new ( <t:string> s ) return <t:posit> end
function posit.new ( <t:number> n ) return <t:posit> end

```

When a posit is expected a number or string is also accepted which is then converted to a posit.

```

function posit.copy      ( <t:posit> p ) return <t:posit> end
function posit.tostring  ( <t:posit> p ) return <t:string> end
function posit.tonumber  ( <t:posit> p ) return <t:number> end
function posit.integer   ( <t:posit> p ) return <t:integer> end
function posit.rounded   ( <t:posit> p ) return <t:integer> end
function posit.toposit   ( <t:number> n ) return <t:posit> end
function posit.fromposit ( <t:posit> p ) return <t:number> end

```

```

function posit.NaN ( <t:posit> p ) return <t:boolean> end
function posit.NaR ( <t:posit> p ) return <t:boolean> end

```

Here are the logical operators:

```

function posit.bor ( <t:posit> p1, <t:posit> p2 ) return <t:posit> end
function posit.bxor ( <t:posit> p1, <t:posit> p2 ) return <t:posit> end
function posit.band ( <t:posit> p1, <t:posit> p2 ) return <t:posit> end

```

Ans shifters:

```
function posit.shift ( <t:posit> p1, <t:integer> n ) return <t:posit> end
function posit.rotate ( <t:posit> p, <t:integer> n ) return <t:posit> end
```

There is a limited repertoire of math functions (basically what we needed for MetaPost):

```
function posit.abs ( <t:posit> p ) return <t:posit> end
function posit.conj ( <t:posit> p ) return <t:posit> end
function posit.acos ( <t:posit> p ) return <t:posit> end
function posit.asin ( <t:posit> p ) return <t:posit> end
function posit.atan ( <t:posit> p ) return <t:posit> end
function posit.ceil ( <t:posit> p ) return <t:posit> end
function posit.cos ( <t:posit> p ) return <t:posit> end
function posit.exp ( <t:posit> p ) return <t:posit> end
function posit.exp2 ( <t:posit> p ) return <t:posit> end
function posit.floor ( <t:posit> p ) return <t:posit> end
function posit.log ( <t:posit> p ) return <t:posit> end
function posit.log10 ( <t:posit> p ) return <t:posit> end
function posit.log1p ( <t:posit> p ) return <t:posit> end
function posit.log2 ( <t:posit> p ) return <t:posit> end
function posit.logb ( <t:posit> p ) return <t:posit> end
function posit.round ( <t:posit> p ) return <t:posit> end
function posit.sin ( <t:posit> p ) return <t:posit> end
function posit.sqrt ( <t:posit> p ) return <t:posit> end
function posit.tan ( <t:posit> p ) return <t:posit> end
```

```
function posit.modf ( <t:posit> p )
  return
    <t:posit>,
    <t:posit>
end
```

```
function posit.min ( <t:posit> p1, <t:posit> p2 ) return <t:posit> end
function posit.max ( <t:posit> p1, <t:posit> p2 ) return <t:posit> end
function posit.pow ( <t:posit> p1, <t:posit> p2 ) return <t:posit> end
```

### 17.4.18 Complex numbers

```
function xcomplex.new ( )
  return <t:complex>
end

function xcomplex.new (
  <t:number> re,
  <t:number> im
)
  return <t:complex>
end

function xcomplex.tostring ( <t:complex> z )
  return <t:string>
end
```

```

function xcomplex.topair ( <t:complex> z )
  return
    <t:number>, -- re
    <t:number>  -- im
end

```

There is a bunch of functions that take a complex number:

```

function xcomplex.abs    ( <t:complex> z ) return <t:complex> end
function xcomplex.arg    ( <t:complex> z ) return <t:complex> end
function xcomplex.imag   ( <t:complex> z ) return <t:complex> end
function xcomplex.real   ( <t:complex> z ) return <t:complex> end
function xcomplex.onj    ( <t:complex> z ) return <t:complex> end
function xcomplex.proj   ( <t:complex> z ) return <t:complex> end
function xcomplex.exp    ( <t:complex> z ) return <t:complex> end
function xcomplex.log    ( <t:complex> z ) return <t:complex> end
function xcomplex.sqrt   ( <t:complex> z ) return <t:complex> end
function xcomplex.sin    ( <t:complex> z ) return <t:complex> end
function xcomplex.cos    ( <t:complex> z ) return <t:complex> end
function xcomplex.tan    ( <t:complex> z ) return <t:complex> end
function xcomplex.asin   ( <t:complex> z ) return <t:complex> end
function xcomplex.acos   ( <t:complex> z ) return <t:complex> end
function xcomplex.atan   ( <t:complex> z ) return <t:complex> end
function xcomplex.sinh   ( <t:complex> z ) return <t:complex> end
function xcomplex.cosh   ( <t:complex> z ) return <t:complex> end
function xcomplex.tanh   ( <t:complex> z ) return <t:complex> end
function xcomplex.asinh  ( <t:complex> z ) return <t:complex> end
function xcomplex.acosh  ( <t:complex> z ) return <t:complex> end
function xcomplex.atanh  ( <t:complex> z ) return <t:complex> end

function xcomplex.pow    ( <t:complex> z1, <t:complex> z2 ) return <t:complex> end

```

We added the cerf functions but none can wonder if we should carry that burden around (instead of just assuming a library to be used).

The complex error function  $\text{erf}(z)$ :

```

function cerf.erf ( <t:complex> z )
  return <t:complex>
end

```

The complex complementary error function  $\text{erfc}(z) = 1 - \text{erf}(z)$ :

```

function cerf.erfc ( <t:complex> z )
  return <t:complex>
end

```

The underflow-compensating function  $\text{erfcx}(z) = \exp(z^2) \text{erfc}(z)$ :

```

function cerf.erfcx ( <t:complex> z )
  return <t:complex>
end

```

The imaginary error function  $\operatorname{erfi}(z) = -i \operatorname{erf}(iz)$ :

```
function cerf.erfi ( <t:complex> z )
  return <t:complex>
end
```

Dawson's integral  $D(z) = \sqrt{\pi}/2 * \exp(-z^2) * \operatorname{erfi}(z)$ :

```
function cerf.dawson ( <t:complex> z )
  return <t:complex>
end
```

The convolution of a Gaussian and a Lorentzian:

```
function cerf.voigt (
  <t:number> n1,
  <t:number> n2,
  <t:number> n3
)
  return <t:number>
end
```

The half width at half maximum of the Voigt profile:

```
function cerf.voigt_hwhm (
  <t:number> n1,
  <t:number> n2
)
  return <t:number>
end
```

### 17.4.19 Decimal numbers

Because in MetaPost we support the decimal number system, we also provide this at the T<sub>E</sub>X end Apart from the usual support for operators there are some functions available.

```
function xdecimal.new ( )          return <t:decimal> end
function xdecimal.new ( <t:number> n ) return <t:decimal> end
function xdecimal.new ( <t:string> s ) return <t:decimal> end

function xdecimal.copy      ( <t:decimal> a ) return <t:decimal> end
function xdecimal.tostring ( <t:decimal> a ) return <t:string>  end
function xdecimal.tonumber ( <t:decimal> a ) return <t:number>  end

function xdecimal.setprecision ( <t:integer> digits )
  --nothing to return
end

function xdecimal.getprecision ( )
  return <t:integer>
end

function xdecimal.bor ( <t:decimal> a, <t:decimal> b ) return <t:decimal> end
```

```

function xdecimal.bxor ( <t:decimal> a, <t:decimal> b ) return <t:decimal> end
function xdecimal.band ( <t:decimal> a, <t:decimal> b ) return <t:decimal> end

function xdecimal.shift ( <t:decimal> a, <t:integer> n ) return <t:decimal> end
function xdecimal.rotate ( <t:decimal> a, <t:integer> n ) return <t:decimal> end

function xdecimal.abs ( <t:decimal> a ) return <t:decimal> end
function xdecimal.trim ( <t:decimal> a ) return <t:decimal> end
function xdecimal.conj ( <t:decimal> a ) return <t:decimal> end
function xdecimal.abs ( <t:decimal> a ) return <t:decimal> end
function xdecimal.sqrt ( <t:decimal> a ) return <t:decimal> end
function xdecimal.ln ( <t:decimal> a ) return <t:decimal> end
function xdecimal.log ( <t:decimal> a ) return <t:decimal> end
function xdecimal.exp ( <t:decimal> a ) return <t:decimal> end
function xdecimal.minus ( <t:decimal> a ) return <t:decimal> end
function xdecimal.plus ( <t:decimal> a ) return <t:decimal> end

function xdecimal.min ( <t:decimal> a, <t:decimal> b ) return <t:decimal> end
function xdecimal.max ( <t:decimal> a, <t:decimal> b ) return <t:decimal> end
function xdecimal.pow ( <t:decimal> a, <t:decimal> b ) return <t:decimal> end

```

### 17.4.20 Math helpers

The xmath library provides function and a few constants:

```

local infinty    = xmath.inf
local notanumber = xmath.nan
local pi         = xmath.pi

```

There are more helpers than the average used needs. We also use these to extend the MetaPost repertoire.

```

function xmath.acos ( <t:number> a ) return <t:number> end
function xmath.acosh ( <t:number> a ) return <t:number> end
function xmath.asin ( <t:number> a ) return <t:number> end
function xmath.asinh ( <t:number> a ) return <t:number> end
function xmath.atan ( <t:number> a ) return <t:number> end
function xmath.atan ( <t:number> a, <t:number> b ) return <t:number> end
function xmath.atan2 ( <t:number> a ) return <t:number> end
function xmath.atan2 ( <t:number> a, <t:number> b ) return <t:number> end
function xmath.atanh ( <t:number> a ) return <t:number> end
function xmath.cbrt ( <t:number> a ) return <t:number> end
function xmath.ceil ( <t:number> a ) return <t:number> end
function xmath.copysign ( <t:number> a, <t:number> b ) return <t:number> end
function xmath.cos ( <t:number> a ) return <t:number> end
function xmath.cosh ( <t:number> a ) return <t:number> end
function xmath.deg ( <t:number> a ) return <t:number> end
function xmath.erf ( <t:number> a ) return <t:number> end
function xmath.erfc ( <t:number> a ) return <t:number> end
function xmath.exp ( <t:number> a ) return <t:number> end
function xmath.exp2 ( <t:number> a ) return <t:number> end

```

```

function xmath.expm1      ( <t:number> a )          return <t:number> end
function xmath.fabs       ( <t:number> a )          return <t:number> end
function xmath.fdim       ( <t:number> a, <t:number> b ) return <t:number> end
function xmath.floor      ( <t:number> a )          return <t:number> end
function xmath.fmax       ( ... )                  return <t:number> end
function xmath.fmin       ( ... )                  return <t:number> end
function xmath.fmod       ( <t:number> a, <t:number> b ) return <t:number> end
function xmath.frexp      ( <t:number> a, <t:number> b ) return <t:number> end
function xmath.gamma      ( <t:number> a )          return <t:number> end
function xmath.hypot      ( <t:number> a, <t:number> b ) return <t:number> end
function xmath.isfinite   ( <t:number> a )          return <t:number> end
function xmath.isinf      ( <t:number> a )          return <t:number> end
function xmath.isnan      ( <t:number> a )          return <t:number> end
function xmath.isnormal   ( <t:number> a )          return <t:number> end
function xmath.j0         ( <t:number> a )          return <t:number> end
function xmath.j1         ( <t:number> a )          return <t:number> end
function xmath.jn         ( <t:number> a, <t:number> b ) return <t:number> end
function xmath.ldexp      ( <t:number> a, <t:number> b ) return <t:number> end
function xmath.lgamma     ( <t:number> a )          return <t:number> end
function xmath.l0         ( <t:number> a )          return <t:number> end
function xmath.l1         ( <t:number> a )          return <t:number> end
function xmath.ln         ( <t:number> a, <t:number> b ) return <t:number> end
function xmath.log        ( <t:number> a [,b])       return <t:number> end
function xmath.log10      ( <t:number> a )          return <t:number> end
function xmath.log1p      ( <t:number> a )          return <t:number> end
function xmath.log2       ( <t:number> a )          return <t:number> end
function xmath.logb       ( <t:number> a )          return <t:number> end
function xmath.modf       ( <t:number> a, <t:number> b ) return <t:number> end
function xmath.nearbyint  ( <t:number> a )          return <t:number> end
function xmath.nextafter  ( <t:number> a, <t:number> b ) return <t:number> end
function xmath.pow        ( <t:number> a, <t:number> b ) return <t:number> end
function xmath.rad        ( <t:number> a )          return <t:number> end
function xmath.remainder  ( <t:number> a, <t:number> b ) return <t:number> end
function xmath.remquo     ( <t:number> a, <t:number> b ) return <t:number> end
function xmath.round      ( <t:number> a )          return <t:number> end
function xmath.scalbn     ( <t:number> a, <t:number> b ) return <t:number> end
function xmath.sin        ( <t:number> a )          return <t:number> end
function xmath.sinh       ( <t:number> a )          return <t:number> end
function xmath.sqrt       ( <t:number> a )          return <t:number> end
function xmath.tan        ( <t:number> a )          return <t:number> end
function xmath.tanh       ( <t:number> a )          return <t:number> end
function xmath.tgamma     ( <t:number> a )          return <t:number> end
function xmath.trunc      ( <t:number> a )          return <t:number> end
function xmath.y0         ( <t:number> a )          return <t:number> end
function xmath.y1         ( <t:number> a )          return <t:number> end
function xmath.yn         ( <t:number> a )          return <t:number> end

```

```

function xmath.fma (
    <t:number> a,
    <t:number> b,

```

```

    <t:number> c
)
return <t:number>
end

```

## 17.5 Optional

### 17.5.1 Loading

The optional libraries are (indeed) optional. Compilation of LuaMetaTeX doesn't depend on them being present. Loading (and binding) is delayed. In practice we only see a few being of interest and used, like `zint` for barcodes, `mysql` for database processing and `graphicmagick` for an occasional runtime conversion. Some are just there to show the principles and were used to test the interfaces and loading.

A library can be loaded, and thereby registered in the 'optional' namespace, assuming that `--permitloadlib` is given with:

```

function library.load (
    <t:string> filename,
    <t:string> openname,
)
    return
        <t:function>, -- target
        <t:string>    -- foundname
end

```

but there are no guarantees that it will work.

### 17.5.2 Management

*Todo: something about how optionals are implemented and are supposed to work.*

### 17.5.3 TDS (kpse)

The optional `kpse` library deals with lookups in the TeX Directory Structure and before it can be used it has to be initialized:

```

function optional.kpse.initialize ( <t:string> filename )
    return <t:boolean>
end

```

By setting the program name the library knows in what namespace to resolve filenames and variables.

```

function optional.kpse.set_program_name (
    <t:string> binaryname,
    <t:string> programname
)
    -- no return values

```

**end**

The main finder has one or more arguments. When the second and later arguments can be a boolean, string or number. The boolean indicates if the file must exist. A string sets the file type and a number does the same.

```
function optional.kpse.find_file(
    <t:string> filename,
    <t:string> filetype.
    <t:boolean> mustexist
)
    return <t:string>
end
```

You can also ask for a list of found files:

```
function optional.kpse.find_files (
    <t:string> userpath,
    <t:string> filename
)
    return <t:table>
end
```

These return variables, values and paths:

```
function optional.kpse.expand_path    ( <t:string> name ) return <t:string> end
function optional.kpse.expand_var    ( <t:string> name ) return <t:string> end
function optional.kpse.expand_braces ( <t:string> name ) return <t:string> end
function optional.kpse.var_value     ( <t:string> name ) return <t:string> end
```

If possible this returns the (first found) filename that is readable:

```
function optional.kpse.readable_file ( <t:string> filename )
    return <t:string>
end
```

The list of supported file types can be fetched with:

```
function optional.kpse.get_file_types ( )
    return <t:table>
end
```

## 17.5.4 Graphics

### ghostscript

The ghostscript library has to be initialized:

```
function optional.ghostscript.initialize ( <t:string> filename )
    return <t:boolean>
end
```

A conversion is executed with the following command. Here the table is a mixed list of strings and numbers that represent the otherwise command like arguments.

```
function optional.ghostscript.execute ( <t:table> )
  return
    <t:boolean>, -- success
    <t:string>,  -- result
    <t:string>   -- message
end
```

## graphicsmagick

The graphicsmagick library has to be initialized:

```
function optional.graphicsmagick.initialize ( <t:string> filename )
  return <t:boolean>
end
```

A conversion is executed with the following command.

```
function optional.graphicsmagick.execute (
  {
    inputfilename = <t:string>,
    outputfilename = <t:string>,
    blur          = {
      radius = <t:number>,
      sigma  = <t:number>,
    },
    noise      - {
      type     = <t:integer>,
    },
  }
)
  return <t:boolean>
end
```

The noise types can be fetched with:

```
function optional.graphicsmagick.noisetypes ( )
  return <t:table>
end
```

## imagemagick

The imagemagick library is initialized with:

```
function optional.imagemagick.initialize ( <t:string> filename )
  return <t:boolean>
end
```

After that you can execute convert commands. The options table is a sequence of strings, numbers and booleans that gets passes, in the same order, but where a boolean becomes one of the strings true or false.

```

function optional.imagemagick.execute (
  {
    inputfilename = <t:string>,
    outputfilename = <t:string>,
    options       = <t:table>,
  }
)
  return <t:boolean>
end

```

## zint

The zint library is initialized with:

```

function optional.zint.initialize ( <t:string> filename )
  return <t:boolean>
end

```

As with the other graphic libraries we execute a command but here we implement a converter a bit more specific because we want back a result that we can handle in a combination of T<sub>E</sub>X and MetaPost.

```

function optional.zint.execute (
  {
    code   = <t:integer>,
    text   = <t:string>,
    option = <t:string>, -- "square"
  }
)
  return <t:table>
end

```

We get back a table that has graphic components, where each components table can zero or more subtables.

```

result = {
  rectangles = {
    { <t:integer> x, <t:integer> y, <t:integer> w, <t:integer> h }, ...
  },
  hexagons = {
    { <t:integer> x, <t:integer> y, <t:integer> d }, ...
  },
  circles = {
    { <t:integer> x, <t:integer> y, <t:integer> d }, ...
  },
  strings = {
    { <t:integer> x, <t:integer> y, <t:integer> s, <t:string> t }, ...
  }
}

```

## 17.5.5 Compression

### lz4

The library is initialized with:

```
function optional.lz4.initialize ( )
    return <t:boolean> -- success
end
```

There are compressors and decompressors. If you want the more efficient decompressor, make sure to save the size with the compressed stream and pass that when decompressing.

```
function optional.lz4.compress (
    <t:string> data,
    <t:integer> acceleration -- default 1
)
    return <t:string>
end
```

```
function optional.lz4.decompresssize (
    <t:string> data,
    <t:integer> size
)
    return <t:string>
end
```

These are the frame based variants:

```
function optional.lz4.framecompress ( <t:string> data )
    return <t:string>
end

function optional.lz4.framedecompress ( return <t:string> )
    return <t:string>
end
```

### lzma

The library is initialized with:

```
function optional.lzma.initialize ( )
    return <t:boolean> -- success
end
```

The compressor can take an estimated size which makes it possible to preallocate a buffer.

```
function optional.lzma.compress (
    <t:string> data,
    <t:integer> level,
    <t:integer> size -- estimated
```

```
)
  return <t:string>
end
```

The decompressor can be told what the final size is which is more efficient.

```
function optional.lzma.decompress (
  <t:string> data,
  <t:integer> size  -- estimated
)
  return <t:string>
end
```

## lzo

The library is initialized with:

```
function optional.lzo.initialize ( )
  return <t:boolean> -- success
end
```

There is not much to tell about:

```
function optional.lzo.compress ( <t:string> data )
  return <t:string>
end
```

and

```
function optional.lzo.decompresssize (
  <t:string> data,
  <t:integer> size
)
  return <t:string>
end
```

## zstd

The library is initialized with:

```
function optional.zstd.initialize ( )
  return <t:boolean> -- success
end
```

The compressor:

```
function optional.zstd.compress (
  <t:string> data,
  <t:integer> level
)
  return <t:string>
end
```

The decompressor:

```
function optional.zstd.decompress ( <t:string> data )
    return <t:string>
end
```

## 17.5.6 Databases

### mysql

We start with the usual initializer:

```
function optional.mysql.initialize ( )
    return <t:boolean> -- success
end
```

Opening the database is done with:

```
function optional.mysql.open (
    <t:string> database,
    <t:string> username,
    <t:string> password,
    <t:string> host,
    <t:integer> port -- optional
)
    return <t:userdata> -- instance
end
```

The database is kept ‘open’ but can be closed with:

```
function optional.mysql.close ( <t:userdata> instance )
    -- no return values
end
```

A query is executed with:

```
function optional.mysql.execute (
    <t:userdata> instance,
    <t:string> query,
    <t:function> callback
)
    return <t:boolean> -- success
end
```

The callback is a Lua function that looks like this:

```
function callback(nofcolumns,values,fields)
    ...
end
```

It gets called for every row of the result. The fields table is only filled the first time, if at all.

This interface is rather minimalistic but in ConTeXt we wrap all in a more advanced setup. It's among the oldest Lua code in the distribution and evolved with the possibilities (client as well as external libraries) and is quite performing also due to the use of templates, caching, built-in conversions etc.

If there is an error we can fetch the message with:

```
function optional.mysql.getmessage ( <t:userdata> instance )
    return <t:string> | <t:nil> -- last error message
end
```

## postgres

This library has the same interface as the mysql interface, so it can be used instead.

## sqlite

This library has the same interface as the mysql interface, so it can be used instead. The only function that differs is the opener:

```
function optional.sqlite.open ( <t:string> filename )
    return <t:userdata> -- instance
end
```

## 17.5.7 Whatever

### cerf

This library is plugged in the xcomplex so there is no need to discuss it here unless we decide to move it to an optional loaded library, which might happen eventually (depends on need).

### curl

The library is initialized with:

```
function optional.curl.initialize ( )
    return <t:boolean> -- success
end
```

The fetcher stays kind of close to how the library wants it so we have no fancy interface. We have pairs where the first member is an integer indicating the option. The library only has string and integer options so booleans are effective zeros or ones. A Lua boolean therefore becomes an integer.

```
function optional.curl.fetch (
    {
        <t:integer>, <t:string> | <t:integer> | <t:boolean>,
        ...
    }
)
end
```

A url can be (un)escaped:

```
function optional.curl.escape ( <t:string> data )
    return <t:string>
end

function optional.curl.unescape ( <t:string> data )
    return <t:string>
end
```

The current version of the library:

```
function optional.curl.getversion ( )
    return <t:string>
end
```

## hb

This module is mostly there to help Idris Hamid (The Oriental T<sub>E</sub>X Project develop his fonts in such away that they work with other libraries (also uniscribe). We need to initialize this library with the following function. Best have the library in the T<sub>E</sub>X tree because either more are present or the operating system updates them. As we don't use this in ConT<sub>E</sub>Xt we're also not sure of things work ok but we can assume stable interfaces anyway. See the plugin module for more info.

```
function optional.hb.initialize ( )
    return <t:boolean> -- success
end
```

It probably makes sense to check for the version because (in the T<sub>E</sub>XLive code base) it is one of the most frequently updated code bases and for T<sub>E</sub>X stability and predictability (when working on a specific project) is important. When you initialize

```
function optional.hb.getversion ( )
    return <t:string>
end
```

```
function optional.hb.getshapers ( )
    return <t:table> -- strings
end
```

```
function optional.hb.loadfont (
    <t:integer> id,
    <t:string> name
)
    return <t:userdata> -- instance
end
```

A run over characters happens with the next one. You get back a list of tables that specify to be handled glyphs. The interface is pretty much the same as what Kai Eigner came up with at the time he wanted to compare the results with the regular font loader, for which the LuaT<sub>E</sub>X and LuajitT<sub>E</sub>X) ffi interfaces were used.

```
function optional.hb.shapestring (
```

```

    <t:userdata> font,
    <t:string>     script,
    <t:string>     language,
    <t:string>     direction,
    <t:table>      shapers,
    <t:table>      features,
    <t:string>     text
    <t:boolean>    reverse
    <t:integer>    utfbits, -- default 8
)
return {
    {
        <t:integer>, -- codepoint
        <t:integer>, -- cluster
        <t:integer>, -- xoffset
        <t:integer>, -- yoffset
        <t:integer>, -- xadvance
        <t:integer>, -- uadvance
    },
    ...
}
end

```

## mujs

This is just a fun experiment that permits JavaScript code to be used instead of Lua. It was actually one of the first optional libraries I played with and as with the other optionals there is a module that wraps it. The library is initialized with:

```

function optional.mujs.initialize ( )
    return <t:boolean> -- success
end

```

There are a few ‘mandate’ callbacks than need to be implemented:

```

function optional.mujs.setfindfile (
    function ( <t:string> name )
        return <t:string>
    end
)
-- no return values
end

function optional.mujs.setopenfile (
    function ( <t:string> name )
        return <t:integer> id
    end
)
-- no return values
end

```

```

function optional.mujs.setclosefile (
  function ( <t:integer> id )
    -- no return values
  end
)
-- no return values
end

function optional.mujs.setreadfile (
  function ( <t:integer> id )
    return <t:string> | <t:nil>
  end
)
-- no return values
end

function optional.mujs.setseekfile (
  function ( <t:integer> id, <t:integer> position )
    return <t:integer>
  end
)
-- no return values
end

function optional.mujs.setconsole ( )
  function ( <t:string> category, <t:string> message )
    -- no return values
  end
)
-- no return values
end

```

The library implements a few JavaScript functions, like the ones printing to T<sub>E</sub>X, they take an optional catcodes reference:

```

texprint (catcodes, ...)
texsprint(catcodes, ...)

```

and a reporter:

```

console (category, message)

```

The next function resets the interpreter:

```

function optional.mujs.reset ( )
  -- no return value
end

```

A snippet of JavaScript can be executed with:

```

function optional.mujs.execute ( <t:string> filename )
  -- no return value

```

**end**

This loads a JavaScript file:

```
function optional.mujs.dofile ( <t:string> filename )
  -- no return value
end
```

## openssl

We use this module for some pdf features. Given the frequent updates to the (external) code base, it's for sure not something one wants in the engine. We use only a small subset of functionality. The library is initialized with:

```
function optional.openssl.initialize ( )
  return <t:boolean> -- success
end
```

When signing succeeds the first return value is true and possibly there is a string as second return value. When false is returned the second argument is an error code.

```
function optional.openssl.sign (
  {
    certfile   = <t:string>,
    datafile   = <t:string>,
    data       = <t:string>,
    password   = <t:string>,
    resultfile = <t:string>,
  }
)
  return
    <t:boolean>, -- success
    <t:string> | <t:integer> | <t:nil>
end
```

Verifying needs similar data:

```
function optional.openssl.verify (
  {
    certfile - <t:string>,
    datafile - <t:string>,
    data     - <t:string>,
    signature- <t:string>,
    password - <t:string>,
  }
)
  return
    <t:boolean>, -- success
    <t:integer> | <t:nil>
end
```

This needs no explanation:

```
function optional.openssl.getversion ( )
  return <t:integer>
end
```

### 17.5.8 Foreign

*Todo: something about how the foreign interface can be used (inspired by alien). Also see `libs-imp-foreign.mkx1`.*

### 17.5.9 Vector

This module has been added for the sake of MetaPost graphics. Usually we talk in terms of matrices. The code evolved from a module in ConT<sub>E</sub>Xt. There are some helpers in the MetaPost library that are ‘vector aware’. We give some examples of usage and render the matrices involved.

```
\startluacode
document.v44 = vector.new {
  { 11, 12, 13, 14 },
  { 21, 22, 23, 24 },
  { 31, 32, 33, 34 },
  { 41, 42, 43, 44 }
}

document.v14 = vector.new {
  { 1, 2, 3, 4 }
}

document.v41 = vector.new {
  { 1 }, { 2 }, { 3 }, { 4 }
}

document.v22 = vector.new {
  { 1.1 , 2.2 },
  { 8.8 , 9.9 }
}

document.v33 = vector.new {
  { 1 , 2, 0.5 },
  { 3 , 4, 1.0 },
  { 5 , 6, 2.0 }
}
\stopluacode
```

These matrices have different dimensions (rows and columns):

$$\begin{array}{ccccc}
 \begin{pmatrix} 11 & 12 & 13 & 14 \\ 21 & 22 & 23 & 24 \\ 31 & 32 & 33 & 34 \\ 41 & 42 & 43 & 44 \end{pmatrix} & \begin{pmatrix} 1 & 2 & 3 & 4 \end{pmatrix} & \begin{pmatrix} 1 \\ 2 \\ 3 \\ 4 \end{pmatrix} & \begin{pmatrix} 1.100 & 2.200 \\ 8.800 & 9.900 \end{pmatrix} & \begin{pmatrix} 1 & 2 & 0.500 \\ 3 & 4 & 1 \\ 5 & 6 & 2 \end{pmatrix} \\
 4 \times 4 & 1 \times 4 & 4 \times 1 & 2 \times 2 & 3 \times 3
 \end{array}$$

If performance is important, you can avoid the tables and specify the dimensions with (optionally) a series of values.

```
local a = vector.new(2,3, 1,2,3, 4,5,6)
local b = vector.new(3,2, 1,2, 3,4, 5,6)
local a = vector.new(2,2, 1,2 ,3,4)
local b = vector.new(2,1, 5,6)
```

A vector is a user data object that supports addition, subtraction, multiplication and division. Here we show multiplication:

```
\startluacode
document.vdemo1 = 4 * document.v41
document.vdemo2 = document.v41 * 4
document.vdemo3 = document.v44 * document.v41
\stopluacode
```

When two matrices are multiplied, you get a matrix product, with numbers the elements are multiplied.

$$\begin{pmatrix} 11 & 12 & 13 & 14 \\ 21 & 22 & 23 & 24 \\ 31 & 32 & 33 & 34 \\ 41 & 42 & 43 & 44 \end{pmatrix} \quad \begin{pmatrix} 4 \\ 8 \\ 12 \\ 16 \end{pmatrix} \quad \begin{pmatrix} 4 \\ 8 \\ 12 \\ 16 \end{pmatrix} \quad \begin{pmatrix} 130 \\ 230 \\ 330 \\ 430 \end{pmatrix}$$

$4 \times \quad \quad \times 4 \quad \quad \times$

In addition to `+` (add), `-` (sub), `*` (mul) and `/` (div) you can use the unary minus `-` (negate) and test for equality with `=` (equal). The concat operator `..` (concat) is also supported.

The functions applied to a vector return a new vector. In most cases they also accept a table and then convert that on the fly to a vector. The copy function can be used to make a copy but is not really needed.

```
\startluacode
document.v1 = vector.new { { 1, 2 }, { 3, 4 } }
document.v2 = document.v1
document.v3 = vector.copy(document.v1)
\stopluacode
```

Here the two assignments to v2 and v3 are apparently equivalent but this is what we really have:

```
<vector 2 x 2 : 0000052534501640>
<vector 2 x 2 : 0000052534501640>
<vector 2 x 2 : 00000525345016a0>
```

```
\startluacode
vector.set (document.v1, 4, 100)
vector.set (document.v2, 4, 200)
vector.set (document.v3, 4, 300)
vector.setrc(document.v1, 1, 1, 400)
vector.setrc(document.v2, 1, 1, 500)
vector.setrc(document.v3, 1, 1, 600)
\stopluacode
```

The copy actually is a copy while the assignment is an alias, as with tables. The only time that this shows is when we do in place assignments as here.

```
 $\begin{pmatrix} 500 & 2 \\ 3 & 200 \end{pmatrix}$  <vector 2 x 2 : 0000052534501640>
```

```
 $\begin{pmatrix} 500 & 2 \\ 3 & 200 \end{pmatrix}$  <vector 2 x 2 : 0000052534501640>
```

```
 $\begin{pmatrix} 600 & 2 \\ 3 & 300 \end{pmatrix}$  <vector 2 x 2 : 00000525345016a0>
```

There are also get and getrc. The reason why we have set and get is that they are equivalent to the direct accessors (using []).

```
\startluacode
document.v1[3] = 2 * document.v1[3]
document.v2[3] = 2 * document.v2[3]
document.v3[3] = 2 * document.v3[3]
\stopluacode
```

Watch how we multiply the shared vector object twice:

```
 $\begin{pmatrix} 500 & 2 \\ 12 & 200 \end{pmatrix}$  <vector 2 x 2 : 0000052534501640>
```

```
 $\begin{pmatrix} 500 & 2 \\ 12 & 200 \end{pmatrix}$  <vector 2 x 2 : 0000052534501640>
```

```
 $\begin{pmatrix} 600 & 2 \\ 6 & 300 \end{pmatrix}$  <vector 2 x 2 : 00000525345016a0>
```

```
\startluacode
document.vdemo1 = vector.round (document.v22)
document.vdemo2 = vector.floor (document.v22)
document.vdemo3 = vector.ceiling(document.v22)
\stopluacode
```

There are various operations on vectors and you get back a new one; we don't replace in the passed vectors.

```
 $\begin{pmatrix} 1.100 & 2.200 \\ 8.800 & 9.900 \end{pmatrix}$     $\begin{pmatrix} 1 & 2 \\ 9 & 10 \end{pmatrix}$     $\begin{pmatrix} 1 & 2 \\ 8 & 9 \end{pmatrix}$     $\begin{pmatrix} 2 & 3 \\ 9 & 10 \end{pmatrix}$ 
                    round        floor        ceiling
```

The identity matrix can be created with:

```
\startluacode
document.vdemo1 = vector.identity(3)
document.vdemo2 = vector.identity(4)
document.vdemo3 = vector.identity(2)
\stopluacode
```

$$\begin{pmatrix} 1 & 0 & 0 \\ 0 & 1 & 0 \\ 0 & 0 & 1 \end{pmatrix} \quad \begin{pmatrix} 1 & 0 & 0 & 0 \\ 0 & 1 & 0 & 0 \\ 0 & 0 & 1 & 0 \\ 0 & 0 & 0 & 1 \end{pmatrix} \quad \begin{pmatrix} 1 & 0 \\ 0 & 1 \end{pmatrix}$$

$3 \times 3$                $4 \times 4$                $2 \times 2$

**\startluacode**

```
document.vdemo1 = vector.transpose(document.v44)
```

```
document.vdemo2 = vector.swap(document.v41)
```

```
document.vdemo3 = vector.swap(document.v14)
```

**\stopluacode**

Transposing has a simple companion that makes a vector with a single row into one with a single column and vice versa.

$$\begin{pmatrix} 11 & 12 & 13 & 14 \\ 21 & 22 & 23 & 24 \\ 31 & 32 & 33 & 34 \\ 41 & 42 & 43 & 44 \end{pmatrix} \quad \begin{pmatrix} 11 & 21 & 31 & 41 \\ 12 & 22 & 32 & 42 \\ 13 & 23 & 33 & 43 \\ 14 & 24 & 34 & 44 \end{pmatrix} \quad \begin{pmatrix} 1 \\ 2 \\ 3 \\ 4 \end{pmatrix} \quad (1 \ 2 \ 3 \ 4) \quad (1 \ 2 \ 3 \ 4) \quad \begin{pmatrix} 1 \\ 2 \\ 3 \\ 4 \end{pmatrix}$$

transpose
swap
swap

**\startluacode**

```
document.vdemo1 = vector.inverse (document.v33)
```

```
document.vdemo2 = vector.rowechelon(document.v33,true)
```

```
document.vdemo3 = vector.rowechelon(document.v33)
```

**\stopluacode**

$$\begin{pmatrix} 1 & 2 & 0.500 \\ 3 & 4 & 1 \\ 5 & 6 & 2 \end{pmatrix} \quad \begin{pmatrix} -2 & 1 & 0 \\ 1 & 0.500 & -0.500 \\ 2 & -4 & 2 \end{pmatrix} \quad \begin{pmatrix} 1 & 0 & 0 \\ 0 & 1 & 0 \\ 0 & 0 & 1 \end{pmatrix} \quad \begin{pmatrix} 1 & 2 & 0.500 \\ 0 & 1 & 0.250 \\ 0 & 0 & 1 \end{pmatrix} \quad \begin{pmatrix} 1 & 0 & 0 \\ 0 & 1 & 0 \\ 0 & 0 & 1 \end{pmatrix}$$

v33
inverse
verified
row echelon
reduced echelon

The first one normalize each column vector in a matrix. The other one homogenize, dividing every entry in a row by the last element in the row, given that it is non-zero.

**\startluacode**

```
document.vdemo1 = vector.normalize (document.v33)
```

```
document.vdemo2 = vector.homogenize(document.v33)
```

**\stopluacode**

$$\begin{pmatrix} 1 & 2 & 0.500 \\ 3 & 4 & 1 \\ 5 & 6 & 2 \end{pmatrix} \quad \begin{pmatrix} 0.102 & 0.204 & 0.051 \\ 0.306 & 0.408 & 0.102 \\ 0.510 & 0.612 & 0.204 \end{pmatrix} \quad \begin{pmatrix} 2 & 4 & 1 \\ 3 & 4 & 1 \\ 2.500 & 3 & 1 \end{pmatrix}$$

Internally we use a criterium for determining if we have a zero entry: 1e-06 that can be queried by `getepsilon`. The `truncate` function will reduce numbers outside this interval to zero. The `iszero` function takes a number and returns true when its within these bounds.

**\startluacode**

```
document.vdemo0 = vector.new {
```

```

    { 0.00000005, 0.001 },
    { 0.001, 0.00000001 },
}

```

```
document.vdemo1 = vector.truncate(document.vdemo0)
```

**\stopluacode**

$$\begin{pmatrix} 0.00000005 & 0.00100000 \\ 0.00100000 & 0.00000001 \end{pmatrix} \quad \begin{pmatrix} 0 & 0.001 \\ 0.001 & 0 \end{pmatrix}$$

The determinant function return a number so we don't show this here but we do mention the various products. These are optimized for the dimensions.

We feed inner with two vectors (row or column) and get the inner product of them in return.

**\startluacode**

```
document.num0 = vector.inner(document.v41,document.v41)
```

```
document.num1 = vector.inner(document.v14,document.v14)
```

**\stopluacode**

```
30.0    1.0
```

The crossproduct needs two 3-vectors, and returns one 3-vector. They can either be row or column vectors, and we get the same type in return.

**\startluacode**

```
document.cvec0 = vector.crossproduct(vector.new {{1,2,3}}, vector.new {{4,5,6}})
```

```
document.cvec1 = vector.crossproduct(vector.new {{1},{2},{3}}, vector.new {{4},{5},{6}})
```

**\stopluacode**

$$\begin{pmatrix} -3 & 6 & -3 \end{pmatrix} \quad \begin{pmatrix} -3 \\ 6 \\ -3 \end{pmatrix}$$

**\startluacode**

```
document.vdemo0 = vector.new {
    { 11, 12, 13, 14 },
    { 21, 22, 23, 24 },
    { 31, 32, 33, 34 },
    { 41, 42, 43, 44 },
}

```

```
document.vdemo1 = vector.slice(document.vdemo0,2,2,1,1)
```

```
document.vdemo2 = vector.slice(document.vdemo0,2,2,2,2)
```

```
document.vdemo3 = vector.slice(document.vdemo0,2,2,3,3)
```

**\stopluacode**

$$\begin{pmatrix} 11 & 12 & 13 & 14 \\ 21 & 22 & 23 & 24 \\ 31 & 32 & 33 & 34 \\ 41 & 42 & 43 & 44 \end{pmatrix} \quad (21) \quad \begin{pmatrix} 21 & 22 \\ 31 & 32 \end{pmatrix} \quad \begin{pmatrix} 21 & 22 & 23 \\ 31 & 32 & 33 \\ 41 & 42 & 43 \end{pmatrix}$$

**\startluacode**

```
document.vdemo1 = vector.delete(document.vdemo0,2,2)
document.vdemo2 = vector.delete(document.vdemo0,2,1)
document.vdemo3 = vector.delete(document.vdemo0,2,2,true)
document.vdemo4 = vector.delete(document.vdemo0,2,1,true)
```

**\stopluacode**

$$\begin{pmatrix} 11 & 12 & 13 & 14 \\ 21 & 22 & 23 & 24 \\ 31 & 32 & 33 & 34 \\ 41 & 42 & 43 & 44 \end{pmatrix} \quad \begin{pmatrix} 11 & 14 \\ 21 & 24 \\ 31 & 34 \\ 41 & 44 \end{pmatrix} \quad \begin{pmatrix} 11 & 13 & 14 \\ 21 & 23 & 24 \\ 31 & 33 & 34 \\ 41 & 43 & 44 \end{pmatrix} \quad \begin{pmatrix} 11 & 12 & 13 & 14 \\ 41 & 42 & 43 & 44 \end{pmatrix} \quad \begin{pmatrix} 11 & 12 & 13 & 14 \\ 31 & 32 & 33 & 34 \\ 41 & 42 & 43 & 44 \end{pmatrix}$$

**\startluacode**

```
document.vdemo1 = vector.remove(document.vdemo0,2,2)
document.vdemo2 = vector.remove(document.vdemo0,2,1)
document.vdemo3 = vector.remove(document.vdemo0,2,2,true)
document.vdemo4 = vector.remove(document.vdemo0,2,1,true)
```

**\stopluacode**

$$\begin{pmatrix} 11 & 12 & 13 & 14 \\ 21 & 22 & 23 & 24 \\ 31 & 32 & 33 & 34 \\ 41 & 42 & 43 & 44 \end{pmatrix} \quad \begin{pmatrix} 11 & 14 \\ 21 & 24 \\ 31 & 34 \\ 41 & 44 \end{pmatrix} \quad \begin{pmatrix} 11 & 13 & 14 \\ 21 & 23 & 24 \\ 31 & 33 & 34 \\ 41 & 43 & 44 \end{pmatrix} \quad \begin{pmatrix} 11 & 12 & 13 & 14 \\ 41 & 42 & 43 & 44 \end{pmatrix} \quad \begin{pmatrix} 11 & 12 & 13 & 14 \\ 31 & 32 & 33 & 34 \\ 41 & 42 & 43 & 44 \end{pmatrix}$$

**\startluacode**

```
document.vdemo0 = vector.new {
  { 11, 12, 13, 14 },
  { 21, 22, 23, 24 },
  { 31, 32, 33, 34 },
  { 41, 42, 43, 44 },
}
```

```
document.vdemo0r = vector.new {
  { 101, 201, 301, 401 },
  { 102, 202, 302, 402 },
}
```

```
document.vdemo0c = vector.new {
  { 101, 201 },
  { 102, 202 },
  { 103, 203 },
  { 104, 204 },
}
```

```
document.vdemo0rc = vector.new {
  { 101, 201 },
  { 102, 202 },
}
```

**\stopluacode**

$$\begin{pmatrix} 11 & 12 & 13 & 14 \\ 21 & 22 & 23 & 24 \\ 31 & 32 & 33 & 34 \\ 41 & 42 & 43 & 44 \end{pmatrix} \quad \begin{pmatrix} 101 & 201 & 301 & 401 \\ 102 & 202 & 302 & 402 \end{pmatrix} \quad \begin{pmatrix} 101 & 201 \\ 102 & 202 \\ 103 & 203 \\ 104 & 204 \end{pmatrix} \quad \begin{pmatrix} 101 & 201 \\ 102 & 202 \end{pmatrix}$$

**\startluacode**

```
document.vdemo1 = vector.insert(document.vdemo0,document.vdemo0c,0)
document.vdemo2 = vector.insert(document.vdemo0,document.vdemo0c,1)
document.vdemo3 = vector.insert(document.vdemo0,document.vdemo0c,2)
document.vdemo4 = vector.insert(document.vdemo0,document.vdemo0c,3)
document.vdemo5 = vector.insert(document.vdemo0,document.vdemo0c,4)
```

**\stopluacode**

$$\begin{pmatrix} 101 & 201 & 11 & 12 & 13 & 14 \\ 102 & 202 & 21 & 22 & 23 & 24 \\ 103 & 203 & 31 & 32 & 33 & 34 \\ 104 & 204 & 41 & 42 & 43 & 44 \end{pmatrix} \quad \begin{pmatrix} 11 & 101 & 201 & 12 & 13 & 14 \\ 21 & 102 & 202 & 22 & 23 & 24 \\ 31 & 103 & 203 & 32 & 33 & 34 \\ 41 & 104 & 204 & 42 & 43 & 44 \end{pmatrix} \quad \begin{pmatrix} 11 & 12 & 101 & 201 & 13 & 14 \\ 21 & 22 & 102 & 202 & 23 & 24 \\ 31 & 32 & 103 & 203 & 33 & 34 \\ 41 & 42 & 104 & 204 & 43 & 44 \end{pmatrix} \quad \begin{pmatrix} 11 & 12 & 13 & 101 & 201 \\ 21 & 22 & 23 & 102 & 202 \\ 31 & 32 & 33 & 103 & 203 \\ 41 & 42 & 43 & 104 & 204 \end{pmatrix}$$

**\startluacode**

```
document.vdemo1 = vector.insert(document.vdemo0,document.vdemo0r,0,true)
document.vdemo2 = vector.insert(document.vdemo0,document.vdemo0r,1,true)
document.vdemo3 = vector.insert(document.vdemo0,document.vdemo0r,2,true)
document.vdemo4 = vector.insert(document.vdemo0,document.vdemo0r,3,true)
document.vdemo5 = vector.insert(document.vdemo0,document.vdemo0r,4,true)
```

**\stopluacode**

$$\begin{pmatrix} 101 & 201 & 301 & 401 \\ 102 & 202 & 302 & 402 \\ 11 & 12 & 13 & 14 \\ 21 & 22 & 23 & 24 \\ 31 & 32 & 33 & 34 \\ 41 & 42 & 43 & 44 \end{pmatrix} \quad \begin{pmatrix} 11 & 12 & 13 & 14 \\ 101 & 201 & 301 & 401 \\ 102 & 202 & 302 & 402 \\ 21 & 22 & 23 & 24 \\ 31 & 32 & 33 & 34 \\ 41 & 42 & 43 & 44 \end{pmatrix} \quad \begin{pmatrix} 11 & 12 & 13 & 14 \\ 21 & 22 & 23 & 24 \\ 101 & 201 & 301 & 401 \\ 102 & 202 & 302 & 402 \\ 31 & 32 & 33 & 34 \\ 41 & 42 & 43 & 44 \end{pmatrix} \quad \begin{pmatrix} 11 & 12 & 13 & 14 \\ 21 & 22 & 23 & 24 \\ 31 & 32 & 33 & 34 \\ 101 & 201 & 301 & 401 \\ 102 & 202 & 302 & 402 \\ 41 & 42 & 43 & 44 \end{pmatrix} \quad \begin{pmatrix} 11 & 12 \\ 21 & 22 \\ 31 & 32 \\ 41 & 42 \\ 101 & 201 \\ 102 & 202 \end{pmatrix}$$

**\startluacode**

```
document.vdemo1 = vector.replace(document.vdemo0,document.vdemo0rc,1,1)
document.vdemo2 = vector.replace(document.vdemo0,document.vdemo0rc,2,2)
document.vdemo3 = vector.replace(document.vdemo0,document.vdemo0rc,3,3)
```

**\stopluacode**

$$\begin{pmatrix} 101 & 201 & 13 & 14 \\ 102 & 202 & 23 & 24 \\ 31 & 32 & 33 & 34 \\ 41 & 42 & 43 & 44 \end{pmatrix} \quad \begin{pmatrix} 11 & 12 & 13 & 14 \\ 21 & 101 & 201 & 24 \\ 31 & 102 & 202 & 34 \\ 41 & 42 & 43 & 44 \end{pmatrix} \quad \begin{pmatrix} 11 & 12 & 13 & 14 \\ 21 & 22 & 23 & 24 \\ 31 & 32 & 101 & 201 \\ 41 & 42 & 102 & 202 \end{pmatrix}$$

**\startluacode**

```
document.vdemo1 = vector.exchange(document.vdemo0,1,1)
document.vdemo2 = vector.exchange(document.vdemo0,1,2,true)
```

**\stopluacode**

$$\begin{pmatrix} 11 & 12 & 13 & 14 \\ 21 & 22 & 23 & 24 \\ 31 & 32 & 33 & 34 \\ 41 & 42 & 43 & 44 \end{pmatrix} \quad \begin{pmatrix} 21 & 22 & 23 & 24 \\ 11 & 12 & 13 & 14 \\ 31 & 32 & 33 & 34 \\ 41 & 42 & 43 & 44 \end{pmatrix}$$

This leaves a couple of auxiliary function that we just mention:

|                            |                        |   |
|----------------------------|------------------------|---|
| <code>isvector</code>      | <code>(v)</code>       | return true when the argument is a vector   |
| <code>onerow</code>        | <code>(n,...,m)</code> | a fast way to create a single row vector    |
| <code>onecolumn</code>     | <code>(n,...,m)</code> | a fast way to create a single column vector |
| <code>type</code>          | <code>(v)</code>       | return the string vector if we pass one     |
| <code>tostring</code>      | <code>(v)</code>       | returns the dimensions and pointer value    |
| <code>totable</code>       | <code>(v)</code>       | returns a regular table representation      |
| <code>determinant</code>   | <code>(v)</code>       | returns the determinant                     |
| <code>issingular</code>    | <code>(v,[n])</code>   | returns true if the determinant is < 0.001  |
| <code>setstacking</code>   | <code>(v,n)</code>     | set the stacking property (MetaPost)        |
| <code>getstacking</code>   | <code>(v)</code>       | get the stacking property (MetaPost)        |
| <code>getdimensions</code> | <code>(v)</code>       | returns the number of rows and columns      |

We already mentioned that often you can also provide a table instead of a vector:

**\startluacode**

```
document.t1 = {
  { 1, 2, 3 },
  { 1, 2, 3 },
  { 1, 2, 3 },
}
```

```
document.t2 = {
  { 11, 2, 3 },
  { 1, 12, 3 },
  { 1, 2, 13 },
}
```

```
document.v1 = vector.new(document.t1)
document.v2 = vector.new(document.t2)
```

```
document.v1t1 = vector.product(document.v1,document.t2)
document.t1v1 = vector.product(document.t1,document.v1)
document.v1v2 = vector.product(document.v1,document.v2)
document.t1t2 = vector.product(document.t1,document.t2)
```

**\stopluacode**

$$\begin{matrix} \begin{pmatrix} 16 & 32 & 48 \\ 16 & 32 & 48 \\ 16 & 32 & 48 \end{pmatrix} & \begin{pmatrix} 6 & 12 & 18 \\ 6 & 12 & 18 \\ 6 & 12 & 18 \end{pmatrix} & \begin{pmatrix} 16 & 32 & 48 \\ 16 & 32 & 48 \\ 16 & 32 & 48 \end{pmatrix} & \begin{pmatrix} 16 & 32 & 48 \\ 16 & 32 & 48 \\ 16 & 32 & 48 \end{pmatrix} \\ v \ t & t \ v & v \ v & t \ t \end{matrix}$$

When you define and fill a vector, you can use the setters mentioned before. Here we show a few ways, assuming that `ns` and `nt` are known and `calulate` does some useful magic.

```
local t = { } -- we could preallocate
```

```

for s = 0, ns do
    for t = 0, nt do
        local x, y, z = calculate(s,t)
        t[#t+1] = { x, y, z, 1 }
    end
end

local v = newvector(t)

```

We can avoid the fourth entry which is always 0 which gives smaller intermediate tables and just append these ones later using the append function.

```

local t = { } -- we could preallocate

for s = 0, ns do
    for t = 0, nt do
        local x, y, z = calculate(s,t)
        t[#t+1] = { x, y, z }
    end
end

local v = newvector(t)
v = vector.append(v,1)

```

We can avoid the Lua table completely and just populate the vector as we go. The setnext does the trick:

```

local setnext = vector.setnext

local v = newvector((ns + 1) * (nt + 1), 4)
for s = 0, ns do
    for t = 0, nt do
        local x, y, z = calculate(s,t)
        setnext(v, x, y, z, 1)
    end
end

```

That last variant is the most natural and also the most efficient approach but taste can differ.

security



# 18 Security

## 18.1 Introduction

This is a relatively short chapter where we pay some attention to possible side effects that can come from running a program like  $\text{\TeX}$  and especially  $\text{\LuaMetaTeX}$ . A  $\text{\TeX}$  program is normally pretty robust but the fact that we use an opened up engine and also need to keep performance in mind, also means that there are ways to have a less nice experience. However, given the nature of the program we also expect users to know what they are doing. If you run  $\text{\TeX}$  as service there are ways to keep problems local (using a virtual machine) or using constrained input like `xml`. In  $\text{\ConTeXt}$  you can also limit some functionality by using sandbox features but those are seldom used.

The engine starts out with everything available but you can selectively disable features and thereby add some protection. When you use  $\text{\ConTeXt}$  this means that there might be features that you cannot use or that are restricted in use. When an open  $\text{\TeX}$  engine like  $\text{\LuaTeX}$  or  $\text{\LuaMetaTeX}$  is used we assume that you (or those who developed the macros that you use) know what they are doing. As a side note:  $\text{\LuaMetaTeX}$  is likely a bit more hardened than  $\text{\LuaTeX}$ .

## 18.2 Primitives

Internally  $\text{\TeX}$  has grouped the user interface in commands. Most commands have variants. So, for instance there is `\hrule` and `\vrule` than are triggering `hrule_cmd` and `vrule_cmd` with a sub command, here in both cases zero (or `normal_rule_code`). The `\nohrule` and `\novrule` primitives trigger these rule commands with sub command `empty_rule_code`.

Primitive initialization boils down to relating control sequences (normally starting with a backslash) to a combination of such commands and subcommands and there are hundreds of such combinations.

You can decide to selectively initialize these primitives but also to just redefine the control sequence. so:

```
\let\left\MyLeftCommand
```

will replace the primitive by whatever `\MyLeftCommand` does. Unless you save the original meaning the primitive is lost; well not entirely as we will see later. Overload protection can be set up to prevent primitives being redefined.

We are aware of the fact that overload protection and the related prefixes that drive the properties (like `\permanent`, `\frozen`, `\immutable`, `\tolerant` and more) are very much inspired by how  $\text{\ConTeXt}$  developers see things so it is unlikely that other macro packages will use these features. But that is probably true for most of the features that make  $\text{\LuaMetaTeX}$  differ from  $\text{\LuaTeX}$ . The same can be said for the embedded `MetaPost` library which is also an enhanced follow up and `\Lua` helpers of any kind.

## 18.3 Macros

Macros are user defined commands (when using `\def` and `\friends`) or aliases (when using `\let` and `\co`).

```
\def\foo{fooled}
```

When `\overloadmode` is active the next one:

```
\permanent\def\foo{fooled}
```

will make sure that a user doesn't redefine this macro. One can argue that the strength of T<sub>E</sub>X is that you have complete control which is what you have unless a macro package decides that being a bit more strict makes sense. Primitives are permanent by default.

## 18.4 Tokens

Tokens are the storage concept of commands, and keep in mind that even a letter is just that, for instance a `letter_cmd` with a sub code being a Unicode? In Lua you can create tokens so that is actually a loophole: you can redefine a primitive but that doesn't remove the command and its subcommand: these stay around.

The `tex.inhibitprimitive` function can block such a combination either via its primitive name or by the two codes.

```
\ctxlua{tex.inhibitprimitive("primitive")}
```

That way there is no change that this old school primitive will kick in. This might be good to know for a macro package because then it doesn't need to take that possibility into account.

## 18.5 Nodes

Robust node usage is bit more complex. Where tokens are collected, consumed, deallocated or kept with a reference count and thereby managed, nodes are the result of building and manipulating (content) lists and at the Lua end one can create bad links (like loops) or forget to make copies when flushing nodes multiple times.

In LuaMetaT<sub>E</sub>X at least there is protection against assigning the wrong fields, accessing freed nodes etc. But it will never be completely safe. So, what can happen is that nodes are already freed (often a warning), list linking is bad (endless loops or crashes), internal mechanisms get confused (quit with error or just crash).

So here you mainly have to trust the writers of the macro package and they will not on purpose trigger problems. The good news is that it being an relatively long standing community, the T<sub>E</sub>X world has some leverage and protection against malice built in.

## 18.6 Lua

Here is the real possibility to mess with your run. There is little we can do about it. The good news is that Lua is relatively well designed wrt memory management so it's your own doing if something goes bad. It is good to keep in mind that even well intended code can behave bad and create crashes. Normally a crash is harmless and just a crash.

## 18.7 Files

Whenever a program can mess with files there is the danger of corruption. This is however also true for the other T<sub>E</sub>X engines. It therefore makes no sense to give examples here as it might give away

ideas. Again there is the possibility to use sandboxing in ConT<sub>E</sub>Xt but you are anyways dependent on what your macro package provides.

In this perspective we should also mention that you can produce a bad pdf file (assuming that this is your output format) and that might only show up after years.

## 18.8 Callbacks

These extend the engine and some are actually mandate, like those reading from files and loading fonts. Most intrusive are those that intercept the node lists in various states and it's important that things happen in the right order. Give back the wrong result and you might get into problems. Normally the engine intercept the unexpected but who knows.

The macro package is responsible for managing this. It can put restrictions on using callbacks, prohibit changes to them etc. For instance in ConT<sub>E</sub>Xt the current callback properties are:

|                     |                                       |    |  |
|---------------------|---------------------------------------|----|--|
| alignment           | set frozen touched selective          | 22 | things done with alignments                    |
| append_adjust       | set frozen touched selective          | 40 | things done with vertical adjusts              |
| append_line         | set disabled frozen touched selective | 42 | things done with lines                         |
| append_migrate      | set disabled frozen touched selective | 41 | things done with migrated material             |
| append_to_vlist     | disabled frozen touched selective     | 21 | vlist processing (not used, replaced)          |
| balance_boundary    | set frozen touched                    | 66 | process balance specific boundary              |
| balance_check       | set touched tracing                   | 36 | balance_check                                  |
| balance_insert      | set frozen touched                    | 67 | collect inserts from balance slot              |
| begin_paragraph     | set disabled frozen touched           | 45 | before paragraph start                         |
| buildpage           | set frozen touched                    | 11 | vertical spacing etc (mvl)                     |
| define_font         | set frozen touched fundamental        | 8  | define and/or load a font                      |
| find_format_file    | set frozen touched fundamental        | 3  | locate the format file                         |
| find_log_file       | set frozen touched fundamental        | 2  | provide the log file name                      |
| get_attribute       | set frozen touched tracing            | 51 | provide verbose attribute name                 |
| get_math_dictionary | set frozen touched tracing            | 53 | provide math dictionary details                |
| get_noad_class      | set frozen touched tracing            | 52 | provide math class name                        |
| glyph_run           | set frozen touched selective          | 17 | glyph processing                               |
| handle_overload     | set frozen touched tracing            | 56 | handle primitive and macro overload protection |
| handle_uinsert      | set frozen touched selective          | 62 | process user inserts in balancer               |
| handle_uleader      | set frozen touched selective          | 61 | resolve user leaders                           |
| hpack               | disabled frozen touched selective     | 12 | hlist processing (not used, replaced)          |
| hpack_quality       | set frozen touched tracing            | 33 | report horizontal packing quality              |
| hyphenate           | disabled frozen touched selective     | 14 | normal hyphenation routine, called elsewhere   |
| insert_distance     | set frozen touched                    | 43 | check spacing around inserts                   |
| insert_par          | set disabled frozen touched           | 39 | after paragraph start                          |
| intercept_lua_error | set frozen touched tracing            | 30 | intercept_lua_error                            |
| intercept_tex_error | set frozen touched tracing            | 29 | intercept_tex_error                            |
| italic_correction   | set frozen touched                    | 63 | insert italic correction                       |
| kerning             | disabled frozen touched selective     | 16 | normal kerning routine, called elsewhere       |
| ligaturing          | disabled frozen touched selective     | 15 | normal ligaturing routine, called elsewhere    |
| linebreak           | set disabled frozen touched selective | 19 | breaking paragraphs into lines                 |
| linebreak_check     | set touched tracing                   | 35 | linebreak_check                                |
| linebreak_quality   | tracing                               | 59 |  |
| local_box           | set frozen touched selective          | 23 | process local boxes                            |
| make_extensible     | set frozen touched                    | 48 | construct an extensible glyph                  |
| math_rule           |                                       | 47 |  |
| missing_character   | set frozen touched tracing            | 57 | report details about a missing character       |
| mlist_to_hlist      | set frozen touched selective          | 25 | convert a noad list into a node list           |
| open_data_file      | set frozen touched fundamental        | 4  | open the given file for reading                |
| packed_vbox         | set frozen touched selective          | 24 | packed vbox treatments                         |
| paragraph_context   | set disabled frozen touched           | 46 | when the context is dealt with                 |
| paragraph_pass      | set touched selective                 | 60 | paragraph_pass                                 |
| post_linebreak      | set frozen touched                    | 20 | horizontal manipulations (after par break)     |

|                      |                                 |    |   |
|----------------------|---------------------------------|----|---|
| pre_dump             | set frozen touched fundamental  | 26 | lua related finalizers called before we dump the format |
| pre_linebreak        | set frozen touched              | 18 | horizontal manipulations (before par break)             |
| pre_output           | set frozen touched selective    | 10 | preparing output box                                    |
| process_character    | set frozen touched selective    | 58 | apply an action to a character in a font                |
| process_jobname      | frozen touched fundamental      | 5  | manipulate jobname                                      |
| quality_font         | set frozen touched selective    | 9  | initialize expansion and protrusion                     |
| register_extensible  | set frozen touched              | 49 | register math extensible construct                      |
| show_build           | tracing                         | 38 |   |
| show_error_message   | disabled frozen touched tracing | 31 | show_error_message                                      |
| show_loners          | tracing                         | 64 |   |
| show_lua_call        | set frozen touched tracing      | 54 | provide lua call details                                |
| show_vsplitt         | tracing                         | 37 |   |
| show_warning_message | set frozen touched tracing      | 32 | show_warning_message                                    |
| show_whatsit         | set frozen touched tracing      | 50 | provide whatsit details                                 |
| start_file           | set frozen touched fundamental  | 27 | report opening of a file                                |
| start_run            | set frozen touched fundamental  | 6  | actions performed at the beginning of a run             |
| stop_file            | set frozen touched fundamental  | 28 | report closing of a file                                |
| stop_run             | set frozen touched fundamental  | 7  | actions performed at the end of a run                   |
| tail_append          | set frozen touched selective    | 65 | process tail related action                             |
| test_only            |                                 | 1  |   |
| trace_memory         | set frozen touched tracing      | 55 |   |
| vpack                | set frozen touched selective    | 13 | vertical spacing etc                                    |
| vpack_quality        | set frozen touched tracing      | 34 | report vertical packing quality                         |
| wrapup_run           | set frozen touched fundamental  | 44 | actions performed after closing files                   |

There are probably ways around all this protection because after all the files that make a format are on the system. But the fact that one then to deliberately has to do that also indicates (or at least makes one aware) that one is ‘on its own’. The T<sub>E</sub>X ecosystem and the programs and macros used are open source so anything can be done with it, good and bad. So all boils down to trust.

## 18.9 Libraries

There is plenty built in so LuaMetaT<sub>E</sub>X can do without libraries. However, there are some so called optional library interfaces available. These are dynamic in the sense that they assume a stable API and bind functions when the library is loaded. Again controlling this is a macro package specific feature. Often one can just as well call a program (that uses such a library) which might be a better options, for instance when converting an image. We kept the interfaces minimal and assume some Lua wrapping. It helps to keep the dependencies to a minimum.

### 18.10 Execution

Then there is program execution (aka `\write18` in other engines than LuaT<sub>E</sub>X and LuaMetaT<sub>E</sub>X). The engine is not responsible for how `os.execute` and `io.popen` are used and macro packages can decide to disable it.